

2021 Annual Report

Printed on March 31, 2022

Taiwan Stock Exchange Market Observation Post System: http://mops.twse.com.tw The annual report is available at http://www.silergy.com

Disclaimer:

This English version is a translation of an original annual report in Mandarin Chinese language. The English version is provided for information purposes only. In the event of any discrepancy between this translation and the original annual report, the original annual report shall prevail.

Spokesperson, Deputy spokesperson and Litigation and non-litigated agent:

Name: Tsui-man Liang, Title: IR Manager; Name: Jacqueline Zhou, Title: HR Manager

Name: Shao-wei Chen, Title: CFO

Tel: 886 2 2221 5266 Email: IR@silergycorp.com

Company Information:

Head office: Silergy Corp. Tel: 86 571 8775 9971

Address: Oleander Way, 802 West Bay Road, P.O. Box 32052, Grand Cayman KY1-1208, Cayman Islands

Subsidiary:

Silergy Semiconductor Technology (Hangzhou)

Tel: 86 571 8775 9971

Address: No.6, Lianhui Rd., Binjiang District, Hangzhou, Zhejiang Province, China.

Silergy Technology

Tel: 1 408 746 5696

Address: 1307 S. Mary Ave Sunnyvale, Ca 94087

Nanjing Silergy Micro Technology Co., Ltd. Tel: 86 25 6677 7620

Address: Room 301, Zone B, Building F, Xuzhuang Software Park, Xuanwu District, Nanjing, Jiangsu,

China, 210042

Shanghai Silergy Semiconductor Technology Tel: 86-21-61510950

Address: Room 408, 4F, Hongmao Center, No. 2138, Wanyuan Road, Minxing District, Shanghai

Silergy Korea Limited Tel: 82-70-8667-8128

Address: #1203~3, 120, Heungdeok Jungang-Ro, Giheung-Gu, Yongin-Si, Gyeonggi-Do, Korea

(UTOWER)

Silergy Technology (Taiwan) Inc. Tel: 886 3 5600123

Address: 7F-8, No. 38, Taiyuan Street, Zhubei City, Hsinchu, Republic of China Nanjing Silergy Micro (HK) Co., Limited Tel: 86-25-83680290

Address: Unit 701, 7/F Citicorp CTR 18 Whitfield Rd, Causeway Bay, Hong Kong Xian Silergy Semiconductor Technology Tel: 86 29 81131899-8050

Address: 9F, Building A, China Investment International Plaza, No.10 Jinye First Road, District Gaoxin,

Xi'an, China, 710075

Silergy Technologies Private Limited Tel: 44 121 449 1010

Address: Unit# 501, 5th Floor, Prestige Towers, Residency Road, Bangalore 560025, Karnataka,, India

Shanghai Silergy Microelectronics Technology Co., Ltd. Tel: 86-21-61649398

Address: Room A208, Shuzi Industries Park, No. 1018, Dongsanliqiao Road, Pudongxin District, Shanghai

Chengdu Silergy Semiconductor Technology Tel: 86-28-62695596

Address: RM901, Building4, Zone G, No. 1800, YiZhou Road, GaoXin District, ChengDu, China, 610000

Directors:

Title	Name	Major experience /academic background
Chairman	Wei Chen	
Director	Budong You	
Director	Jiun-huei Shih	Please refer to pages 13-14 for the
Independent Director	Shun-hsiung Ko	information on the directors.
Independent Director	Yong-Song Tsai	
Independent Director	Henry King	

Stock Transfer Agent:

Name: Yuanta Securities Common Stock Transfer Agent

Address: B1, No.210, Sec. 3, Chongqing S. Rd., Zhongzheng Dist., Taipei City 10083, Taiwan (R.O.C.)

Website: http://www.yuanta.com.tw/ Tel: 886 2 2586 5859

Auditors:

Chien, Ming-Yen and Chiu, Cheng-Chun of Deloitte & Touche

Address: 20F, No. 100, Songren Rd., Xinyi Dist., Taipei, 11073, Taiwan (R.O.C.)

Website: http://www.deloitte.com.tw/
Tel: 886 2 2725 9988

Name of overseas securities dealers and methods to inquire into overseas securities: NA

Company Website: http://www.silergy.com

Table of Contents

Chapter I	Letter	to Shareholders	1
Chapter II	Comp	any Introduction	3
	I.	Date of Founding and Summary	3
	II.	Corporate Structure	3
	III.	Company History	4
	IV.	Risks	5
Chapter III	Corpo	rate Governance Report	11
	I.	Organization	11
	II.	Information on the directors and main managerial officers	13
	III.	Remuneration paid out to directors, general manager, and vice president in the most recent fiscal year	18
	IV.	State of implementation of Corporate Governance	21
	V.	Audit fee information	46
	VI.	Replacement of certified public accountant	47
	VII.	Company's chairman, general manager, or any managerial officer in charge of finance or accounting matters who has, during the past year, held a position at the accounting firm of its certified public accountant or at an affiliated enterprise of such accounting firm	48
	VIII.	Equity transfer or changes to equity pledge of a director, supervisor, managerial officer, or shareholder holding more than 10% of company shares during the most recent fiscal year and up to the date of publication of the annual report	48
	IX.	Relationship information, if among the 10 largest shareholders any one is a related party of another	49
	X.	The total number of shares held in any single enterprise by the Company, its directors and key managerial officers, and any companies controlled either directly or indirectly by the Company	49
Chapter IV	Capita	ıl raising activities	50
	I.	Capital and shares	50
	II.	Corporate bonds	58
	III.	Preferred shares	58
	IV.	Overseas depository receipts	58
	V.	Employee share subscription warrants	59
	VI.	New restricted employee shares	62

	VII.	Status of mergers and acquisitions or issuance of new shares for the purpose of acquiring the shares of another company	64
	VIII.	Implementation of capital allocation plans	64
Chapter V	Busine	ess operations	65
	I.	Business description	65
	II.	Market, and production and marketing overview	76
	III.	Employee information	84
	IV.	Disbursements for environmental protection	84
	V.	Labor relations	84
	VI.	Cyber security management	86
	VII.	Important contracts	86
Chapter VI	Financ	eial status	87
	I.	Condensed balance sheets and statements of comprehensive income for the past 5 fiscal years	87
	II.	Financial analyses for the past 5 fiscal years	89
	III.	Audit committee's report	91
	IV.	Consolidated financial statement and auditor's report of the most recent years	92
	V.	The Company's individual financial statement of the most recent fiscal year, certified by a CPA	92
	VI.	Effect of financial difficulties experienced by the Company or its affiliates in the most recent fiscal year or up to the date of publication of the annual report, on the Company's financial situation	
Chapter VII		w, analysis and risk assessment of financial position and financial mance	93
	I.	Financial position	93
	II.	Financial performance	94
	III.	Cash flow	95
	IV.	Material expenditure over the past year and its impact on the company's finances and operations	95
	V.	Policy on investment in other companies, main reasons for profit/losses resulting therefrom, improvement plan, and investment plans for the upcoming fiscal year	96
	VI.	Analysis and assessment of risks during the most recent fiscal year and as they stood on the date of publication of the annual report	97
	VII.	Other important matters	97

Chapter VII	I Specia	l items to be included	98
	I.	Information of affiliates	98
	II.	Private placement of securities carried out by the Company during the most recent fiscal year up to the date of publication of the annual report	102
	III.	Holding or disposal of shares in the Company by the Company's subsidiaries during the most recent fiscal year up to the date of publication of the annual report	103
	IV.	Other supplementary information	103
Chapter IX	Excha securi	ions listed in Article 36, paragraph 3, subparagraph 2 of the Securities and nge Act, which might materially affect shareholders' equity or the price of ties, occurred during the most recent fiscal year up to the date of publication annual report	109
Appendix. C	Consolio	lated financial Report and CPA audit report of the most recent year	110

Chapter I Letter to Shareholders

The COVID-19 epidemic ravaged the world in recent years has changed people's lifestyles and made working from home, distance learning, and various electronic transactions becoming the norm. Research and development on technology and various product applications are also moving toward greater and faster connectivity and intelligence. On the other hand, the global economy, industry, and the supply and demand of raw materials are also subject to great fluctuations due to the impact of the epidemic. In spite of the challenges and uncertainties, the company continues to invest in product research and development and more advanced process development with our long-term development goals in mind, accumulate superior R&D technology capabilities and responsiveness, actively grasp every opportunity under crisis, and work with our customers to drive innovation in various technology fields. Silergy's revenue is also growing by quarter. In fiscal 2021, the company's revenue reached NT\$21,506,066 thousand, with an annual growth rate of 55%. Its net operating income was NT\$6,636,052 thousand, and net income attributable to the owners was NT\$5,733,776 thousand, with a net profit margin of 27% and basic earnings per share of NT\$61.51.

For the terminal application, consumer, industrial, information and network communications-related products all maintained steady growth. In addition to the continued demand for notebook computers and network communication devices, new products are being launched in 5G devices and cell phones in response to the trend of 5G-related applications, and product development is moving toward high-end products in various fields. Meanwhile, after years of hard work, the company has also started mass production of related products for automobiles. Our current products include DCDC, ACDC, PMU, LED lighting, LED backlight driver, solid-state hard disk, solid-state protection switch, smart meter IC, 5G mobile application and network communication equipment, signal chain, sensing and smart function products. We have a wide range of terminal applications, with more than 5,000 products. Our main markets are China, Taiwan and Korea, and gradually expanding to the US, Europe and other regions in Asia, such as India, Japan and Southeast Asia. In 2021, consumer products accounted for approximately 40% of total revenue, industrial products accounted for approximately 33%, computer products accounted for approximately 17%, communication products accounted for approximately 9%, and automotive products accounted for approximately 1%.

In terms of R&D and process technology development, the proportion of producing our self-owned process technologies in the G3 platform has been increased year by year, reaching around 30% by the end of 2021, and the proportion will continue to increase. Meanwhile, the next generation process development of G4 has been started. It is estimated that mass production will be started at the end of 2022 to be in line with the development of more advanced processes for the R&D of new products to improve product competitiveness and increase capacity utilization effectively. Our patents for R&D and process technologies have continued to increase. As of the end of 2021, we have obtained 1,510 patents from China, United States, Taiwan, Japan, India, etc., including 150 new patents acquired in 2021.

The increasing severity and frequency of natural disasters caused by extreme weather is also prompting companies to respond to the threat and impact of climate change. With regard to the global consensus on environmental protection, the company aims for sustainable development and has established an ESG team in 2021 devoted to ESG-related work. The company is expected to prepare an ESG report in 2022, and will continue to invest in and enhance all aspects of environmental, social responsibility and corporate governance.

Looking ahead to 2022, Silergy will continue to focus on innovative technologies and take on the mission to reduce energy consumption and maintain a clean planet. We will also continue pursuing the highest standard of energy-saving analog chips to become a leading semiconductor company in energy-saving technologies. We bear the business philosophy of sustainable development in mind to uphold the concepts of "integrity, innovation, and sustainable service" and work together with our international partners to innovate in various new technology applications, industrial communications, electric vehicles, artificial intelligence, and smart medical fields, to provide customers with higher quality and higher energy conversion efficiency analog chip solutions, as well as to pay attention to and participate in promoting the healthy development of the ecological environment. With the concept of sustainable management, we will continue to create company value and return it to shareholders, and achieve mutual growth for customers, employees and shareholders in the long run.

Chairman, Wei Chen

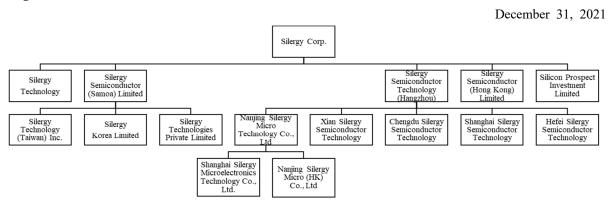
Chapter II Company Profile

I. Date of Founding and Summary

Silergy Corp. was founded on February 7, 2008, as a holding company in the British Cayman Islands (hereinafter referred to as "Cayman Islands"), with main businesses in the research and development, design, and sales of power management IC (PMIC). The Company has set up R&D, sales or service locations in China, America, Taiwan, South Korea, Japan and India. Silergy Corp. and its subsidiaries (hereinafter referred to as "Silergy", "the Company", or "the Group") is a professional analog IC design house, and is one of the few IC design houses in the world capable of producing high-voltage, high-current IC in small packages. Silergy has R&D teams specializing in IC design and systems design technologies, and are equipped with industry-leading wafer fabrication and packaging technology design capabilities, enabling Silergy to provide customers with highly integrated products of high performance and quality. Our comprehensive and total solutions enable us to successfully enter the supply chain of companies or ODM/OEM of tablet computers, LED lighting, solid-state drive (SSD), LED TV, notebook, security and surveillance equipment, and smart phones, and expand our customer base for different product applications through IC distributors.

Silergy's management team has years of industrial experience and is well aware of the future directions of the development of products technologies. With our team which specializes in key technologies, Silergy is able to quickly respond to the latest specifications of computer products and provide customers with development platform equipped with comprehensive specifications, designs, and real-time customer service during the product development stage. With the rapid development of information products, Silergy has proven to be a professional IC design house with competitive advantages.

II. Corporate Structure



III. Company History

Date	ngaged
April 22, a subsidiary mainly responsible for receiving orders, design, operation technical support. Released industry's first 6V, 2A, 1 MHz synchronous step-down IC in SOT23 package that went into mass production; developed the industry's first 6V, 3.5A, synchronous step-down IC in DFN3x3 package that went into mass production. Released the world's smallest dual-channel 6A smart-load switch IC in DFN2x2 package. Passed ISO9001 certification and recognized as a high-tech enterprintegrated circuit (IC) design enterprise in China. Released the world's smallest 6V/6A, 1 MHz synchronous step-down IC in package; released industry's first PFC/QRC/PSR isolated LED driver IC in package; released industry's first PFC/QRC/PSR isolated LED driver IC in package. Established Nanjing Silergy Semiconductor Technology. Released industry's first MOS PFC/QRC/PSR isolated LED driver IC in SO8 package. Also released industry smallest 18V/5A synchronous step-down IC in an SOT23-6 package. Released industry's first MOS built-in LED driver IC in SOT23 package; and releindustry's first input current 6A step-up smart charging IC in QFN3x3 package. Established Hangzhou Innvolt Technology. Released industry's first SCR dimmable MR16 driver IC. Released industry's first solv/15A synchronous step-up IC in DFN4x4 package. Released industry's first motor-driver IC in SOT23 package. Released industry's first motor-driver IC in SOT23 package. Released industry's first high-performance MOS built-in 6.78 MHz wireless chargemitter IC. Acquired smart-meter and energy-monitoring business units of Maxim Integrated LED lighting business unit of NXP Semiconductors. Released industry's first dual-output DC/DC IC.	1011) on
 Released industry's first 6V, 2A, 1 MHz synchronous step-down IC in SOT23 pthat went into mass production; developed the industry's first 6V, 3.5A, synchronous step-down IC in DFN3x3 package that went into mass production. Released the world's smallest dual-channel 6A smart-load switch IC in DFN2x2 p Also released industry's first 30V/2A, 1 MHz buck-boost MR16 LED driver IC in package. Passed ISO9001 certification and recognized as a high-tech enterprintegrated circuit (IC) design enterprise in China. Released the world's smallest 6V/6A, 1 MHz synchronous step-down IC in I package; released industry's first PFC/QRC/PSR isolated LED driver IC in package. Established Nanjing Silergy Semiconductor Technology. Released industry's first MOS PFC/QRC/PSR isolated LED driver IC in SO8 package. Also released industry smallest 18V/5A synchronous step-down IC in an SOT23-6 package. Released industry's first MOS built-in LED driver IC in SOT23 package; and releindustry's first input current 6A step-up smart charging IC in QFN3x3 package. Established Hangzhou Innvolt Technology. Released industry's first SCR dimmable MR16 driver IC. Released industry's first 30V/15A synchronous step-up IC in DFN4x4 package. Released industry's first motor-driver IC in SOT23 package. Released industry's first high-performance MOS built-in 6.78 MHz wireless chargemitter IC. Acquired smart-meter and energy-monitoring business units of Maxim Integrated LED lighting business unit of NXP Semiconductors. Released industry's smallest 500V MOS with PFC silicon-controlled light-modula LED driver IC in SOT23 package. Released industry's first dual-output DC/DC IC. Released the industry's first non-inductive high-efficiency Triac dimmable driver 	/
that went into mass production; developed the industry's first 6V, 3.5A, synchronous step-down IC in DFN3x3 package that went into mass production. Released the world's smallest dual-channel 6A smart-load switch IC in DFN2x2 p Also released industry's first 30V/2A, 1 MHz buck-boost MR16 LED driver IC in package. Passed ISO9001 certification and recognized as a high-tech enterprintegrated circuit (IC) design enterprise in China. Released the world's smallest 6V/6A, 1 MHz synchronous step-down IC in Epackage; released industry's first PFC/QRC/PSR isolated LED driver IC in package. Established Nanjing Silergy Semiconductor Technology. Released industry's first MOS PFC/QRC/PSR isolated LED driver IC in SO8 package. Also released industry's first smallest 18V/5A synchronous step-down IC in an SOT23-6 package. Released industry's first MOS built-in LED driver IC in SOT23 package; and releindustry's first input current 6A step-up smart charging IC in QFN3x3 package. Established Hangzhou Innvolt Technology. Released industry's first SCR dimmable MR16 driver IC. Released industry's first 30V/15A synchronous step-up IC in DFN4x4 package. Released industry's first motor-driver IC in SOT23 package. Released industry's first high-performance MOS built-in 6.78 MHz wireless chargemitter IC. Acquired smart-meter and energy-monitoring business units of Maxim Integrated LED lighting business unit of NXP Semiconductors. Released industry's smallest 500V MOS with PFC silicon-controlled light-modula LED driver IC in SOT23 package. Released industry's first dual-output DC/DC IC.	
synchronous step-down IC in DFN3x3 package that went into mass production. Released the world's smallest dual-channel 6A smart-load switch IC in DFN2x2 p Also released industry's first 30V/2A, 1 MHz buck-boost MR16 LED driver IC in package. Passed ISO9001 certification and recognized as a high-tech enterprintegrated circuit (IC) design enterprise in China. Released the world's smallest 6V/6A, 1 MHz synchronous step-down IC in Dackage; released industry's first PFC/QRC/PSR isolated LED driver IC in package. Established Nanjing Silergy Semiconductor Technology. Released industry's first MOS PFC/QRC/PSR isolated LED driver IC in SO8 package. Also released industry smallest 18V/5A synchronous step-down IC in an SOT23-6 package. Released industry's first MOS built-in LED driver IC in SOT23 package; and rele industry's first input current 6A step-up smart charging IC in QFN3x3 package. Established Hangzhou Innvolt Technology. Released industry's first SCR dimmable MR16 driver IC. Released industry's first SCR dimmable MR16 driver IC. Released industry's first motor-driver IC in SOT23 package. Released industry's first high-performance MOS built-in 6.78 MHz wireless chargemitter IC. Acquired smart-meter and energy-monitoring business units of Maxim Integrated LED lighting business unit of NXP Semiconductors. Released industry's smallest 500V MOS with PFC silicon-controlled light-modula LED driver IC in SOT23 package. Released industry's first dual-output DC/DC IC.	
 Released the world's smallest dual-channel 6A smart-load switch IC in DFN2x2 p Also released industry's first 30V/2A, 1 MHz buck-boost MR16 LED driver IC in package. Passed ISO9001 certification and recognized as a high-tech enterprintegrated circuit (IC) design enterprise in China. Released the world's smallest 6V/6A, 1 MHz synchronous step-down IC in Epackage; released industry's first PFC/QRC/PSR isolated LED driver IC in package. Established Nanjing Silergy Semiconductor Technology. Released industry's first MOS PFC/QRC/PSR isolated LED driver IC in SO8 package. Also released industry smallest 18V/5A synchronous step-down IC in an SOT23-6 package. Released industry's first MOS built-in LED driver IC in SOT23 package; and rele industry's first input current 6A step-up smart charging IC in QFN3x3 package. Established Hangzhou Innvolt Technology. Released industry's first SCR dimmable MR16 driver IC. Released industry's first SCR dimmable MR16 driver IC. Released industry's first 30V/15A synchronous step-up IC in DFN4x4 package. Released industry's first motor-driver IC in SOT23 package. Released industry's first high-performance MOS built-in 6.78 MHz wireless chargemitter IC. Acquired smart-meter and energy-monitoring business units of Maxim Integrated LED lighting business unit of NXP Semiconductors. Released industry's smallest 500V MOS with PFC silicon-controlled light-modula LED driver IC in SOT23 package. Released industry's first dual-output DC/DC IC. Released the industry's first non-inductive high-efficiency Triac dimmable driver 	i MHz
Also released industry's first 30V/2A, 1 MHz buck-boost MR16 LED driver IC in package. Passed ISO9001 certification and recognized as a high-tech enterprintegrated circuit (IC) design enterprise in China. 2011 Released the world's smallest 6V/6A, 1 MHz synchronous step-down IC in I package; released industry's first PFC/QRC/PSR isolated LED driver IC in package. 2012 Established Nanjing Silergy Semiconductor Technology. Released industry's first MOS PFC/QRC/PSR isolated LED driver IC in SO8 package. Also released industry smallest 18V/5A synchronous step-down IC in an SOT23-6 package. 2013 Released industry's first MOS built-in LED driver IC in SOT23 package; and rele industry's first input current 6A step-up smart charging IC in QFN3x3 package. 2014 Established Hangzhou Innvolt Technology. Released industry's first SCR dimmable MR16 driver IC. Released industry's first 30V/15A synchronous step-up IC in DFN4x4 package. 2015 Released industry's first motor-driver IC in SOT23 package. Released industry's first high-performance MOS built-in 6.78 MHz wireless chargemitter IC. 2016 Acquired smart-meter and energy-monitoring business units of Maxim Integrated LED lighting business unit of NXP Semiconductors. Released industry's smallest 500V MOS with PFC silicon-controlled light-modula LED driver IC in SOT23 package. Released industry's first dual-output DC/DC IC.	1
package. Passed ISO9001 certification and recognized as a high-tech enterprintegrated circuit (IC) design enterprise in China. 2011 Released the world's smallest 6V/6A, 1 MHz synchronous step-down IC in Dackage; released industry's first PFC/QRC/PSR isolated LED driver IC in package. 2012 Established Nanjing Silergy Semiconductor Technology. Released industry's first MOS PFC/QRC/PSR isolated LED driver IC in SO8 package. Also released industry smallest 18V/5A synchronous step-down IC in an SOT23-6 package. 2013 Released industry's first MOS built-in LED driver IC in SOT23 package; and releindustry's first input current 6A step-up smart charging IC in QFN3x3 package. 2014 Established Hangzhou Innvolt Technology. Released industry's first SCR dimmable MR16 driver IC. Released industry's first 30V/15A synchronous step-up IC in DFN4x4 package. 2015 Released industry's first motor-driver IC in SOT23 package. Released industry's first high-performance MOS built-in 6.78 MHz wireless chargemitter IC. 2016 Acquired smart-meter and energy-monitoring business units of Maxim Integrated LED lighting business unit of NXP Semiconductors. Released industry's smallest 500V MOS with PFC silicon-controlled light-modula LED driver IC in SOT23 package. Released industry's first dual-output DC/DC IC. 2017 Released the industry's first non-inductive high-efficiency Triac dimmable driver	_
integrated circuit (IC) design enterprise in China. 2011 Released the world's smallest 6V/6A, 1 MHz synchronous step-down IC in I package; released industry's first PFC/QRC/PSR isolated LED driver IC in package. 2012 Established Nanjing Silergy Semiconductor Technology. Released industry's first MOS PFC/QRC/PSR isolated LED driver IC in SO8 package. Also released industry smallest 18V/5A synchronous step-down IC in an SOT23-6 package. 2013 Released industry's first MOS built-in LED driver IC in SOT23 package; and releindustry's first input current 6A step-up smart charging IC in QFN3x3 package. 2014 Established Hangzhou Innvolt Technology. Released industry's first SCR dimmable MR16 driver IC. Released industry's first 30V/15A synchronous step-up IC in DFN4x4 package. 2015 Released industry's first motor-driver IC in SOT23 package. Released industry's first high-performance MOS built-in 6.78 MHz wireless chargemitter IC. 2016 Acquired smart-meter and energy-monitoring business units of Maxim Integrated LED lighting business unit of NXP Semiconductors. Released industry's smallest 500V MOS with PFC silicon-controlled light-modula LED driver IC in SOT23 package. Released industry's first dual-output DC/DC IC.	
 Released the world's smallest 6V/6A, 1 MHz synchronous step-down IC in I package; released industry's first PFC/QRC/PSR isolated LED driver IC in package. Established Nanjing Silergy Semiconductor Technology. Released industry's first MOS PFC/QRC/PSR isolated LED driver IC in SO8 package. Also released industry smallest 18V/5A synchronous step-down IC in an SOT23-6 package. Released industry's first MOS built-in LED driver IC in SOT23 package; and releindustry's first input current 6A step-up smart charging IC in QFN3x3 package. Established Hangzhou Innvolt Technology. Released industry's first SCR dimmable MR16 driver IC. Released industry's first 30V/15A synchronous step-up IC in DFN4x4 package. Released industry's first motor-driver IC in SOT23 package. Released industry's first high-performance MOS built-in 6.78 MHz wireless chargemitter IC. Acquired smart-meter and energy-monitoring business units of Maxim Integrated LED lighting business unit of NXP Semiconductors. Released industry's smallest 500V MOS with PFC silicon-controlled light-modula LED driver IC in SOT23 package. Released industry's first dual-output DC/DC IC. Released the industry's first non-inductive high-efficiency Triac dimmable driver 	ise and
package; released industry's first PFC/QRC/PSR isolated LED driver IC in package. 2012 Established Nanjing Silergy Semiconductor Technology. Released industry's first MOS PFC/QRC/PSR isolated LED driver IC in SO8 package. Also released industry smallest 18V/5A synchronous step-down IC in an SOT23-6 package. 2013 Released industry's first MOS built-in LED driver IC in SOT23 package; and rele industry's first input current 6A step-up smart charging IC in QFN3x3 package. 2014 Established Hangzhou Innvolt Technology. Released industry's first SCR dimmable MR16 driver IC. Released industry's first 30V/15A synchronous step-up IC in DFN4x4 package. 2015 Released industry's first motor-driver IC in SOT23 package. Released industry's first high-performance MOS built-in 6.78 MHz wireless chargemitter IC. 2016 Acquired smart-meter and energy-monitoring business units of Maxim Integrated LED lighting business unit of NXP Semiconductors. Released industry's smallest 500V MOS with PFC silicon-controlled light-modula LED driver IC in SOT23 package. Released industry's first dual-output DC/DC IC. 2017 Released the industry's first non-inductive high-efficiency Triac dimmable driver	ENI22
 package. 2012 Established Nanjing Silergy Semiconductor Technology. Released industry's first MOS PFC/QRC/PSR isolated LED driver IC in SO8 package. Also released industry smallest 18V/5A synchronous step-down IC in an SOT23-6 package. 2013 Released industry's first MOS built-in LED driver IC in SOT23 package; and releindustry's first input current 6A step-up smart charging IC in QFN3x3 package. 2014 Established Hangzhou Innvolt Technology. Released industry's first SCR dimmable MR16 driver IC. Released industry's first 30V/15A synchronous step-up IC in DFN4x4 package. 2015 Released industry's first motor-driver IC in SOT23 package. Released industry's first high-performance MOS built-in 6.78 MHz wireless chargemitter IC. 2016 Acquired smart-meter and energy-monitoring business units of Maxim Integrated LED lighting business unit of NXP Semiconductors. Released industry's smallest 500V MOS with PFC silicon-controlled light-modula LED driver IC in SOT23 package. Released industry's first dual-output DC/DC IC. 2017 Released the industry's first non-inductive high-efficiency Triac dimmable driver 	
MOS PFC/QRC/PSR isolated LED driver IC in SO8 package. Also released industry smallest 18V/5A synchronous step-down IC in an SOT23-6 package. Released industry's first MOS built-in LED driver IC in SOT23 package; and releindustry's first input current 6A step-up smart charging IC in QFN3x3 package. Established Hangzhou Innvolt Technology. Released industry's first SCR dimmable MR16 driver IC. Released industry's first 30V/15A synchronous step-up IC in DFN4x4 package. Released industry's first motor-driver IC in SOT23 package. Released industry's first high-performance MOS built-in 6.78 MHz wireless chargemitter IC. 2016 Acquired smart-meter and energy-monitoring business units of Maxim Integrated LED lighting business unit of NXP Semiconductors. Released industry's smallest 500V MOS with PFC silicon-controlled light-modula LED driver IC in SOT23 package. Released industry's first dual-output DC/DC IC. Released the industry's first non-inductive high-efficiency Triac dimmable driver	
smallest 18V/5A synchronous step-down IC in an SOT23-6 package. Released industry's first MOS built-in LED driver IC in SOT23 package; and rele industry's first input current 6A step-up smart charging IC in QFN3x3 package. Established Hangzhou Innvolt Technology. Released industry's first SCR dimmable MR16 driver IC. Released industry's first 30V/15A synchronous step-up IC in DFN4x4 package. Released industry's first motor-driver IC in SOT23 package. Released industry's first high-performance MOS built-in 6.78 MHz wireless chargemitter IC. 2016 Acquired smart-meter and energy-monitoring business units of Maxim Integrated LED lighting business unit of NXP Semiconductors. Released industry's smallest 500V MOS with PFC silicon-controlled light-modula LED driver IC in SOT23 package. Released industry's first dual-output DC/DC IC. Released the industry's first non-inductive high-efficiency Triac dimmable driver	
 Released industry's first MOS built-in LED driver IC in SOT23 package; and rele industry's first input current 6A step-up smart charging IC in QFN3x3 package. Established Hangzhou Innvolt Technology. Released industry's first SCR dimmable MR16 driver IC. Released industry's first 30V/15A synchronous step-up IC in DFN4x4 package. Released industry's first motor-driver IC in SOT23 package. Released industry's first high-performance MOS built-in 6.78 MHz wireless chargemitter IC. Acquired smart-meter and energy-monitoring business units of Maxim Integrated LED lighting business unit of NXP Semiconductors. Released industry's smallest 500V MOS with PFC silicon-controlled light-modula LED driver IC in SOT23 package. Released industry's first dual-output DC/DC IC. Released the industry's first non-inductive high-efficiency Triac dimmable driver 	try's
industry's first input current 6A step-up smart charging IC in QFN3x3 package. 2014 Established Hangzhou Innvolt Technology. Released industry's first SCR dimmable MR16 driver IC. Released industry's first 30V/15A synchronous step-up IC in DFN4x4 package. 2015 Released industry's first motor-driver IC in SOT23 package. Released industry's first high-performance MOS built-in 6.78 MHz wireless chargemitter IC. 2016 Acquired smart-meter and energy-monitoring business units of Maxim Integrated LED lighting business unit of NXP Semiconductors. Released industry's smallest 500V MOS with PFC silicon-controlled light-modula LED driver IC in SOT23 package. Released industry's first dual-output DC/DC IC. 2017 Released the industry's first non-inductive high-efficiency Triac dimmable driver	
 Established Hangzhou Innvolt Technology. Released industry's first SCR dimmable MR16 driver IC. Released industry's first 30V/15A synchronous step-up IC in DFN4x4 package. Released industry's first motor-driver IC in SOT23 package. Released industry's first high-performance MOS built-in 6.78 MHz wireless chargemitter IC. Acquired smart-meter and energy-monitoring business units of Maxim Integrated LED lighting business unit of NXP Semiconductors. Released industry's smallest 500V MOS with PFC silicon-controlled light-modula LED driver IC in SOT23 package. Released industry's first dual-output DC/DC IC. Released the industry's first non-inductive high-efficiency Triac dimmable driver 	ased
Released industry's first SCR dimmable MR16 driver IC. Released industry's first 30V/15A synchronous step-up IC in DFN4x4 package. Released industry's first motor-driver IC in SOT23 package. Released industry's first high-performance MOS built-in 6.78 MHz wireless chargemitter IC. Acquired smart-meter and energy-monitoring business units of Maxim Integrated LED lighting business unit of NXP Semiconductors. Released industry's smallest 500V MOS with PFC silicon-controlled light-modula LED driver IC in SOT23 package. Released industry's first dual-output DC/DC IC. Released the industry's first non-inductive high-efficiency Triac dimmable driver	
Released industry's first 30V/15A synchronous step-up IC in DFN4x4 package. Released industry's first motor-driver IC in SOT23 package. Released industry's first high-performance MOS built-in 6.78 MHz wireless chargemitter IC. 2016 Acquired smart-meter and energy-monitoring business units of Maxim Integrated LED lighting business unit of NXP Semiconductors. Released industry's smallest 500V MOS with PFC silicon-controlled light-modula LED driver IC in SOT23 package. Released industry's first dual-output DC/DC IC. 2017 Released the industry's first non-inductive high-efficiency Triac dimmable driver	
 Released industry's first motor-driver IC in SOT23 package. Released industry's first high-performance MOS built-in 6.78 MHz wireless chargemitter IC. Acquired smart-meter and energy-monitoring business units of Maxim Integrated LED lighting business unit of NXP Semiconductors. Released industry's smallest 500V MOS with PFC silicon-controlled light-modula LED driver IC in SOT23 package. Released industry's first dual-output DC/DC IC. Released the industry's first non-inductive high-efficiency Triac dimmable driver 	
Released industry's first high-performance MOS built-in 6.78 MHz wireless chargemitter IC. 2016 Acquired smart-meter and energy-monitoring business units of Maxim Integrated LED lighting business unit of NXP Semiconductors. Released industry's smallest 500V MOS with PFC silicon-controlled light-modula LED driver IC in SOT23 package. Released industry's first dual-output DC/DC IC. 2017 Released the industry's first non-inductive high-efficiency Triac dimmable driver	
emitter IC. 2016 Acquired smart-meter and energy-monitoring business units of Maxim Integrated LED lighting business unit of NXP Semiconductors. Released industry's smallest 500V MOS with PFC silicon-controlled light-modula LED driver IC in SOT23 package. Released industry's first dual-output DC/DC IC. 2017 Released the industry's first non-inductive high-efficiency Triac dimmable driver	
 Acquired smart-meter and energy-monitoring business units of Maxim Integrated LED lighting business unit of NXP Semiconductors. Released industry's smallest 500V MOS with PFC silicon-controlled light-modula LED driver IC in SOT23 package. Released industry's first dual-output DC/DC IC. Released the industry's first non-inductive high-efficiency Triac dimmable driver 	ng
LED lighting business unit of NXP Semiconductors. Released industry's smallest 500V MOS with PFC silicon-controlled light-modula LED driver IC in SOT23 package. Released industry's first dual-output DC/DC IC. 2017 Released the industry's first non-inductive high-efficiency Triac dimmable driver	and a
Released industry's smallest 500V MOS with PFC silicon-controlled light-modula LED driver IC in SOT23 package. Released industry's first dual-output DC/DC IC. 2017 Released the industry's first non-inductive high-efficiency Triac dimmable driver	anu
LED driver IC in SOT23 package. Released industry's first dual-output DC/DC IC. 2017 Released the industry's first non-inductive high-efficiency Triac dimmable driver	tina
Released industry's first dual-output DC/DC IC. 2017 Released the industry's first non-inductive high-efficiency Triac dimmable driver	ung
Released the industry's first non-inductive high-efficiency Triac dimmable driver	
	C.
Released the industry's smallest 28V/10A four-switch fully integrated buck conve in QFN4x4 package.	
Released the industry's smallest 3.2x3.2 high-efficiency SSD PMIC.	
Released the industry's smallest QFN4x4 20W power bank PMIC that supports fa	ct
charging of mobile phone.	31
Released the industry's smallest 5A switch IC with reverse insertion, over-voltage	and
over-current protection in QFN2x2 package.	una
2018 Industry's first single IC, single-inductor, 5-output smart LED dimmable driver IC	in
QFN5X5 package.	
Industry's first non-inductive, non-MLCC, high-efficiency Triac dimmable driver	
IOT buck DCDC IC with ultra-low static power dissipation, 0.5A current in DFN	IC.
package.	
Industry's first single IC 60W PD buck-boost DCDC IC in QFN5X5 package.	
2019 Industry first high efficiency 30W isolated charge pump fast charger IC.	
Industry leading miniLED driver IC for high quality display applications.	

2020	Silergy's first signal chain product has officially entered mass production and
	successfully applied to monitors. Large batches of products have also been delivered.
	Industry's first 100W USB PD fully integrated buck IC in QFN3X3 package.
	Industry's highest sensitivity environmental light sensor, which has successfully entered
	the medical application fields of heart rate and blood oxygen detection.
2021	First Triac Dimmable MR16 LED driver
	First DFN4x4 30V/15A Sync Boost Regulator

IV. Risks

(I) Risk factors

1. The impact of changes in interest rates, exchange rate fluctuations, and inflation, on the Company's gain or loss, and the Company's future response measures:

(1) Interest rate changes

Silergy incurred an interest expense of NT\$1,096,000 in 2021, mainly from interest expense generated from lease liability using the effective interest method, and will be amortized during the lease period. It amounts to 0.005% of the year's net operating revenue, showing limited impact on the Company's gain and loss.

As the Company increases its scale of operations and profitability, we have adequate equity fund and less reliance on loans from financial institutions. Hence, even if China's interest rates increase in the future, Silergy will not be exposed to risks from significant increase in interest expenses owing to increased interest rates. There will be no material impact on the Company due to interest rate changes.

(2) Exchange rate fluctuations

Majority of Silergy's sales and purchases are transacted in US dollars. As such, receivables and payables from the sales and purchases will offset each other, resulting in a natural hedging effect. The Company's 2021 exchange loss was NT\$101,074,000, amounting to 0.7% of the year's net operating revenue, showing limited impact on the Company's gain and loss.

The main functional currency of Silergy is US dollar, and there is no major risk of exchange rate fluctuation to date. To reduce the impact on the Company's gain or loss as a result of fluctuation in exchange rate, Silergy constantly collects currency exchange information, relies on real-time online exchange rate system, and strengthens communication with financial institutions, to determine the trend in exchange fluctuations and use it as basis for exchange settlements. Silergy strives to balance foreign currency assets and liabilities to achieve natural hedging and lower the impact from exchange rate fluctuations. In the future, Silergy will base on the exchange rate fluctuations and foreign currency funding needs, employ financial derivatives for hedging to avoid foreign exchange risks.

(3) Inflation

Silergy continues to monitor market price fluctuations and maintain positive interactions with both suppliers and customers. There has been no significant impact caused by inflation in recent years.

2. Policies on high-risk, highly leveraged investments, loans to other parties, endorsements, guarantees, and derivatives trading, main reasons for profits or losses generated thereby, and future response measures to be undertaken:

Silergy has formulated regulations that include Procedure for Acquisition and Disposition of Assets, Procedure for Loaning Capital to Other Parties, and Procedure for Endorsements and Guarantees. These regulations are used by Silergy and its subsidiaries as the basis for compliance when pursuing relevant activities. Up to the publication date of the annual report, Silergy has not made high-risk or highly leveraged investments, nor provided any capital loan to other parties, made no engagement in derivatives trading. Silergy practices a steady and conservative business strategy and focuses on our primary business. As we do not branch into high-risk industries, adopt a steady and conservative financial policy, and do not engage in highly leveraged investments, the risk is limited.

- 3. Future research and development plans and expected expenditure
 - (1) Future research and development plans
 - A. Develop high-efficiency and highly reliable high-voltage IC manufacturing processes to create control units, driver units, and highly integrated single-chip.
 - B. Develop novel digital-analog mixed control technologies, optimize system architecture, and promote smart PMIC developments.
 - C. Digitally controlled PMIC.
 - D. Develop sensor and detector IC for future Internet of Things (IoT) applications.
 - (2) Expected research and development expenditures

R&D investments by Silergy will be based on the progress achieved in the development of new products and technologies. With the growth of revenue in the future, Silergy will gradually increase its annual R&D expenses, and is expected to invest at least NT\$3.2 billion by 2022 to support the R&D projects of new product development in the future, and upgrading the performance of existing products, increasing the market competitiveness of the Company.

4. Major changes to local and overseas policies and laws that impact the Company's financial operations, and response measures:

Silergy's daily operations are compliant with both local and overseas laws and regulations, and our financial operations have not been affected by major changes in local or overseas policies and laws. Silergy is also constantly monitoring the trends and development in local and overseas policies to collect relevant information as reference for the management to develop suitable response strategies.

5. Developments in science and technology (including cyber security risks) as well as industrial change that impact the company's financial operations, and response measures:

Silergy has a strong foundation in research and development which has been recognized by our customers. Our management team constantly monitors the market development and technological trends, and assesses the impact of the risk on the Company's product positioning, so as to reduce all risk factors and generate maximum benefits for our shareholders. Silergy will also continue to invest in the research and development of new products, monitor product development cycles, formulate relevant response measures, and maintain stable financial structure and flexibility in capital allocation, to cater for future market development. In the last fiscal year up to the date of printing of the annual report,

changes in technologies and the industry did not have any material impact on the financial operations of Silergy.

6. Changes to corporate image that impact the Company's crisis management, and response measures

Silergy upholds the spirit of integrity management and stability, and is committed in improving quality, efficiency, and internal management, thereby establishing good reputation and corporate image in the industry. There were no changes to corporate image which led to business crisis. Silergy will continue to maintain corporate governance and operational transparency, as well as protect the shareholders' rights to strengthen the image of the Company.

7. Expected benefits and possible risks of mergers and acquisitions, and response measures

Silergy did not engage in any mergers or acquisitions in the past fiscal year and up to the publication date of the annual report. If there are any mergers and acquisition plan in the future, it will be handled in accordance with relevant laws and regulations and relevant regulations formulated by the Company, to protect the interests of the Company and shareholders.

8. Expected benefits and possible risks of plant expansion, and response measures

Silergy is an IC design house and adopts a fabless business model. There is no plan to expand the plant.

- 9. Risks resulting from consolidation of purchasing or sales operations, and response measures
 - (1) Risks resulting from consolidation of purchasing operations and response measures

Semiconductor industry is a vertical specialization business model. After Silergy completes a design, the rest of the manufacturing process, including photomask production, wafer fabrication, singulation, packaging, and backend testing are outsourced to other specialized companies. Wafer is the primary material in this production process. The key factors of consideration for IC design houses include process technology, quality yield, capacity, and delivery date. One or two fabrication plants are selected as suppliers, and Silergy selected Company R and Company S as ours. To avoid risks of supply shortage or interruptions, Silergy has also established a backup supply, maintains a constant supply proportion, and has built a positive relationship with its suppliers. Product technical specifications are also used to adjust supply proportions. Although consolidation of supply operations is common in the industry, Silergy will continue to monitor the state of production and maintain close contact to avoid risks of over consolidation of production.

(2) Risks resulting from consolidation of sales and response measures

In 2021, sales to the Company's top one customer is approximately 12% and, while that to most of other customers was lower than 10%. In general, there is no risk of over-consolidation of sales. Silergy also constantly monitors the customer's financial status, makes credit assessments, and sets aside an allowance for doubtful accounts according to the collection and aging of delinquent accounts. Besides establishing a positive and stable partnership with its customers, Silergy continues to expand its customer base.

10. Impact and risk to the Company due to major quantity of shares belonging to a director, supervisor, or shareholder holding greater than a 10% stake in the Company has been transferred or changed hands, and response measures:

For the past fiscal year up to the publication date of this report, changes to members of the board of directors, directors, and major shareholders holding at least ten percent (10%) of the shares did not result in operation risks or material impact to the finances and operations of Silergy.

11. Impact and risk due to any change in governance rights in the company, and response measures

Over the past fiscal year up to the publication date of this report, there has been no change in governance rights in Silergy. Silergy has enhanced various corporate governance measures and introduced independent directors to safeguard the rights and interests of its shareholders. Silergy's professional managerial officers manage our day-to-day operations, and our strong management team has made significant contributions to the performances of the Company, and is expected to continue to gain support from the shareholders. Hence, any change in management power in the future will not have material negative impact on the Company's management and operational advantages.

- 12. Any litigious or non-litigious matters or administrative disputes up to the publication date of this report where the company and company directors, supervisors, general managers, and persons with actual responsibility in the company, and major shareholders holding more than 10% of the company's shares and affiliated companies who have been concluded through final judgment or still under litigation, to be a party thereof, and where the results thereof could materially affect the shareholders' equity or prices of the company's securities, as well as the facts of the dispute, amount of money at stake, date of litigation commencement, and main parties to the litigation: No such incident.
- 13. Other material risks and response measures
 - (1) Safeguarding shareholder rights and interests

There are a number of differences in the provisions of the Cayman Islands Companies Law and the Company Act of the Republic of China (ROC). Although Silergy has revised its Articles of Incorporation according to the Checklist for the Protection of Shareholder Rights and Interests in the Registration Site of a Foreign Issuer, there are still a number of differences related to corporate operations in the laws of both countries. An investor is unable to adopt the concept of legal rights protection for investments in Taiwanese companies when investing in a Cayman Islands company. Investors should have proper understanding and acquire professional advice to ensure that investments made in a company incorporated in the Cayman Islands are subject to shareholders' rights protection.

(2) Overall risks of economy, political environment, foreign exchange, and laws

Silergy is registered in the Cayman Islands while the major business operations are conducted in China. The overall economy, changes in political environment and foreign exchange fluctuations of the country of incorporation and countries where its main operations are conducted will affect the operations of Silergy.

(3) Cash dividend distribution and tax liabilities

According to the relevant laws of China, when a subsidiary in China distributes profit, at least 10% of net income after taxes (NIAT) every year must be first set aside

as the legal surplus (regarded as a legal reserve that cannot be distributed as dividend on shares until it reaches 50% of the registered capital of the company). A tax on any share dividend, bonus, interest, and other income earned in and from China by a nonresident company of a country or territory that has signed a tax agreement with China shall be, according to the provisions of the relevant tax agreement, less than 10%. After the company's applications are reviewed and approved by a competent tax authority, the company may be eligible to the agreed tax rate. With the exception of the aforementioned scenarios, and when the China subsidiary remits the share dividends to places outside China, an income tax of 10% shall be deducted on behalf of the shareholder. These provisions may potentially reduce the ability of Silergy to distribute share dividends to its shareholders. A subsidiary in China must comply with local laws for overseas remittance of shares dividend. If China changes laws related to the aforementioned activities and to dividend remittance so that a subsidiary of Silergy in China is unable to comply with the relevant laws or must acquire permission or submit files related to the activities, there may be a risk of failure to remit share dividends.

(4) Rapid changes to market scale of the product

The demand for consumer electronics depends on the consumer's taste, preference, and government policies of various countries. End-user product suppliers, which include Silergy's customers and market share, are constantly and rapidly changing. The integration of Silergy's products and manufacturers, and the growth of the Company's product market share, in the past and foreseeable future, depend on the ability in predicting consumer tastes and preference, as well as the Company's ability to provide cost-effective design, production, and sale of product to end consumers who control the market.

Silergy will continue to monitor the market demand and work closely with end product manufacturers, so as to grasp market opportunities. We will research and develop more innovative and advanced products, and beat our competitors in launching new products that meet the customer's tastes and preferences to reduce risks caused by demand changes in consumer electronics.

(5) Risks of reduced average sales prices

ICs developed and sold by Silergy are widely used in various types of consumer electronics. Potential price pressure from customers, and the highly competitive and price sensitivity consumer products, may cause a rapid drop in price in the future, leading to reduced gross earnings for Silergy. With expected price pressure from competitors, Silergy may have to lower its products' average sale price. If Silergy is unable to increase sales volume, reduce manufacturing cost, or quickly develop more innovative and higher value-added products to compensate for the reduction in average sales price, it may affect the Company's gross earnings and financial results.

Silergy will continue to monitor customer demands, research and develop products that are more innovative and with more added value to create new markets. It will also continue to use flexible and low-cost business models to raise profitability, in the aim to reduce the risks of falling average selling prices of consumer electronics.

(6) Risks for violating intellectual property laws and patent rights

As commonly seen in semiconductor industry, Silergy or its customers may encounter intellectual property charges from time to time, or may discover that patent rights or IP rights owned by others contain technologies, products or services of Silergy or its end customers. It is a characteristic of the semiconductor industry that many companies own a large number of patents and other IPs, and actively seek, protect and exercise these IP rights.

Silergy is an IC design house, and its core assets are its research and development personnel, and the intangible intellectual properties developed by them. If the Company's intellectual properties are infringed by third parties, besides affecting the Company's products and revenue, significant time and cost may be incurred in legal proceedings to protect the Company's interest, which may have adverse effect on the Company's operations.

Charges of IP infringement are not uncommon in the technology industry. Silergy may also face IP infringement charges in the future. Regardless of whether there is sufficient evidence, the accusation may affect the Company's reputation, finance, business and revenue, and may cause the Company to incur high litigation cost, resulting in adverse impact on the Company's operations.

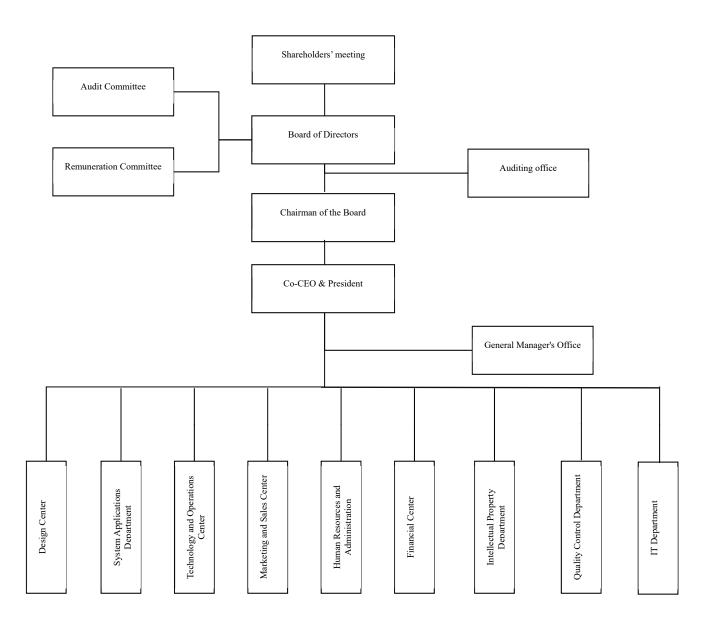
(7) Information security risk

Information security control is an unavoidable issue for companies in the era of industrial control and Internet of Things. In terms of network security planning, Silergy has established security control mechanism in its computer network system to prevent unauthorized system access, conducts periodic review and assessment on various software and hardware security and firewall settings, regularly conveys information security policies and regulations to the employees, conducts tests and network intrusion in a non-periodic manner, and conducts publication and drills for response procedures of possible impacts. The Company has established information security management regulations, where information security and protection and emergency response procedures for information and communication security shall be handled accordingly.

Chapter III Corporate Governance Report

I. Organization

(I) Organizational structure



(II) Responsibilities and functions of major departments

Department	Duties and responsibilities							
	1. Establish or revise an internal control system.							
	2. Evaluate the effectiveness of the internal control system.							
	3. Establish or amend the handling procedures for financial or operational actions of							
	material significance, such as acquisition or disposal of assets, derivatives trading,							
	extension of monetary loans to others, or endorsements or guarantees for others.							
	4. Resolve issues related to the personal interest of a director.							
	5. Approve material asset or derivatives transaction.							
Audit Committee	6. Review and approve material monetary loan, endorsement, or provision of							
	guarantee.							
	7. Offering, issuance, or private placement of equity-type securities.							
	8. Appoint, discharge, or set remuneration for certified public accountants.							
	9. Appoint or discharge financial, accounting, or internal audit supervisors.							
	10. Audit annual and semi-annual financial reports.							
	11. Any other material matter so required by the Company or the competent authority.							
	1. Formulate and regularly review the policy, system, standards, and structure of the							
Remuneration	performance assessment and remuneration of directors and managerial officers.							
Committee								
	 Regularly review and set remuneration of directors and managerial officers. Establish, amend, evaluate, and approve the ICS of the company. 							
	2. Implement auditing and independent assessment of the activities of central or							
Auditing Office	branch units.							
Auditing Office								
	3. Research, improve, and recommend matters related to legal regulations and auditing techniques.							
	<u> </u>							
Chairman	Decides on the major businesses and administrative activities of the Company.							
Co-CEO &	Jointly implements the resolution of the shareholders' meeting and the board of							
President	directors, manage all Company's matters and outline the directions and objectives of the							
Fiesidelli	Company's business and operations.							
General Manager's	Responsible for internal and external coordination for overall operations, and comprises							
Office	investor relation and stock affairs personnel.							
	1. R&D and design of new product technologies, circuit layout and verification of							
Design Center								
Design Center	products.							
Design Center	products. 2. Review, implement, and evaluate research proposals.							
Design Center	2. Review, implement, and evaluate research proposals.							
_	 Review, implement, and evaluate research proposals. Manage Company's production and outsourced processes, achieve the annual goals 							
Technology and	2. Review, implement, and evaluate research proposals.							
_	 Review, implement, and evaluate research proposals. Manage Company's production and outsourced processes, achieve the annual goals of production plans and cost control. Responsible for product testing, verification, maintenance, and quality improvement. 							
Technology and Operations Center	 Review, implement, and evaluate research proposals. Manage Company's production and outsourced processes, achieve the annual goals of production plans and cost control. Responsible for product testing, verification, maintenance, and quality improvement. 							
Technology and Operations Center System	 Review, implement, and evaluate research proposals. Manage Company's production and outsourced processes, achieve the annual goals of production plans and cost control. Responsible for product testing, verification, maintenance, and quality improvement. 							
Technology and Operations Center System Applications	 Review, implement, and evaluate research proposals. Manage Company's production and outsourced processes, achieve the annual goals of production plans and cost control. Responsible for product testing, verification, maintenance, and quality improvement. Define, research and develop, and verify product architecture and application 							
Technology and Operations Center System	 Review, implement, and evaluate research proposals. Manage Company's production and outsourced processes, achieve the annual goals of production plans and cost control. Responsible for product testing, verification, maintenance, and quality improvement. Define, research and develop, and verify product architecture and application systems. 							
Technology and Operations Center System Applications Department	 Review, implement, and evaluate research proposals. Manage Company's production and outsourced processes, achieve the annual goals of production plans and cost control. Responsible for product testing, verification, maintenance, and quality improvement. Define, research and develop, and verify product architecture and application systems. Evaluate customer requirements and support customer service activities for field application departments. 							
Technology and Operations Center System Applications Department Marketing and	 Review, implement, and evaluate research proposals. Manage Company's production and outsourced processes, achieve the annual goals of production plans and cost control. Responsible for product testing, verification, maintenance, and quality improvement. Define, research and develop, and verify product architecture and application systems. Evaluate customer requirements and support customer service activities for field application departments. Responsible for product sales, customer service, and sales market expansion. 							
Technology and Operations Center System Applications Department	 Review, implement, and evaluate research proposals. Manage Company's production and outsourced processes, achieve the annual goals of production plans and cost control. Responsible for product testing, verification, maintenance, and quality improvement. Define, research and develop, and verify product architecture and application systems. Evaluate customer requirements and support customer service activities for field application departments. Responsible for product sales, customer service, and sales market expansion. Collect overseas and domestic market information, analyze industrial trends, and 							
Technology and Operations Center System Applications Department Marketing and Sales Center	 Review, implement, and evaluate research proposals. Manage Company's production and outsourced processes, achieve the annual goals of production plans and cost control. Responsible for product testing, verification, maintenance, and quality improvement. Define, research and develop, and verify product architecture and application systems. Evaluate customer requirements and support customer service activities for field application departments. Responsible for product sales, customer service, and sales market expansion. Collect overseas and domestic market information, analyze industrial trends, and investigate competitors' information. 							
Technology and Operations Center System Applications Department Marketing and	 Review, implement, and evaluate research proposals. Manage Company's production and outsourced processes, achieve the annual goals of production plans and cost control. Responsible for product testing, verification, maintenance, and quality improvement. Define, research and develop, and verify product architecture and application systems. Evaluate customer requirements and support customer service activities for field application departments. Responsible for product sales, customer service, and sales market expansion. Collect overseas and domestic market information, analyze industrial trends, and investigate competitors' information. Provide accurate and effective financial accounting information, and make use 							
Technology and Operations Center System Applications Department Marketing and Sales Center Financial Center	 Review, implement, and evaluate research proposals. Manage Company's production and outsourced processes, achieve the annual goals of production plans and cost control. Responsible for product testing, verification, maintenance, and quality improvement. Define, research and develop, and verify product architecture and application systems. Evaluate customer requirements and support customer service activities for field application departments. Responsible for product sales, customer service, and sales market expansion. Collect overseas and domestic market information, analyze industrial trends, and investigate competitors' information. Provide accurate and effective financial accounting information, and make use investment or financing activities to generate value for the Company. 							
Technology and Operations Center System Applications Department Marketing and Sales Center	 Review, implement, and evaluate research proposals. Manage Company's production and outsourced processes, achieve the annual goals of production plans and cost control. Responsible for product testing, verification, maintenance, and quality improvement. Define, research and develop, and verify product architecture and application systems. Evaluate customer requirements and support customer service activities for field application departments. Responsible for product sales, customer service, and sales market expansion. Collect overseas and domestic market information, analyze industrial trends, and investigate competitors' information. Provide accurate and effective financial accounting information, and make use investment or financing activities to generate value for the Company. Responsible for human resources management, administration and general affairs, 							
Technology and Operations Center System Applications Department Marketing and Sales Center Financial Center Human Resources	 Review, implement, and evaluate research proposals. Manage Company's production and outsourced processes, achieve the annual goals of production plans and cost control. Responsible for product testing, verification, maintenance, and quality improvement. Define, research and develop, and verify product architecture and application systems. Evaluate customer requirements and support customer service activities for field application departments. Responsible for product sales, customer service, and sales market expansion. Collect overseas and domestic market information, analyze industrial trends, and investigate competitors' information. Provide accurate and effective financial accounting information, and make use investment or financing activities to generate value for the Company. Responsible for human resources management, administration and general affairs, environmental protection public security, and occupational safety and health activities. 							
Technology and Operations Center System Applications Department Marketing and Sales Center Financial Center Human Resources IT department	 Review, implement, and evaluate research proposals. Manage Company's production and outsourced processes, achieve the annual goals of production plans and cost control. Responsible for product testing, verification, maintenance, and quality improvement. Define, research and develop, and verify product architecture and application systems. Evaluate customer requirements and support customer service activities for field application departments. Responsible for product sales, customer service, and sales market expansion. Collect overseas and domestic market information, analyze industrial trends, and investigate competitors' information. Provide accurate and effective financial accounting information, and make use investment or financing activities to generate value for the Company. Responsible for human resources management, administration and general affairs, 							
Technology and Operations Center System Applications Department Marketing and Sales Center Financial Center Human Resources IT department Intellectual	 Review, implement, and evaluate research proposals. Manage Company's production and outsourced processes, achieve the annual goals of production plans and cost control. Responsible for product testing, verification, maintenance, and quality improvement. Define, research and develop, and verify product architecture and application systems. Evaluate customer requirements and support customer service activities for field application departments. Responsible for product sales, customer service, and sales market expansion. Collect overseas and domestic market information, analyze industrial trends, and investigate competitors' information. Provide accurate and effective financial accounting information, and make use investment or financing activities to generate value for the Company. Responsible for human resources management, administration and general affairs, environmental protection public security, and occupational safety and health activities. Responsible for computer and information product purchase, maintenance, and security. 							
Technology and Operations Center System Applications Department Marketing and Sales Center Financial Center Human Resources IT department Intellectual Property	 Review, implement, and evaluate research proposals. Manage Company's production and outsourced processes, achieve the annual goals of production plans and cost control. Responsible for product testing, verification, maintenance, and quality improvement. Define, research and develop, and verify product architecture and application systems. Evaluate customer requirements and support customer service activities for field application departments. Responsible for product sales, customer service, and sales market expansion. Collect overseas and domestic market information, analyze industrial trends, and investigate competitors' information. Provide accurate and effective financial accounting information, and make use investment or financing activities to generate value for the Company. Responsible for human resources management, administration and general affairs, environmental protection public security, and occupational safety and health activities. 							
Technology and Operations Center System Applications Department Marketing and Sales Center Financial Center Human Resources IT department Intellectual	 Review, implement, and evaluate research proposals. Manage Company's production and outsourced processes, achieve the annual goals of production plans and cost control. Responsible for product testing, verification, maintenance, and quality improvement. Define, research and develop, and verify product architecture and application systems. Evaluate customer requirements and support customer service activities for field application departments. Responsible for product sales, customer service, and sales market expansion. Collect overseas and domestic market information, analyze industrial trends, and investigate competitors' information. Provide accurate and effective financial accounting information, and make use investment or financing activities to generate value for the Company. Responsible for human resources management, administration and general affairs, environmental protection public security, and occupational safety and health activities. Responsible for computer and information product purchase, maintenance, and security. 							
Technology and Operations Center System Applications Department Marketing and Sales Center Financial Center Human Resources IT department Intellectual Property	 Review, implement, and evaluate research proposals. Manage Company's production and outsourced processes, achieve the annual goals of production plans and cost control. Responsible for product testing, verification, maintenance, and quality improvement. Define, research and develop, and verify product architecture and application systems. Evaluate customer requirements and support customer service activities for field application departments. Responsible for product sales, customer service, and sales market expansion. Collect overseas and domestic market information, analyze industrial trends, and investigate competitors' information. Provide accurate and effective financial accounting information, and make use investment or financing activities to generate value for the Company. Responsible for human resources management, administration and general affairs, environmental protection public security, and occupational safety and health activities. Responsible for computer and information product purchase, maintenance, and security. Responsible for product IP writing, application and maintenance. 							
Technology and Operations Center System Applications Department Marketing and Sales Center Financial Center Human Resources IT department Intellectual Property Department	 Review, implement, and evaluate research proposals. Manage Company's production and outsourced processes, achieve the annual goals of production plans and cost control. Responsible for product testing, verification, maintenance, and quality improvement. Define, research and develop, and verify product architecture and application systems. Evaluate customer requirements and support customer service activities for field application departments. Responsible for product sales, customer service, and sales market expansion. Collect overseas and domestic market information, analyze industrial trends, and investigate competitors' information. Provide accurate and effective financial accounting information, and make use investment or financing activities to generate value for the Company. Responsible for human resources management, administration and general affairs, environmental protection public security, and occupational safety and health activities. Responsible for computer and information product purchase, maintenance, and security. 							

II. Information on the directors and main managerial officers (I) Directors information (Silergy has not appointed any supervisors):

March 31, 2022, Unit: 1000 shares; %

													1, 2022, Offic. 1000 Shares, 70						
Title	Name	Gender Age	l election	Length of term		Shares whe elect	en ed	Shares	ntly d	by directors in the name of other persons		by directors in the name of other		by directors in the name of other persons		directors in the name of other persons		Main experience and academic background	Positions currently assumed in Silergy and other companies
Chairman	Wei Chen	Male 50~55	2019/6/13	3 years	2008/02/07							PhD, Department of Electrical Engineering, Virginia Polytechnic Institute and State University, USA Technical Manager, Linear Technology Deputy Chief System and Applications Technology Officer, Monolithic Power Systems, Inc.	For information on positions in the Company's affiliates, please refer to "Directors, supervisors, and general managers of affiliated companies" under "VIII. Special Items to be Included" (Page 99 - 100) of the Annual Report.						
Director	Budong You	Male 50~55	2019/6/13	3 years	2008/02/22	3,687	4.08	3,745	3.95	ı	-	PhD, Department of Electrical Engineering, Virginia Polytechnic Institute and State University, USA Deputy Technology Manager, Volterra Semiconductor	For information on positions in the Company's affiliates, please refer to "Directors, supervisors, and general managers of affiliated companies" under "VIII. Special Items to be Included" (Page 99 - 100) of the Annual Report.						
Director	Jiun-huei Shih	Male 45~50	2019/6/13	3 years	2016/6/2	-	-	-	_	-	-	JD, Stanford University Law school BS, United States Military Academy Managing Director and Partner at JP Morgan/One Equity Partners Industry banker at both Merrill Lynch and Deutsche	Founding Partner, Hudson Highland Partners Advisory Partner, eJnnn Phecda Partners						

Title	Name	Gender Age	election	Length of term	Llate of	Shares who elect	en æd	Shar currer held	ntly d	by directors in the name of other persons		directors in the name of other persons		by directors in the name of other persons		Main aynarianaa and aaadamia	Positions currently assumed in Silergy and other companies
Independent director	Shun-hsiung Ko	Male 55~60	2019/6/13	3 years	2013/3/29		-	-	-	-	-	Masters, Finance, National Taiwan University (NTU) CPA, Jianda Lianhe Accounting Firm	CPA, Jianda Lianhe Accounting Firm Independent director, Nishoku Technology Inc. Independent director, Ruentex Development Co. Ltd				
Independent director	Yong-Song Tsai	Male 65~70	2019/6/13	3 years	2014/6/24	-	-	-	-	-	-	Masters, International Business, National Taiwan University (NTU) Partner, APP Capital Limited Deputy General Manager, Walden International Taiwan Co., Ltd.	Independent director, WAFER WORKS Corporation				
Independent director	Henry King	Male 55~60	2019/6/13	3 years	2016/6/2	-	-	-	-	-	-	EMBA Enterprise Class, National Cheng-Chi University, TAIWAN MBA in Finance, Loyola University of Chicago, USA BS in Electrical Engineering (minor in BA), National Central University, TAIWAN Managing Director, Co-head of Asia Technology team, Head of Taiwan research, Goldman Sachs Asia Senior analyst, Credit Suisse	Chairman, Kashman Investment Co., Ltd Director, GOLDEN BRIDGE ELECTECH INC. Independent Director, CHIP HOPE CO., LTD Independent Director, PANRAM INTERNATIONAL CORP.				

Silergy shares held by spouse or minor children: None.

Any managerial officer, director, or supervisor who is a spouse or relative within the second degree of kinship: None.

Where the Chairperson and the general manager or person of an equivalent post (the highest level manager) of the Company are the same person, spouses, or relatives within the first degree of kinship, an explanation shall be given of the reason for, reasonableness, necessity thereof, and the measures adopted in response thereto (such as increase number of independent directors, and more than half of the directors do not concurrently hold position as an employee or managerial officer): none

Professional qualifications and independence of the directors:

The Company has specified in the Regulations Governing the Election of Directors and Independent Directors that the composition of the Board of Directors shall be determined by taking diversity into consideration and formulating an appropriate policy on diversity based on the company's business operations, operating dynamics, and development needs. It is advisable that the policy include, without being limited to, the following two general standards:

- 1. Basic requirements and values: Gender, age, nationality, and culture.
- 2. Professional knowledge and skills: A professional background (e.g., law, accounting, industry, finance, marketing, technology), professional skills, and industry experience.

All members of the board shall have the knowledge, skills, and experience necessary to perform their duties. The board of directors shall possess the following abilities: 1. Ability to make operational judgments. 2. Ability to perform accounting and financial analysis. 3. Ability to conduct management administration. 4. Ability to conduct crisis management. 5. Knowledge of the industry. 6. An international market perspective. 7. Ability to lead. 8. Ability to make policy decisions. The current members of the Board of Directors includes three independent directors, where the independent directors accounted for 43% of the Board. Members of the Board have an age distribution of 45-70 years old. The circumstances described in Article 26-3, Paragraphs 3 and 4 of the Securities and Exchange Act do not exist among the directors. Please refer to the table above for the nationality and industrial experience of each director and refer to the table below for their professional ability and independence:

March 31, 2022

		I have more than five y	ears of professional	С	on	ıpli	ant	to	th	e re	equ	iiro	eme	nts	
Condition	Currently serving	e and the following qua	inications?		(01 11	100	pe	na	enc	e (INC	ote)		
Name	higher post in a private or public college or university in the	judge, prosecutor, lawyer, accountant, or other professional practice or technician that must undergo national examinations and specialized	f, accountant, or business' administration, legal affairs, list undergo finance, accounting, or business sector of					11		Currently serving as an independent director of other public companies					
Wei Chen	-	-	V	-	-	-	- -	-	-	V	V '	V	V	V	0
Budong You	-	-	V	-	-	-	- -	-	-	V	V '	V	V	V	0
Jiun-huei Shih	-	-	V	V	V	V	ΙV	V	V	V	V '	V	V	V	0
Yong-Song Tsai	-	-	V	V	V	V	ΙV	V	V	V	V '	V	V	V	1
Shun-hsiung Ko	-	V	V	V	V	V	ΙV	V	V	V	V '	V	V	V	2
Henry King	-	-	V	V	V	V	V	V	V	V	V	V	V	V	2

Note: For any director or supervisor who fulfills the relevant condition(s) for two fiscal years before being elected to the office or during the term of office, put a "V" sign in the box for the corresponding conditions.

(1) Not an employee of the Company or any of its affiliates.
(2) Not a director or supervisor of the Company or any of its affiliates.
(3) Not a director or supervisor of the Company or any of its affiliates.
(4) Not a natural person shareholder who holds more than 1% of issued shares or is ranked top ten in terms of the total quantity of shares held, including the shares held in the name of the person's spouse, minor children, or in the name of others.
(4) Not a spouse, relative within the second degree of kinship, or lineal relative within the third degree of kinship, of a managerial officer under subparagraph (1) or any of the persons in subparagraphs (2) and (3).
(5) Not a director, supervisor, or employee of a corporate shareholder that directly holds 5% or more of the total number of issued shares of the Company, or that ranks among the top five in shareholdings, or that designates its representative to serve as a director or supervisor of the Company under Article 27, paragraph 1 or 2 of the Company Act. (do not apply to independent directors appointed in accordance with the Act or the laws and regulations of the local country by, and concurrently serving as such at, the Company and its parent or subsidiary or a subsidiary of the same parent).

as such at, the Company and its parent or subsidiary or a subsidiary of the same parent).

(6) Majority of the Company's director seats or voting shares and those of any other company are not controlled by the same person: a director, supervisor, or employee of that other company. (do not apply to independent directors appointed in accordance with the Act or the laws and regulations of the local country by, and concurrently serving as such at, the Company and its parent or subsidiary or a subsidiary of the same parent).

(7) The Company's chairperson, general manager, or person holding an equivalent position of the Company, and a person in any of those positions at another company or institution are not the same person and are not spouses: a director (or governor), supervisor, or employee of that other company or institution. (do not apply to independent directors appointed in accordance with the Act or the laws and regulations of the local country by, and concurrently serving as such at, the Company and its parent or subsidiary or a subsidiary of the same parent).

(8) Not a director, supervisor, officer, or shareholder holding 5% or more of the shares, of a specified company or institution that

has a financial or business relationship with the Company. (do not apply to specified company or institution holds 20% or more and no more than 50% of the total number of issued shares of the Company, and to independent directors appointed in accordance with the Act or the laws and regulations of the local country by, and concurrently serving as such at, the Company

and its parent or subsidiary or a subsidiary of the same parent).

(9) Not a professional individual who, or an owner, partner, director, supervisor, or officer of a sole proprietorship, partnership, company, or institution that, provides auditing services to the Company or any affiliate of the Company, or that provides commercial, legal, financial, accounting or related services to the Company or any affiliate of the Company for which the provider in the past 2 years has received cumulative compensation exceeding NT\$500,000, or a spouse thereof. However, this restriction does not apply to a member of the remuneration committee, public tender offer review committee, or special committee for merger/consolidation and acquisition, who exercises powers pursuant to the Securities and Exchange Act or to the Business Mergers and Acquisitions Act or related laws or regulations.
(10) Not a spouse or a relative within the second degree of kinship with any director.
(11) Where none of the circumstances in the subparagraphs of Article 30 of the Company Act applies.
(12) Where the person is not elected in the capacity of the government, a juristic person, or a representative thereof as provided in Article 27 of the Company Act.

(II)Information of main managerial officers:

March 31, 2022, Unit: Thousand shares; %

-							10	larch 31, 2022, Unit:	Thousand shares, 70
Title	Name	Gender	Date of appointment	Shares	d	Shar held by manag office the na of ot perso	by gerial rs in ame her ons	Main experience and academic background	Positions currently assumed in other companies affiliated companies
Chairman	Wei Chen	Male	2008/02/07					Virginia Polytechnic Institute and State University, USA;	positions in the Company's affiliates, please refer to "Directors, supervisors, and general managers of affiliated companies" under "VIII. Special Items to be Included"
Co-CEO & President	Budong You	Male	2008/02/22	3,745	3.95	-	-	PhD, Department of Electrical Engineering, Virginia Polytechnic Institute and State University, USA; Deputy Technology Manager, Volterra Semiconductor	
Co-CEO & President	Michael Grimm	Male	2008/05/19	1,827	1.93	-	_	Masters, Electrical Engineering, University of California, Berkeley General Manager, Notebook Computers Business Unit, Maxim Integrated	
VP of Asia Sales	Chih-chung Lu	Male	2016/11/14	12	0.01	-	_	Deputy Marketing Manager, Magnachip Semiconductor Corp; General Manager of Taiwan Region, ON Semiconductor Marketing Manager of Taiwan Region, Fairchild Semiconductor	
Fellow	Jaime Tseng	Male	2008/05/28	1,285	1.36	_	-	Electrical Engineering, University of California, Berkeley; Design Manager, Linear Technology	

Title	Name	Gender	Date of appointment	Shai hel		Shar held by manag officer the na of otl perso	erial es in me ner	and academic	Positions currently assumed in other companies affiliated companies
Chief Financial Officer	Shao-wei Chen	Male	2020/04/28	Shares 0	0.00	Shares -		Department of Accounting, Chung Yuan Christian University; Financial manager, BenQ Materials Corp.	

Silergy shares held by spouse or minor children: None.

Managerial officer has, during the above period, held a position at the accounting firm of its certified public accountant or at an affiliated enterprise of such accounting firm: none.

Any managerial officer who is a spouse or relative within the second degree of kinship: none.

Where the Chairperson and the general manager or person of an equivalent post (the highest level manager) of the Company are the same person, spouses, or relatives within the first degree of kinship, an explanation shall be given of the reason for, reasonableness, necessity thereof, and the measures adopted in response thereto (such as increase number of independent directors, and more than half of the directors do not concurrently hold position as an employee or managerial officer): none

III. Remuneration paid out to directors, general manager, and vice presidents in the last three years

(I) Director's remuneration:

Unit: NT\$ thousand; thousand shares; %

		Name				Director's r					Proportion	n of sum of		Emp.	loyee remi	ineration for	r other	activities			Proportio	n of sum of	
Title			Remuner	ration (A)	Retireme (I	ent pension B)	Dire remun (ctor's eration C)	fe	CACCULION	A, B, C,	and D, to	and specia	, bonuses al expenses Note)	Retireme (nt pension F)	Emp	loyee's co			G, to	D, E, F and NIAT	Whether the person receives
	Title		The Company in th		companies	The Company	All companies in the	The Company	All companies in the	anies The companie	companies in the	in the		companies in the	The Company	All companies in the	The	Company		ompanies financial eport	1116		remuneration from non- subsidiary
					1 Jilliani	financial report	Company	financial report	financial report	financial report	Company	financial report	Company	financial report	Cash	Dividend	Cash	Dividend Sum	Company	financial report	investments		
		Wei Chen																					
Г	Director	Budong You						2 570		0.4		0.06		17,926					1,163			0.40	None
1	Jirccioi	Jiun-huei Shih			- -	- 1	-	3,570	-	84	-	- 0.06	0 -	- 17,920	-	-	-	- -	1,103	103 -	-	0.40	None
		Lai-Juh Chen																					
Ind		Shun-hsiung Ko																					
	lependent director	Yong-Song Tsai	-	-	-	-	-	8,280	-	224	-	0.15	-	-	-	-	-	-	-	-	-	0.15	None
	director	Henry King																					

Independent directors' remuneration policies, system, standard and structure, and the relation to the individual's responsibilities, risk, time spent by the individual, etc.: Independent directors' remuneration shall be assessed in accordance with the Company's "Regulations for Board Performance Evaluation". The Company's remuneration committee and board of directors, shall in accordance with the Company's Articles of Association, take into account the individual's responsibilities, risk, the time spent by the individual, etc., as well as the reasonable remuneration standard in the industry, both locally and overseas.

Remuneration provided to a director for providing services (such as serving as a non-employed consultant) to any company in the financial report in the most recent fiscal year: None. Lai-Juh Chen resigned his commission.on August 4, 2021.

Note: Salary expenses recognized under IFRS 2 Share-based Payment, such as employee share subscription warrants, new restricted employee shares, and participation in subscription of stocks in cash capital increase, shall be included in the remuneration.

Table of remuneration range

	Name of director						
Remuneration range for each Company's director	S	um of first four items (A+B+C+D)	Sur	m of first seven items (A+B+C+D+E+F+G)			
	The Company	All companies in this Financial Report	The Company	All companies in this Financial Report			
Less than NT\$1,000,000	-	Wei Chen, Budong You	-	-			
NT\$1,000,000 (inclusive) to 2,000,000 (not inclusive)	-	Lai-Juh Chen	-	Lai-Juh Chen			
NT\$2,000,000 (inclusive) to 3,500,000 (not inclusive)	-	Jiun-huei Shih, Henry King, Shun-hsiung Ko, Yong-Song Tsai,	-	Jiun-huei Shih, Henry King, Shun-hsiung Ko, Yong-Song Tsai,			
NT\$3,500,000 (inclusive) to 5,000,000 (not inclusive)	-	-	-	-			
NT\$5,000,000 (inclusive) to 10,000,000 (not inclusive)	-	-	-	Budong You			
NT\$10,000,000 (inclusive) to 15,000,000 (not inclusive)	-	-	-	Wei Chen			
NT\$15,000,000 (inclusive) to 30,000,000 (not inclusive)	-	-	-	-			
NT\$30,000,000 (inclusive) to 50,000,000 (not inclusive)	-	-	-	-			
NT\$50,000,000 (inclusive) to 100,000,000 (not inclusive)	-	-	-	-			
More than NT\$100,000,000	-	-	-	-			
Total	-	7 people	-	7 people			

	Name	Salary (A)		Retirement pension (B)		Bonuses and special expenses (C) (Note) and special expenses (C) (Note)		Employee's remuneration (D)			Proportion B, C, and	Whether the person		
Title		The Company	All companies		All companies in this Financial Report	The	All .	The Company		All companies listed in this Financial Report			All companies	receives remuneration from non-
			listed in this Financial Report	Company			in this Financial Report		Dividend	Cash	Dividend	The Company	in this Financial Report	subsidiary investments
Chairman	Wei Chen													
Co-CEO & President	Budong You													
Co-CEO & President	Michael Grimm	-	30,890	-	-	-	5,223	-	-	6,308	-	-	0.74	None
IVP of Asia Sales	Chih-chung Lu													

Note: Salary expenses recognized under IFRS 2 Share-based Payment, such as employee share subscription warrants, new restricted employee shares, and participation in subscription of stocks in cash capital increase, shall be included in the remuneration.

Table of remuneration range

D	Name of the general manager and vice presidents					
Remuneration range for general manager and vice presidents	The Company	All companies in the financial report $(A + B + C + D)$				
Less than NT\$1,000,000	-	-				
NT\$1,000,000 (inclusive) to 2,000,000 (not inclusive)	-	-				
NT\$2,000,000 (inclusive) to 3,500,000 (not inclusive)	-	-				
NT\$3,500,000 (inclusive) to 5,000,000 (not inclusive)	-	-				
NT\$5,000,000 (inclusive) to 10,000,000 (not inclusive)	-	Budong You, Michael Grimm, Chih-chung Lu				
NT\$10,000,000 (inclusive) to 15,000,000 (not inclusive)	-	Wei Chen				
NT\$15,000,000 (inclusive) to 30,000,000 (not inclusive)	-	-				
NT\$30,000,000 (inclusive) to 50,000,000 (not inclusive)	-	-				
NT\$50,000,000 (inclusive) to 100,000,000 (not inclusive)	-	-				
More than NT\$100,000,000	-	-				
Total	-	4 people				

(III) Names of managerial officers provided with employee's compensation and state of distribution:

Unit: NT\$ thousand; %

	Title	Name	Dividend	Cash	Total	Ratio to NIAT
	Co-CEO & President	Budong You				
Manageri officer	Co-CEO & President	Michael Grimm		7.221	7,321	0.12
igerial icer	Fellow	Jaime Tseng	_	7,321		0.13
ria	VP of Asia Sales	Chih-chung Lu				
	Chief Financial Officer	Shao-wei Chen				

- (IV) Analysis of total remuneration paid to directors, supervisors, general managers, and vice presidents over the past two years by Silergy and all companies listed in the consolidated financial statement as a percentage of NIAT, and descriptions of the policies, standards and packages, procedures for determining remuneration, and relation to operational performance and future risk exposure:
 - 1. Analysis of the total remuneration paid to the Company's directors, supervisors, general managers, and vice presidents by the Company and all companies listed in the consolidated financial statement as a percentage of NIAT:

Unit: NT\$ thousand; %

Item		2020	2021			
Item	Amount	As a proportion of NIAT	Amount	As a proportion of NIAT		
NIAT	3,278,478	100.00	5,733,776	100.00		
Total remuneration paid to the Company's directors, supervisors, general managers, and vice presidents by the Company and all companies listed in the consolidated financial statement	54,603	1.67	55,592	0.97		

- 2. Policies, standards and packages, procedures for determining remuneration, and relation to operational performance and future risk exposure:
 - (1) In accordance with Article 129 of the Articles of Association, no more than 2% of the profit before tax shall be set aside as directors' remuneration if there is profit before tax for the year. Directors' remuneration shall be assessed in accordance with the Company's "Regulations for Board Performance Evaluation". The Company's remuneration committee and board of directors, besides referencing the Company's overall operational performance, future risk exposure and development trend in accordance with the Company's Articles of Association, shall also take into account the individual's performance achievement rate and contribution to the Company's performance, as well as the reasonable remuneration standard in the industry, both domestic and overseas. The Company's remuneration committee and board of directors shall review the remuneration system in a timely manner, based on the actual operating conditions and relevant laws and regulations, so as to balance the Company's sustainability and risk control.
 - (2) Remunerations paid to a general manager and vice presidents are determined by the Company's remuneration committee and the board of directors in accordance with the Company's Personnel Charter, based on their position held, contributions to the Company, and their performance.
 - (3) Silergy offers competitive remuneration to attract talents. Performance evaluation indicators for managerial officers include contributions to the Company according the position held. Future business risks and long-term business outcomes are also taken into consideration.

IV. State of implementation of corporate governance

(I) State of operations of the board of directors

The Company's board of directors has held 7 board meetings in 2021, and the directors' attendance rates are as follows:

Title	Name	Actual attendance	Proxy attendance	Actual attendance rate (%)	Notes
Director	Wei Chen	6	1	86	
Director	Budong You	7	0	100	
Director	Jiun-huei Shih	7	0	100	
Director	Lai-Juh Chen	0	1	33	Resigned on August 4, 2021
Independent director	Shun-hsiung Ko	7	0	100	
Independent director	Yong-Song Tsai	7	0	100	
Independent director	Henry King	7	0	100	

- Where the proceedings of the board meeting include one of the following circumstances, the date of board meeting, session, topic discussed, opinions of every independent director, and their handling by Silergy, shall be stated:
 - (1) Matters included in Article 14-3 of the Securities and Exchange Act: Regulations from Article 14-3 is not applicable since the Company has already established an audit committee. For explanations on matters stipulated in Article 14-5 of the Securities and Exchange Act, please refer to Operations of the Audit Committee (Page 22).
 - (2) In addition to the aforementioned motions, other board meeting motions where an independent director expressed a dissenting or qualified opinion that have been recorded or stated in writing: none.
- 2. For recusal of directors due to conflict of interests, the name of the directors, the content of the proposals, reasons for recusal, and participation in voting shall be stated:
 - (1) At the Board meeting held on March 16, 2021, the Company discussed the remuneration of the Directors for 2020. As the amount of Director remuneration involves the amount paid to individual directors, the Chairman consulted the attending directors and agreed to divide them into "Directors" and "Independent Directors" so that they are able to avoid during discussion and voting. The remuneration of "Directors" is approved by the attending "Independent Directors", while the remuneration of "Independent Directors" is approved by the attending "Directors". Other resolutions are approved after the Chairperson consulted all attending directors.
 - (2) In the same meeting, the performance evaluation and bonus for managers in 2020 and the Salary Adjustment in 2021 were discussed. In accordance with Article 13 of the Rules of Procedure of the Board of Directors' Meeting, Directors Wei Chen and Budong You recused themselves from the discussion and resolution of this proposal because they work concurrently as the managers of the Company. The remaining directors elected independent director, Yung-Sung Tsai, to act as proxy of the chairperson. This proposal was approved as presented after consulting the rest of the directors at present by the chairperson.

3. Board of directors' self-evaluation (or peer evaluation) cycles and periods, scope, method and content; and how the board performance evaluation has been conducted:

the board p				
Evaluation	Evaluation	Evaluation	Evaluation	Evaluation content
cycle	period	scope	methods	
Executed every year.	Evaluate the performance of the board of directors for the period from January 1, 2021 to December 31, 2021.	The Company's board evaluation scope covers the evaluation of the board as a whole, individual directors and functional committees.	Methods of evaluations include the internal evaluation of the board, self- evaluation by individual board members, and self- evaluation by functional committee members.	(1) Participation in the operation of the company; improvement of the quality of the board of directors' decision making; composition and structure of the board of directors; election and continuing education of the directors; and internal control. (2) Self-evaluation by individual board members: Alignment of the goals and missions of the company; awareness of the duties of a director; participation in the operation of the company; management of internal relationship and communication; the

	lirector's professionalism and ontinuing education; and internal
	ontrol. (3) Evaluation of functional
	ommittee: Participation in the
	peration of the company; awareness
	of the duties of the functional
	ommittee; improvement of quality
	of decisions made by the functional
	ommittee; makeup of the functional
	ommittee and election of its
l n	nembers; and internal control.

^{4.} Goals for enhancing the functions of the board of directors for the current and most recent fiscal period as well as assessments of the actions implemented:

(II) State of operations of audit committee

The Company has set up an audit committee, which is composed of the entire number of independent directors, to assist the board of directors in fulfilling its duties in supervising the Company in accounting, audit, and financial report review, and evaluate the effectiveness of the internal control. The Company's audit committee held 7 meetings in 2021, and the following describes the independence directors' attendance, main job scope and state of operations

Title	Name	Name Actual Prox attendance attenda		Actual attendance rate (%)	Notes
Independent director	Shun-hsiung Ko	7	0	100	
Independent director	Yong-Song Tsai	7	0	100	
Independent director	Henry King	7	0	100	

- 1 Key tasks for Silergy's Audit Committee for the year: (1) review financial report, (2) assess the effectiveness of internal control, (3) appoint certified public account, (4) CPA provides independent assessment on audit and non-audit services, (5) amend handling procedures for financial or operational actions of material significance, such as acquisition or disposal of assets, extension of monetary loans to others, or endorsements or guarantees for others, (6) review material asset, monetary loan, endorsement, or provision of guarantee transactions.
- 2 Where the proceedings of the audit committee meeting include one of the following circumstances, the date of meeting, session, and motion of the board meeting, resolutions of the audit committee, and Silergy's handling of the comments shall be stated:
 - (1) Items listed in Article 14-5 of the Securities and Exchange Act: Items listed in Article 14-5 of the Securities and Exchange Act shall be subject to the consent of one-half or more of all audit committee members and be submitted to the board of directors for a resolution. The details are in the Annual Report's III. Corporate Governance Report, Material Resolutions of Shareholders Meeting and Board of Directors Meeting (Pages 43 46).
 - (2) In addition to the aforementioned motions, other motions not passed by the audit committee but passed by at least two-thirds of the votes of the entirety of the board of directors: none.
- 3 For the implementation and state of the independent director's recusal on conflict of interest, describe the director's name, contents of the motion, reasons for the required recusal, and participation in the voting process: none.
- 4 · Communication between the independent director and the internal audit manager or certified public accountant (shall include material matters, methods, and results of communication on the finances and state of business of Silergy):
 - (1) Silergy convenes regular audit committee meetings every quarter. Where necessary, the certified public accountant, audit manager, and relevant managers are invited to the meeting.
 - (2) The internal audit manager regularly submits audit reports to each independent director for review. During the quarterly audit committee meeting, report on the implementation of internal audits and operations of the internal control system (ICS) for the quarter is presented. The manager may also convene a meeting where there is a major non-conformity.
 - (3) Silergy convenes regular audit committee meetings to communicate and discuss with the certified public accountants, the review and assessment results of the quarterly financial statements, and compliance of the laws and regulations.

Silergy has established an Audit Committee and a Salary and Remuneration Committee. Refer to Pages 22 and 30 for the activities of the committees.

(III) The state of the Company's implementation of corporate governance, any departure of such implementation from the Corporate Governance Best-Practice Principles for TSEC/TPEx Listed Companies, and the reason for any such departure.

			State of implementation	Departure of such implementation from the
Item	Yes	No	Summary	Corporate Governance Best-Practice Principles for TSEC/TPEx Listed Companies, and the reason for any such departure
Does the company establish and disclose the Corporate Governance Best-Practice Principles" based on "Corporate Governance Best-Practice Principles for TWSE/TPEx Listed Companies"?		V	The Company has not established Corporate Governance Best Practice Principles. However, it upholds key principles such as safeguarding the shareholders' rights, enhancing the functions of the board of directors, establishing the functions of an independent director, respecting the rights of stakeholders, and improving information transparency based on essential elements for corporate governance best practices principles of listed companies, and implemented the following corporate governance rules: Rules of Procedure for Board of Directors Meetings, Remuneration Committee Charter, Management Regulations for Handling Major Internal Information and Prevention of Insider Trading, Responsibilities and Rules for independent directors, and Procedures and Implementation Guidelines for Best Practice Principles for Ethical Corporate Management. Key information of Silergy is disclosed according to relevant rules, while financial information is disclosed regularly. The board of directors also refers to the responsibilities and authorities granted by the shareholders to guide corporate management strategies and supervise the management of the corporate governance organization.	No major gaps.
 II. Equity structure and shareholders' rights of the company (I) Did the company establish an internal procedure for handling shareholder proposals, inquiries, disputes, and litigations? Are such matters handled according to the internal procedure? (II) Did the company maintain a register of major shareholders with controlling power as well as a register of persons exercising ultimate control over those major shareholders? (III) Did the company establish and 	V		 (I) Silergy has established a spokesperson system and has appointed a spokesperson and a deputy spokesperson to handle shareholder recommendations, doubts, disputes, and litigations to safeguard the shareholders' rights. (II) Silergy constantly monitors shareholding conditions of its directors, managerial officers, and major shareholders holding more than 10% of the shares. (III) Silergy has established relevant control 	
enforce risk control and firewall systems with its affiliates?	V		measures in its internal control system (ICS) and Regulations for Financial Transactions with Related Parties,	No major gaps.

			State of implementation	Departure of such implementation from the
Item	Yes	No	Summary	Corporate Governance Best-Practice Principles for TSEC/TPEx Listed Companies, and the reason for any such departure
(IV)Did the company stipulate internal rules that prohibit company insiders from trading securities using information not disclosed to the market?	V		Specific Companies, and Groups according to relevant laws. (IV)Silergy has stipulated Regulations for Handling Major Internal Information and Prevention of Insider Trading, prohibiting company insiders from trading securities using information not disclosed to the market.	No major gaps.
 III. Composition and responsibilities of the board of directors: (I) Has a policy of diversity been established and implemented for the composition of the board of directors? 	V		(I) The Company stated in the Regulations for Election of Directors and Independent Directors", that composition of Board members shall be diversified. Corresponding diversity policies shall be formulated in accordance with its own operations, type of business, and development requirements, including but not limited to the following two standards: 1.Basic requirements and values: Gender, age, nationality, and culture. 2.Professional knowledge and skills: professional background (such as law, accounting, industry, finance, marketing, or technology), professional skills, and industry experience. All members of the board shall have the necessary knowledge, skills, and experience to perform their duties, and the Board of Directors shall possess the following abilities: (1)The ability to make operational judgments. (2)Accounting and financial analysis ability. (3)Management administration ability. (4)Crisis management ability. (5)Knowledge of the industry. (6)An international market perspective. (7)Leadership ability. (8)Decision-making ability. The Board of Directors of the Company	No major gaps.
			shall consider adjusting its composition based on the results of performance evaluation. The Board members currently comprise seven directors, including three independent Directors, aged between 45 and 70. The nationality, industry experience, and profession of the individual directors are set out on page 13-14 of the Annual Report.	

			State of implementation	Departure of such implementation from the
Item	Yes	No	Summary	Corporate Governance Best-Practice Principles for TSEC/TPEx Listed Companies, and the reason for any such departure
(II) In addition to salary and remuneration committee and audit committee established according to law, has the company voluntarily established other functional committees? (III) Did the company stipulate regulations for performance evaluation of the board, and its evaluation method, and conduct performance evaluation on a yearly basis; and submit the results of performance assessments to the board of directors and use them as reference in determining compensation for individual directors, their nomination and additional office term?	V	V	was passed on November 14, 2016. Since 2016, self-evaluation questionnaire on performance are given to all directors at the end of every year. In addition to evaluating the overall operations of the board of directors, every director is also required to review their own performance. Evaluations for the entire Board of Directors include the following five dimensions: 1.Participation in the operation of the Company. 2.Improving Board of Directors' decision-making. 3.Composition and structure of the Board of Directors. 4.Elections and continuous training of the directors. 5.Internal control. Self-evaluation of director performance shall comprise at least the six following dimensions: 1.Knowledge of corporate objectives and mission. 2.Knowledge of the director's responsibilities. 3.Level of participation in corporate operations. 4.Internal relationships and communications. 5.Director's professionalism and continuous training. 6.Internal control. Evaluations for functional committee include the following five dimensions: 1.Participation in the operation of the Company. 2.Awareness of the duties of the functional committee. 3.Improvement of quality of decisions made by the functional committee. 4.Makeup of the functional committee and election of its members. 5.Internal control. After the questionnaires have been	No major gaps. No major gaps.
			returned, the Company's board meeting unit conducts analysis in accordance	

		State of implementation Departure of such implementation from t					
Item		No	Summary	Corporate Governance Best-Practice Principles for TSEC/TPEx Listed Companies, and the reason for any such departure			
(IV)Did the company regularly implement assessments on the independence of the certified public accountants?	V		with the above methods, submits the results to the board of directors, and proposes recommendations for improvements. The results of performance evaluation can serve as the basis of reference for the election or nomination of directors, and the results of performance evaluation of individual directors can serve as the basis of reference for determining their individual salary and remuneration. The preceding rules and evaluation results are disclosed on the Company's website. The results of 2021 Board of Directors' performance evaluation are as follows: 1.Board performance scored 99 points (maximum 100 points). 2.Self-evaluation by individual board members scored 4.92 (maximum 5.00 points). 3.Self-evaluation by the Audit Committee scored 4.95 (maximum 5.00 points). 4.Self-evaluation by the Remuneration Committee scored 4.93 (maximum 5.00 points). (IV)The financial department of Silergy implements a self-evaluation of the independence of independent auditors once every year. Evaluation results in 2021 were reported to the audit committee and board of directors on March 10, 2022 for review, and were approved. Silergy's finance department evaluated CPA Ming-Yen Chien and CPA Cheng-Chun Chiu of Deloitte Taiwan, and both conform to the standards of independence established by Silergy and are capable of serving as CPA of Silergy	No major gaps.			

			State of implementation	Departure of such implementation from the
Item	Yes	No	Summary	Corporate Governance Best-Practice Principles for TSEC/TPEx Listed Companies, and the reason for any such departure

Note 1: Evaluation standards for the independence of certified public accountants Silergy Corp.

2021 Evaluation of Certified Public Accountant, and Performance Evaluation Form

Item	Specific indicator	Score	Notes					
1. Indep	1. Independence indicator:							
1	Whether the CPA has direct or material indirect financial interest in the client	If No, 5 points; if Yes, 0 point	5					
2	Whether the CPA has inappropriate interest in the client	If No, 5 points; if Yes, 0 point	5					
3	Whether the CPA has assumed the position of a director, managerial officer or key personnel of the client, and has left the position for less than two years?	If No, 5 points; if Yes, 0 point	5					
4	Whether the CPA's name is used by others (declaration)	If No, 5 points; if Yes, 0 point	5					
5	Whether the CPA and all members of the audit team hold shares in the client	If No, 5 points; if Yes, 0 point	5					
6	Whether there is loan of money between the CPA and client	If No, 5 points; if Yes, 0 point	5					
7	Whether there is co-investment or sharing of interest between the CPA and client	If No, 5 points; if Yes, 0 point	5					
8	Whether the CPA assumes a regular job with the client, and receives a fixed salary	If No, 5 points; if Yes, 0 point	5					
9	Whether the CPA receives any business related commission	If No, 5 points; if Yes, 0 point	5					
10	Whether the CPA's audit tenure has not been rotated for more than 7 years	If No, 5 points; if Yes, 0 point	5					
	Subtotal (Independence indicator)							

IV.	Does the TWSE/TPEx listed
	company have an adequate
	number of corporate
	governance personnel with
	appropriate qualifications, and
	appoint a chief corporate
	governance officer to be in
	charge of corporate governance
	affairs (include but not limited
	to furnishing information
	required for business execution
	by directors and supervisors,
	assisting directors and
	supervisors with legal
	compliance, handling matters
	relating to board meetings and
	shareholders meetings
	according to laws, producing
	minutes of board meetings and
	shareholders meetings, etc.)?

TWICE/TDE-1'-4.1

Silergy has not allocated adequate number of corporate governance personnel with appropriate qualifications to be in charge of the Company's corporate governance matters. However, it upholds key principles such as safeguarding the shareholders' rights, enhancing the functions of the board of directors, establishing the functions of an independent director, respecting the rights of stakeholders, and improving information transparency based on essential elements for corporate governance best practices principles of listed companies, and implemented the following corporate governance rules: Rules of Procedure for Board of Directors Meetings, Remuneration Committee Charter, Management Regulations for Handling Major Internal Information and Prevention of Insider Trading, Responsibilities and Rules for independent directors, and Procedures and Implementation Guidelines for Best Practice Principles for Ethical Corporate Management. Key information of Silergy is disclosed according to relevant rules, while financial information is disclosed regularly.

No major gaps.

				State of implementation	Departure of such
	Item	Yes	No	Summary	implementation from the Corporate Governance Best-Practice Principles for TSEC/TPEx Listed Companies, and the reason for any such departure
				The board of directors also refers to the responsibilities and authorities granted by the shareholders to guide corporate management strategies and supervise the management of the corporate governance organization. The personnel or unit will also be in charge of relevant matters as required in the future.	
V.	Has the company established a communication channel with stakeholders (including but not limited to shareholders, employees, customers, and suppliers)? Has a stakeholders' area been established in the company's website? Are major corporate social responsibility (CSR) topics that the stakeholders are concerned with addressed appropriately by the company?	V		Silergy has appointed responsible personnel exclusively to handle matters related to stakeholders, including financial institutions and other creditors, employees, customers, suppliers, and related parties of corporate interest, and to maintain open communication channels. Silergy has also appointed a spokesperson and a deputy spokesperson as a contact window for communicating with external parties and provide appropriate responses to relevant matters.	No major gaps.
	Has the company delegated a professional shareholder services agent to handle matters of shareholders' meeting?	V		Silergy has delegated the responsibility of handling matters related to shareholders' meetings to the shareholders affairs department of Yuanta Securities.	No major gaps.
	Information disclosure Did the company establish a website to disclose information on financial operations and corporate governance?	V		(I) Silergy has complied with relevant laws to disclose finance related matters and material information on the Market Observation Post System (MOPS). Silergy has also established a special area for shareholders' interaction on its official Chinese and English website (http://www.silergy.com) to promptly disclose corporate information.	No major gaps.
	Did the company adopt other means of information disclosure (such as establishing an English language website, delegating a professional to collect and disclose company information, implement a spokesperson system, and disclosing the process of investor conferences on the company website)?	V		(II) Silergy has appointed personnel in charge of collecting corporate information and disclosure of material events (email: IR@silergy.com). It has also appointed a spokesperson and deputy spokesperson system according to law; while holding investors' conference, information related to the conference is uploaded to the corporate website and the Market Observation Post System (MOPS); the relevant material information is readily	No major gaps.
	Did the Company publish and report its annual financial report within two months after the end of the accounting year, and publish and report its financial reports for the first,		V	available on MOPS. (III) Though the Company has not published and reported its annual financial report within two months after the end of the accounting year, it has published and reported its financial reports for the first, second and third	No major gaps.

			State of implementation	Departure of such
Item	Yes	No	Summary	implementation from the Corporate Governance Best-Practice Principles for TSEC/TPEx Listed Companies, and the reason for any such departure
second and third quarters as well as its operating status for each month before the specified deadline?			quarters as well as its operating status for each month before the specified deadline.	
VIII.Has the company provided important information to enable better understanding of the state of corporate governance (including but not limited to employees' rights, employee care, investor relations, supplier relations, stakeholders' rights, progress of training of directors and supervisors, risk management policy and state of implementing risk impact standards, state of implementing customer policies, and the company's purchase of liability insurance for its directors and supervisors)?	V		 (I) Employees' rights: To safeguard the employees' rights, Silergy has established an employees' manual and corporate welfare policy, clearly stating the employees' rights, obligations, and welfare. (II) Employee care: Silergy provides social insurance according to relevant laws of the local government to safeguard employees' interests. Silergy also holds meal gatherings, tours, and other activities every now and then to improve employees' physical and mental well-being. (III) Investor relations, supplier relations, and stakeholder relations: Silergy maintains an open communication channel with its investors, suppliers, and stakeholders to safeguard their legal rights and interests. (IV) Supplier relations: Silergy has maintained a positive relationship with its suppliers. (V) Stakeholder relations: Stakeholders can communicate and make recommendations to Silergy to safeguard their legal rights. (VI) Director's training: Directors of Silergy participate in various professional training courses (Note 2). (VII) Director recusal on conflict of interest: For restrictions and recusals of directors in conflict of interest, Silergy has stipulated clear rules and incorporated the rules in the Board Meeting Rules. (VIII)Risk management policy and risk assessment standards, and implementation thereof: Silergy has established internal control systems (ICS) and internal management rules according to relevant laws, and implemented various risk management and assessment according to relevant systems and rules to reduce and prevent any possible risks. (IX) State of implementation of customer policies: There is a dedicated department to address customer queries and provide channel for complaint. (X) Liability insurance for the directors: 	No major gaps.

			State of implementation	Departure of such implementation from the
Item	Yes No		Summary	Corporate Governance Best-Practice Principles for TSEC/TPEx Listed Companies, and the reason for any such departure
			Silergy has purchased liability insurance for every director. The status of payment for liability insurance premium for the directors has been reported at the board meeting held on December 22, 2021	

Note 2: Director training in Silergy during 2021:

Name	Training date	Organizer	Course title	Training hours
Wei Chen	2021.05.12	Taiwan Corporate Governance	Strengthen the functions of the board of directors, and enhance the sustainable value of the company	
		Association	Operational practices of the audit committee	3
Budong You	2021.05.12	Taiwan Corporate Strengthen the functions of the board directors, and enhance the sustainable value of the company		3
		Association	Operational practices of the audit committee	3
Jiun-huei Shih 2021.05.12		Taiwan Corporate Co21.05.12 Strengthen the functions of the board or directors, and enhance the sustainable value of the company		3
2021103112		Association	Operational practices of the audit committee	3
Shun-hsiung Ko 2021.05.12		Taiwan Corporate Governance	Strengthen the functions of the board of directors, and enhance the sustainable value of the company	3
		Association	Operational practices of the audit committee	3
Yong-Song Tsai 2021.05.12		Taiwan Corporate Governance	Strengthen the functions of the board of directors, and enhance the sustainable value of the company	3
		Association	Operational practices of the audit committee	3
Henry King	2021.05.12	Taiwan Corporate Governance	Strengthen the functions of the board of directors, and enhance the sustainable value of the company	3
		Association	Operational practices of the audit committee	3

IX. Describe improvements made according to the corporate governance assessment made in the latest fiscal year by the Corporate Governance Center of the Taiwan Stock Exchange Corporation (TWSE), and provide priority improvements and measures to be taken for improvements that have yet to be carried out. (not required as the Company is not an assessed company)

None.

(IV) Composition, duties, and operations of the remuneration committee:

To enhance corporate governance and to establish a comprehensive remuneration system for the directors and managerial officers, Silergy has established a remuneration committee on March 29, 2013, and appointed three independent directors to serve as the members of the first

committee, with the duration of a service term similar to that of a director on the board of directors.

1. Information on members of the current remuneration committee

March 31, 2022

Identity	Condition	professional qualifications and experience	Compliant to the requirements of independence	Number of salary and remuneration committee memberships concurrently held in other public companies End of this section
Chairperson Independent Director	Yong-Song Tsai			1
Independent Director	Shun-hsiung Ko	Refer to Directors info 15) of the Annual Rep	ormation (pages 13 – port.	3
Independent Director	Henry King			2

- 2. State of operations of the remuneration committee
 - (1) Silergy has a remuneration committee composed of three members.
 - (2) Term of current committee members: From June 13, 2019 to June 12, 2022, the remuneration committee has convened two meetings in 2021. The following outlines the qualifications of the committee members and their attendance:

Title	Name	Actual attendance	Proxy presence	Actual attendance rate (%)	Notes
Convener	Yong-Song Tsai	2	0	100	
Committee member	Shun-hsiung Ko	2	0	100	
Committee member	Henry King	2	0	100	

Other items that shall be recorded:

- 1. The duty of the Company's remuneration committee is to professionally and objectively evaluate the remuneration policy and system for the Company's directors and managerial officers, and make recommendations to the board of directors, to be used as reference for their decision making. The scope of duties include regular review of the Company's Remuneration Committee Charter and propose amendment recommendations, establish and conduct review on performance evaluation standards of the Company's directors, supervisors and managerial officers, set annual and long-term performance targets, establish remuneration policies, system, standard and structure, regularly evaluate the performance target achievement of the Company's directors, supervisors and managerial, and set the individual's remuneration content and quantity based on the results from the performance evaluation standards.
- 2. The 5th meeting of the 3rd Remuneration Committee was held on March 16, 2021 to discuss employee and director remuneration, managerial officers' performance evaluation and remuneration, managerial officers annual remuneration, and employee equity incentive plan. The 6th meeting of the 3rd Remuneration Committee was held on December 22, 2021 to report the remuneration for Dierctors, general manager and vice presidents. All resolutions in the abovementioned meetings were approved by the attending committee members and submitted to the Board of Directors for discussion and approval.
- 3. If the board of directors chooses not to adopt or revise the recommendations proposed by the remuneration committee, the date of the board meeting, session, contents discussed, results of board resolutions, and how the Company handle the opinions of the remuneration committee shall be described in detail: none.
- 4. Where resolutions of the remuneration committee include dissenting or qualified opinion which is on record or stated in a written statement, the date of remuneration committee meeting, session, contents discussed, opinions from every member, and how the members' opinions are handled, shall be described in detail: none.
- (V) Implementation Status of Promoting Sustainable Development and Deviations from "Sustainable Development Best Practice Principles for TWSE/TPEx Listed Companies" and Reasons

			Implementation Status	Deviations from
Promotion Item	Yes	No	Abstract Explanation	"Sustainable Development Best Practice Principles for TWSE/TPEx Listed Companies" and Reasons
i. Does the company established a governance structure to promote sustainable development and establish an exclusively (or concurrently) dedicated unit to promote sustainable development, which is authorized by the board of directors to be handled by senior management, and reports to the board of directors for its development?		V	i. Although the Company has not yet established an exclusively (or concurrently) dedicated unit to promote sustainable development, it has formed an ESG management team and completed a preliminary ESG report to disclose non-financial information about the Company.	None.
ii. Does the company assess environmental, social and governance (ESG) risks associated with its operations based on the principle of materiality, and establish related risk management policies or strategies? (Note 2)	V		ii. The Company emphasizes the rapid changes in the external environment and enhances the effectiveness of decision making and corporate value by identifying and managing risks, and measuring and analyzing the short, medium- and long-term impacts of each risk-oriented factor on the Company. The Company follows the Business Continuity Management (BCM) framework to identify risks in R&D, production and operation, human resources, finance, intellectual property, and laboratory stability, and also emphasizes risk management for climate change and information security. The Company classifies risks into three categories: low, medium and high, and formulates response strategies and action plans for high-risk items to reduce the possibility of operational disruption and improve responsiveness. In addition, the Company continuously verifies the effectiveness of internal control systems in controlling potential risks through the implementation of the audit program, and regularly reports the audit results to the Audit Committee and the Board of Directors for further discussion and determination of response strategies for significant risks, and reviews budgets and related resources.	
iii. Environmental issues (1) Does the company establish proper environmental management systems based on the characteristics of their industries?	V		(1) The Company is committed to improving the efficiency of resource utilization and using reclaimed materials with low impact on the environment, so that the earth's resources can be used sustainably. For environmental management, the Company adopts the principles of "prevention first",	None.

			Implementation Status	Deviations from
Promotion Item	Yes	No	Abstract Explanation	"Sustainable Development Best Practice Principles for TWSE/TPEx Listed Companies" and Reasons
(2) Does the company endeavor to utilize all resources more efficiently and use renewable materials which have low impact on the environment?	V		"combination of prevention and control", and "comprehensive governance"; and it is committed to implementing environmental-friendly, energy-saving, and carbon-reducing actions; and it implements the principles of "pollutant discharge under certain standard" and "total amount control of pollutant". In addition, the Company has established internal management system in accordance with ISO 14001 Environment Management Structure. Such system includes the following items: 1. Collect and evaluate adequate and timely information on the impact of business activities on the natural environment. 2. Establish measurable environmental sustainability goals and regularly review the sustainability and relevance of their development. 3. Establish specific plans, action plans, or other implementation measures, and regularly review the operational performances. (2) The Company implements environmental management in accordance with the international standard ISO 14001 environmental management system, and adopts the following related measures: 1. The Company implements green design for products and processes to enable the compliance of both products and service outsourcers with environmental-friendly requirements. 2. The Company complies with government requirements to recycle or treat the "three wastes" generated in production and life. 3. The Company recycles water resources and regularly checks for water leaks in the headquarters building. 4. The Company inspects the sewage and septic tanks of the headquarters building quarterly and cleans them no less than	None.

				Implementation Status	Deviations from
	Promotion Item	Yes	No	Abstract Explanation	"Sustainable Development Best Practice Principles for TWSE/TPEx Listed Companies" and Reasons
	Dogs the company evaluate the	V		twice a year; and in addition, we conduct oil-water separation through separation tank, discharge to the sewage pipe, and then ensure that the standards are met before discharging into the municipal pipe. 5. For strong acid test laboratories, the Company sets up waste gas treatment equipment to prevent volatile gases from polluting the environment or producing odors and to avoid environmental pollution or odor nuisance incidents. 6. The Company sets up noise reduction, sound insulation, antivibration measures to resolve issue of the headquarters building prone to noise and vibration. 7. The Company sets up exhaust vent for the warehouse, garage, personnel intensive places, and the exhaust gas is discharged through the shaft and out from the roof covering.	None
(3)	Does the company evaluate the potential risks and opportunities in climate change with regard to the present and future of its business, and take appropriate action to counter climate change issues?	V		(3) Being well aware of the impact of global climate change, the Company continues to optimize its internal energy management, compile statistics on greenhouse gas emissions, and formulate measures to save energy, and reduce carbon, and greenhouse gas emissions, and promote them accordingly in order to reduce the impact of its business activities on climate change.	None.
(4)	Does the company take inventory of its greenhouse gas emissions, water consumption, and total weight of waste in the last two years, and implement policies on energy efficiency and carbon dioxide reduction, greenhouse gas reduction, water reduction, or waste management?	V		 (4) The Company's most recent statistical data and scope of information for the following items: 1. Greenhouse gas: The Company's main energy use in its business activities is electricity, with total greenhouse gas emissions of 4,849 metric tons of CO2e from its Hangzhou headquarters in 2020. 2. Water consumption: The actual annual water consumption of Hangzhou headquarters in 2020 is 12,879 m3, and the statistical water saving is 19,430 m3, which is about 34% of the annual water saving. 3. Waste: 	None.

			Implementati	on Status		Deviations from
Promotion Item	Yes	No	-	ct Explanation		"Sustainable Development Best Practice Principles for TWSE/TPEx Listed Companies" and Reasons
			Our solid w	aste centralized		
			recycling ra	te reached 100%	6 in	
			2020. Statis method for	tics of waste dis 2020:	posal	
1				Disposal	Tom-	
			Region	method	Tons	
			1	Incineration	279	
			Headquarter	Recycle	8	
			at Hangzhou	Physical treatment	184	
1			Greenhouse	gas reduction,	water	
			reduction or	r other waste		
			managemen			
1				oany's main ener		
				ness activities is . Its energy man		
			measures:		٠٠١١	
1			(1) The cu	ırtain wall is ma	de of	
			heat-ir	nsulating metal		
				als; the glass is		
				E insulated glas terior wall and re		
				terior wall and ro		
1			measu			
1			(2) Adopt	solar flat plate		
				tors for hot wate		
				LED light bulbs		
1			\ /	ish heat recover gmented dimme	•	
				air-conditioning		
1			` '	mption control.	01	
1			2. The Comp	pany focuses on		
				ion and protection		
				vater resource ut		
1				, strengthens the ent of water den		
				ss, and improves		
1			utilization	efficiency by		
1			improving	g the system,	. .	
				ting responsibili		
1				ntrolling the total f water use, and		
1				ty of water supp		
			Meanwhil	le, we post the w	ater	
1			saving slo	gans at public w	ater	
				ints and manage	-	
				sumption reduct vater-saving rate		
1				oany's waste car		
				to three categor		
			recyclable	e solid waste, red	cyclable	
1				e, and hazardou		
				zardous wastes a		
1				treated by a qual oosal and treatm		
<u></u>			waste dist	osai ana utaun	~11t	

			Implementation Status	Deviations from
Promotion Item	Yes	No	Abstract Explanation	"Sustainable Development Best Practice Principles for TWSE/TPEx Listed Companies" and Reasons
			company. All floors of the building are equipped with sorting bins, which are collected and handled by the property. The logistics department supervises and inspects the collection, sorting, storage and handling of solid waste every month. (1) Non-recyclable solid waste includes food waste and household waste. (2) Recyclable solid waste includes metal parts, waste cardboard boxes, waste wooden boxes, waste plastics, waste paper, etc. (3) Hazardous waste includes used fluorescent tubes, used ink cartridges, toner cartridges, and electronic waste.	
iv.Social issues (1) Does the company formulate appropriate management policies and procedures according to relevant regulations and the International Bill of Human Rights?	V		 (1) The Company has established appropriate management policy and procedures to fulfill its responsibility of protecting human rights, which includes the following. 1. Present a corporate human rights policy or statement. 2. Evaluate the impact of the Company's operational activities and internal management on human rights, and establish procedures to deal with them accordingly. 3. Periodically review the effectiveness of corporate human rights policies or statements. 4. The procedures for dealing with the interested parties are disclosed when human rights violations are involved. 	None.
(2) Does the company have reasonable employee benefit measures (including salaries, leave, and other benefits), and do business performance or results reflect on employee salaries?	V		(2) The Company has established management rules such as "Regulations Governing Performance Appraisal", "Regulations Governing Employee Rewards and Punishments", "Training Management Regulations", "Attendance Management Regulations", "Regulations Governing Employee Compensation", "Regulations Governing Employee Benefits and Services" and "Employee Handbook" to appropriately reflect the performance or results of operations	None.

			Implementation Status	Deviations from "Sustainable
Promotion Item	Yes	No	Abstract Explanation	Development Best Practice Principles for TWSE/TPEx Listed Companies" and Reasons
			in the compensation of employees. The Company shall set aside a maximum of 20% and a minimum of 8% of the Company's pre-tax profit as employee compensation (including the Company's employees and/or employees of affiliated companies) if the Company has pre-tax profit for the year as specified in the Articles of Incorporation.	
(3) Does the company provide a healthy and safe working environment and organize training on health and safety for its employees on a regular basis?	V		(3) The Company attaches great importance to workplace safety and aims to create a safe and healthy working environment for employees and contractors with zero workplace injuries, including the provision of necessary health and first aid facilities, and is committed to reducing the hazards to employee safety and health in order to prevent occupational disasters. The Company also provides regular safety and health education and training to all employees as well as annual health checkups for all employees.	None.
(4) Does the company provide its employees with effective career development and training sessions?	V		(4) The Company has arranged suitable development plans for different types of employees to improve the ability and experience of our employees, and maintain our long-term competitive advantage. 100% of our employees have received corresponding education and training as follows: 1. For new graduates/new employees (including part-time and contracted employees), the Company provides on-the-job training and basic work skills training 2. For current employees, the Company provides both technical and managerial paths with reference to their career planning and development direction, and further design vocational training according to their stage, which is based on the framework of "basic general knowledge", "core competencies" and "professional competencies" to provide suitable training courses.	None.
(5) Do the company's products and services comply with relevant laws and international standards in relation to customer health and safety, customer privacy, and marketing and labeling of	V		(5) The Company regularly commissions professional third-party companies to conduct information security audits and health checks to ensure that information systems and network environments comply with security	None.

			Implementation Status	Deviations from
Promotion Item	Yes	No	Abstract Explanation	"Sustainable Development Best Practice Principles for TWSE/TPEx Listed Companies" and Reasons
products and services, and are relevant consumer protection and grievance procedure policies implemented?			implementation standards, and strictly enforces information security policies and customer privacy protection measures to protect the Company's trade secrets and customer information from leakage. As for the health and safety of customers, marketing and labeling of products and services, the Company follows the relevant laws and regulations and international standards, and a special department is responsible for customer inquiries and complaint channels.	
(6) Does the company implement supplier management policies, requiring suppliers to observe relevant regulations on environmental protection, occupational health and safety, or labor and human rights? If so, describe the results.	V		(6) The Company has established a supplier management policy that requires suppliers to comply with relevant regulations on environmental protection, occupational safety and health, or labor rights, and evaluate whether their suppliers have a record of environmental and social impacts before engaging in business transactions to avoid transactions with those in conflict with the CSR policy.	None.
v. Does the company reference internationally accepted reporting standards or guidelines, and prepare reports that disclose non-financial information of the company, such as corporate social responsibility reports? Do the reports above obtain assurance from a third party verification unit?		V	The Company has not yet prepared a sustainability report, but has formed an ESG management team and completed a preliminary ESG report to disclose non-financial information about the Company. Preparation of sustainability reports will be carried out in the future according to actual needs and legal regulations.	None.
vi.If the company has its own code of conduct for sustainable development in accordance with the "Sustainable Development Best Practice Principles for TWSE/TPEx Listed Companies", please describe the deviations of its implementation from the Best Practice Principles: The Company has not yet established Sustainable Development Best Practice Principles, but has formed an ESG management team and completed a preliminary ESG report to disclose non-financial information about the Company. However, in order to fulfill our social responsibility, the Company has done its part from time to time in environmental protection, social contribution, social service, social welfare, consumer rights, human rights, safety and health, and other social responsibility activities.				

(VI) Fulfillment of Ethical Corporate Management and Deviations from the "Ethical Corporate

Management Best Practice Principles for TWSE/GTSM Listed Companies" and Reasons

None.

vii.Other important information to facilitate a better understanding of the status of sustainable development practices:

			Implementation Status	Deviations from the "Ethical Corporate
Evaluation Item		No	Abstract Explanation	Management Best Practice Principles
i. Establishment of ethical corporate	V		(1) The Company has established	None.

			Implementation Status	Deviations from the "Ethical Corporate
Evaluation Item	Yes	No	Abstract Explanation	Management Best Practice Principles
(1) Does the company have a Board- approved ethical corporate management policy and stated in its regulations and external correspondence the ethical corporate management policy and practices, as well as the active commitment of the Board of Directors and management towards enforcement of such policy?			"Procedures for Ethical Management and Guidelines for Conduct", which is approved by the Board of Directors. It is clearly stated in these Procedures that the Company's directors, officers, employees or persons with substantial control over the Company are prohibited from offering, promising, requesting or accepting, directly or indirectly, any improper benefits or committing other dishonest acts such as breach of good faith, wrongfulness or breach of fiduciary duty, in the course of engaging in business conduct with the intent to obtain or maintain benefits.	None.
(2) Does the company have mechanisms in place to assess the risk of unethical conduct, and perform regular analysis and assessment of business activities with higher risk of unethical conduct within the scope of business? Does the company implement programs to prevent unethical conduct based on the above and ensure the programs cover at least the matters described in Paragraph 2, Article 7 of the Ethical Corporate Management Best Practice Principles for TWSE/TPEx Listed Companies?	V		(2) The Company has established "Procedures for Ethical Management and Guidelines for Conduct", which regulates business activities with a higher risk of dishonest behavior in the scope of our business to strengthen the prohibition of bribery and bribery acceptance, illegal political contributions, improper charitable donations or sponsorships, unreasonable gifts, hospitality or other improper benefits, and other illegal activities.	None.
(3) Does the company provide clearly the operating procedures, code of conduct, disciplinary actions, and appeal procedures in the programs against unethical conduct? Does the company enforce the programs above effectively and perform regular reviews and amendments?	V		(3) The Company has established "Procedures for Ethical Management and Guidelines for Conduct", to standardize the company's operating procedures, behavior guidelines, reporting and disciplinary system, and promote the importance of integrity behavior from time to time to internal employees.	
ii. Fulfill operations integrity policy(1) Does the company evaluate business partners' ethical records and include ethics-related clauses in business contracts?	V		(1) Our staff will avoid engaging in business transactions with dishonest suppliers, customers or other business partners. We will immediately stop dealing with them if found, and they will be listed as a rejected partner in order to implement the company's integrity regulations.	None.
(2) Does the company have a unit responsible for ethical corporate management on a full-time basis under the Board of Directors which reports the ethical		V	(2) The Company has not yet established a dedicated unit under the Board of Directors to promote ethical corporate management. In the future, the Company will establish such unit,	

			Implementation Status	Deviations from the "Ethical Corporate
Evaluation Item	Yes	No	Abstract Explanation	Management Best Practice Principles
corporate management policy and programs against unethical conduct regularly (at least once a year) to the Board of Directors while overseeing such operations? (3) Does the company establish policies to prevent conflicts of interest and provide appropriate communication channels, and implement it?	V		which reports to the Board of Directors on a regular basis (at least once a year) for establishing and supervising the implementation of the ethical corporate management policies and prevention programs. (3) If a conflict of interest situation is identified by the Company's personnel in the course of conducting the Company's business, the Company shall report the relevant situation to the immediate supervisor, who shall provide appropriate	None.
(4) Does the company have effective accounting and internal control systems in place to implement ethical corporate management? Does the internal audit unit follow the results of unethical conduct risk assessments and devise audit plans to audit the systems accordingly to prevent unethical conduct, or hire outside accountants to perform the audits?	•		guidance. (4) The Company's management has established an effective accounting system and internal control system, and the internal audit unit follows an annual audit plan to ensure compliance with the system.	None.
(5) Does the company regularly hold internal and external educational trainings on operational integrity?		V	(5) The Company promotes the Ethical Corporate Management Best Practice Principles in various meetings from time to time. In the future, the Company will hold education and training related to ethical management on a regular basis depending on the actual needs.	
iii. Operation of the integrity channel (1) Does the company establish both a reward/punishment system and an integrity hotline? Can the accused be reached by an appropriate person for follow-up?	V		(1) The Company has established personnel management rules and regulations, including the "Procedures for Ethical Management and Guidelines for Conduct", "Guidelines for the Adoption of Codes of Ethical Conduct", "Regulations Governing Performance Appraisal", and "Regulations Governing Employee Reward and Punishment", and has set up employee complaint mechanisms and channels, and assigned appropriate staff to accept complaints.	None. None.
 (2) Does the company have in place standard operating procedures for investigating accusation cases, as well as follow-up actions and relevant post-investigation confidentiality measures? (3) Does the company provide proper whistleblower protection? 	V		(2) The Company will do its utmost to protect the privacy and confidentiality of the whistleblower in accordance with the relevant regulations to encourage employees to report violations of the law. (3) The Company will fulfill its duty of confidentiality and protection to the whistleblower and will not be subject	TVOIIC.

			Implementation Status	Deviations from the "Ethical Corporate
Evaluation Item	Yes	No	Abstract Explanation	Management Best Practice Principles
			to improper disposal measures due to the complaint.	
iv.Strengthening information disclosure Does the company disclose its ethical corporate management policies and the results of its implementation on the company's website and MOPS?	V		The Company has established "Procedures for Ethical Management and Guidelines for Conduct", and disclosed the content of Ethical Corporate Management Best Practice Principles and its promotion outcome in the Company's website and MOPS.	None.

v.If the Company has established its own Ethical Corporate Management Best Practice Principles in accordance with "Ethical Corporate Management Best Practice Principles for TWSE/GTSM Listed Companies", please state the deviations of its implementation from the Best Practice Principles: The Company has established "Ethical Corporate Management Best Practice Principles" and fulfills its social responsibility and establishes a good management system and risk control mechanism based on the concept of sustainable management and development. In conducting business activities, the Company's personnel shall uphold the principles of fairness, honesty, trustworthiness and transparency, implement honest management, and actively prevent dishonest behavior.

- (VII) Means for reviewing corporate governance best practice principles and relevant regulations: Silergy has yet to formulate corporate governance best practice principles or relevant regulations. Silergy has, however, formulated "Regulations for Shareholders' Meetings", "Regulations for Election of Directors and Independent Directors", and "Audit Committee Charter", and operate and execute regulations relating corporate governance in line with the spirit of corporate governance. Silergy will revise relevant management regulations, enforce information transparency, and enhance the functions of the board of directors to promote corporate governance.
- (VIII) Other important information to better understand the state of implementation of corporate governance: None.

vi.Other important information to facilitate a better understanding of the company's ethical corporate management policies: None.

(IX) Implementation of internal control system

1. Statement of Internal Control System

Silergy Corp.

Statement of Internal Control System

Date: March 10, 2022

Silergy makes the following statement based on the self-evaluation of its internal control system in 2021:

- I. Silergy fully understands that the establishment, implementation, and maintenance of internal control system (ICS) are the responsibilities of Silergy's board of directors and managerial officers, and have established the said system accordingly. The objectives of ICS include achieving various objectives in business benefits and efficiency (including profitability, performance, and protection of assets and safety), ensuring reliability, timeliness, transparency, and regulatory compliance of reporting, and providing reasonable assurance.
- II. All ICS are bound by natural limitations and regardless of the robustness of designs, effective ICS can only provide reasonable assurance for the three objectives listed above. Efficacy of the ICS will also change with the changing environment or context. However, Silergy's ICS has self-monitoring systems, allowing Silergy to promptly initiate corrective actions for any defects detected.
- III. Silergy will refer to the "Regulations Governing Establishment of Internal Control Systems by Public Companies" (hereinafter referred to as "ICS Regulations") to identify assessment items for determining the effectiveness of ICS as well as the performance of design and implementation of the system. The ICS is divided into five key components according to the process of management control to generate ICS assessment items used by the ICS Regulations, namely:
 - 1. control environment,
 - 2. risk assessment,
 - 3. control activities,
 - 4. information and communication, and
 - 5. monitoring activities.

Each key component also includes a number of sub-items. For the aforementioned items, please refer to the provisions in the ICS Regulations.

- IV. Silergy has adopted the aforementioned ICS assessment items to evaluate the effectiveness of ICS design and implementation.
- V. Based on the above assessment results, it is determined that the Company's internal control system (include monitoring and management of subsidiaries) as at December 31, 2021, is effectively designed and implemented, and can reasonably ensures that: it understand the degree of achievement of operational effectiveness and efficiency objectives; the reporting is reliable, timely, transparent, and complies with applicable rules; and the applicable laws, regulations, and bylaws have been complied with.
- VI. For public announcements and declarations required of a listed company, Silergy has referred to Article 28 of the ICS Regulations and commissioned a certified public accountant to review on the internal control system related to the reliability of the external financial reports for the aforementioned periods and protection of assets security (ensuring that the asset is not acquired, used, or disposed of without authorization). As described in the previous paragraphs, the design and implementation of the ICS are considered effective, and there is no major defect related to the records, disposition, compilation, and report reliability of financial information, nor any major defect for the protection of asset security concerning unauthorized acquisition, use, or disposition of the asset.
- VII. This Statement shall be a major content of Silergy's annual report and prospectus, and shall be publicly disclosed. Where any of the disclosed content contains any illegal acts such as misrepresentation or nondisclosures, Silergy shall be subject to legal responsibilities provided in Articles 20, 32, 171, and 174 of the Securities and Exchange Act.
- VIII. We hereby declare that this Statement has been approved by the board of directors on March 10, 2022. Amongst the six directors present at the meeting, none had dissenting views, and all have all agreed with the content of this Statement.

Silergy Corp.

Chairman: Wei Chen

General manager: Budong You

- (X) The disciplines towards the internal personal of the Company in compliance with rules and the internal personal in violation of internal rules, the related major deficiency and the improvement of the most recent fiscal year up to the publication date of this report: None.
- (XI) Major resolutions of shareholders meeting and meeting of the board of directors of the most recent fiscal year up to the publication date of this report:
 - * 2020 Business Report and Consolidated Financial Statements Resolution and state of implementation: Approved.
 - * Proposal for 2020 Earnings Distribution
 Resolution and state of implementation: Approved to issue cash dividends of NT\$
 975,465,173 for common shares on August 13, 2021.
 - * To approve the amendments to Rules for Election of Directors and Independent Directors Resolution and state of implementation: Approved, and the revision will be effected on July 8, 2021.
 - * To approved the amendments to Rules and Procedures for Shareholders' Meetings Resolution and state of implementation: Approved, and the revision will be effected on July 8, 2021.
 - * Issuance of New Restricted Employee Shares
 Resolution and state of implementation: Approved and effective on July 22, 2021, in accordance with the Financial Supervisory Commission Official Letter Jin-Guan-Zheng-Fa-Zi No. 1100349859. The shares may be distributed in one installment or in several within a period of one year starting from the date of receipt of the notice informing formal activation of the declaration.

* Major board meeting resolutions

Meeting Date	Major resolution
Meeting Date	 (1) 2021 "Statement of Internal Control System" (Note) (2) Audit of 2021 accountants' independence and performance evaluation (3) Change of CPA and CPA Audit Fee for 2022 (Note) (4) Issuance of new shares in conjunction with the Company's employee stock warrants (5) 2021 Employees' and directors' compensation (6) 2021 Consolidated financial statement (Note) (7) 2021 Business report
Mar. 10, 2022	 (8) 2021 Distribution of earnings (9) Issuance of employee stock warrants (Note) (10) Issuance of new restricted employee shares (Note) (11) Amendment to "Articles of Incorporation" (12) Amendment to "Procedures for Acquisition or Disposal of Assets" (13) Election of Directors (14) Release the prohibition of directors working concurrently in competing companies (15) Establishment of relevant matters for 2022 Ordinary Shareholders' Meeting (16) Subsidiary, Silergy Semiconductor Technology (Hangzhou) Co., Ltd., invested in Hangzhou Huaxin Yunkai Equity Investment Partnership (Limited Partnership)

Meeting Date	Major resolution
	(17) Subsidiary, Silergy Semiconductor Technology (Hangzhou) Co., Ltd., invested in Hangzhou Xinrui Micro Equity Investment
	Partnership (Limited Partnership) (18) Subsidiary, Silergy Semiconductor Technology (Hangzhou) Co.,
	Ltd., invested in Zillnk Technology
	(19) Amendment to "Regulations Governing Subsidiary Monitoring" (20) 2021 Performance evaluation and bonus, and 2022 salary
	adjustment
	(21) List of employees allotted to the 3rd issuance of new restricted employee shares in 2021.
	List of employees allotted to the 4th issuance of employee stock warrants in 2021.
	(1) 2022 Operating budget
Dec. 22, 2021	List of employees allotted to the 3rd issuance of employee stock warrants in 2021.
	(1) Issuance of new share in conjunction with employee stock warrants (Note)
	(2) Consolidated financial statement Q3 2021
	(3) Subsidiary, Silergy Semiconductor Technology (Hangzhou) Co., Ltd., invested in the establishment of Hefei Silergy Semiconductor
	Technology Co., Ltd. (4) Subsidiary, Silergy Semiconductor Technology (Hangzhou) Co., Ltd., invested in Crystal Semiconductor (Shenzhen) Co., Ltd.
	 (5) Subsidiary, Silergy Semiconductor Technology (Hangzhou) Co., Ltd., invested in Xiamen Jianda Silergy Equity Investment Partnership (Limited Partnership) (tentative name)
Nav. 11, 2021	 (6) Subsidiary, Silergy Semiconductor Technology (Hangzhou) Co., Ltd., invested in Xi Photonics Semiconductor Technology Co., Ltd.
Nov. 11, 2021	(7) Subsidiary, Silergy Semiconductor Technology (Hangzhou) Co., Ltd., invested in Guangzhou Huaxin Shengjing Venture Capital Center (Limited Partnership)
	(8) Subsidiary, Hefei Silergy Semiconductor Technology Co., Ltd., purchased module product line related assets and patents from Nanjing Xilijie Semi-Conductor Technology Co., Ltd.
	 (9) Subsidiary, Silergy Semiconductor Technology (Hangzhou) Co., Ltd., increased bank amount
	(10) Establishment of 2022 audit plan (Note)
	(11) List of employees allotted to the 2nd issuance of new restricted employee shares in 2021.
	List of employees allotted to the 2nd issuance of employee stock warrants in 2021.
	(1) Subsidiary, Silergy Semiconductor Technology (Hangzhou) Co.,
	Ltd., intended to invest in Juyuan Zhenxin Equity Investment
	Partnership (Limited Partnership) (Note)
Sep. 28, 2021	(2) Subsidiary, Silergy Semiconductor Technology (Hangzhou) Co.,
20, 20, 2021	Ltd., intended to invest in Shenzhen Juyuan Xinchuang Private
	Equity Investment Fund Partnership (Limited Partnership) (Note)
	(3) Authorized the Chairman to notify the Company's registered agent
	of changes to the register of directors/managers

Meeting Date	Major resolution
	(1) Issuance of new share in conjunction with employee stock
	warrants (Note)
	(2) 2021 Consolidated financial statement Q2
	(3) Subsidiary, Silergy Semiconductor Technology (Hangzhou) Co.,
	Ltd., invested in Zhuhai Hengqin Jingyun Technology Co., Ltd.
	(4) Subsidiary, Silergy Semiconductor Technology (Hangzhou) Co.,
	Ltd., invested in Core Voxel (Hangzhou) Technology
	Development Co., Ltd.
	(5) Subsidiary, Silergy Semiconductor Technology (Hangzhou) Co.,
	Ltd., increased investment in Shanghai Geometric Partner
	Intelligent Driving Co., Ltd.
	(6) Subsidiary, Silergy Semiconductor Technology (Hangzhou) Co.,
	Ltd., increased investment in Hangzhou Einno Semiconductor
Aug. 31, 2021	Co., Ltd.
	(7) Intended to make guarantees for subsidiary, Silergy
	Semiconductor Technology (Hangzhou) Co., Ltd., and Xian
	Silergy Semiconductor Technology Co., Ltd.
	(8) Intended to apply for credit amount from CTBC Bank Co., Ltd.
	and Far Eastern International Bank Co., Ltd.
	(9) Amendment to "Regulations Governing Specimen Chop"
	(10) Amendment to "Regulations for the Issuance of Employee Stock
	Warrants during 2015-2020" (Note)
	(11) List of employees allotted to the 1st issuance of new restricted
	employee shares in 2021.
	(12) List of employees allotted to the 1st issuance of employee stock
	warrants in 2021.
	(1) Amendment to "Regulations for the Issuance of Employee Stock
	Warrants in 2021" (Note)
	(2) Established the date and location for 2021 ordinary shareholders'
Jun. 17, 2021	meeting
Jun. 17, 2021	(3) List of employees allotted to the 6th issuance of new restricted
	employee shares in 2020.
	(4) List of employees allotted to the 6th issuance of employee stock
	warrants in 2020.
	(1) Issuance of new share in conjunction with employee stock
	warrants
	(2) 2021 Consolidated financial statement Q1
	(3) Intended to increase investment in WINSHENG MATERIAL
	TECHNOLOGY CO., LTD. (Note)
	(4) Subsidiary, Silergy Semiconductor Technology (Hangzhou) Co.,
	Ltd., intended to invest in Zhejiang Hexin Integrated Circuit Co.,
May 12, 2021	Ltd.
	(5) Capital increase of subsidiary, Si-Wang Investment Co., Ltd.
	(Note)
	(6) Capital increase of subsidiary, Silergy Semiconductor Technology
	(Hong Kong) Co., Ltd.
	(7) List of employees allotted to the 5th issuance of new restricted
	employee shares in 2020. (8) List of amployees allotted to the 5th issuance of amployee stock
	(8) List of employees allotted to the 5th issuance of employee stock
	warrant in 2020.

Meeting Date	Major resolution
	(1) 2020 Statement of Internal Control System (Note)
	(2) 2020 Review on the independence and performance evaluation of
	the certified public accountants
	(3) Change of certified public accountants and 2021 audit fees for
	certified public accountants (Note)
	(4) Subsidiary Silergy Technology invested in AISTORM INC.
	(5) Subsidiary Silergy Semiconductor Technology (Hangzhou) Co.,
	Ltd disposed of Hefei Kangtong Equity Investment Partnership
	(Limited Partnership)
	(6) Subsidiary Silergy Semiconductor Technology (Hangzhou) Co.,
	Ltd invested in Fujian Baicheng Xin Nengyuan Co., Ltd.
	(7) Subsidiary Silergy Semiconductor Technology (Hangzhou) Co.,
	Ltd disposed of Hefei SMAT Technology Co., Ltd.
	(8) Issuance of new shares in cooperation with the execution of
March 16, 2021	employee stock option certificates
10, 2021	(9) 2020 employees' compensation and directors' remuneration
	(10) 2020 Consolidated Financial Statements (Note)
	(11) 2020 Business Report
	(12) 2020 Earnings Distribution Proposal
	(13) Issuance of employee stock option certificates (Note)
	(14) Issuance of new restricted employee shares (Note)
	(15) Amendment of the Company's "Regulations for Shareholders'
	Meetings"
	(16) Setting the agenda for 2021 annual shareholders' meeting
	(17) 2020 managerial officers' performance evaluation and bonus, and
	2021 remuneration adjustment
	(18) List of employees granted the fourth issuance of new restricted
	employee shares for 2020
	(19) List of employees granted the fourth issuance of employee stock
	option certificates for 2020

Note: Company Matters as specified in Article 14-5 of the Securities and Exchange Act

- (XII) Major content of any dissenting opinions on entry or stated in a written statement made by directors or supervisors regarding key resolutions of board meetings during the past fiscal year up to the publication date of this report: None.
- (XIII) Any resignation or dismissal of company personnel related to the financial report in the most recent fiscal year up to the publication date of this report: None.

V. Audit fee information

(I) Fee information

Unit: NT\$ thousand

Name of accounting firm		Auditing period	Audit fee	Non-audit charge	Subtotal	Notes
Deloitte Taiwan	Ming-Yen Chien Cheng-Chun Chiu	2021.01.01~ 2021.12.31	8,775	1,423	10,198	-

1. Non-audit fees are primarily fees paid to the financial consulting department..

- 2. When the Company changes its accounting firm and the audit fees paid for the fiscal year in which such change took place are lower than those for the previous fiscal year, the amounts of the audit fees before and after the change and the reasons shall be disclosed: not applicable.
- (II) The professional fees for auditing services referred to in the preceding item means the professional fees paid by the company to a certified public accountant for auditing and review of financial reports and tax certification.

VI. Replacement of certified public accountants:

(I) Information on the previous independent auditor

Date of replacement	Marcl	h 10, 2022			
Cause and details of the replacement	Internal change of the accounting firm. CPA Ming-Yen Ch CPA Cheng-Chun Chiu were replaced by CPA Ming-Yen Cand CPA Chun-Hung Chen.				_
Any details for the termination or rejection of the commissioner or CPA	comn Rejec	e termination of the nission tion of (continuing) nission		CPA V	Commissioner
Opinion and reasons for audit report issued during the two past fiscal years containing an observation other than unqualified ones	Not applicable				
Any disagreement with the issuer	Yes	(G Di Sc	isclo	AP) or activities osure of financial or procedure of	
	None				
Other items to be disclosed (items that shall be disclosed as prescribed by Article 10 Subparagraph 6 Item 1-4 to 1-7 of these standards)		iption pplicable			

(II) About the successor independent auditor

Name of the accounting firm	Deloitte & Touche
Name of the independent auditor	CPA Ming-Yen Chien and CPA Chun-Hung Chen
Date of commissioning	March 10, 2022
Accounting treatment or accounting principle for specific transactions as well as consultation items and results on audit assessment on the financial report prior to formal	

engagement	
Written views on disagreements	
between the successor and former	Not applicable
independent auditors	

- (III) Response of the former independent auditors regarding Article 10, Subparagraph 6, Items 1 and 2-3 of these standards: Not applicable.
- VII. Company's chairman, general manager, or any managerial officer in charge of finance or accounting matters who has, during the past year, held a position at the accounting firm of its certified public accountant or at an affiliated enterprise of such accounting firm: None.
- VIII. Equity transfer or changes to equity pledge of a director, managerial officer, or shareholder with a stake of more than 10% during the most recent fiscal year and up to the date of publication of the annual report

(I) Changes to the equity of directors, supervisors, managerial officers, and major shareholders

Unit: Thousand shares

	I				it. Thousand shares	
		20	21	2022 till March 31		
Title	Name	Number of shares held Addition (reduction)	shares pledged Addition (reduction)	Number of shares held Addition (reduction)	shares pledged Addition (reduction)	
Chairman	Wei Chen	(175)	-	-	-	
Director and Co-CEO & President	Budong You	(48)	-	-	-	
Director	Jiun-huei Shih	-	=	-	-	
Director	Lai-Juh Chen	-	-	-	-	
Independent director	Shun-hsiung Ko	-	-	-	-	
Independent director	Yong-Song Tsai	-	-	-	-	
Independent director	Henry King	-	-	-	-	
Co-CEO & President	Michael Grimm	-	-	-	-	
VP of Asia Sales	Chih-chung Lu	(8)	-	-	-	
Fellow	Jaime Tseng	(60)	120	-	-	
Chief Financial Officer	Shao-wei Chen	0	-	-	-	

- (II) Where the counterparty of equity transfer is a related party: None.
- (III) Where the counterparty of equity pledge is a related party: None.

IX. Relationship information, if among the 10 largest shareholders any one is a related party of another

March 29, 2022, Unit: thousand shares; %

Name	Shares held by the person Shares held		Shares held by spouse or minor children		Shares held in the name of other persons		Title or name and relationships of the 10 largest shareholders where they are related parties, spouses, or relatives within the second degree of kinship		Notes
	Shares	%	Shares	%	Shares	%	Title (or Name)	Relations	
Wei Chen	6,981	7.37	-	-	10	0.01	-	-	-
Budong You	3,745	3.95	-	-	-	-	-	-	-
JPMorgan Chase Bank N.A. Taipei Branch in custody for New World Fund Inc.	3,645	3.85	-	ı	-	ı	-	-	-
Michael Grimm	1,827	1.93	-	-	-	-	-	-	-
GOLDMAN SACHS INTERNATIONAL	1,804	1.90	-	-	-	-	-	-	-
NatWest Trustee and Depositary Services Limited as Trustee of St. Jamess Place Emerging Markets Equity Unit Trust - Wasatch Advisors Inc. as external fund manager	1,786	1.89	-	1	-	1	-	-	-
Morgan Stanley & Co. International Plc	1,503	1.59	-	-	-	-	-	-	-
JPMorgan Chase Bank N.A. Taipei Branch in custody for JPMorgan Emerging Markets Equity Fund	1,455	1.54	-	-	-	-	-	-	-
JPMorgan Chase Bank N.A. Taipei Branch in custody for EuroPacific Growth Fund	1,429	1.51	-	-	-	-	-	-	-
SILERGY CORP. MAINLAND CHINA AREA EMPLOYEES COLLECTIVE	1,350	1.43	-	-	-	-	-	-	-

X. The total number of shares held in any single enterprise by the Company, its directors and managerial officers, and any companies controlled either directly or indirectly by the Company

December 31, 2021, Unit: thousand shares; %

December 51, 2021, Ohn. thousand shares, A									
Other companies in which Silergy has invested (Note)	Investments	by Silergy	supervisors officers, and directly or	y the directors, , managerial d companies indirectly the Company	Total investments				
	Shares	%	Shares	%	Shares	%			
WINSHENG MATERIAL TECHNOLOGY CO., LTD.	11,550	46.09%	50	0.2%	11,600	46.29%			
HF SMAT Microtech	-	33.14%	-	-	-	33.14%			
Zhuhai Hengqin Accu-Rate Technology Co., Ltd.	-	26.92%	-	-	-	26.92%			
JT Microelectronics (Shenzhen) Co., Ltd	-	7.99%	-	-	ı	7.99%			

Note: Long-term investments made by Silergy using the equity method.

Chapter IV Capital raising activities

I. Capital and shares

(I) Source of shares

Units: Thousand shares; NT\$

		Author	ized stock	Paid	-in capital		Notes	d shares, 1414
Year and month	Issued price (NT\$)	Shares	Amount	Shares	Value in US\$	Source of shares	Equity contributions made in the form of assets other than cash	Par value per share (US\$)
2008.02	US\$1	25,000	5,000	0.1	0.02	Capital stock at establishment	-	US\$0.0002
2008.06	US\$0.0003	25,000	5,000	7,722	1,544.40	Cash capital increase	-	US\$0.0002
2008.12	US\$0.0003	25,000	5,000	7,924	1,584.80	merease	-	US\$0.0002
2009.04	US\$0.0003	25,000	5,000	8,109	1,621.80	merease	-	US\$0.0002
2009.11	US\$0.0003	25,000	5,000	8,149	1,629.80	Cash capital increase	-	US\$0.0002
2010.03	US\$0.0500	25,000	5,000	8,357	1,671.47	Exercising of employee stock options	-	US\$0.0002
2011.02	US\$0.0500	50,000	10,000	8,421	1,684.30	Exercising of employee stock options	-	US\$0.0002
2011.03	US\$0.0003	50,000	10,000	8,428	1,685.63	Exercising of employee stock options	-	US\$0.0002
2011.03	US\$0.0003	50,000	10,000	10,360	2,072.00	Cash capital increase	-	US\$0.0002
2011.12	US\$0.4000	50,000	10,000	10,380	2,076.00	Exercising of employee stock options	-	US\$0.0002
2012.03	US\$0.0000	50,000	10,000	13,763	2,752.60	Exercising of employee stock options	-	US\$0.0002
2012.03	US\$0.2300	50,000	10,000	13,770	2,754.10	Exercising of employee stock options	-	US\$0.0002
2012.07	US\$0.4000	50,000	10,000	13,830	2,766.10	Exercising of employee stock options	-	US\$0.0002
2012.10	US\$2.2000	50,000	10,000	14,785	2,957.00	Cash capital increase	-	US\$0.0002
Restri	eted stock							
2008.06	US\$0.0003	25,000	5,000	300	60	Cash capital increase	-	US\$0.0002
	convertible red stock							
2008.05	US\$0.5000	15,000	45,000	9,900	29,700.00	Issuance of Class A convertible preferred stock	-	US\$0.0030
	convertible red stock							
2010.03	US\$1.5000	30,000	90,000	3,864	11,591.00	Issuance of Class B convertible preferred stock	-	US\$0.0030
	convertible red stock							
2011.12	US\$2.2000	30,000	90,000	6,818	20,454.55	Issuance of Class C convertible preferred stock	-	US\$0.0030

	1				value to NT\$10			
		Autho	rized stock	Paid	-in capital		Notes Equity	i
Year and month	Par value per share (US\$)	Shares	Amount	Shares	Amount	Source of shares	contributions made in the form of assets other than cash	Par value per share (US\$)
2012.12	NT\$10	100,000	1,000,000,000	54,000	540,000,000	-	-	NT\$10
2013.03	NT\$10	100,000	1,000,000,000	54,363	543,633,600	Cash capital increase	-	NT\$10
2013.04	NT\$10	100,000	1,000,000,000	54,901	549,007,970	Cash capital increase	-	NT\$10
2013.05	NT\$10	100,000	1,000,000,000	55,007	550,067,770	Exercising of employee stock options	-	NT\$10
2013.05	NT\$10	100,000	1,000,000,000	55,060	550,597,670	Exercising of employee stock options	-	NT\$10
2013.10	NT\$10	100,000	1,000,000,000	55,599	555,992,570	Exercising of employee stock options	-	NT\$10
2013.12	NT\$10	100,000	1,000,000,000	63,040	630,402,570	Listed underwriting of cash capital increase	-	NT\$10
2014.07	NT\$10	200,000	2,000,000,000	63,563	635,634,440	Exercising of employee stock options	-	NT\$10
2014.07	NT\$10	200,000	2,000,000,000	76,171	761,714,950	retained earnings	-	NT\$10
2014.11	NT\$10	200,000	2,000,000,000	76,763	767,629,950	Issuance of new restricted employee shares	-	NT\$10
2014.12	NT\$10	200,000	2,000,000,000	77,271	772,714,950	Issuance of new restricted employee shares	-	NT\$10
2014.12	NT\$10	200,000	2,000,000,000	77,395	773,950,370	Exercising of employee stock options	-	NT\$10
2015.03	NT\$10	200,000	2,000,000,000	77,622	776,217,620	Exercising of employee stock options	-	NT\$10
2015.04	NT\$10	200,000	2,000,000,000	77,828	778,284,880	Exercising of employee stock options	-	NT\$10
2015.07	NT\$10	200,000	2,000,000,000	77,987	779,870,580	Exercising of employee stock options	-	NT\$10
2015.08	NT\$10	200,000	2,000,000,000	78,130	781,302,080	Issuance of new restricted employee shares	-	NT\$10
2015.11	NT\$10	200,000	2,000,000,000	78,175	781,752,080	employee shares	-	NT\$10
2015.12	NT\$10	200,000	2,000,000,000	78,221	782,205,670	Exercising of employee stock options	-	NT\$10
2016.03	NT\$10	200,000	2,000,000,000	78,301	783,013,060	Exercising of employee stock options	-	NT\$10
2016.04	NT\$10	200,000	2,000,000,000	78,363	783,631,560	employee shares	-	NT\$10
2016.06	NT\$10	200,000	2,000,000,000	78,399	783,994,420	Exercising of employee stock options	-	NT\$10
2016.08	NT\$10	200,000	2,000,000,000	78,569	785,693,920	employee shares	-	NT\$10
2016.09	NT\$10	200,000	2,000,000,000	78,897	788,967,020	Exercising of employee stock options	-	NT\$10
2016.09	NT\$10	200,000		81,256		ECB conversion	-	NT\$10
2016.12	NT\$10	200,000	2,000,000,000	83,897	838,972,860	ECB conversion	-	NT\$10
2016.12	NT\$10	200,000	2,000,000,000	83,941	839,413,570	Exercising of employee stock options	-	NT\$10

	 	Author	Con rized stock	vert par v	value to NT\$10 -in capital) 	Notes	
Year and month	Par value per share (US\$)	Shares	Amount	Shares	Amount	Source of shares	Equity contributions made in the form of assets other than cash	Par value per share (US\$)
2016.12	NT\$10	200,000	2,000,000,000	84,023	employee shares		NT\$10	
2017.01	NT\$10	200,000	2,000,000,000	84,161	841,605,160	Exercising of employee stock options	-	NT\$10
2017.03	NT\$10	200,000	2,000,000,000	85,985	859,851,600	ECB conversion	-	NT\$10
2017.06	NT\$10	200,000	2,000,000,000	86,023	860,233,320	ECB conversion	-	NT\$10
2017.06	NT\$10	200,000	2,000,000,000	86,092	860,919,060	Exercising of employee stock options	-	NT\$10
2017.04	NT\$10	200,000	2,000,000,000	86,124	861,237,060	Issuance of new restricted employee shares	-	NT\$10
2017.06	NT\$10	200,000	2,000,000,000	86,140	861,401,560	Issuance of new restricted employee shares	-	NT\$10
2017.08	NT\$10	200,000	2,000,000,000	86,378	863,776,860	Issuance of new restricted employee shares	-	NT\$10
2017.09	NT\$10	200,000	2,000,000,000	86,559	865,585,860	Exercising of employee stock options	-	NT\$10
2017.09	NT\$10	200,000	2,000,000,000	87,391	873,905,210	ECB conversion	-	NT\$10
2017.11.	NT\$10	200,000	2,000,000,000	87,408	874,075,210	Issuance of new restricted employee shares	-	NT\$10
2017.12	NT\$10	200,000	2,000,000,000	87,423	874,229,270	ECB conversion	-	NT\$10
2017.12	NT\$10	200,000	2,000,000,000	87,733	877,326,120	Exercising of employee stock options	-	NT\$10
2018.02	NT\$10	200,000	2,000,000,000	87,735	877,354,120	Issuance of new restricted employee shares	-	NT\$10
2018.03	NT\$10	200,000	2,000,000,000	88,032	880,315,850	Exercising of employee stock options	-	NT\$10
2018.05	NT\$10	200,000	2,000,000,000	88,074	880,742,550	Issuance of new restricted employee shares	-	NT\$10
2018.06	NT\$10	200,000	2,000,000,000	88,259	882,591,290	ECB conversion	-	NT\$10
2018.06	NT\$10	200,000	2,000,000,000	88,693	886,931,640	Exercising of employee stock options	-	NT\$10
2018.09	NT\$10	200,000	2,000,000,000	88,769	887,686,360	Exercising of employee stock options	-	NT\$10
2018.09	NT\$10	200,000	2,000,000,000	89,362	893,617,750	ECB conversion	-	NT\$10
2018.09	NT\$10	200,000	2,000,000,000	89,423	894,233,250	Issuance of new restricted employee shares	-	NT\$10
2018.10	NT\$10	200,000	2,000,000,000	,	894,313,250	Exercising of employee stock options	-	NT\$10
2018.10	NT\$10	200,000	2,000,000,000	90,086	900,860,880	ECB conversion	-	NT\$10
2018.11	NT\$10	200,000	2,000,000,000	90,083	900,830,880	Return and cancellation of new restricted employee shares	-	NT\$10
2018.11	NT\$10	200,000	2,000,000,000	90,196	901,960,680	Issuance of new restricted employee shares	-	NT\$10
2018.12	NT\$10	200,000	2,000,000,000	90,257	902,565,680	Exercising of employee stock options	-	NT\$10
2019.03	NT\$10	200,000	2,000,000,000	90,332	903,315,680	Issuance of new restricted employee shares	-	NT\$10

	1 1	Author	Con rized stock		value to NT\$10 -in capital) 	Notes	
Year and month	Par value per share (US\$)	Shares	Amount	Shares	Amount	Source of shares	Equity contributions made in the form of assets other than cash	Par value per share (US\$)
2019.03	NT\$10	200,000	2,000,000,000	90,381	903,805,450	Exercising of employee stock options	-	NT\$10
2019.05	NT\$10	200,000	2,000,000,000	90,431	904,310,150	employee shares	-	NT\$10
2019.06	NT\$10	200,000	2,000,000,000	90,688	906,880,430	Exercising of employee stock options	-	NT\$10
2019.08	NT\$10	200,000	2,000,000,000	90,785	907,852,730	Issuance of new restricted employee shares	-	NT\$10
2019.09	NT\$10	200,000	2,000,000,000	91,051	910,510,730	Exercising of employee stock options	-	NT\$10
2019.11	NT\$10	200,000	2,000,000,000	91,050	910,500,730	Return and cancellation of new restricted employee shares	-	NT\$10
2019.11	NT\$10	200,000	2,000,000,000	91,086	910,858,930	Issuance of new restricted employee shares	-	NT\$10
2019.12	NT\$10	200,000	2,000,000,000	91,133	911,332,240	Issuance of new restricted employee shares	-	NT\$10
2019.12	NT\$10	200,000	2,000,000,000	91,480	914,801,740	Exercising of employee stock options	-	NT\$10
2020.03	NT\$10	200,000	2,000,000,000	91,585	915,847,930	Issuance of new restricted employee shares	-	NT\$10
2020.03	NT\$10	200,000	2,000,000,000	91,823	918,225,450	Exercising of employee stock options	-	NT\$10
2020.04	NT\$10	200,000	2,000,000,000	91,824	918,237,450	Exercising of employee stock options	-	NT\$10
2020.04	NT\$10	200,000	2,000,000,000	91,829	918,288,450	Issuance of new restricted employee shares	-	NT\$10
2020.05	NT\$10	200,000	2,000,000,000	91,888	918,875,450	Issuance of new restricted employee shares	-	NT\$10
2020.06	NT\$10	200,000	2,000,000,000	92,183	921,828,950	Exercising of employee stock options	-	NT\$10
2020.08	NT\$10	200,000	2,000,000,000	92,252	922,520,950	Issuance of new restricted employee shares	-	NT\$10
2020.09	NT\$10	200,000	2,000,000,000	92,544	925,443,650	Exercising of employee stock options	-	NT\$10
2020.11	NT\$10	200,000	2,000,000,000	92,548	925,475,650	Issuance of new restricted employee shares	-	NT\$10
2020.12	NT\$10	200,000	2,000,000,000	92,552	925,521,650	Issuance of new restricted employee shares	-	NT\$10
2020.12	NT\$10	200,000	2,000,000,000	92,901	929,014,450	Exercising of employee stock	-	NT\$10
2021.03	NT\$10	200,000	2,000,000,000	93,023	930,230,350	Issuance of new restricted employee sha	-	NT\$10

			Con	vert par	value to NT\$10)		
		Autho	rized stock	Paid	-in capital		Notes	
Year and month	Par value per share (US\$)	Shares	Amount	Shares	Amount	Source of shares	Equity contributions made in the form of assets other than cash	Par value per share (US\$)
2021.03	NT\$10	200,000	2,000,000,000	93,294	932,935,590	Exercising of employee stock options	-	NT\$10
2021.05	NT\$10	200,000	2,000,000,000	93,326	933,262,590	Issuance of new restricted employee sha	-	NT\$10
2021.06	NT\$10	200,000	2,000,000,000	93,346	933,464,590	Issuance of new restricted employee sha	-	NT\$10
2021.06	NT\$10	200,000	2,000,000,000	93,584	935,839,050	Exercising of employee stock options	-	NT\$10
2021.08	NT\$10	200,000	2,000,000,000	93,600	936,000,550	Issuance of new restricted employee sha	-	NT\$10
2021.09	NT\$10	200,000	2,000,000,000	93,866	938,655,750	Exercising of employee stock options	-	NT\$10
2021.12	NT\$10	200,000	2,000,000,000	93,868	938,678,750	Issuance of new restricted employee sha	-	NT\$10
2021.12	NT\$10	200,000	2,000,000,000	94,357	943,566,880	Exercising of employee stock options	-	NT\$10
2022.03	NT\$10	200,000	2,000,000,000	94,734	947,335,480	Exercising of employee stock options	-	NT\$10

Note 1: Silergy has 9,900,000 Class A preferred shares; 3,863,666 Class B preferred shares; and 6,818,182 Class C preferred shares. All of these preferred shares have been converted to common shares on August 1, 2012. One preferred share is converted to one common share

Note 2: The shareholders' meeting of Silergy, held on December 30, 2012, resolved to convert the par-value share of US\$0.0002 to NT\$10, repossessing a total of 35,666,872 shares that were already issued, while issuing another 54,000,000 shares at a price of NT\$10. The shareholding proportion of the existing shareholders remains the same even after this change.

March 29, 2022, Unit: Shares

Type of Shares		Authorized stock		Notes
Type of Shares	Outstanding shares	Unissued shares	Total	INOIES
Registered common shares	94,733,548	105,266,452	200,000,000	-

Information on the shelf registration system: Not applicable.

(II) Shareholder structure

March 29, 2022, Unit: Shares; %

Shareholder structure	Government agencies	Financial institutions	Other juristic person	Personal	Overseas institutions and foreigners	China investment	Total
Persons	5	74	22	4,803	1,219	3	6,126
Number of shares held	531,000	2,756,138	163,464	2,815,293	85,852,525	2,615,128	94,733,548
Shareholding percentage	0.56	2.91	0.17	2.97	90.62	2.77	100.00

(III) Dispersion of equity ownership

March 29, 2022, Unit: Shares; %

Shareholding range	Number of shareholders	Number of shares held	Shareholding percentage
1 to 999	4,378	173,091	0.18
1,000 to 5,000	891	1,799,415	1.9
5,001 to 10,000	209	1,610,162	1.7
10,001 to 15,000	116	1,480,345	1.56
15,001 to 20,000	63	1,119,801	1.18
20,001 to 30,000	109	2,771,265	2.93
30,001 to 40,000	59	2,094,594	2.21
40,001 to 50,000	33	1,480,036	1.56
50,001 to 100,000	107	7,438,067	7.85
100,001 to 200,000	69	10,052,285	10.61
200,001 to 400,000	47	13,333,516	14.07
400,001 to 600,000	16	8,432,086	8.9
600,001 to 800,000	8	5,503,676	5.81
800,001 to 1,000,000	5	4,415,955	4.66
1,000,001 or more	16	33,029,254	34.88

Note: The Company has not issued preferred shares

(IV) List of major shareholders

March 29, 2022, Unit: thousand shares; %

WithCir	29, 2022, Onn. the	Jusana snares, 70
Share Name of major shareholder	Number of shares held	Shareholding percentage
Wei Chen	6,981	7.37
Budong You	3,745	3.95
JPMorgan Chase Bank N.A. Taipei Branch in custody for New World Fund Inc.	3,645	3.85
Michael Grimm	1,827	1.93
GOLDMAN SACHS INTERNATIONAL	1,804	1.90
NatWest Trustee and Depositary Services Limited as Trustee of St. Jamess Place Emerging Markets Equity Unit Trust - Wasatch Advisors Inc. as external fund manager	1,786	1.89
Morgan Stanley & Co. International Plc	1,503	1.59
JPMorgan Chase Bank N.A. Taipei Branch in custody for JPMorgan Emerging Markets Equity Fund	1,455	1.54
JPMorgan Chase Bank N.A. Taipei Branch in custody for EuroPacific Growth Fund	1,429	1.51
SILERGY CORP. MAINLAND CHINA AREA EMPLOYEES COLLECTIVE	1,350	1.43

(V) Prices, net-asset value per share (NAVPS), earnings per share (EPS), and dividend per share (DPS), and related information over the past two years.

Unit:	NT\$:	Thousand	shares
Omi.	TATA	Thousand	SHares

				Οπι. τντψ,	Thousand shares
Item		Year	2020	2021	2022 Up to March 31
M144	Highest		2,685.00	5,490.00	5,235.00
Market rate per	Lowest		666.00	2,120.00	2,630.00
share	Average (Not	e 1)	1,518.51	3,363.87	3,586.51
Net value per	Before allotm	ent	194.09	251.53	(Note 3)
share	After allotme	nt	183.59	233.53	-
	Weighted ave		91,776	93,217	(Note 3)
Earnings per share (EPS)	Earnings per	Before retrospective application	35.72	61.51	(Note 3)
share (EFS)	share (EPS)	After retrospective application	35.72	61.51	-
	Cash dividend	d	10.46497049	18(Note 2)	-
Dividend per	Free	Surplus allotment	-	1	-
share (DPS)	allotment	Capital reserve allotment	1	1	-
	Cumulative u	npaid dividends	-	-	-
Return on	4)	ings (P/E) (Note	42.51	54.69	(Note 3)
investment (ROI) analysis	Price-to-divid (Note 5)	lend ratio (P/D)	145.10	186.88	-
(1131) wilding 515	Cash dividend	d yield (Note 6)	0.69	0.54	-

- Note 1: Average market price = Total transaction value/ Total transaction volume of the year
- Note 2: The Company's board meeting convened on March 10, 2022, passed a resolution to declare a cash dividend of NT\$18 per share to shareholders.
- Note 3: Up to the publication date of the annual report, no information has been attested or reviewed by a certified public accountant.
- Note 4: Price-to-earnings (P/E) = Average market price per share/Earnings per share (before retrospective application) for the year
- Note 5: Price-to-dividend (P/D) = Average market price per share/Cash dividend per share for the year.
- Note 6: Cash dividend yield = Cash dividend per share/Average market price per share for the year.

(VI) Dividend policy and its implementation

1. Dividend distribution policy stipulated in Article 129 of the Articles of Incorporation

Silergy is currently in growth phase. The Company has requirements for capital expenditure, expansion of business operations, establish robust financial planning systems, and seek sustainable development. The dividend distribution policy of Silergy will be arrived at based on future capital expenditure, budget, and its own requirements; share dividend will be distributed to the stockholders of Silergy in the form of cash and/or shares in place of cash dividend.

In addition to laws governing listed companies, if Silergy had earned net income before tax for the year, it will have to set aside from the net income before tax: (1) a maximum of twenty percent (20%) and a minimum of eight percent (8%) as the compensation to employees (including employees of Silergy and/or affiliated businesses) (hereinafter referred to as

"employees' compensation"); and (2) a maximum of two percent (2%) as the directors' remuneration (hereinafter referred to as "directors' remuneration"). Regardless of the aforementioned provisions, if Silergy has any accumulated losses from previous years, it must set aside an equivalent amount to make up for the said losses before allocation to employees and the directors. In addition to the laws of the British Cayman Islands, laws governing listed companies, and provisions of Article 139, employees' compensation and directors' remuneration may be distributed in cash and/or shares after a motion thereof is approved by more than half of directors at a board meeting attended by at least half of the attending directors. For the board meeting resolution on the employees' compensation and the directors' remuneration, said resolution shall, after being voted for in the board meeting. After the approval at the board meeting, it has to be reported to the shareholders during the shareholders' meeting.

For shares of Silergy already registered as an emerging stock or during listing on the Taipei Exchange (TPEx) or Taiwan Stock Exchange (TWSE), in addition to provisions of the Company Act and laws governing listed companies, the board of directors shall, when Silergy has a surplus in the final annual settlement, distribute it using the following method and sequence to propose a profit distribution proposal, and submit the proposal to the shareholders' meeting for approval:

- 1. Set aside a sum to make payments as required by law;
- 2. Make provision for accumulated losses from previous years (if losses exist);
- 3. Set aside 10% in accordance with laws governing listed companies as legal reserve. However, if the legal reserve has reached the paid-in capital of the Company, this restriction shall not apply;
- 4. Set aside a special reserve in accordance with laws governing listed companies or requirements of a competent authority; and
- 5. Add the balance of surplus of the year after deducting amounts for items (a) to (d) to the balance from the undistributed earnings from the previous fiscal period to obtain the surplus available for distribution. The Board of Directors may propose a motion for a dividend payout plan using the surplus available for distribution, and submit the motion at the shareholders' meeting for approval according to laws governing listed companies. The dividend shall be paid once the shareholders vote for the motion. The dividend payout may be in the form of cash dividends and/or share dividend. The sum of the dividend payout shall, without violating the statutory regulations of the British Cayman Islands, be at least ten percent (10%) of the balance of the annual surplus less the amounts in items (a) to (d), and the cash dividend may not be less than ten percent (10%) of the total dividend of the shareholders.
- 2. Dividend distribution proposed (or resolved) for this year

The Board meeting convened on March 10, 2022, passed a motion for the 2021 earnings distribution, allocating cash dividends of NT\$ 1,698,420,384 (NT\$ 17.98027359 per share) to the shareholders, the record date is April 2, 2022, and the payment date is April 22, 2022.

- 3. Major changes expected in the dividend policy: None
- (VII) The impact on the company's business performance and earnings per share (EPS) for allotment of free shares proposed at the shareholder's meeting: None.

(VIII) Compensation for employees, directors, and supervisors

- 1. Quantity or scope of compensation for employees, directors, and supervisors as prescribed under the articles of association
 - Please refer to the dividend distribution policy stipulated by Article 129 of the Articles of Incorporation. Silergy has not appointed a supervisor.
- 2. Accounting treatment for the basis of estimating the amount of the employees' compensation and director's remuneration for this fiscal period, the basis of calculating the number of shares to be distributed as employees' compensation, and for any discrepancy between the actual amount distributed and the estimated figures.

The employers' and directors' remuneration for Silergy is calculated as per the figures stipulated by the Articles of Incorporation of Silergy, and is estimated every year as per this principle. If there are any changes in the amounts after approval of the annual consolidated financial report, they will be treated accordingly and recorded in the accounts of the next fiscal year.

- 3. Status of compensation distribution as approved by the board of directors
 - (1) On March 10, 2022, the board of directors resolved to issue 2021 employees' compensation of NT\$ 560,180,000 and director's remuneration of NT\$ 11,850,000. The above mentions compensations are to be paid in cash.
 - (2) Sum of employees' compensation provided in distributed shares and its proportion of the net income after tax (NIAT) provided in the individual or financial report and of the total sum of employees' compensation of this fiscal period: Not applicable.
- 4. Actual distribution of compensation to employees, directors, and supervisors (including the number, sum, and price of shares distributed), and where there were discrepancies with the approved compensation for employees, directors, and supervisors, describe the sum, the cause, and treatment of the discrepancy:

Meeting of the board of director on March 16, 2021 resolved to distribute NT\$7,900,000 as directors' remuneration and NT\$289,589,202 as employees' cash bonus. Employee compensation for 2020 is still partially unallocated.

- (IX) Repurchase by Silergy of its own shares: During the past fiscal year up to the publication date of this annual report, Silergy has not repurchased its own shares.
- II. Corporate bonds: None.
- III. Preferred shares: None.
- IV. Overseas depository receipts: None.

- 59 -

V. Employee share subscription warrants:

(I) Status of employee share subscription warrants of Silergy that have yet to mature

Secretary Complex Share subscription Share subscribed												March	31, 2022, Unit	: Shares
2016 Part	of employee share subscription	effective	issuance	shares	subscribable shares issued as part of the total issued and outstanding		exercising		shares already obtained through exercise of warrant rights	shares obtained by exercising	unsubscribed shares	price per share of the unsubscribed	the quantity of unsubscribed shares to total issued and outstanding	Impact on shareholders' equity
Rules for issuance of employee stock warrants 2016/71/12 150,000 0.19% 150,000 0.115,500,000 0.115,500,000 0.115,500,000 0.115,500,000 0.115,500,000 0.115,500,000 0.115,500,000 0.115,500,000 0.115,500,000 0.125% 0.105% 0.125% 0.125% 0.125% 0.125% 0.125% 0.125% 0.125% 0.125% 0.125% 0.125% 0.125% 0.125% 0.125% 0.125% 0.125% 0.125% 0.125% 0.125% 0.125% 0.125% 0.125% 0.125% 0.125% 0.125% 0.125% 0.125% 0.125% 0.125% 0.125% 0.125% 0.125% 0.125% 0.125% 0.125% 0.125% 0.125% 0.125% 0.125% 0.125% 0.125% 0.125% 0.125% 0.125% 0.125% 0.125% 0.125% 0.125% 0.125% 0.125% 0.125% 0.125% 0.125% 0.125% 0.125% 0.125% 0.125% 0.125% 0.125% 0.125% 0.125% 0.125% 0.125% 0.125% 0.125% 0.125% 0.125% 0.125% 0.125% 0.125% 0.125% 0.125% 0.125% 0.125% 0.125% 0.125% 0.125% 0.125% 0.125% 0.125% 0.125% 0.125% 0.125% 0.125% 0.125% 0.125% 0.125% 0.125% 0.125% 0.125% 0.125% 0.125% 0.125% 0.125% 0.125% 0.125% 0.125% 0.125% 0.125% 0.125% 0.125% 0.125% 0.125% 0.125% 0.125% 0.125% 0.125% 0.125% 0.125% 0.125% 0.125% 0.125% 0.125% 0.125% 0.125% 0.125% 0.125% 0.125% 0.125% 0.125% 0.125% 0.125% 0.125% 0.125% 0.125% 0.125% 0.125% 0.125% 0.125% 0.125% 0.125% 0.125% 0.125% 0.125% 0.125% 0.125% 0.125% 0.125% 0.125% 0.125% 0.125% 0.125% 0.125% 0.125% 0.125% 0.125% 0.125% 0.125% 0.125% 0.125% 0.125% 0.125% 0.125% 0.125% 0.125% 0.125% 0.125% 0.125% 0.125% 0.125% 0.125% 0.125% 0.125% 0.125% 0.125% 0.125% 0.125% 0.125% 0.125% 0.125% 0.125% 0.125% 0.125% 0.125% 0.125% 0.125% 0.125% 0.125% 0.125% 0.125% 0.125% 0.125% 0.125% 0.125% 0.125% 0.125% 0.125% 0.125% 0.125% 0.125% 0.125% 0.125% 0.125% 0.125% 0.125% 0.125% 0.125% 0.125% 0.125% 0.125% 0.	motivation plan				3.07%	10 years		A. 100% of stock warrant may be exercised on maturity of a 5-year period. B. Stock warrants are exercised according				III COD		No material impact
Sistance of employce stock warrants 2016/12 2016/12 188,000 0.22% 2016/12 2016/12 317,500 0.20% 2016/12 2017/417 639,000 74% 2016/712 2017/6/15 173,000 0.20% After 3 years (from the 4th year) 60% After 3 years (from the 6rd year) 100% 413,723 0.373,277 NTS606,3/share 0.17% 413,723 0.373,277 NTS606,3/share 0.17% 2018/s/11 78,000 0.09% 2018/s/11 78,000 0.09% 2018/s/12 2018/s/12 2019/s/27 373,000 0.42% 2018/s/12 2019/s/27 373,000 0.42% 2018/s/12 2019/s/27 373,000 0.42% 2018/s/12 2019/s/27 2019/s/27 373,000 0.42% 47,100 0.42% 47,100 0.42% 47,100 0.42% 47,100 0.42% 47,100 0.42% 47,100 0.42% 47,100 0.42% 47,100 0.42% 47,100 0.42% 47,100 0.42% 47,100 0.42% 47,100 0.42% 47,100 0.42% 47,100 0.42% 47,100 0.42% 47,100 0.42% 47,100 0.42% 47,100 0.42% 47,100 0.42% 47,100 0.42% 47,100 0.42% 47,100 0.42% 47,100 0.42% 47,100 0.42% 47,100 0.42% 47,100 0.42% 47,100 0.42% 47,100 0.42% 47,100 0.42% 47,100 0.42% 47,100 0.42% 47,100 0.42% 47,100 0.42% 47,100 0.42% 47,100 0.42% 47,100 0.42% 47,100 0.42% 47,100 0.42% 47,100 47,100 47,100 47,100 47,100 47,100 47,100 47,100 47,100 47,100 47,100 47,100 47,100 47,100 47,100 47,100 47,100 47,100 47,100 47,100 47,100 47,100 47,100 47,100 47,100 47,100 47,100 47,100 47,100 47,100 47,100 47,100 47,100 47,100 47,100 47,100 47,100 47,100 47,100 47,100 47,100 47,100 47,100 47,100 47,100 47,100 47,100 47,100 47,100 47,100 47,100 47,100 47,100 47,100 47,100 47,100 47,100 47,100 47,100 47,100 47,100 47,100 47,100 47,100 47,100 47,100 47,100 47,100 47,100 47,100 47,100 47,100 47,100 47,100 47,100 47,100 47,100 47,100 47,100 47,100 47,100 47,100 47,100 47,100 47,100 47,100										. , ,				
Employee Stock warrants 2016/12/13 188.000 0.22% 2016/12/13 188.000 0.22% 2016/12/13 188.000 0.22% 2016/12/13 188.000 0.22% 2017/41/7 639.000 74% 2017/41/7 639.000 74% 2017/41/7 639.000 74% After 2 years (from the 3rd year) 40% After 3 years (from the 4rd year) 60% 4413.723 NT\$1,293.000 339.700 NT\$511.6/share 0.065% 2017/81/1 262.000 0.30% 2017/81/1 262.000 0.30% 2017/81/1 270.5250 0.78% 2018/27 373.000 0.42% 2018/27 373.000 0.00% 2018/27 373.000 0.00% 2018/27 373.000 0.00% 2018/27 373.000 0.00% 2018/27 373.000 0.00% 2018/27 373.000 0.00% 2018/27 373.000 0.00% 2018/27 373.000 0.00% 2018/27 373.000 0.00% 2018/27 373.000 0.00% 2018/27 373.000 0.00% 2018/27 373.000 0.00% 2018/27 373.000 0.00% 2018/27 373.000 0.00% 2018/27 373.000 0.00% 2018/27 373.000 0.00% 2018/27 373.000 0.00% 2018/27 373.000 0.00% 2018/27 373.000 0.00% 2018/27 373.000 0.00% 2018/27 373.000 0.00% 2018/27 373.000 0.00% 2018/27 373.000 0.00% 2018/27 373.000 0.00% 2018/27 373.000 0.00% 2018/27 373.000 0.00% 2018/27 373.000 0.00% 2018/27 373.000 0.00% 2018/27 373.000 0.00% 2018/27 373.000 0.00% 2018/27 373.000 0.00% 2018/27 373.000 0.00% 2018/27 373.000 0.00% 2018/27 373.000 0.00% 2018/27 373.000 0.00% 2018/27 373.000 0.00% 2018/27 373.000 0.00% 2018/27 373.000 0.00% 2018/27 373.000 0.00% 2018/27 373.000 0.00% 2018/27 373.000 0.00% 2018/27 2018/27 373.000 0.00% 2018/27 373.000 0.00% 2018/27 373.000 0.00% 2018/27 373.000 0.00% 2018/27 373.000 0.00% 2018/27 373.000 0.00% 2018/27 373.000 0.00% 2018/27 373.000 0.00% 2018/27 373.000 0.00% 2018/27 373.000 0.00% 2018/27 373.000 0.00% 2018/27 373.000 0.00% 2018/27 373.000 0.00% 2018/27 373.000 0			2015/11/12	150,000	0.19%				150,000	NT\$1,500,000	0	NT\$335.6/share	0.00%	
2016 Rules for issuance of employce stock warrants 2017/6/15 78,000 0.09% 2018/2/7 378,000 0.09% 2018/5/11 78,000 0.09% 2018/5/11 78,000 0.09% 2018/5/11 2018/5/11 78,000 0.09% 2018/5/11 2018/5/11 2018/5/11 2018/5/11 2018/5/11 2018/5/11 2018/5/11 2018/5/11 2018/5/11 2018/5/11 2018/5/11 2018/5/11 2018/5/11 2018/5/11 2018/5/11 2018/5/11 2018/5/11 2018/5/11 2018/5/11 2018/5/11 2018/5/11 2018/5/11 2018/5/11 2018/5/11 2018/5/11 2018/5/11 2018/5/11 2018/5/11 2018/5/11 2018/5/11 2018/5/11 2018/5/11 2018/5/11 2018/5/11 2018/5/11 2018/5/11 2018/5/11 2018/5/11 2018/5/11 2018/5/11 2018/5/11 2018/5/11 2018/5/11 2018/5/11 2018/5/11 2018/5/11 2018/5/11 2018/5/11 2018/5/11 2018/5/11 2018/5/11 2018/5/11 2018/5/11 2018/5/11 2018/5/11 2018/5/11 2018/5/11 2018/5/11 2018/5/11 2018/5/11 2018/5/11 2018/5/11 2018/5/11 2018/5/11 2018/5/11 2018/5/11 2018/5/11 2018/5/11 2018/5/11 2018/5/11 2018/5/11 2018/5/11 2018/5/11 2018/5/11 2018/5/11 2018/5/11 2018/5/11 2018/5/11 2018/5/11 2018/5/11 2018/5/11 2018/5/11 2018/5/11 2018/5/11 2018/5/11 2018/5/11 2018/5/11 2018/5/11 2018/5/11 2018/5/11 2018/5/11 2018/5/11 2018/5/11 2018/5/11 2018/5/11 2018/5/11 2018/5/11 2018/5/11 2018/5/11 2018/5/11 2018/5/11 2018/5/11 2018/5/11 2018/5/11 2018/5/11 2018/5/11 2018/5/11 2018/5/11 2018/5/11 2018/5/11 2018/5/11 2018/5/11 2018/5/11 2018/5/11 2018/5/11 2018/5/11 2018/5/11 2018/5/11 2018/5/11 2018/5/11 2018/5/11 2018/5/11 2018/5/11 2018/5/11 2018/5/11 2018/5/11 2018/5/11 2018/5/11 2018/5/11 2018/5/11 2018/5/11 2018/5/11 2018/5/11 2018/5/11 2018/5/11 2018/5/11 2018/5/11 2018/5/11 2018/5/11 2018/5/11 2018/5/11 2018/5/11 2018/5/11 2018/5/11 2018/5/11 2018/5/11 2018/5/11 2018/5/11 2018/5/11 2018/5/11 2018/5/11 2018/5/11 2018/5/1	employee stock	2015/5/11	2016/4/6	317,500	0.41%				204,600	NT\$2,046,000	112,900	NT\$413.8/share	0.12%	No material impact
Rules for issuance of employee stock warrants 2017/R/12 2017/R/15 2018/R/15			2016/12/13	188 000	0.22%				129 600	NT\$1 296 000	58 400	NT\$447 3/share	0.06%	
Issuance of employee stock warrants 2017/1/12 2017/6/15 173,000 0.20% After 3 years (from the 4th year) 60% After 4 years (from the 5th year) 60% After 4 years (from the 5th year) 60% After 5 years (from the 4th year) 60% After 5 years (from the 4th year) 60% After 6 years (from the 5th year) 60% After 6 years (from the 5th year) 60% After 6 years (from the 5th year) 60% After 7 years (from the 5th year) 60% After 6 years (from the 5th year) 60% After 6 years (from the 5th year) 60% After 7 years (from the 5th year) 60% After 6 years (from the 5th year									- ,					
2017 Rules for issuance of employee stock warrants 2018/6/12 2018/9/28 179,000 0.20% 2018/1/122 705,250 0.78% 2019/9/27 86,250 0.10% 2019/9/28 2019/9/20 2019/9/20 2019/9/20 2019/9/20 2019/9/20 2019/9/20 2019/9/20 2019/9/20 2019/9/20 2019/9/20 2019/9/20 2019/9/20 2019/9/20 2019/9/20 2019/9/20 2019/9/20 2019/9/20 2019/9/20 2019/9/20 2019/9/20 2019/9/20 2019/9/20 2019/9/20 2019/9/20 2019/9/20 2019/9/20 2019/9/20 2019/9/20 2019/9/20 2019/9/20 2019/9/20 2019/9/20 2019/9/20 2019/9/20 2019/9/20 2019/9/20 2019/9/20 2019/9/20 2019/9/20 2019/9/20 2019/9/20 2019/9/20 2019/9/20 2019/9/20 2019/9/20 2019/9/20 2019/9/20 2019/9/20 2019/9/20 2019/9/20 2019/9/20 2019/9/20 2019/9/20 2019/9/20 2019/9/20 2019/9/20 2019/9/20 2019/9/20 2019/9/20 2019/9/20 2019/9/20 2019/9/20 2019/9/20 2019/9/20 2019/9/20 2019/9/20 2019/9/20 2019/9/20 2019/9/20 2019/9/20 2019/9/20 2019/9/20 2019/9/20 2019/9/20 2019/9/20 2019/9/20 2019/9/20 2019/9/20 2019/9/20 2019/9/20 2019/9/20 2019/9/20 2019/9/20 2019/9/20 2019/9/20 2019/9/20 2019/9/20 2019/9/20 2019/9/20 2019/9/20 2019/9/20 2019/9/20 2019/9/20 2019/9/20 2019/9/20 2019/9/20 2019/9/20 2019/9/20 2019/9/20 2019/9/20 2019/9/20 2019/9/20 2019/9/20 2019/9/20 2019/9/20 2019/9/20 2019/9/20 2019/9/20 2019/9/20 2019/9/20 2019/9/20 2019/9/20 2019/9/20 2019/9/20 2019/9/20 2019/9/20 2019/9/20 2019/9/20 2019/9/20 2019/9/20 2019/9/20 2019/9/20 2019/9/20 2019/9/20 2019/9/20 2019/9/20 2019/9/20 2019/9/20 2019/9/20 2019/9/20 2019/9/20 2019/9/20 2019/9/20 2019/9/20 2019/9/20 2019/9/20 2019/9/20 2019/9/20 2019/9/20 2019/9/20 2019/9/20 2019/9/20 2019/9/20 2019/9/20 2019/9/20 2019/9/20 2019/9/20 2019/9/20 2019/9/20 2019/9/20 2019/9/20 2019/9/20 2019/9/20 2019/9/20 2019/9/20 2019/9/20 201	issuance of employee stock	2016/7/12						After 3 years (from the 4th year) 60% After 4 years (from the 5th year) 80% After 5 years (from the 6rd year) 100%		, ,				No material impact
Rules for issuance of employee stock warrants 2018 Rules for issuance of employee stock warrants 2019 Rules for issuance of employee stock warrants 2019 Rules for issuance of employee stock warrants 2019 Rules for issuance of employee stock warrants 2020 Rules for imployee sto			2017/8/11	262,000	0.30%			(Total)	103,500	NT\$1,035,000	158,500	NT\$589.4/share	0.17%	
issuance of employee stock warrants 2017/6/19 2018/2/7 373,000 0.42% 2018/5/11 78,000 0.09% 2018/5/11 78,000 0.09% 2018/5/11 78,000 0.09% 2018/5/11 78,000 0.09% 2018/5/12 705,250 0.78% 2018/1/22 705,250 0.78% 2018/1/22 705,250 0.78% 2018/1/22 705,250 0.78% 2018/1/22 705,250 0.78% 2018/1/22 705,250 0.78% 2019/5/20 379,500 0.42% 2019/5/20 379,500 0.42% 2019/5/20 379,500 0.42% 379,500 0.42% 47,100 NT\$471,000 313,900 NT\$548.5/share 0.14% 2019/5/20 379,500 0.42% 46r2 years (from the 3rd year) 40% 40% NT\$5177,000 68,550 NT\$442.3/share 0.38% 46r2 years (from the 3rd year) 40% 46r4 years (from the 4rd year) 60% 46r4 years (from the 5rd year) 10% 4000 NT\$500,000 329,500 NT\$442.3/share 0.12% 46r4 years (from the 6rd year) 10% 4000 NT\$500,000 329,500 NT\$442.3/share 0.12% 46r4 years (from the 6rd year) 10% 4000 NT\$500,000 329,500 NT\$442.3/share 0.12% 46r4 years (from the 6rd year) 10% 4000 NT\$500,000 23,000 NT\$592,94/share 0.02% 46r4 years (from the 6rd year) 10% 4000 NT\$20,000 NT\$20														†
Employee Stock Warrants 2018/5/11 78,000 0.09% 10 years 10 ye			2010/2/7											No material
2018 Rules for issuance of employee stock warrants 2019/8/12 166,000 0.18% 2019/12/29 25,000 0.00% 2019/12/29 25,000 0.03% 2019/12/29 25,000 0.03% 2019/12/29 25,000 0.03% 2019/12/29 25,000 0.03% 2019/12/29 25,000 0.03% 2020/4/30 29,500 0.03% 2020/4/30 29,500 2.18% 2020/12/28 41,600 0.04% 2020/12/28 41,600 0.04% 17,00 NT\$471,000 131,900 NT\$548.5/share 0.14% 344,410 NT\$3,444,100 360,840 NT\$392.9/share 0.38% 344,410 NT\$3,444,100 360,840 NT\$392.9/share 0.38% 17,700 NT\$177,000 68,550 NT\$442.8/share 0.07% No m exercisable warrant: After 2 years (from the 3rd year) 40% After 3 years (from the 3rd year) 40% After 3 years (from the 4th year) 60% After 4 years (from the 5th year) 80% 50,500 NT\$505,000 115,500 NT\$639.2/share 0.12% After 5 years (from the 6rd year) 100% 4,000 NT\$40,000 88,500 NT\$845.5/share 0.09% NT\$847.100 NT\$929.4/share 0.09% NT\$929.4/share 0.09% NT\$929.4/share 0.09% NT\$920,000 23,000 NT\$929.4/share 0.09% NT\$920,000 23,000 NT\$929.4/share 0.09% NT\$920,000 0.03% NT\$920,000 NT	employee stock	2017/6/19				10 years								impact
Rules for issuance of employee stock warrants 2019/6/27	2018		2018/9/28	179,000	0.20%				47,100	NT\$471,000	131,900	NT\$548.5/share	0.14%	
issuance of employee stock warrants 2019/5/20 379,500 0.42% Warrants 2019 Rules for issuance of employee stock warrants 2019/6/27 Rules for employee stock warrants 2020/4/30 29,500 0.03% Rules for issuance of employee stock warrants 2020 Rules for issuance of employee stock warrants 2020/8/19 227,500 0.03% Rules for issuance of employee stock warrants 2020/8/19 227,500 0.03% Rules for issuance of employee stock warrants 2020/8/19 227,500 0.03% Rules for issuance of employee stock warrants 2020/8/19 227,500 0.03% Rules for issuance of employee stock warrants 2020/8/19 227,500 0.03% Rules for issuance of employee stock warrants 2020/8/19 227,500 0.03% Rules for issuance of employee stock warrants 2020/8/19 227,500 0.03% Rules for issuance of employee stock warrants 2020/8/19 227,500 0.03% Rules for issuance of employee stock warrants 2020/8/19 227,500 0.03% Rules for issuance of employee stock warrants 2020/8/19 227,500 0.03% Rules for issuance of employee stock warrants 2020/8/19 227,500 0.03% Rules for issuance of employee stock warrants 2020/8/19 227,500 0.03% Rules for issuance of employee stock warrants 2020/8/19 227,500 0.03% Rules for issuance of employee stock warrants 2020/8/19 227,500 0.03% Rules for issuance of employee stock warrants 2020/8/19 227,500 0.03% Rules for issuance of employee stock warrants 2020/8/19 227,500 0.03% Rules for issuance of employee stock warrants 2020/8/19 227,500 0.03% Rules for issuance of employee stock warrants 2020/8/19 227,500 0.03% Rules for issuance of employee stock warrants 2020/8/19 227,500 0.03% Rules for issuance of employee stock warrants 2020/8/19 227,500 0.03% Rules for issuance of employee stock warrants 2020/8/19 227,500 0.03% Rules for issuance of employee stock warrants 2020/8/19 227,500 0.03% Rules for issuance of employee stock warrants 2020/8/19 227,500 0.03% Rules for issu	Rules for		2018/11/22	705,250				Type A:	344,410				0.38%	İ
employee stock warrants 2019/5/20 379,500 0.42%	issuance of	2019/6/22	2019/3/27	86,250	0.10%			Period granted & Proportion of		NT\$177,000	68,550	NT\$442.8/share	0.07%	No material
Rules for issuance of employee stock warrants 2020/4/30 29,500 0.03% Rules for issuance of employee stock warrants 2020/4/30 29,500 0.03% Rules for issuance of employee stock warrants 2020/4/30 29,500 0.03% Rules for issuance of employee stock warrants 2020/4/30 29,500 0.03% Rules for issuance of employee stock warrants 2020/4/30 29,500 0.03% Rules for issuance of employee stock warrants 2020/4/30 29,500 0.03% Rules for issuance of employee stock warrants 2020/4/30 29,500 0.03% Rules for issuance of employee stock warrants 2020/6/24 2020/11/11 64,500 0.07% Rules for issuance of employee stock warrants 2020/6/24 2020/12/28 41,600 0.04% Rules for issuance of employee stock warrants 2020/6/24 2020/12/28 41,600 0.04% Rules for issuance of employee stock warrants 2020/6/24 2020/12/28 41,600 0.04% Rules for issuance of employee stock warrants 2020/6/24 2020/12/28 41,600 0.04% Rules for issuance of employee stock warrants 2020/6/24 2020/12/28 41,600 0.04% Rules for issuance of employee stock warrants 2020/6/24 2020/12/28 41,600 0.04% Rules for issuance of employee stock warrants 2020/6/24 2020/12/28 41,600 0.04% Rules for issuance of employee stock warrants 2020/6/24 2020/12/28 41,600 0.04% Rules for issuance of employee stock warrants 2020/6/24 2020/12/28 41,600 0.04% Rules for issuance of employee stock warrants 2020/6/24 2020/12/28 41,600 0.04% Rules for issuance of employee stock warrants 2020/6/24 2020/12/28 41,600 0.04% Rules for issuance of employee stock warrants 2020/6/24 2020/12/28 41,600 0.04% Rules for issuance of employee stock warrants 2020/6/24 2020/12/28 41,600 0.04% Rules for issuance of employee stock warrants 2020/6/24 2020/12/28 41,600 0.04%	stock	2018/6/22						After 2 years (from the 3rd year) 40%	50,000	ĺ			0.35%	impact
Rules for issuance of employee stock warrants 2019/6/27 Rules for issuance of employee stock warrants 2020/4/30 29,500 0.03% Rules for issuance of employee stock warrants 2020/6/24 Rules for issuance of employee stock w			2019/8/12	166,000	0.18%			After 4 years (from the 5th year) 80%	50,500	NT\$505,000	115,500	NT\$639.2/share	0.12%	
issuance of employee stock warrants 2019/6/27 2020/3/18 2,187,000 2.39% Type B:May exercise 100% after 3 years of allotment 0 NT\$0 29,500 NT\$1,191.7/share 0.03% No m impact of allotment 0 NT\$0 227,500 NT\$1,191.7/share 0.03% Type A:May exercise 100% after 3 years of allotment 0 NT\$0 227,500 NT\$1,191.7/share 0.03% No m impact of allotment 0 NT\$0 227,500 NT\$1,191.7/share 0.03% No m impact of allotment 0 NT\$0 227,500 NT\$1,191.7/share 0.03% No m impact of allotment 0 NT\$0 227,500 NT\$1,191.7/share 0.03% No m issuance of 2020/6/24 2020/11/11 64,500 0.04% Type B: 0 NT\$0 41,600 NT\$2,323.5/share 0.04% impact of allotment 0 NT\$0 41,600 NT\$2,323.5/share 0.04% impact of allotment 0 NT\$0 0 NT\$0 0 NT\$0 0 NT\$0 0 NT\$2,323.5/share 0.04% impact of allotment 0 NT\$0 0 NT\$0 0 NT\$0 0 NT\$2,323.5/share 0.04% impact of allotment 0 NT\$0 0 NT\$0 0 NT\$0 0 NT\$2,323.5/share 0.04% impact of allotment 0 NT\$0 0 NT\$0 0 NT\$0 0 NT\$2,323.5/share 0.04% impact of allotment 0 NT\$0 NT\$	Rules for		2019/11/29	92,500				After 5 years (from the 6rd year) 100%		,				
Employee Stock Warrants	issuance of	2010/6/27						(Total)					0.07	No material
stock warrants 2020/4/30 29,500 0.03% 2020 Rules for issuance of 2020/6/24 2020/8/19 227,500 2.18% Type A:May exercise 100% after 3 years of allotment 0 NT\$0 227,500 NT\$1,625.5/share 0.24% NT\$0 227,500 NT\$1,625.5/share 0.24% 0.07% No m NT\$0 64,500 NT\$2,124.1/share 0.07% No m Type B: 0 NT\$0 41,600 NT\$2,323.5/share 0.04% impact		2019/6/27							0					impact
Rules for issuance of 2020/6/24 2020/11/11 64,500 0.07% of allotment Type B: 0 NT\$0 64,500 NT\$2,124.1/share 0.07% No m Type B: 0 NT\$0 41,600 NT\$2,323.5/share 0.04% impact			2020/4/30	29,500	0.03%			of allotment	0	NT\$0	r í	· ·	0.03%	
Rules for issuance of 2020/6/24 2020/11/11 64,500 0.07% of allotment Type B: 0 NT\$0 64,500 NT\$2,124.1/share 0.07% No m Type B: 0 NT\$0 41,600 NT\$2,323.5/share 0.04% impact	2020		2020/8/19	227,500	2.18%			Type A:May exercise 100% after 3 years	0	NT\$0	227,500	NT\$1,625.5/share	0.24%	
issuance of 2020/0/24 2020/12/28 41,600 0.04% Type B: 0 NT\$0 41,600 NT\$2,323.5/share 0.04% impact		2020/6/24						of allotment	0	NT\$0	64,500	NT\$2,124.1/share	0.07%	No material
employee 2020/3/23 1,167,100 1.25% Period granted & Proportion of 0 NT\$0 1,167,100 NT\$2,203.8/share 1.23%		2020/0/24	2020/12/28	41,600					0	NT\$0	41,600	NT\$2,323.5/share	0.04%	impact
	employee		2020/3/23	1,167,100	1.25%			Period granted & Proportion of	0	NT\$0	1,167,100	NT\$2,203.8/share	1.23%	

Categories of employee share subscription warrants	Date of effective registration	issuance	Subscribable shares issued	Ratio of subscribable shares issued as part of the total issued and outstanding shares	Exercise period	Method for exercising the warrant	Restrictions on the warrant exercise period and exercise ratio (%)	Number of shares already obtained through exercise of warrant rights (Note 2)	Total value of shares obtained by exercising warrant rights	Number of unsubscribed shares (Note 3)	Subscription price per share of the unsubscribed shares	Proportion of the quantity of unsubscribed shares to total issued and outstanding shares	Impact on
stock		2021/5/12	17,500	0.02%			exercisable warrant:	0	NT\$0	17,500	NT\$2,647.6/share	0.02%	
warrants		2021/6/17	21,500	0.02%			After 3 years (from the 4th year) 33% After 4 years (from the 5th year) 66%	0	NT\$0	21,500	NT\$3,360.6/share	0.02%	
2021		2021/8/31	28,300	0.03%			After 5 years (from the 6rd year) 100%	0	NT\$0	28,300	NT\$3980/share	0.03%	
Rules for issuance of employee stock warrants	2021/7/6	2021/12/14	34,700	0.04%			(Total)	0	NT\$0	34,700	NT\$4265/share		No material impact

Note 1: On December 12, 2012, the Company converted its US share capital to NT\$ share capital. The shares are then shown as NT\$ shares on November 20, 2013.

Note 2: Includes the recapitalization of retained earnings on July 28, 2014; the share capital increased the exercising of subscribable shares by about 19.835%.

Note 3: Unsubscribed shares refer to the issued subscribable shares and the recapitalization of retained earnings on July 28, 2014, and increased share capital by about 19.835%. The quantity also excludes shares that have been exercised or rendered ineffective and terminated.

- 61 -

(II) Names, acquisition, and subscription of managerial officers who have obtained employee share subscription warrants as well as employees who rank among the top ten in terms of the number of shares obtained via employee stock warrants

March 31, 2022, Unit: Shares; NT\$; %

				Proportion of		Exercise	d (Note 2)			Not exerci	sed (Note 2)	
				subscribed	Subscription		_			Subscription	Subscription	Number of
			Stock	shares	quantity	price	amount	subscribed	quantity	price	amount	subscribed
	Title	Name	subscriptions obtained	acquired to the total issued				shares and				shares and
			(Note 2)	and				proportion thereof as part				proportion thereof as part
			(Note 2)	outstanding				of issued				of issued
				shares				shares				shares
	General Manager	Wei Chen										
	riesidelli	Budong You				11001 56				NT\$262		
Manageriai	Co-CEO & President	Michael Grimm	1,858,778	1.96	1,769,278	US\$1.56 NT\$262	NT\$	1.87	89,500	NT\$394	NT\$	0.09
officer	Fellow	Jaime Tseng			, ,	NT\$712	17,692,780		,	NT\$712	895,000	
	VP of Asia Sales	Chih-chung Lu				141ψ/12				NT\$2210		
	Chief Financial Officer	Shao-wei Chen										
		Joshuah Moon								US\$1.56		
		YUAN,XIAO-LONG								NT\$262		
		ZHAO,CHEN								NT\$336.5		
		XU,XIAO-RU				US\$1.56				NT\$394		
Б 1		SUN,LIANG-WEI				NT\$262	NT\$			NT\$415	NT\$	
Employee (Note 1)	Employee	FAN,HONG-FENG	2,364,150	2.50	1,216,492	NT\$336.5		1.28	1,147,658	NT\$443.5	11,476,580	1.21
(Note 1)		PAN,GUAN-					12,164,920			NT\$513	11,470,380	
		CHENG				NT\$415				NT\$548		
		Xiaoming Duan								NT\$712		
		LI,QI-DIAN								NT\$1,630 NT\$2210		
		LIAO,JIA-WEI								141 \$2210		

Note 1: Refers to non-managerial employees in the top 10 list in terms of the quantity of stock warrants subscribed.

Note 2: Includes the recapitalization of retained earnings on July 28, 2014 and subscribable shares that increased the share capital by about 19.835%.

VI. New restricted employee shares:

(I) Implementation state of new restricted employee shares

							March 31, 2022	, Unit: Shares; NT\$; %	
Categories of new restricted employee shares	2018 Issuance of New Restricted Employee Shares	2019 Issuance of New Restricted Employee Shares		2020 Issuance o	f New Restricted En	nployee Shares	2021 Issuance of New Restricted Employee Shares		
Date of effective registration	2018/6/22	2019/6/27			2020/6/24		2021/7/22		
Date of issuance	2019/5/20	2019/12/20 2020/3/18		2021/3/23	2021/5/12	2021/6/17	2021/8/31	2021/12/14	
Number of new restricted employee shares issued	50,470	47,331	104,619	121,590	32,700	20,200	16,150	2,300	
Issued price	Issued at NT\$0	Issued	at NT\$0		Issued at NT\$0		Issued at	NT\$0	
Proportion of new restricted employee shares issued as part of total equities that have been issued at the time of issuance (%)	0.06	0.05	0.11	0.13	0.04	0.02	0.02	0.00	
Prerequisites for receiving new restricted employee shares	Type A. Employees who have been employed for one year since grant date, and is still employed by the Company on the vesting date after allotment of new restricted employee shares, and the Company has met its operational goals, will be given 100% of the new restricted employee shares. 2. 50,000 shares will be issued for Type B. Employees who have been employed for three years since grant date, and is still employed by the Company on the vesting date after allotment of new restricted employee shares, and the Company has met its operational goals, will be given 100% new restricted employee shares. The Company's operational goals refer to the Company's gross margin and operating margin for the year before the vesting date, not lower than the	employed for one year since grant late, and is still employed by the Company on the vesting date after allotment of new restricted employee shares, and the Company is as met its operational goals, will be given 100% of the new restricted employee shares. 60,000 shares will be issued for three years since grant late, and is still employed by the Company on the vesting date after allotment of new restricted employee shares. 2. 70,000 shares will be issued for Type B. Employees who have been employed for three years since grant date, and is still employed by the Company on the vesting date after allotment of new restricted employee shares, and the Company on the vesting date after allotment of new restricted employee shares, and the Company has met its operational goals, will be given 100% new restricted employee shares. The Company's operational goals referes to the Company's gross margin and operating margin for the year before to the Company's gross margin and operating margin for the year before to the Company's gross margin and operating margin for the year before to the company's gross margin and operating margin for the year before to the company's gross margin and operating margin for the year before to the company's gross margin and operating margin for the year before to the company's gross margin and operating margin for the year before to the company's gross margin and operating margin for the year before to the company's gross margin and operating margin for the year before to the company's gross margin and operating margin for the year before to the company's gross margin and operating margin for the year before to the Company's gross margin and operating margin for the year before to the Company's gross margin and operating margin for the year before to the Company's gross margin and operating margin for the year before to the Company's gross margin and operating margin for the year before to the Company's gross margin and operating margin for the year before to the Company's gross margin and ope			I be issued for Type ed for one year since the Company on the estricted employee so its operational goals estricted employee so I be issued for Type ed for three years sing the Company on the estricted employee so its operational goals ed employee shares. Actional goals refer to crating margin for the er than the average so industry, namely be poince Corp. and Reafar.	grant date, and is vesting date after hares, and the will be given hares. B. Employees who are grant date, and are vesting date after hares, and the will be given the Company's every before the tandard of MediaTek Inc.,	 70,000 shares will be issued for Type A. Employees who have been employed for one year since grant date, and is still employed by the Company on the vesting date after allotment of new restricted employee shares, and the Company has met its operational goals, will be given 100% of the new restricted employee shares. 80,000 shares will be issued for Type B. Employees who have been employed for three years since grant date, and is still employed by the Company on the vesting date after allotment of new restricted employee shares, and the Company has met its operational goals, will be given 100% new restricted employee shares. The Company's operational goals refer to the Company's gross margin and operating margin for the year before the vesting date, not lower than the average standard of companies in the same industry, namely MediaTek Inc., Novatek Microelectronics Corp. and Realtek Semiconductor Corp., in the same year. 		

Categories of new restricted employee shares	2018 Issuance of New Restricted Employee Shares		of New Restricted see Shares	2020 Issuance of	f New Restricted En	nployee Shares	2021 Issuance of New Restricted Employee Shares					
	same industry, namely MediaTek Inc., Novatek Microelectronics Corp. and Realtek Semiconductor Corp., in the same year.	Realtek Semicondusame year.	ctor Corp., in the									
Restrictions and privileges for receiving new restricted employee shares	Prior to reaching the vesting conditions, an employee may not sell, pledge, transfer, gift, create, or dispose of the new restricted employee shares in any way. New restricted employee shares that are yet to meet the vesting conditions may be eligible for share allotment in Silergy, but may not be eligible for dividend payout or cash capital increase, nor has voting power in Silergy. After issuing new restricted employee shares allotted to the employee, it should be submitted to a trustee or custodian in accordance with the contractual terms; prior to fulfilling the vesting conditions, the employee may not, for any reason or using any method, seek their return.											
Safekeeping of new restricted employee shares	After issuance of the new restricted employee shares, the employee shall submit them to a trustee or custodian in as per the contractual terms; prior to fulfilling the vesting conditions, the employee may not, for any reason or using any method, seek their return.											
Action for handling allotments or subscription to new shares by employees who are yet to meet the prerequisite conditions	1. When an employee has voluntarily resigned, been dismissed, or severed, or applied for leave without pay, Silergy shall recover, at no cost to it, any shares issued to him/her that are yet to meet the vesting conditions. 2. New restricted employee shares that are yet to meet the vesting conditions may be eligible for share allotment in Silergy, but may not be eligible for dividend payout or cash capital increase, nor has voting power in Silergy. 3. If an employee violates, prior to meeting the vesting conditions, Paragraph (8) of this Article on the expiration or termination of proxy authorization of Silergy, the company will repossess the shares without any compensation. 4. Silergy will repossess and terminate without any compensation any new restricted employee shares that are yet to meet the vesting conditions pursuant to the conditions in the regulations of issuance. 5. Shares free from restrictions will not have voting power or privileges related to distribution of shares or dividend despite an employee satisfying vesting conditions 15 business days prior to the temporary share transfer suspension in accordance with law, book closure date for issuance of bonus shares, book closure date for distribution of cash dividend, or book closure date for cash capital increase to one business day prior to the record date for issuance of equities, and during a period of capital reduction to one day prior to the first trading day of the shares from the date of capital reduction.											
Quantity of new restricted employee shares that have been recovered or repurchased												
Quantum of new restricted shares extinguished	470	1,100	80,850	39,600	0	0	0	0				
Quantum of new restricted shares not yet extinguished	50,000	46,231	23,769	81,990	32,700	20,200	16,150	2,300				
Proportion of new restricted shares remaining restricted as part of total equities issued		0.05%	0.03%	0.09%	0.03%	0.02%	0.02%	0.00%				
Impact on shareholders' equity	Calculated according to the stipulated vesting periods of circulating shares of Silergy at the time of issuance. The impact of dilution on the earnings per share (EPS) of Silergy is limited, and has limited effect on the shareholders' rights.											

(II) Name of managerial staff and top 10 employees who have acquired new restricted employee shares, and the state of acquisition

March 31, 2022, Unit: Shares; NT\$; %

										,	,	π. επατου, τντφ, γ
			New	Proportion of new		Rest	rictions lif		Restrictions not lifted			
	Title	Name	restricted employee shares acquired	restricted employee shares issued as part of total equities issued	Quantum of shares no longer restricted	Issue price	Issue amount	Proportion of shares no longer restricted as part of total equities issued	Quantum of shares still restricted	Issue price	Issue amount	Proportion of shares remaining restricted as part of total equities issued
Managerial	VP of Asia Sales	Chih-chung Lu										
officer	Chief Financial	Shao-wei										
	Officer	Chen										
Employee (Note)	Employee	LIAO,JIA- WEI XU,XIAO-RU ZHAO,CHEN YUAN,XIAO- LONG FAN,HONG- FENG SUN,LIANG- WEI JI,WEI-GUI Nathan T Hackett Sihua Wen Ning Dai	97,537	0.10	0	NA	-	0	97,537	NA	-	0.10

Note: Refers to non-managerial employees in the top 10 list in terms of new restricted employee shares issued.

VII. Status of mergers and acquisitions or issuance of new shares for the purpose of acquiring the shares of another company: None.

VIII. Implementation of capital allocation plans: Up to the quarter preceding the date of printing of the annual report, Silergy has no uncompleted public issue or private placement of securities or where the benefits of the plan have yet to be realized.

Chapter V Business operations

I. Business description

(I) Business scope

1. Major details of business operations

The Company is primarily engaged in research, development, design, and sales of analog and mixed-digital IC. Its products have a wide range of applications, mainly applicable in the 3C industry, cloud server, industrial field, automobile, 5G communication, including LED lighting, tablet computers, notebook computers, solid-state drives, video surveillance systems, servers, digital set-top boxes, smart speakers, smartphones, multi-media televisions, LED backlight modules, routers, mobile power sources, automobile electronics, communication station, and smart meters. The Company has also been increasing its terminal application, such as TV panels, mobile phone rapid charger, the medical field, etc.

2. Business proportion of major products

End-user application of products from the Company can be divided into four main categories: consumer products, industrial products, computer products, and communication products.

Unit: NT\$ thousand: %

Major products	2017		2018		2019		2020		2021	
Major products	Amount	%	Amount	%	Amount	%	Amount	%	Amount	%
Consumer product	3,885,624	45	4,199,016	45	4,634,446	43	5,273,049	38	8,473,275	40
Industrial product	3,307,172	38	3,695,146	39	4,095,557	38	4,717,991	34	7,131,173	33
Computer product	1,036,848	12	1,162,125	12	1,508,889	14	2,358,996	17	3,660,874	17
Communication product	369,592	4	357,873	4	538,889	5	1,526,409	11	1,998,215	9
Automotive	-	-	-		-	-	-	-	242,529	1
Total	8,599,237	100	9,414,159	100	10,777,781	100	13,876,445	100	21,506,066	100

3. Current products (services) offered by the Company

Analog IC is the main product currently offered by the Company. The product is widely used in consumer electronics, industrial, computer, and 5G communication products. Silergy provides different kinds of chips for the design needs of end-user products. For example, Silergy provides battery charge management chips, DC to DC conversion chips, over-current protection chips, electrostatic protection equipment, LED backlight driver chips, and PMUs for tablets. Silergy provides LED lighting driver chip for LED lighting. For set-top box, Silergy provides AC to DC conversion chip, DC to DC converter chip, over-current protection chip, EMI protection equipment, etc. For smart meters, Silergy provides System on Chip (SOC) and high precision current detection solutions with Energy measurement IC.

4. Development projects for new products (services)

Silergy will continue to invest in developing new generation of products and technologies, including new generation of semiconductor manufacturing processes, new generation of digital control solutions, mobile phone rapid charging solutions, wireless charging, related applications of the Internet of Things, automotive supplies, related applications of major home appliances and signal chain application productions. Silergy will update process technologies of its existing

products and develop new patents to create integrated IC products with higher efficiency, smaller size, more diversified, and fewer peripherals. These new products can then be used in applications with higher performance requirements while attaining competitive advantage over other businesses within the same industry.

(II) State of the industry

- 1. Current state and development of the industry
 - (1) Summary of the current state of semiconductor market and IC design industry

The semiconductor industry is a key sector for industrial equipment, computers, network communications, and consumer electronics, and is currently a basic industry that supports developments in other related fields. In response to active developments in computer, communication and consumer (3C) products as well as demands for smart, low-power industrial solutions, shorter product life cycles, and faster performances, the Company has diversified its operations and increased product development to expand the product portfolio. Release of new products, replacement of older models, and market growth will increase the requirements for the semiconductor industry and contribute to the growth of the market.

The semiconductor supply chain in Taiwan is maturing rapidly with specialization in up, mid and downstream operations of the industry that provide an excellent environment for developing the IC design sector and allow IC design houses to focus on design of IC fabrication to be subcontracted to wafer foundries to create IC wafers. After front-end testing, the tested wafers can be transferred to a packaging company for singulation and packaging. The packaged IC then undergoes back-end testing at a professional testing plant to complete the final product.

IC components can be divided into two major categories: digital logic IC and analog IC. A digital IC uses a non-continuous method for signal transmission (0 and 1) and is often used for processing digital information such as computation, control, and storage. Digital IC has advantages in dimension, speed, and power consumption (and thus is process-driven). An analog IC, on the other hand, is often in charge of processing continuous analog signals collected from the natural environment, including light, heat, electricity, speed, and pressure. It serves as a bridge between various sets of physical information and a digital electronic system, and requires collaboration in process, circuit design, and physical specifications of the semiconductor component. Equilibrium must be attained between chip performance and cost, and the resulting balance will determine the final quality that can be achieved by the digital product. Therefore, component characteristics will be considered more important for analog IC (and thus is design-driven). Key properties include reliability, stability, power consumption, power conversion performance, and voltage, and current control abilities.

(2) Power-management IC

Due to growing concern for environmental protection and energy saving, interest has spurred in energy-saving technologies currently making it a major area of development for the Company. Analog IC is indispensable and has a critical role in power-management ICs (PMIC) used during system operations to control current and voltage supply to ensure that

both are within ideal ranges. Power-supply device quality will directly affect the service life of an electronic product. Recent development in power-supply devices has focused on smaller size, power efficiency, and durability. To ensure that a product is capable of meeting these objectives, the key would be to provide highly efficient (high performance) power-supply devices with stable and high voltages, and low noise interference. Any IC that includes these control functions is called a power control/management analog IC. The market maintains steady growth every year, consumer electrics, 5G internet and communication, mobile communication field, cloud serer, industrial application are currently the major markets. In the future, we will focus on the development of artificial intelligence, electric cars and internet of vehicles.

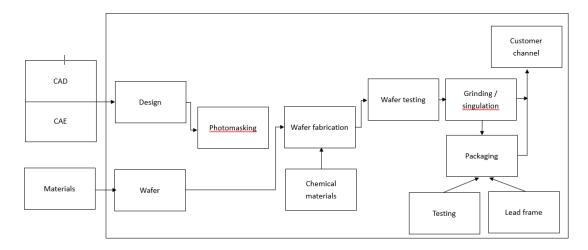
The power-management unit (PMU) is a highly integrated power-management solution designed for portable and mobile applications. Multiple power-management devices that are traditionally separate from each other can be integrated within a single package to enhance power-conversion performance, reduce power consumption, and the number of components in a single product to adapt to smaller board spaces. PMU integrates as many power channels as possible within a limited volume. Based on the requirements of each subunit, it provides highly efficient power supply, clean power with low noise, or power-on sequence control required for the system, making it the preferred choice for system power supply.

Over the past 10 years, smart handheld devices have developed rapidly in the market. Overall, the end market will continue to grow rapidly. The market demand of PMU has a chance to achieve a high developing trend than what the market previously expected.

Development trends in smart terminals and products include larger screens, thinner sizes and light weights, as well as smaller battery sizes. There is also a demand for longer battery life while maintaining current battery capacities. To meet these demands, smart power management will become indispensable in addition to improvements to IC power consumption. The PMU market is therefore expected to have excellent developments in the future.

2. Correlation with up, mid, and downstream industries

The Company is a fabless IC design house and is positioned at the very upstream section of the IC industry as well as the industrial value chain. To obtain the final product, additional IC production processes such as masking, fabrication, packaging, and testing as well as final



product assembly are necessary. Major overseas companies are often integrated device manufacturers (IDM) that integrate up and downstream processes of design, fabrication, packaging, testing, and assembly of product systems. The Company has a size comparable to the average IC design house in Taiwan, where the industrial supply chain is segmented into up and downstream processes, with individual companies specializing in each of the processes to derive benefit from the division of labor. The tested final product is then sold to a product system assembly company to create the desired product system. Unlike other IC design houses that are completely reliant on the technologies of the wafer foundry or packaging company and therefore limited to the production techniques of other companies, the Company has developed its own semiconductor fabrication, packaging, and independent testing technologies that are then outsourced to other companies. The Company therefore has a virtual IDM business model. Its proprietary processes offer both long-term technical and cost advantages, and help delay infringement by competitors to protect the profitability of its new products.

3. Trends in the development of various products

Power management IC (PMIC) is the most fundamental and critical analog IC product. Power management has always been one of the most popular markets in the semiconductor industry. A PMIC is considered a key component for every electronic product and relates to the technical field of high power analog circuits. PMIC is primarily used to provide an electronic product with stable and suitable voltage and current and directly affects the usage life of the electronic product. The continuous increase in the function of consumer electronic products, as well as the demand for automatic automobile and industrial automation, resulted in the gradual development of lower power consumption, lightweight, smaller sizes, integration of multiple functions, and a higher requirement for product lifecycle and reliability of terminal devices. To meet these demands, key issues that must be addressed by a PMIC include the capability for improving power-system efficiency, power-saving function, and reduction in IC component packaging size to minimize the area occupied on the printed circuit board (PCB). As CPU performance continues to improve, power stability and voltage precision become increasingly important. Additionally, higher levels of integration not only reduce the number of components, but also provide other benefits that include reduced system-level power consumption, improved system reliability and quality, enhanced production yield, and lower production cycle time that translates into reduced cost.

Due to growing concerns for environmental protection and energy conservation issues, energy-saving technologies have currently become an important area of development. PMIC therefore plays a critical and indispensable role in this field. In addition to demand for low power consumption and ultra-low passive power consumption, energy-efficient and lead-free packaging processes became key requirements for environmental protection, low energy, and other green concepts. PMIC manufacturers must therefore consider restrictions imposed by statutory regulations for environmental protection. Compliance with environmental protection laws and green energy requirements will therefore be a major direction of development in PMIC designs.

4. Competition

The Company focuses on PMIC design and development. The following is an analysis of competing product series offered by PMIC design companies in other countries and Taiwan that are similar to those offered by it:

Competitors	Major competitors				
Product project	Overseas	Taiwan			
PMIC	TI、Maxim、ON semi、ADI	Global Mixed-mode Technology Inc., and Leadtrend Technology			

In comparison with fellow competitors in the same industry from Taiwan tend to offer analog products to computer markets dominated by European and American suppliers, Silgery has been offering proprietary products featuring high efficiency, high levels of integration, and small sizes designed for emerging consumer products and industrial products instead since established. Examples include low-energy consumption set-top boxes and notebook computers that require long battery life and smaller, thinner dimensions, as well as LED lighting markets that demand high performance and long service life. After gaining the customer's confidence in product quality and service for these 10 years since established, the Company then expanded research and development efforts to its products and technical fields. Clear product positioning policy and its rapid and effective decision-making processes allow the Company to increase its product portfolio. No competitor from Taiwan in the same field of analog IC is able to match the scope of the product portfolio offered by the Company. In terms of product performance, most analog IC design houses are subject to process and technical restrictions as they outsource wafer fabrication and IC packaging to other companies. As a result, such companies offer product features with low levels of differentiation. Silergy has its own wafer process, packaging process, as well as testing and development technologies. The patents that we currently own involve processes, electronic components, packaging, control strategies, current configuration, system framework, etc., and have successfully moved into mass production. Exclusive patents and technologies owned by the Company relate to a. the ability to reduce the IC chip area and the number of external components, and helping to improve the precision for voltage/current control and enhance the reliability and stability of circuit performance; b. reduce the switching resistance to help lower power loss, alleviate heat dissipating requirement, improve conversion ratio, and extend battery life; c. increase switching frequency to help reduce the circuit volume and mass, and accelerate response speed, allowing a product to achieve lower circuit costs, faster design processes, and enhanced performance; d. a diversified product line that provides comprehensive solutions. Products of the Company are therefore more competitive.

The main business team of Silgery comes from the Silicon Valley in the United States, and has many years of experience working with global leaders in the same field, providing a strong foundation in technical innovation. Silergy has established business centers in China, Korea, and Taiwan, and therefore enjoys cultural and ethnic advantage when pursuing business expansion in the Asia-Pacific region, and is also able to offer local technical support and product development projects. As Silergy expands, new business units will be established in the US, Europe, Japan, and India. The Company has adopted a fabless IC design house business model. As it has developed a large number of key technologies independently, it is able to shorten new product development cycle times. Continuous production process improvements also effectively reduced costs enabling it to earn higher profit margins.

(III) Technologies and recent R&D efforts

1. R&D investments made in the most recent fiscal year up to the publication of this report

Unit: NT\$ thousand; %

Year Item	2017	2018	2019	2020	2021
R&D expenses	1,167,951	1,398,259	1,609,810	2,161,121	3,202,832
Consolidated net revenue	8,599,237	9,414,159	10,777,781	13,876,445	21,506,066
As a proportion of consolidated net revenue	13.58	14.85	14.94	15.57	14.89

2. Successfully developed technologies or products

Year	R&D results	Description
	1. First in the industry to realize 6V/2A high-performance and high-power-density synchronous step-down modulator in an SOT23 package.	The product is provided with an SOT23 package, making it the smallest 2A DC/DC product in the industry. It is often used in settop boxes, notebook computers, LCD television, switchboards, and other electronic products.
2009	2. First in the industry to realize 6V/3.5A high-performance high-power-density synchronous step-down modulator in a DFN 3x3 package	The product is provided with a DFN 3x3 package, making it the smallest 3.5A DC/DC product in the industry. It is used in notebook computers, switchboards, smart TV, and other electronic products.
	1. First in the industry to realize 16V/2A high-performance high-power-density synchronous step-down modulator in an SSOT23 package.	The product is a 16V/2A high-performance high-power-density synchronous step-down conversion in an ultra-small SSOT23 package, and is used in set-top boxes, notebook computers, LCD television, switchboards, and other electronic products.
	Smallest dual-channel 6A smart current-limit switch package (DFN 2x2) in the industry	The product is the smallest dual-channel 6A smart current-limit switch (DFN 2x2) in the industry, and is used in servers, notebook computers, and other electronic products.
2010	3. First in the industry to realize 30V/1.2A high-performance high-power-density synchronous step-down modulator in an SOT23 package.	The product achieves 30V/1.2A high-performance high-power-density synchronous step-down conversion in an ultra-small SOT23 package, and can be used in set-top boxes, switchboards, mobile televisions, and other electronic products.
	4. Smallest 6V/6A high-performance high-power-density synchronous step-down modulator package (DFN 3x3) in the industry.	The product is the smallest 6V/6A high-performance high-power-density synchronous step-down modulator package (DFN 3X3) and is used in smart LCD TV, notebook computers, and other electronic products.
	5. First in the industry to realize a 30V/2A buck-boost MR16-LED driver in an SOT23 package	The product is the first 30V/2A buck-boost MR16-LED driver in an SOT23 package, and is used for display-case LED lighting and in other similar settings.
	1. First in the industry to provide a high performance isolated single-stage PFC primary quasi-resonant control LED driver.	The product is the first high-performance isolated single-stage PFC primary quasi-resonant control LED driver released in the industry, and is used in various types of LED lighting like LED light bulbs and T-type lighting.
2011	First in the industry to provide a non-isolated PFC quasi-resonant control buck-boost LED driver Smallest 6V/6A high-performance	The product is a high-performance non-isolated PFC quasi- resonant buck-boost LED controller and can be used in various types of LED lighting like LED light bulbs and T-type lighting. The product is the smallest 6V/6A high-performance high-power-
	high-power density synchronous step-down modulator package (DFN 2x2) in the industry	density synchronous step-down modulator package (DFN 2X2) and is used in high-definition set-top boxes, LCD TV, notebook computers, switchboards, and other electronic products.
	4. High-performance non-isolated PFC quasi-resonant control step-down LED driver	The product is a high-product non-isolated PFC quasi-resonant step-down LED driver and is used in various types of LED lighting like LED light bulbs and T-type lighting.

Year	R&D results	Description
	5. First in the industry to realize 18V/2A synchronous step-down modulator in an SOT23-6 package	The product is an 18V/2A high-performance high-power-density synchronous step-down modulator in an ultra-small package (SOT23-6), and is used in LCD TV, switchboards, and other electronic products.
	6. First in the industry to realize 30V/6A synchronous step-down modulator in a DFN 4x3 package	The product is a 30V/6A high-performance high-power-density synchronous step-down modulator in an ultra-small package (DFN 4x3), and is used in LCD TV, smart displays, and other electronic products.
	an SOT23 package	The product is the first single-stage isolated PFC primary quasi- resonant LED driver realized in the ultra-small SOT23 package released in the industry, and is used in various types of LED lighting like light bulbs and T-shaped lighting.
	1. First in the industry to realize a non- isolated PFC quasi-resonant control step-down LED driver in an SOT23 package	The product is the first high-performance non-isolated PFC quasi- resonant step-down LED controller realized in the ultra-small SOT23 package and is used in various types of LED lighting like LED light bulbs and T-type lighting.
	2. Ultra-high-performance synchronous step-up modulator in an SC70 package	The product is an ultra-high-performance high-power-density synchronous step-up modulator realized in an SC70 package and can be used in a battery power supply system for applications like portable healthcare systems.
	3. Smallest 6V/3A synchronous step- down modulator package (DFN 2x2) in the industry	The product is the smallest 6V/3A high-performance high-power-density synchronous step-down modulator package (DFN 2X2) that can be used in notebook computers, switchboards, and other electronic products.
2012	4. First in the industry to realize a non- isolated PFC quasi-resonant control buck-boost LED driver in an SOT23 package	The product is the first high-performance non-isolated PFC quasi- resonant buck-boost LED controller realized in the ultra-small SOT23 package that can be used in various types of LED lighting, including LED light bulbs and T-type lighting.
	5. First in the industry to provide a high-performance primary quasi-resonant operation flyback constant voltage output controller	The product is the first high-performance primary control quasi- resonant operation flyback constant voltage output controller released in the industry, and can be used in an AC/DC adapter power source, battery charger power source, and other products.
	6. High-performance smart synchronous rectification driver	The product is a high-performance smart synchronous rectification driver that can be used in AC/DC adapter power source, etc.
	7. Smallest 5-channel 12C control synchronous step-down modulator module package in the industry	The product is the smallest 5-channel 12C control high- performance high-power-density power management IC (PMIC) in QFN 4x4 package, and can be used in a solid-state drive and other electronic products.
	Smallest high- performance 6A input/6V output synchronous step-up IC package (DFN 2x2) in the industry	The product is provided in the DFN 2x2 package, the smallest package in the industry, and offers an efficiency of at least 95%. It can be used in large-capacity mobile power supply, tablet computers, etc.
2013	2. First synchronous step-up smart-charging IC in the industry	The product is the first synchronous step-up charging IC released in the industry, offering a maximum output current of 6A. It can be used to charge a 2-cell Li-ion battery and has an area that can be packaged within DFN 3x3. Can be used for high-end DSC and mobile power supply.
	3. First in the industry to realize a high- voltage MOS LED driver IC in an SOT23 package	The product is the smallest built-in high-voltage MOS LED driver IC in the industry, and can be used in low-power LED light bulbs.
	1. Industry's first silicon-controlled light-modulating MR16 driver IC in the industry	The product is the first compatible silicon-controlled light-modulating MR16 LED driver IC (in QFN 4x4 package) released in the industry.
2014	Released industry's first 30V, 15A synchronous step-up IC in DFN 4x4 package	The product is the first completely integrated large current synchronous step-up IC in the industry, and allows a maximum input current of 15A and a maximum output voltage of 30V. It can be used in high-capacity mobile power supplies and high-end portable consumer electronic products.

Year	R&D results	Description
	Released industry's first motor driver IC in an SOT23 package	The product is the smallest motor driver IC in the industry, and can be used to drive small motors in Internet of Things (IoT) applications.
2015	2. Released industry's first-high performance MOS built-in 6.78 MHz wireless charging emitter IC in the industry.	The product is the first high-performance MOS built-in 6.78 MHz wireless charging emitter IC of the industry.
2016	Released industry's smallest SOT23 package embedded with 500V MOS, equipped with PFC dimmable LED driver IC. Released industry's first dual-output DCDC IC in SOT23 package.	The product is the smallest Triac light-modulating LED driver IC in the industry, and is provided with high performance and high PF. Applicable for various LED light bulbs compatible with a Triac light modulator. The product is the smallest dual-channel DC/DC IC package in the industry, and can be used in electronic products requiring a small size, such as SSD and USB Dongles.
	Released industry's first non- inductive, high-efficiency Triac dimmable driver IC.	This product is the first non-inductive high-efficiency Triac dimmable driver chip in the industry. It is applied to LED lighting products.
	2. Released industry's smallest 28V/10A four-switch fully integrated buck converter IC in QFN4x4 package.	Industry's smallest 28V/10A four-switch fully integrated buck converter chip in an QFN4x4 package in the industry. It is applied to high end USB PD products.
2017	3. Industry's smallest 3.2x3.2 high-efficiency SSD PMIC.	This product is the smallest packaged and high efficiency product and mainly applied to SSD in the industry.
	4. Industry's smallest QFN4x4 20W power bank PMIC.	This product is the smallest 20W fully integrated PMIC in the industry. It is used in power bank for cellphone and has chips with fast charging.
	5. Industry's smallest 5A switch IC with reverse insertion, over-voltage and over-current protection in QFN2x2 package.	The product is industry's smallest switch protection component, which can prevent reverse insertion and equipped with overvoltage and over-current protection. The product can be used in a wide range of applications such as computers, SSD, etc.
	Released industry's smallest single IC, single-inductor, 5-output smart dimmable LED driver IC in QFN5X5 package.	Released industry's smallest single IC, single-inductor, 5-output smart dimmable LED driver IC in QFN5X5 package.
2018	Industry's first non-inductive, non- MLCC, high-efficiency Triac dimmable driver IC.	Industry's first non-inductive, non-MLCC, high-efficiency Triac dimmable driver IC.
	3. IOT buck DCDC IC with ultra-low static power dissipation, 0.5A current in DFN2x2 package.	IOT buck DCDC IC with ultra-low static power dissipation, 0.5A current in DFN2x2 package.
	4. Industry's first single IC 60W PD buck-boost DCDC IC in QFN5X5 package	Industry's first single IC 60W PD buck-boost DCDC IC in QFN5X5 package.
	Industry first high efficiency 30W isolated charge pump fast charger IC.	The world's first 30W isolated charge pump IC uses Silergy's isolated charge pump circuit and Gen3 technology platform, providing smartphones with reliable, highly efficient, and fast charging.
2019	2. Industry leading miniLED driver IC for high quality display applications.	Industry-leading Mini-LED driver IC uses Silergy's proprietary Gen3 technology platform to integrate 8x72 mini-LED driver circuit, obtaining high precision driving current and providing high-quality visual displays for notebook, tablet PC, and VR applications.

Year	R&D results	Description
	1.Industry leading power management IC for high performance UHD TV panel with the highest integration of functionalities	The signal chain products developed by Silergy, which have high requirements for precision and reliability, are targeted for highend applications. The first IC is also used for high precision current detection.
2020	2.Industry's smallest 100W USB PD power switch IC in tiny QFN3x4 package	Industry's buck control IC in the smallest package that supports USB PD 100W output, which provides the best solution for smaller end products.
	3.Industry leading high sensitivity ambient light sensor IC with light spectrum similar to human eyes.	In the field of medical application, in addition to power supply products, the Company also provides light-sensing components to provide comprehensive solutions in heart rate and blood oxygen detection.
2021	1. First QR Flyback controller	As the market for smartphone fast charging is becoming more and more robust, Silergy's high power fast charging synchronous rectification solution is the first to break through the 200W charging power level, which makes it stand ahead of the current charger industry.
	2. AFE for 9-18 series cell Battery	The battery protection chip is the core power management solution for the energy storage market. Silergy's BMS solution provides the best monitoring and protection function for new energy sources with the largest number of strings.

(IV) Long and short-term business development plans

- 1. Short-term development strategy and plan
 - (1) R&D strategies and plans
 - A. Improve voltage and current capacities and continue to revise design processes; monitor market trends and customer requirements to further expand market share of product applications.
 - B. Leverage power management related technologies and knowledge acquired and continue to develop PMIC related products; upgrade products to improve market position.
 - C. Continue to nurture new technology talents, increase the application ratio of products not related to power, and provide customers with comprehensive solutions.
 - D. Continue to improve product stability, reliability, and lifecycle, increase the proportion of R&D in products required in high-end applications, such as automotive electronics, industrial applications, 5G communications, and server products.

(2) Marketing strategies

- A. Continue to expand markets in China, Taiwan, and Korea, and continue to develop markets in Japan, India, Europe, and the US.
- B. Combine R&D technologies of the Company and customer requirements to provide comprehensive technical support; make use of distributor marketing network to improve the market share of the products.

(3) Production strategies

- A. Leverage the unique specializations of the semiconductor sector in China and Taiwan and provide flexible and customizable processes to meet special customer requirements and improve customer satisfaction.
- B. Continue to pursue healthy relationship with wafer fabs and packaging and testing companies to maintain proper understanding of outsourcing arrangements, ensure access to production capacities, and monitor product delivery to meet customer requirements and offer related services.

(4) Operations and financial strategies

- A. Enhance employee training, inspire competence and potential, and improve management performance.
- B. Prioritize employee welfare policy, and implement bonus sharing and performance bonus schemes to raise employee morale and strengthen corporate identity.

2. Long-term development strategy and plan

(1) R&D strategies and plans

- A. Include market applications and requirements to provide a comprehensive product portfolio; use IC design experience, integration technologies and capabilities to expand the scope and depth of various product series; develop other high-end products to diversify products and satisfy the customer's need for total solutions.
- B. Continue to develop key technologies and patents, and develop next generation products that correspond to industrial trends and developments to secure leading position for the products.
- C. Actively develop other analog products and production technologies to provide customers with more one-stop services.

(2) Marketing strategies

- A. Actively engage in new product platform R&D, expand overseas locations, and improve local services. Seek strategic partnership and opportunities with system companies to expand into different fields to improve sales.
- B. Pursue continuous product upgrades to elevate the products as leading solutions in the PMIC market and build a brand image of a global technology leader.

(3) Production strategies

- A. Form long-term partnerships with upstream wafer fabs and packaging and testing companies to acquire strategic partners, jointly develop production processes with specialized functions, reduce production costs, and develop quality, multifunctional, and competitive products.
- B. Continue to enhance planning and control over production sites, production capacities, and quality with key customers to improve customer services.

(4) Operations and financial strategies

- A. Promote globalization concepts and build global business management competencies; actively train and develop global business professionals to become a multi-national corporation.
- B. Strengthen risk control and management, and enforce a stable, highly effective, and flexible business policy.

II. Market, production, and sales

(I) Market analysis

1. Areas of sales (provision) of primary products (services)

Unit: NT\$ thousand; %

Year	2017		2018		2019		2020		2021	
Area of sales	Amount	%	Amount	%	Amount	%	Amount	%	Amount	%
Domestic sales	-	-	-	-	-	-	-	-	-	-
Export (Asia)	8,599,237	100	9,414,159	100	10,777,781	100	13,876,445	100	21,506,066	100
Total	8,599,237	100	9,414,159	100	10,777,781	100	13,876,445	100	21,506,066	100

2. Market share

The Company is primarily focused on the design, R&D, testing, and sales of analog IC for various types of electronic products. It is also one of the few IC design houses in the world that is able to provide high-voltage, large-current analog IC in small packaging, and other relevant applications. Its products find application in power-supply products for consumer electronics, information, communication, automobile electrics, medical, server, and industrial applications for devices that include: tablet computers, LED TV, LED lighting, set-top boxes, notebook computers, solid-state drives, smartphones, smart TV, smart speakers, video surveillance systems, smart meters, and other analog products for various fields. It has R&D teams for IC design technology and systems technology as well as design capabilities for wafer fabrication and packaging technology that are well ahead of competitors in the same industry. It is able to customize customer specifications to resolve compatibility issues, providing products that offer three advantages - low power consumption, excellent heat dissipation, and small size.

3. State and growth of market supply and demand

(1) LED lighting

LED products have advantages that include reduced power consumption, lower heat dissipation, small size, long service life, and fast reaction rate. When compared to traditional lighting, LED lighting products provide significant advantages in terms of efficiency and generate significant energy saving benefits.

As traditional lighting companies accelerate their expansion into the LED lighting segment, leading multinational companies are able to secure cost and product advantages via OEM and ODM while leveraging their own advantages in channels and branding. The market structure of LED light bulbs/light tubes is likely to assume a centralized position in the future. Since the Company has acquired the LED lighting business of NXP in 2016, it was able to improve LED lighting technologies, provide a more comprehensive LED product range, and accelerate integration of LED lighting technologies, its customers, and the relevant sales channels.

(2) SSD

Traditional hard-disk drives (HDD) have a long history of development. In terms of storage space, transmission speed, and cost considerations, most corporations often prioritize HDD as their option for information storage. The working principle of traditional HDD is to induce magnetic changes to a disc platter electro-magnetically to store information digitally on the latter. However, traditional HDD are mechanical structures and its operations are often subject to metal fatigue, collision, wear, and other similar issues, and are thus more prone to damage and are difficult to repair.

HDD also tends to be larger and heavier as well. Solid-state drives (SSD), on the other hand, are able to address most of the issues faced by HDD. The structure of an SSD is similar to that of memory cards and flash drives, and is internally provided with NAND Flash and control chips for operations. The simple structure and absence of mechanical components or operating principles meant SSD often achieves better speed and power consumption compared to a traditional HDD. Storage devices developed using NAND Flash components tend to be thinner, smaller, vibration resistant, and easy to carry about, and are thus able to replace HDD as the latter is difficult to miniaturize. As prices of primary components fall, and as the number of companies investing in the R&D of SSD main controller IC continues to grow, SSD controller performance is expected to increase, thereby helping to improve SSD's market penetration.

The global NAND Flash market benefits from the increasing number of product applications and demands for higher storage volumes. This allows the NAND Flash market to attain better growth compared to the entire memory market. Since its use in DSC, smartphones, and tablets, the market for SSD in notebooks (NB) has increased providing great potential for the global NAND Flash market. Storage devices that use NAND Flash components are able to satisfy 3C product requirements that include small size, vibration resistance, and portability. Production processes are becoming increasingly streamlined, helping to reduce NAND Flash costs, allowing such devices to enter the PC SSD market that offers great potential as well as high levels of price sensitivity. The biggest beneficiaries of this trend are global firms capable of controlling the sources of NAND Flash, the critical component of SSD.

In addition to increased demand for SSD from Ultrabooks, the demand from cloud computing is also increasing significantly, especially since it offers faster speeds and lower power consumption compared to traditional HDD.

(3) Tablet computers

Tablet computers feature touch control, rapid power-on, and extended usage times, and offer other advantages by providing a reading mode that is similar to traditional reading. Since it was released, tablet computers proved to be extremely popular amongst consumers. More and more consumers are thus expected to use tablet computers to meet their gaming, internet browsing, and social networking needs.

(4) Smart TV

Smart TV integrates computer functions into a TV set, allowing it to connect to the Internet and combine a family TV set with the worldwide web. A user can easily acquire Internet content from the TV or browse for Internet entertainment channels or a wide variety of Internet media resources. Upon release, smart TVs have proved to be extremely popular amongst consumers. Next generation tablet computers use higher resolution TFT screens, more powerful CPUs, and additional communication functions, all of which have increased the demand for large current and multifunctional power-source ICs.

(5) Smart meters

The Company has acquired the smart watch and power efficiency and monitoring business unit of Maxim in 2016. The product portfolio offered mainly involves power performance and management applications for smart meters and Internet of Things (IoT). Smart meters play a key role in smart power grids and provide important

functions in energy conservation. Such devices are widely used in North America and China, and substantial opportunities for growth are offered in Europe, India, and South American markets. Power performance monitoring IC also offers a great potential for development in performance management in a future IoT network. This acquisition of smart meters and power-monitoring ICs from Maxim included 70 patents and licenses of pioneering technologies in the industry and all of the technologies and licenses related to smart meters. The large number of customers from North America, Europe, and Asia will provide opportunities for growth of business revenue, enhance scale of corporate operations, and improve technological performance and product revenue for F-Silergy. These developments will help diversify the product catalog, sources of revenue, market spread, and customer base for the Company.

The Company will integrate the leading technologies of the product portfolio, products, and customer relationships with advantages it has in the field of PMIC market as well as provide highly effective solutions in the smart meters and power monitoring IC market. These efforts will continue to provide excellent solutions for the smart meter products market, pursue various types of market developments in various regions, and enhance the overall efficiency of the power-management supply chain in the regional market.

4. Competitive niche

(1) Strong R&D team and excellent R&D and creative capacities

Analog IC receives and sends continuous wave forms and thus is prone to noise interference. Continuous wave signals can be easily distorted by noise introduced by the external or internal circuits, negatively affecting the integrity of the output signal. Designs and technologies that preserve signal integrity must utilize circuit design techniques, special processing steps, and have full understanding and leveraging of the nature of transistors. However, to cultivate an analog IC design engineer, it requires technological experience accumulated over time, which could take more than 10 years. The level of professionalism is extremely high.

The core team of the Company comes from the Silicon Valley in U.S., and members have up to 15 years of work experience with leading multinational companies in the industry. Since the establishment of the Company in February 2008, the key technologies used in our products are developed by our research and development team. To date, we have acquired 1,227 patents and 357 are currently under review. Our design capabilities have gained recognition in the industry, and we also research and develop new technologies, integrate various product functionalities, and optimize our products, so as to gain competitive advantages in the market.

(2) Integrated IC design capabilities

The Company is a professional IC design house and thus must own key technologies to achieve product ownership and secure market competitive advantages. It has developed its own technologies in semiconductor fabrication and components, package designs and manufacturing, and independent testing, which can then be transferred to a partner for production. Standard IC design houses, on the other hand, are completely reliant on the technologies of wafer fabs and packaging companies and are therefore subject to technical restrictions in production. The Company is therefore able to develop ICs capable of dealing with higher voltages and currents compared to

its competitors while reducing IC package size and preventing duplication of its products.

Products of the Company feature high technical barriers, high added-value, high levels of integration, high efficiency, small size, ease of use, and energy conservation. When compared to solutions offered by leading global firms, the products offer equal performance and technologies and can help reduce a user's overall cost, making it difficult to other competitors in the Greater China Region to surpass the Company. Due to these advantages, the Company was able to rapidly expand its market share, secure contracts with leading companies within a few years after its founding, provide substantial support to Silergy business expansion, and provide substantial competitive advantages and secure market position in the industry.

(3) Sufficient product catalog range and depth

The Company has R&D teams in IC design and systems technology, wafer fabrication and packaging technology design capabilities that are way ahead of competitors in the same industry, and is thus able to modify customer specifications to resolve compatibility issues, providing products that offer three advantages: low power consumption, excellent heat dissipation, and small size. It is able to provide different IC chips that match the power framework of various terminal products, including battery charging management IC, DC/DC-converter IC, overcurrent protection IC, LED backlight driver IC, and power management unit (PMU) for tablet computers; LED-lighting driver IC for LED lighting; and AC/DC-converter IC, DC/DC-converter IC, and overcurrent protection IC for set-top boxes. The Company also offers AC/DCconverter IC for cellphone chargers. Its products feature reliable quality and excellent performance. It also provides a comprehensive product catalog and a niche advantage of providing a customer with total solutions, allowing it to successfully enter the market for tablet computers, LED lighting, solid-state drive (SSD), LED TV, notebook computers, security and surveillance equipment, smart phones, and smart meters for the supply chain of branded companies or ODM/OEM subcontractors, laying a foundation for a broad market.

(4) Customer-oriented market strategy and building of healthy partnerships with the customer

Most electronic companies are clustered in areas around Taipei (Taiwan), Seoul (Korea), the Pearl River Delta and Yangtze River Delta. The Company has deployed field application engineer (FAE) teams at these locations and in areas where other key customers operate to provide comprehensive product development services. The Company also owns proprietary production process and system architecture IC design capabilities facilitating ease of use, reducing design cycle time for the user, lowering developmental costs, and providing prompt service and support. The Company is also capable of meeting customer requirements in product quality, delivery (with effective inventory and sales management), yield, and post-sales service. It also independently provides validation services for specific customers regarding laboratory instruments and equipment used by it to improve the timeliness of validation processes. It is thus capable of maintaining beneficial partnerships with its customers to benefit future business developments pursued by it.

5. Positive and negative factors affecting long-term development

(1) Positive factors

China is the world's largest market for semiconductors, and the market for this region exhibits a growth rate higher than that of the global average. Most semiconductors in China are imported. Given the drive for local production, local IC design houses in China have plenty of room for development. Silergy is one of the largest suppliers of analog ICs in China. As the leading of analog IC in China, Silergy has been establishing sales and R&D center in major cities each year through long term work. Silergy has also been expanding to overseas. Silergy has years of foundation in Taiwan and Korea and has been expanding its operating locations in U.S., India, and Japan. Therefore, the Company's growth in China, Asia and international markets can be expected. After years of technical innovation, Silergy has released a number of product series that feature pioneering technologies in the industry, and has established a positive brand image within the industry, specifically in the fields of LED lighting, solid-state drives (SSD), laptop, and other emerging applications.

(2) Negative factors and response measures

A. Lack of professionals in analog IC design and sensitivity to HR changes

Analog IC designers need thorough knowledge in physics, and skills in production processes, and circuit design of semiconductor components. This field therefore poses a significant technical barrier of entry. Despite rapid improvements in computer-aided design and electronic design automation (EDA) that allow digital IC circuits to be simulated and designed using software programs, EDA is only of limited use in analog IC designing. Analog IC design therefore requires additional experience and designers must undergo longer periods of training compared to those involved in digital IC technologies. Currently, digital IC design industries provide substantially better resources and remuneration, and thus many skilled professionals are more likely to seek employment in it. The number of analog IC design professionals trained at various colleges, universities, and research institutions is limited. When coupled with increasingly rapid changes in market products, professional training is unable to keep pace with the demands of the industry.

Response measures:

In addition to providing an excellent work environment and channels of promotion, the Company also offers comprehensive training for a diverse selection of R&D professionals. It has continued to provide for employee welfare, share profits, and stock subscription schemes to attract first-rate designers. It also endeavors to build on employer—employee relationships and establish excellent communication channels to strengthen the identity and cohesion among employees and to reduce the turnover rate. The Company relies on its experienced leadership to create an effective training and management system, allowing inexperienced newly hired employees to quickly achieve personal growth and imbibe professionalism.

B. Over-reliance on wafer fabs and exclusion effects

The defining feature of IC design house is subcontracting of product fabrication and manufacturing to other companies. When the semiconductor industry does poorly, subcontracted fabs and manufacturers are often able to meet the needs of IC design houses, but it is not so when it is doing well, and they may not be able to cater to every demand. Securing enough production capacity of downstream subcontractors is therefore a key factor for achieving growth in corporate revenue and profitability for IC design houses.

Response measures:

Since its founding, the Company has established a close relationship with downstream subcontractors to secure production capacities and product delivery. The Company has yet to experience supply shortage or insufficient production capacity from a subcontractor. In addition to building long-term partnerships with various subcontractors, the Company also maintains constant and close monitoring of product fabrication and manufacturing status. As business scale expands and as the number of wafers per fabrication order increases, the Company is able to consolidate partnerships with subcontractors and overcome risk of production constraints. The Company also actively seeks partnerships with other subcontractors to meet expanded production needs and reduce the risk of over reliance on a few.

C. Infringement of intellectual property and potential legal litigations or indemnity risks

As the Company continues to grow, the number of competitors in the market will also increase, leading to an increased risk of infringement. Currently, patents and other intellectual property (IP) held by the Company are key factors to secure a leading position in the market. Any litigation will potentially have adverse effects on the reputation, sales, financial position, and business performance of the Company. Furthermore, the Company may have to spend extremely high amounts as litigation costs, or divert resources to respond to relevant litigations.

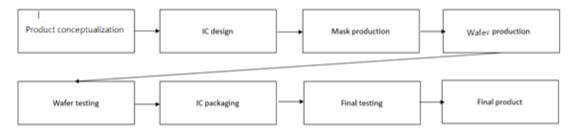
Response measures:

- * Continue to invest substantial resources in product R&D and brand positioning and construct a comprehensive IP protection network system, and improve user awareness of the brand reputation related to products, services, and IP of the Company.
- * Continue to comply with relevant statutory regulations such as copyright, patent, and copyright laws to reduce the possibility of relevant litigation or accusations.
- * Use technical licensing and other methods to legally utilize the IP of partnering firms.
- * Comply with the restrictions imposed by non-disclosure agreements.

- (III) Major uses and production process of the primary products
 - 1. Key applications of the primary products

Power management IC (PMIC) is the primary product offered by the Company. The main function and purpose of PMIC is to convert an electrical signal from an input power source to an electrical signal required by terminal equipment and supply the equipment with power. The Company seeks to provide products with higher performance and smaller volumes.

2. Production processes of the primary products



(IV) Supply of primary raw materials

Primary raw materials	Main suppliers	State of supply
Wafer	Companies R, S, and U	Excellent

(V) A list of any suppliers accounting for 10% or more of the company's total procurement in either of the two most recent fiscal years, the percentage of total procurement, and an explanation of the reason for change in these figures:

Unit: NT\$ thousand, %

		020		2021				
Item	Name	Amount	Proportion of total net procurement value for the entire year	Relationship with issuer	Name	Amount	Proportion of total net procurement value for the entire year	Relationship with issuer
1	Company R	2,997,690	70.89	None	Company R	3,850,168	60.71	None
2	Others	1,230,902	29.11	None	Company T	1,180,148	18.61	None
	-	-	-	-	Others	1,311,867	20.68	None
		4,228,592	100.00	None		6,342,182	100.00	None

Note: The Company has signed a non-disclosure agreement with the suppliers.

The Company directly procures wafers from a wafer fab. As wafer fabrication is a capital-intensive industry, there are only a limited number of companies offering relevant services. The Company therefore maintains a long-term partnership with its suppliers, and has not changed its primary suppliers.

(VII) A list of any customers accounting for 10% or more of the company's total sales in either of the two most recent fiscal years, the percentage of total sales, and an explanation of the reasons for changes in these figures:

Unit: NT\$ thousand; %

	2020				2021			
Item	Name	Amount	Proportion of total net sales value for the entire year		Name Amount		Proportion of total net sales value for the entire year	Relationship with issuer
1	Company J	1,906,993	13.75	None	Company J	2,403,903	11.19	None
2	Company R	1,402,482	10.11	None	Others	19,102,163	88.81	None
3	Others	10,566,970	76.14	None	-	-	-	-

Note 1: The Company has signed a non-disclosure agreement with the customers.

Note 2: Financial information is prepared in accordance with the International Financial Reporting Standards (IFRS).

To develop and support more customers, the Company has adopted a channel distributor sales model for its main business strategy. However, it may also adopt direct sales model according to the business needs of the customer. In the two most recent fiscal years, changes to the sales to the aforementioned customers are primarily due to the customer's business expansion capacities and changes to the sales of the customer's downstream clients.

(VIII) Production volume over the past two fiscal years

Unit: NT\$ thousand; thousand

Year		2020			2021	
Production volume						
Primary products	Production capacity	Production volume	Production value	Production capacity	Production volume	Production value
PMIC	-	5,434,201	7,381,730	_	6,827,452	10,123,607

Note: The Company is a professional IC design house. Wafer fabrication, packaging, and testing processes are outsourced to other companies. Production capacities will not be relevant for the Company.

(IX) Sales volume over the past two years

Unit: NT\$ thousand; thousand

Year	2020						2021	
Sales volume	Domestic	sales	Export		Domestic sales		Export	
Primary products	Volume	Value	Volume	Value	Volume	Value	Volume	Value
PMIC	-	1	5,350,301	13,876,445	-	-	6,855,326	21,506,066

Note: Export refers to sales to areas outside Taiwan.

Due to rising demands for PMIC, the Company has continued to release new products while providing customers with comprehensive product development services. The Company is also able to meet customer requirements in product quality, delivery (with effective inventory and sales management), yield, and post-sales services, achieving gradual growth for product sales volumes and production volumes.

III. Employees Information

Number, average tenure, average age, and the academic background of employees for the past two recent years up to the date of the publication of this report

Unit: Persons: %

				Omt. 1 crsons, 7
Year		2019	2021	2022 till March 31
	Management	6	6	6
Number of	General employees	275	305	316
employees	R&D personnel	743	911	915
	Total	1024	1222	1237
Average age		33.26	32.9	33.06
Averag	Average work tenure		4.04	4.19
	PhDs	3.20	2.93	2.90
Academic qualification	Master's	40.50	43.37	43.20
distribution Distribution	Bachelor's	47.83	45.01	44.98
	College and below (include)	8.47	8.69	8.92

IV. Disbursements for environmental protection

(I) Total losses (including damage awards) and losses (including fines) for environmental pollution during the most recent fiscal year up to the date of printing of the annual report, and an explanation of the measures (including corrective measures) and possible disbursements to be made in the future (including an estimate of losses, fines, and compensation resulting from any failure to adopt responsive measures, or if it is not possible to provide such an estimate, an explanation of the reason why it is not possible):

The Company is an IC design company and generates no specific pollution as wafer fabrication, packaging, and testing processes are subcontracted to other companies. The Company requires no facilities, equipment, or emission permits. In January, 2022, Silergy passed the environment system review of iso 14001: 2015.

V. Labor relations

(I) List various employee benefit plans, continuing education, training, retirement systems, and the state of implementation as well as various employee–employer agreements and measures for protecting employee rights and also the interests of the company:

1. Employee benefit plans

To fulfill the vision of the Company in achieving creative technologies, total quality control, customer-oriented services, and sharing of profits, it has extended customer-related concepts to its employees, treating them as internal customers of the Company. This principle is used to plan the following welfare measures. Details are provided in the following:

- (1) End-of-year bonus and employee profit-sharing schemes to share corporate profit.
- (2) Quarterly events for employee recreation and to enrich their lifestyle and to strengthen inter-personnel relationships.
- (3) Regular employee health examinations and provision of group insurance to the employees.
- (4) Organize end-of-year events for the employees (annual dinner) to express gratitude for their hard work.
- (5) Organize various cultural and athletic activities at the organization level to build a corporate culture.
- (6) Organize anniversary tours of the Company to enhance corporate image amongst the employees.
- (7) Employees who have reached five years of service are given an additional 15 days of special leaves.
- (8) For employees with newborns, female employees are entitled maternity leave while male employees are given paternity leave. Every employee is entitled to family leave based on the number of children.
- (9) Employees or their immediate family members who encounter major illness or injury, the Company will according to the actual circumstance, provide financial assistance or leave.
- (10) The Company will give gift vouchers to employees for festivals or public holidays.
- (11) The facilities of the Company's new building are complete, which comprises a staff canteen, fitness center, shower room, nursery room, refreshment, and lunch break bed for every employee, so as to create a better working environment.

2. Status of employee training and education

The Company has organized various training programs to enhance professional competence and work performance of its employees.

- (1) Internal training: The Company organizes courses enrolling both internal and external instructors. On-site training and demonstration may also be arranged by supervisors.
- (2) External training: External training may be provided according to departmental or individual requirements of the employees. After external training, similar training will be imparted, according to actual requirements, to other employees in the Company.
- (3) Encourage on-the-job training, and provide course fee subsidies based on the subject of study and degree of relevance to the job.

3. Retirement system and state of implementation

The Company has set up sales offices or subsidiaries in China, US, Taiwan, Korea, Japan, India, etc. In accordance with the Labor Pension Act and relevant regulations, Taiwan subsidiary contributes 6% to every employee's retirement account every month; the employee may also voluntarily set aside an additional amount of not more than 6% of their salary to their retirement account every month. The rest of the companies shall abide by their respective local labor laws.

4. Employee–employer agreements and measures taken to safeguard the employee interests

The Company lays great emphasis on employer-employee relationships. In addition to enhancing communication between supervisors and subordinates in various departments, the Company also often holds internal meetings to improve corporate image. No serious employee—employer dispute has arisen due to the harmonious relationship that exists in the Company.

(II) Any loss suffered due to employee—employer disputes, and estimated loss and response measures for current or future incidents that may occur in the most recent fiscal year up to the date of printing of the annual report; where an estimate could not be provided, explain the reasons why a reasonable estimate could not be made: The Company has no employee—employer dispute in the most recent fiscal year up to the date of printing of the annual report.

VI. Information security management:

- (I) Information security risk management framework, information security policies, specific management plans and resources devoted to information security management:
- 1. Information security management policy

Silergy establishes and implements an information security management policy to be followed by the company's employees in order to maintain the confidentiality, integrity and availability of Silergy. The Information Security Department is the highest authority for information security, responsible for the planning and implementation of the information security system, and ensuring the effectiveness of information security incident disposal.

- 2. Information security management measures:
 - (1) Management on privileged accounts
 - (2) Detection of malicious software
 - (3) Intrusion detection system for critical information systems and network exits
 - (4) Arrangement of education training to enhance information security technology capabilities
 - (5) Implementation of disaster recovery drills
 - (6) We commission a professional vendor to conduct information security audits and health checks to ensure that our information systems and network environment comply with security implementation standards, and strictly enforce information security policies and customer privacy protection measures to protect our business secrets and customer information from leaking.

In response to unexpected information security attacks, Silergy will immediately convene technical exchange and response meetings to analyze and review relevant response and defense measures and build a complete protection network with synchronized information. Silergy has planned to introduce ISO 27001 management system in 2022 to further deepen the management strength and continue to protect the internal information security of the enterprise through information system vulnerability scanning and penetration testing exercises.

(II) Losses suffered as a result of significant information security incidents, their possible impact and countermeasures taken for the most recent year and up to the date of publication of the annual report. If the loss cannot be estimated reasonably, please explain the facts of incapability to estimate: There were no complaints about customer privacy or loss of customer information related to information security in 2021.

VII. Important contracts:

The Company enters into long-term raw material supply contracts with several suppliers and pays related performance bonds, and the contracts also provide for minimum annual purchase amounts.

Chapter VI Financial summary

I. Condensed balance sheet and statement of comprehensive income over the past five fiscal years

(I) Condensed balance sheet and statement of comprehensive income over the past five fiscal years

Condensed balance sheet

Unit: NT\$ thousand

					OIII	t: N1\$ tnousand
Item	Year	2017	2018	2019	2020	2021
Current as	ssets	6,505,061	7,101,603	9,606,901	13,035,606	18,066,449
Property, equipmen	plant, and t (PP&E)	698,094	1,176,605	1,122,619	1,190,616	1,471,287
Intangible		3,699,367	3,588,913	3,160,926	2,657,559	2,107,615
Other ass	ets	1,188,936	2,010,324	2,781,362	2,983,505	4,997,790
Total asse		12,091,458	13,877,445	16,671,808	19,867,286	26,643,141
Current	Before allotment	800,645	900,862	1,333,775	1,421,566	2,342,784
liability	After allotment	1,327,041	1,487,530	2,019,876	2,397,031	4,041,204
Non-curre liability	ent	720,407	39,122	133,248	95,116	122,405
Total	Before allotment	1,521,052	939,984	1,467,023	1,516,682	2,465,189
liabilities	After allotment	2,047,448	1,526,652	2,153,124	2,492,147	4,163,609
Equity att to the own parent con	ner of the	10,570,406	12,937,461	14,848,089	18,030,985	23,733,374
Capital st		877,326	902,566	914,802	929,014	943,567
Capital re	serve	5,140,803	6,061,816	6,752,006	7,799,136	9,256,486
	Before allotment	4,973,915	6,281,894	8,020,951	10,612,521	15,310,491
earnings	After allotment	4,447,519	5,695,226	7,334,850	9,637,056	13,612,071
Other equ	ity	(421,638)	(308,815)	(839,670)	(1,309,686)	(1,777,170)
Treasury	stock	-	-	-	_	-
Non-cont	rolling	-	-	356,696	319,619	444,578
Total	Before allotment	10,570,406	12,937,461	15,204,785	18,350,604	24,177,952
equity	After allotment	10,044,010	12,350,793	14,518,684	17,375,139	22,479,532

Note: The Company's board meeting convened on March 10, 2022, passed a resolution to declare a cash dividend of NT\$18 per share to shareholders.

Condensed statement of comprehensive income

Unit: NT\$ thousand

~				CIIIt.	N 1 5 mousand
Year Item	2017	2018	2019	2020	2021
Operating revenue	8,599,237	9,414,159	10,777,781	13,876,445	21,506,066
Gross profit	4,104,605	4,397,855	5,115,295	6,672,122	10,050,220
Operating profit (loss)	1,871,241	1,913,422	2,333,169	3,108,914	6,636,052
Non-operating revenue (expenses)	(8,854)	17,176	78,448	215,881	(223,292)
Earnings before tax (EBT)	1,862,387	1,930,598	2,411,617	3,324,795	6,412,760
Net income of continuing operations during this period	1,808,017	1,829,851	2,325,882	3,241,795	5,797,330
Loss of discontinued operations	-	-	-	ı	-
Net profit (loss) in this period	1,808,017	1,829,851	2,325,882	3,241,795	5,797,330
Other comprehensive income (loss) in this period (net value after tax)	(454,814)	125,894	(466,433)	(425,621)	(338,448)
Total comprehensive income (loss) during this period	1,353,203	1,955,745	1,859,449	2,816,174	5,458,882
Net income attributable to owners of the parent company	1,808,017	1,829,851	2,325,882	3,278,478	5,733,776
Net income attributable to non- controlling interest	-	-	-	(36,683)	63,554
Comprehensive income (loss) attributable to the owner of the parent company	1,353,203	1,955,745	1,859,449	2,851,708	5,401,171
Total comprehensive income (loss) attributable to noncontrolling interest	-	-	-	(35,534)	57,711
Earnings per share (EPS)	21.20	20.78	25.83	35.72	61.51

(II) Names of certified public accountants and audit opinions over the past five years

Year	Certified public accountant	Company name	Audit opinion
2017	CPA Ming Yen Chien CPA Cheng-Chun Chiu	Deloitte Taiwan	Unqualified opinion
2018	CPA Tzu-Jung Kuo CPA Cheng-Chun Chiu	Deloitte Taiwan	Unqualified opinion
2019	CPA Tzu-Jung Kuo CPA Cheng-Chun Chiu	Deloitte Taiwan	Unqualified opinion
2020	CPA Tzu-Jung Kuo CPA Cheng-Chun Chiu	Deloitte Taiwan	Unqualified opinion
2021	CPA Ming-Yen Chien CPA Cheng-Chun Chiu	Deloitte Taiwan	Unqualified opinion

II. Financial analysis over the past five fiscal years

(I) Financial analysis of the consolidated financial report for the most recent five years

Unit: NT\$ thousand

Fiscal Year Items for analysis		2018	2019	2020	2021
Debt to asset ratio (%)	12.58	6.77	8.80	7.63	9.25
Proportion of long-term capital to property, plant	1,514.18	1,099.56	1,366.27	1,549.26	1,651.6
Current ratio	812.48	788.31	720.28	916.99	771.15
Quick ratio	599.15	592.88	566.15	743.45	633.26
Interest coverage ratio (multiples)	91.60	190.01	2,952.80	3,390.19	5,852.06
Receivables turnover rate (times)	14.75	16.16	14.16	14.18	14.62
Average collection days	25	23	26	26	25
Inventory turnover rate (times)	3.04	3.01	3.13	3.40	3.26
(times)	10.25	11.25	9.73	11.04	14.78
Average days for sale	120	121	117	107	112
Property, plant and equipment turnover rate (times)	15.84	10.04	9.38	12.00	16.16
Total asset turnover rate (times)	0.75	0.73	0.71	0.76	0.92
Return on assets (%)	15.91	14.15	15.23	17.75	24.93
Return on equity (%)	19.27	15.57	16.74	19.94	26.96
tax to paid-in capital (%)	212.28	213.90	263.62	357.88	679.63
(%)	21.03	19.44	21.58	23.36	26.96
Earnings per share (NT\$)	21.20	20.78	25.83	35.72	61.51
Cash flow ratio (%)	264.11	275.09	210.17	280.26	274.49
(%)	65.33	72.27	85.40	92.43	114.79
(%)	14.76	14.87	14.27	17.59	19.06
Operating leverage	1.12	1.11	1.12	1.11	1.07
Financial leverage	1.01	1.01	1.00	1.00	1.00
	Debt to asset ratio (%) Proportion of long-term capital to property, plant and equipment (%) Current ratio Quick ratio Interest coverage ratio (multiples) Receivables turnover rate (times) Average collection days Inventory turnover rate (times) Payables turnover rate (times) Payables turnover rate (times) Property, plant and equipment turnover rate (times) Total asset turnover rate (times) Return on assets (%) Return on equity (%) Ratio of income before tax to paid-in capital (%) Profit margin before tax (%) Cash flow ratio (%) Cash flow adequacy ratio (%) Cash re-investment ratio (%) Operating leverage	Debt to asset ratio (%) Proportion of long-term capital to property, plant and equipment (%) Current ratio Quick ratio Interest coverage ratio (multiples) Receivables turnover rate (times) Average collection days Inventory turnover rate (times) Average days for sale Property, plant and equipment turnover rate (times) Average days for sale Property, plant and equipment turnover rate (times) Return on assets (%) Return on equity (%) Return on equity (%) Ratio of income before tax to paid-in capital (%) Profit margin before tax (%) Cash flow ratio (%) Cash flow adequacy ratio (%) Cash re-investment ratio (%) Operating leverage 12.58 1,514.18 1,514.18 1,514.18 1,514.18 1,514.18 1,514.18 1,514.18 1,514.18 1,514.18 1,514.18 1,514.18 1,514.18 1,514.18 1,514.18 1,514.18 1,514.18 1,514.18 1,514.18 1,514.18 1,514.18 1,514.18 1,514.18 1,514.18 1,514.18 1,514.18 1,514.18 1,514.18 1,514.18 1,514.18 1,514.18 1,514.18 1,514.18 1,514.18 1,514.18 1,514.18 1,514.18 1,514.18 1,514.18 1,514.18 1,514.18 1,514.18 1,514.18 1,514.18 1,514.18 1,514.18 1,514.18 1,514.18 1,514.18 1,514.18 1,514.18 1,514.18 1,514.18 1,514.18 1,514.18 1,514.18 1,514.18 1,514.18 1,514.18 1,514.18 1,514.18 1,514.18 1,514.18 1,514.18 1,514.18 1,514.18 1,514.18 1,514.18 1,514.18 1,514.18 1,514.18 1,514.18 1,514.18 1,514.18 1,514.18 1,514.18 1,514.18 1,514.18 1,514.18 1,514.18 1,514.18 1,514.18 1,514.18 1,514.18 1,514.18 1,514.18 1,514.18 1,514.18 1,514.18 1,514.18 1,514.18 1,514.18 1,514.18 1,514.18 1,514.18 1,514.18 1,514.18 1,514.18 1,514.18 1,514.18 1,514.18 1,514.18 1,514.18 1,514.18 1,514.18 1,514.18 1,514.18 1,514.18 1,514.18 1,514.18 1,514.18 1,514.18 1,514.18 1,514.18 1,514.18 1,514.18 1,514.18 1,514.18 1,514.18 1,514.18 1,514.18 1,514.18 1,514.18 1,514.18 1,514.18 1,514.18 1,514.18 1,514.18 1,514.18 1,514.18 1,514.18 1,514.18 1,514.18 1,514.18 1,514.18 1,514.18 1,514.18 1,514.18 1,514.18 1,514.18 1,514.18 1,514.18 1,514.18 1,514.18 1,514.18 1,514.18 1,514.18 1,514.18 1,514.18 1,514.18 1,514.18 1,514.18 1,514.18 1,514.18 1,514.18 1,514.18 1,514.18 1,5	Debt to asset ratio (%) 12.58 6.77 Proportion of long-term capital to property, plant and equipment (%) 1,514.18 1,099.56 Current ratio 812.48 788.31 Quick ratio 599.15 592.88 Interest coverage ratio (multiples) 91.60 190.01 Receivables turnover rate (times) 14.75 16.16 Average collection days 25 23 Inventory turnover rate (times) 10.25 11.25 Average days for sale 120 121 Property, plant and equipment turnover rate (times) 15.84 10.04 Property, plant and equipment turnover rate (times) 15.84 10.04 Return on assets (%) 15.91 14.15 Return on equity (%) 19.27 15.57 Ratio of income before tax to paid-in capital (%) 212.28 213.90 Profit margin before tax (%) 21.20 20.78 Cash flow ratio (%) 264.11 275.09 Cash re-investment ratio (%) 0.76 14.76 14.87 Operating leverage 1.12 1.11	Debt to asset ratio (%) 12.58 6.77 8.80 Proportion of long-term capital to property, plant and equipment (%) 1,514.18 1,099.56 1,366.27 Quick ratio 812.48 788.31 720.28 Quick ratio 599.15 592.88 566.15 Interest coverage ratio (multiples) 14.75 16.16 14.16 Average collection days 25 23 26 Inventory turnover rate (times) 2.94 2.04 Average days for sale 10.25 11.25 9.73 Average days for sale 120 121 117 Property, plant and equipment turnover rate (times) 15.84 10.04 9.38 Average days for sale 120 121 117 Property, plant and equipment turnover rate (times) 15.84 10.04 9.38 Return on assets (%) 15.91 14.15 15.23 Return on equity (%) 19.27 15.57 16.74 Ratio of income before tax to paid-in capital (%) 212.28 213.90 263.62 Profit margin before tax (%) 21.03 19.44 21.58 Cash flow ratio (%) 264.11 275.09 210.17 Cash flow adequacy ratio (%) 65.33 72.27 85.40 Cash re-investment ratio (%) 00000000000000000000000000000000000	Debt to asset ratio (%) 12.58 6.77 8.80 7.63 Proportion of long-term capital to property, plant and equipment (%) 12.58 56.77 8.80 7.63 Current ratio 812.48 788.31 720.28 916.99 Quick ratio 599.15 592.88 566.15 743.45 Interest coverage ratio (multiples) 91.60 190.01 2,952.80 3,390.19 Receivables turnover rate (times) 14.75 16.16 14.16 14.18 Average collection days 25 23 26 26 Inventory turnover rate (times) 10.25 11.25 9.73 11.04 Average days for sale 120 121 117 107 Property, plant and equipment turnover rate (times) 15.84 10.04 9.38 12.00 Property, plant and equipment turnover rate (times) 15.84 10.04 9.38 12.00 Total asset turnover rate (times) 15.91 14.15 15.23 17.75 Return on assets (%) 15.91 14.15 15.23 17.75 Return on equity (%) 19.27 15.57 16.74 19.94 Ratio of income before tax (%) 212.28 213.90 263.62 357.88 Earnings per share (NT\$) 21.20 20.78 25.83 35.72 Cash flow ratio (%) 264.11 275.09 210.17 280.26 Cash re-investment ratio (%) 00000000000000000000000000000000000

Description of causes for changes to various financial ratios during the past two fiscal years:

- 1. Financial structure: No significant change from the previous year.
- 2. Solvency: Current ratio, quick ratio and interest coverage ratio all increased, mainly due to the expansion of both revenue and profitability.
- 3. Operating performance: The increase in turnover of accounts payable was due to increased demand in the overall semiconductor industry. The increase in turnover of property, plant and equipment and turnover of total assets was mainly due to higher profitability and asset utilization.
- 4. Profitability: All profitability ratios increased, mainly due to the increase in net profit after tax.
- 5. Cash flow: Cash flow fair ratio increased, mainly due to the increase in net cash inflow from operating activities.

Note: The following lists the calculation formulas used:

- 1. Financial structure
 - (1) Debt to asset ratio = Total liabilities/Total assets.
 - (2) Long-term capital as a proportion of PP&E = (Total equities + Non-current liabilities)/ Net value of PP&E.

2. Solvency

- (1) Current ratio = Current assets/Current liabilities
- (2) Quick ratio = (Current assets Inventory Prepaid expenses)/Current liabilities.
- (3) Interest coverage ratio = income before income tax and interest expenses / current interest expenses

3. Operating ability

- (1) Receivables (including accounts receivable and notes receivable arising from business operations) turnover rate = net sales / average receivables (including accounts receivable and notes receivable arising from business operations) for each period.
- (2) Average collection days = 365/Receivables turnover rate.
- (3) Inventory turnover rate = cost of sales / average inventory
- (4) Payables (including accounts payable and notes payable arising from business operations) turnover rate = cost of sale / average payables (including accounts payable and notes payable arising from business operations) for each period
- (5) Average sales days = 365/Inventory turnover ratio.
- (6) PP&E turnover rate = Net sale/Average PP&E value.
- (7) Total asset turnover rate = Net sales/Average total assets.

4. Profitability

- (1) Return on assets = [net income (loss) after tax + interest expenses x (1- tax rate)] / average total assets
- (2) Return on shareholders' equity = Net gain (loss) after tax / average shareholder's equity
- (3) Profit margin before tax = Net gain (loss) after tax/Net sales.
- (4) Earnings per share (EPS) = (Gain (loss) attributable to the owners of the parent company dividends on preferred shares) / weighted average number of issued shares (Note 4)

5. Cash flow

- (1) Cash flow ratio = Net cash from operating activities / Current liabilities.
- (2) Net cash flow adequacy ratio = Net cash flow from operating activities for the most recent five years / (capital expenditures + inventory increase + cash dividend)
- (3) Cash flow reinvestment ratio = (Net cash flow from operating activities cash dividend) / gross property, plant and equipment value + long-term investment + other non-current assets + working capital)

6. Leveraging:

- (1) Operating leverage = (net operating revenue variable operating costs and expenses) / operating income
- (2) Financial leverage = operating income / (operating income interest expenses)
- (II) Financial analysis of the individual financial report of the past five fiscal years: Not Applicable

III. Audit Report of the Audit Committee

Audit Committee's Review Report

The Board of Directors has prepared the Company's Business Report, Consolidated

Financial Statements, and Earnings Distribution Proposal for the year of 2021. Ming-Yen

Chien and Cheng-Chun Chiu, Certified Public Accountants of Deloitte & Touche, have

audited the Financial Statements. The 2021 Business Report, Consolidated Financial

Statements, and Earnings Distribution Proposal have been reviewed and determined to be

correct and accurate by the Audit Committee of Silergy Corp. We hereby submit this report

according to Article 14-4 of the Securities and Exchange Act and Article 219 of the Company

Act.

Silergy Corp.

Chair of the Audit Committee: Shun-hsiung Ko

March 10, 2022

- 91 -

- IV. Latest annual consolidated financial statement and auditor's report: please refer to Appendix (Pages 110 193).
- V. The Company's individual financial report audited and attested by a CPA from the most recent fiscal year: Not applicable.
- VI. Any financial difficulties experienced by Silergy and its affiliates as well as the impact of the said difficulties on the financial condition of Silergy: Silergy and its affiliates have not experienced any financial difficulty.

Chapter VII Review, analysis, and risks of financial position and performance

I. Financial Status

Unit: NT\$ thousand

Year	2020	2021	Difference	
Item	2020	2021	Amount	%
Current assets	13,035,606	18,066,449	5,030,843	38.59
Fixed assets	1,190,616	1,471,287	280,671	23.57
Intangible assets	2,657,559	2,107,615	(549,944)	-20.69
Other assets	2,983,505	4,997,790	2,014,285	67.51
Total assets	19,867,286	26,643,141	6,775,855	34.11
Current liabilities	1,421,566	2,342,784	921,218	64.8
Other liabilities	95,116	122,405	27,289	28.69
Total liabilities	1,516,682	2,465,189	948,507	62.54
Capital stock	929,014	943,567	14,553	1.57
Capital reserve	7,799,136	9,256,486	1,457,350	18.69
Retained earnings	10,612,521	15,310,491	4,697,970	44.27
Owners of the Company	18,030,985	23,733,374	5,702,389	31.63
Total shareholder equity	18,350,604	24,177,952	5,827,348	31.76

Description of items with material changes: (where the difference from the previous fiscal period is 20% or more, and where the amount of change exceeds NT\$10 million)

- 1. Current assets: Mainly due to the expansion of operation scale.
- 2. Fixed assets: Mainly due to the increase in capital expenditures as a result of the expansion of the scale of operations.
- 3. Intangible assets: Mainly due to the impairment of goodwill.
- 4. Other assets: Mainly due to the expansion of investment in financial assets.
- 5. Current liabilities: Mainly due to the expansion of operation scale.
- 6. Other liabilities: Mainly due to the increase in deposit of guarantee money.
- 7. Retained earnings: Mainly due to the increase in net income.
- 8. Owners of the Company: Mainly due to continued profitability.

II. Financial performance

(I) Analysis of changes to business outcomes over the past two fiscal years

Unit: NT\$ thousand; %

			tiro abarra, 70
		Chan	ges
2020	2021	Amount	Proportion of
		Amount	change
13,876,445	21,506,066	7,629,621	54.98
13,876,445	21,506,066	7,629,621	54.98
7,204,323	10,050,220	2,845,897	39.5
6,672,122	11,455,846	4,783,724	71.7
3,613,711	4,836,510	1,222,799	33.84
3,108,914	6,636,052	3,527,138	113.45
835,746	357,134	-478,612	-57.27
619,865	580,426	-39,439	-6.36
3,324,795	6,412,760	3,087,965	92.88
3,241,795	5,797,330	2,555,535	78.83
3,278,478	5,733,776	2,455,298	74.89
	13,876,445 13,876,445 7,204,323 6,672,122 3,613,711 3,108,914 835,746 619,865 3,324,795 3,241,795	13,876,445 21,506,066 13,876,445 21,506,066 7,204,323 10,050,220 6,672,122 11,455,846 3,613,711 4,836,510 3,108,914 6,636,052 835,746 357,134 619,865 580,426 3,324,795 6,412,760 3,241,795 5,797,330	Chan 2020 2021 Amount 13,876,445 21,506,066 7,629,621 13,876,445 21,506,066 7,629,621 7,204,323 10,050,220 2,845,897 6,672,122 11,455,846 4,783,724 3,613,711 4,836,510 1,222,799 3,108,914 6,636,052 3,527,138 835,746 357,134 -478,612 619,865 580,426 -39,439 3,324,795 6,412,760 3,087,965 3,241,795 5,797,330 2,555,535

Description of items with material changes: (where the difference from the previous fiscal period is 20% or more, and where the amount of change exceeds NT\$10 million)

- 1. Net operating profit, Net income after tax, Net income after tax: Mainly due to the increase in operating scale and reasonable control of expenses.
- 2. Non-operating income and benefits: Mainly due to the decrease in disposal of investment interests during the year.
- (II) Sales forecast for the future year and basis thereof: Silergy will take the forecasts of customers' considerations into account for planning production capacity and past business performance to set annual delivery goals.
- (III) Possible impact on the company's financial operations and response plans:

The business sector of Silergy is still in a growing phase. Meanwhile, Silergy shall also constantly monitor changes to market requirements, expand its market share, develop new customers, improve corporate profitability, and continue to have a stable and healthy financial condition.

III. Cash flow

(I) Analysis of changes to cash flow over the past fiscal year

Unit: NT\$ thousand; %

T,	2020	2021	Increase (decrease) change		
Item	2020	2021	Amount	%	
Business activities	3,984,076	6,430,612	2,446,536	61.41	
Investment activities	1,357,054	(3,343,860)	-4,700,914	-346.41	
Financing activities	(357,501)	(464,464)	-106,963	29.92	
Net cash inflow (outflow)	4,740,493	2,366,090	-2,374,403	-50.09	

Analysis of the proportion of change:

- 1 Business activities: Mainly due to operating profit.
- 2 Investment activities: Mainly in relation to the acquisition of financial assets measured at amortized cost and financial assets measured at fair value through profit or loss.
- 3 · Financing activities: Mainly due to cash dividends and receipt of employee stock options.
- (II) Improvement plan for inadequate liquidity: Silergy expects to maintain profitability for 2022 as business activity will maintain net cash inflow and respond to required cash outflow from investment and financing activities. There should be no concern of inadequate liquidity.
- (III) Cash liquidity analysis for the following year

Unit: NT\$ thousand

Initial cash balance	Cash inflow resulting from business		om business Cash outflow Cash surplus inadequacy			
(1)	activities for the entire year (2)	year (3)	(inadequacy) (1)+(2)-(3)	Investment plan	Financial plan	
11,614,236	6,430,612	1,998,000	16,046,848	-	-	

Analysis of cash flow for the future year:

- 1. Business activity: Net cash inflow of NT\$6,430,612 thousand, mainly attributed to operating profits.
- 2.Investment activities: Cash outflow of NT\$300,000 thousand, mainly attributed to the acquisition of property, plant and equipment.
- 3. Financing activities: Cash outflow of NT\$1,698,000 thousand, mainly attributed to dividend payout.

IV. Material expenditure over the past year and its impact on the company's finances and operations: None.

V. Policy on investment in other companies, main reasons for profit/losses resulting therefrom, improvement plan, and investment plans for the upcoming fiscal year

(I) Policy on investment in other companies:

Silergy focuses on its primary business sector and its policy on investments in other companies is based on investment related to the businesses. The responsible department shall comply with the internal control system (ICS) Investment Cycle, Procedures for Handling Acquisition and Disposal of Assets and other relevant regulations to implement relevant policies; the relevant regulations and procedures have been discussed and approved by the board of directors or at a shareholders' meeting.

(II) Main causes for profits or losses

Unit: NT\$ thousand; %

Investee	Shareholding percentages	Realized investment gain (loss) in 2021	The main causes of profit or loss	Improvement plan
Silergy Technology	100	16,161	Business growth	Not applicable
Silergy Semiconductor Technology (Hangzhou) Co., Ltd	100	6,050,331	Business growth	Not applicable
Nanjing Silergy Micro Technology Co., Ltd	66.67	127,107	R&D investment	Not applicable
Silergy Semiconductor (Samoa) Limited	100	18,762	Realized investment gain	Not applicable
Silergy Technology (Taiwan) Inc.	100	22,949	Business growth	Not applicable
Xian Silergy Semiconductor Technology	100	439,189	Business growth	Realized investment loss
Hefei Silergy Semiconductor Technology	100	(3,696)	R&D investment	Continuous R&D expansion and new business development
Silergy Semiconductor (Hong Kong) Limited	100	(8,607)	Realized investment loss	Continue to monitor and optimize the performance of the invested company
Shanghai Silergy Microelectronics Technology Co., Ltd.	66.67	(27,533)	R&D investment	Continuous R&D expansion and new business development
Silergy Technologies Private Limited	100	2,873	Business growth	Not applicable
Chengdu Silergy Semiconductor Technology	100	(4,449)	R&D investment	Continuous R&D expansion and new business development
Silergy Korea Limited	100	18,451	Business growth	Not applicable
HF SMAT Microtech	33.14	(13,071)	R&D investment and pilot run	Continuous R&D expansion and

Investee	Shareholding percentages	Realized investment gain (loss) in 2021	The main causes of profit or loss	plan
				new business development
Nanjing Silergy Micro (HK) Co., Ltd	66.67	(70,308)	R&D investment	Continuous R&D expansion and new business development
Shanghai Silergy Semiconductor Technology	100	(15,575)	R&D investment	Continuous R&D expansion and new business development
Silicon Prospect Investment Limited	100	(11,026)	Realized investment loss	Continue to monitor and optimize the performance of the invested company
WINSHENG MATERIAL TECHNOLOGY CO., LTD.	46.09	(10,689)	R&D investment	Continuous R&D expansion and new business development
Zhuhai Hengqin Accu-Rate Technology Co., Ltd	26.92	(1,438)	R&D investment	Continuous R&D expansion and new business development
JT Microelectronics (Shenzhen) Co., Ltd	7.99	(338)	R&D investment	Continuous R&D expansion and new business development

⁽III) Improvement plan: Establish an effective business management constitution, coordinate group policy development, and strengthen measures for marketing and receiving orders.

VI. Risks: Please refer to pages 5 to 10.

VII. Other important matters: None.

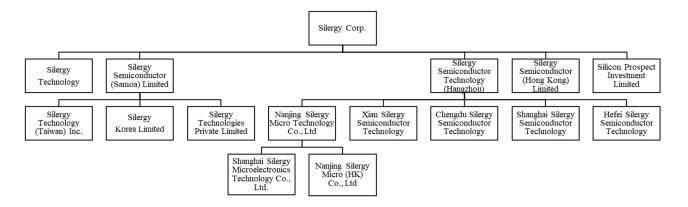
⁽IV) Investment plan for the future year: Refer to corporate operations and market requirements to evaluate opportunities for continuing investments.

Chapter VIII Special Items to be Included

I. Information of affiliates

(I) Organizational chart of the affiliates

December 31, 2021



(II) Industries covered by the business operated by the affiliates

The main business items of the Company's affiliates include: research and development, design, and sales of power management IC (PMIC), and provision of relevant technical services and professional investments.

(III) Basic information of affiliates

December 31, 2021, Unit: dollar

				cecinioci 31, 2021, Onit. donai
Company name	Date of incorporation	Address	Paid-in capital	Main business items
Silergy Semiconductor Technology (Hangzhou) Co., Ltd		Mainland China	USD 58,520,270	R&D, design, and sales of electronic parts, and provision of related technical services.
Silergy Technology	2008/5	US	USD 3,122,140	Development and design services for power management integrated circuits technologies
Nanjing Silergy Micro Technology Co., Ltd	2012/8	Mainland China	RMB 46,500,000	R&D, design, and sales of electronic components
Silergy Semiconductor (Samoa) Limited	2012/12	Samoa	USD 24,300,000	Professional investment company
Silergy Technology (Taiwan) Inc.	2000/3	Taiwan	NTD 317,000,000	R&D, design, and sales of electronic parts
Xian Silergy Semiconductor Technology	2015/4	Mainland China	RMB 91,000,000	R&D, design, and sales of electronic components, integrated circuits, semiconductors and electronic products
Hefei Silergy Semiconductor Technology	2021/8	Mainland China	RMB 35,000,000	R&D, design, and sales of electronic parts
Silergy Semiconductor (Hong Kong) Limited	2015/10	Hong Kong	USD 11,800,000	Professional investment company
Shanghai Silergy Microelectronics Technology Co., Ltd.	2016/4	Mainland China	RMB 53,000,000	R&D, design, and sales of electronic components, integrated

Company name	Date of incorporation	Address	Paid-in capital	Main business items
				circuits, semiconductors and electronic products
Silergy Technologies Private Limited	2016/5	India	USD 1,700	R&D, design, and sales of electronic components
Chengdu Silergy Semiconductor Technology	2016/11	China	RMB 34,000,000	R&D and design of electronic components, integrated circuits, semiconductors and electronic products
Silergy Korea Limited	2017/11	Korea	KRW 340,000,000	R&D, design, and sales of electronic components
Nanjing Silergy Micro (HK) Co., Ltd	2019/12	Hong Kong	USD5,200,960	R&D, design, and sales of electronic components
Shanghai Silergy Semiconductor Technology	2019/12	China	RMB 10,000,000	R&D, design, and sales of electronic components, integrated circuits, semiconductors and electronic products
Silicon Prospect Investment Limited	2020/5	BVI	USD 13,000,000	Professional investment company

(IV) Information of shareholders in common, presumed to have a relationship of control and subordination: None

(V) Directors, supervisors, and general managers of affiliated companies

December 31, 2021, Unit: Shares; %

				, 2021, Cm	
Company name	Title	Name or representative	Company owned	Number of shares held	Shares held
Silergy Semiconductor Technology (Hangzhou) Co., Ltd	Manager Supervisor	Wei Chen Budong You Snow Lee	Silergy Corp.	-	100%
Silergy Technology	Director and General Manager General Manager	Silergy Corp. (Representative: Michael Grimm)	Silergy Corp.	-	100%
Silergy Semiconductor (Samoa) Limited	Director	Silergy Corp. (Representative: Wei Chen)	Silergy Corp.	-	100%
Silergy Semiconductor (Hong Kong) Limited	Director	Budong You	Silergy Corp.	-	100%
Nanjing Silergy Micro Technology Co., Ltd	Executive director Director Director Manager General Supervisor	Wei Chen Tim Yu Budong You Wei Chen Snow Lee	Silergy Semiconductor Technology (Hangzhou) Co., Ltd	-	67%

Company name	Title	Name or representative	Company owned	Number of shares held	Shares held
Xian Silergy Semiconductor Technology	Executive director General Manager Supervisor	Wei Chen Budong You Snow Lee	Silergy Semiconductor Technology (Hangzhou) Co., Ltd	-	100%
Hefei Silergy Semiconductor Technology	Executive director General Manager Supervisor	Wei Chen Budong You Snow Lee	Silergy Semiconductor Technology (Hangzhou) Co., Ltd	-	100%
Shanghai Silergy Microelectronics Technology Co., Ltd.	Executive director Supervisor	Wei Chen Budong You	Nanjing Silergy Micro Technology Co., Ltd	-	100%
Chengdu Silergy Semiconductor Technology	Executive director General Manager Supervisor	Wei Chen Budong You Snow Lee	Silergy Semiconductor Technology (Hangzhou) Co., Ltd	-	100%
Silergy Technology (Taiwan) Inc.	Chairman	Silergy Semiconductor (Samoa) Limited (Representative: Wei Chen)	Silergy Semiconductor (Samoa) Limited	31,700,000	100%
Silergy Technologies Private Limited	Director	Michael Grimm / PAUL PAOLIN LIU / PRAMOD BHEEMARAO HUDDAR	Silergy Semiconductor (Samoa) Limited	-	100%
Silergy Korea Limited	Director	Silergy Semiconductor (Samoa) Limited (Representative: Wei Chen)	Silergy Semiconductor (Samoa) Limited	-	100%
Nanjing Silergy Micro (HK) Co., Ltd	Director and General Manager General Manager	Wei Chen	Nanjing Silergy Micro Technology Co., Ltd	-	66.67%
Shanghai Silergy Semiconductor Technology	Executive director Supervisor	Budong You Snow Lee	Silergy Semiconductor Technology (Hangzhou) Co., Ltd	-	100%
Silicon Prospect Investment Limited	Director	Budong You	Silergy Corp.	-	100%

(VI) Business operations of the affiliates

December 31, 2021; Unit: NT\$ thousand

					December	31, 2021,	Omi. Nip	tilousund
Company name	Actual paid-in capital	Total assets Total Value	Total liabilities	Net value	Operating revenue	Operating profit (loss)	Current profit (loss)	Earnings per share (NT\$)
Silergy Semiconductor Technology (Hangzhou) Co., Ltd	1,619,841	13,869,633	1,176,839	12,692,794	12,066,158	5,866,603	6,050,331	NA
Silergy Technology	86,421	267,155	64,257	202,898	481,578	28,020	16,161	NA
Nanjing Silergy Micro Technology Co., Ltd	201,879	1,658,857	325,122	1,333,735	2,207,990	291,131	190,661	NA
Silergy Semiconductor (Samoa) Limited	672,624	549,458	101,756	447,702	0	(22,801)	18,762	NA
Silergy Technology (Taiwan) Inc.	317,000	240,806	41,380	199,426	284,288	27,493	22,949	NA
Xian Silergy Semiconductor Technology	395,075	859,556	121,814	737,742	1,021,838	436,463	439,189	NA
Hefei Silergy Semiconductor Technology	151,952	69,076	4,836	64,240	3,603	(3,696)	(3,696)	NA
Silergy Semiconductor (Hong Kong) Limited	326,624	239,506	0	239,506	0	(305)	(8,607)	NA
Shanghai Silergy Microelectronics Technology Co., Ltd.	230,099	22,692	36,014	(13,322)	94,433	(41,820)	(41,300)	NA
Silergy Technologies Private Limited	47	18,872	5,175	13,697	17,939	3,236	2,873	NA
Chengdu Silergy Semiconductor Technology	147,610	83,793	21,851	61,942	65,535	(4,518)	(4,449)	NA
Silergy Korea Limited	7,990	79,242	17,957	61,285	78,370	20,921	18,451	NA
Nanjing Silergy Micro (HK) Co., Ltd	143,963	112,994	26,215	86,779	308,361	30,684	(70,308)	NA
Shanghai Silergy Semiconductor Technology	43,415	19,250	37,547	(18,297)	94,004	(16,347)	(15,575)	NA
Silicon Prospect Investment Limited	3,598,400	291,834	0	291,834	0	(337)	(11,026)	NA

Note: Capital sum, total assets, total liabilities, and net worth are calculated using the exchange rates at the end of 2021. Operating revenue, operating profit (loss), profit (loss) for the current

fiscal period, and earnings per share (EPS) are based on the average annual exchange rate of 2021.

(VII) Consolidated financial statement of affiliates: Similar to the consolidated financial reports of Silergy and its affiliates. Refer to pages 110 - 193.

(VIII) Affiliation Report: Not applicable.

II. Private placement of securities in the past fiscal year up to the publication date of this report: None.

III. Holding or disposal of shares in the Company by the Company's subsidiaries in the past fiscal year up to the date of publication of the annual report: None.

IV. Other supplementary information:

The following are the key differences between the Articles of Incorporation of Silergy and regulations of the Republic of China governing the shareholders' rights:

			151115.
Key matters related to the protection of shareholders' rights Important matters	Provisions in the Articles of Incorporation and description thereof and description thereof	Laws of the Cayman Islands and description thereof	Differences
Where the company buys its own shares and transfers them to an employee, the company may restrain the shares from being transferred or assigned to others within a specific period of time which shall be no longer than two (2) years. which shall be no longer than two (2) years.	According to Article 1 of the Articles of Incorporation, treasury shares shall refer to shares that have been issued in accordance with the Articles of Incorporation, laws of the Cayman Islands or laws governing listed companies but have been repurchased, redeemed, or acquired using other means but not terminated. Regulations governing this item are provided in Article 40C of the Articles of Incorporation.	The board of directors may decide the terms and conditions related to treasury shares. There are no laws in the Cayman Islands governing matters related to the employees' bonus plans.	Attorneys from the Cayman Islands advise that the restrictions agreed between the transferor and transferee is a contractual matter between themselves.
5. The essential contents of the following matters shall be explained in the notice to convene a meeting of shareholders, and shall not be brought up as extemporary motions; the essential contents may be posted on the website designated by the competent authority in charge of securities affairs or the Company, and such website shall be indicated in the above notice. (1) election or discharge of directors and supervisors, (2) amendment of Articles of Incorporation; (3) reduction of capital; (4) application for the approval of ceasing its status as a public company; (5) dissolution, merger, transfer of shares, and demerger; (6) enter into, amend or terminate any contract for lease of the company's business in whole, or for entrusted business, or for regular joint operation with others;	Cayman Islands Companies Law provides no special regulations governing extraordinary motions. Provisions from Paragraph 5 are therefore included in Article 50 of the Articles of Incorporation.	Cayman Islands Companies Law provides no special regulations governing extraordinary motions.	According to attorneys from Cayman Islands, for matters related to extraordinary motions, the shareholders' meeting must clearly state the content to be discussed at the meeting and provide relevant information to facilitate the shareholders' understanding. However, a shareholders' meeting notice often includes the item, "any other motions" which are usually for informal or unimportant items. The meeting chairperson may not place a key matter into this motion. Any key matter shall be discussed and resolved by convening another meeting in accordance with relevant procedures. However, for urgent matters that must be discussed at the shareholders' meeting, additional details will be raised during the next meeting for ratification. Hence, even though the Cayman Islands laws do not clearly prohibit extraordinary motions, attorneys from the Cayman Islands recommend that it will not be proper to raise extraordinary motions at the shareholders' meeting.

Vo	y matters related to the	Dravisions in the Articles of		
	y matters related to the tection of shareholders'	Provisions in the Articles of Incorporation and	Laws of the Cayman	
pro	rights	description thereof	Islands and description	Differences
	Important matters	and description thereof	thereof	
(7)	transfer the whole or	and description thereof		
(1)	any essential part of its			
	business or assets;			
(8)	accept the transfer of			
(0)	the entirety of a			
	business or asset from			
	another party, in which			
	the transfer has a great			
	bearing on the business			
	operation of the			
	company;			
(9)	private issuance of			
	securities with equity			
(10)	characteristics.			
(10)	permission for			
	directors in			
	participating in			
1	restrictive competitive business;			
(11)	distribute dividend and			
(11)	bonus, in whole or in			
	part, by issuing new			
	shares;			
(12)	distribute legal reserve			
	and the capital reserve			
	from income derived			
	from the issuance of			
	new shares at a			
	premium or from			
	endowments received			
	by the company, in			
	whole or in part, by issuing new shares or			
	by cash to its original			
	shareholders.			
3. Wł	nere the company	Cayman Islands Companies	Cayman Islands	As per legal opinion from the
	ercises voting rights by	Law does not have any	Companies Law has no	Cayman Íslands, a shareholder
	rrespondence or	special regulations	special regulations	voting by correspondence is
	ectronic means, the	governing the matters	governing the matters	regarded as having granted the
	ethod of exercising the	stated in Paragraph 3. The	stated in Paragraph 3.	chairman with the power of
	thts shall be clearly	regulations in the first		attorney on his/her behalf.
	ited in the shareholders'	section of Paragraph 3 are		Hence, the opinion of the
	eeting notice. A	therefore provided in		Cayman Islands lawyer on the
	areholder exercising	Article 68 of the Articles of		second section of the matters
	ting rights by rrespondence or	Incorporation.		stated in Paragraph 3 is placed in the provisions of Article 68
	ectronic means shall be			in the provisions of Article 68 of the Articles of Incorporation
	garded as having			(in other words, a shareholder
	rsonally attended the			exercising voting rights by
	eeting. However, the			correspondence or electronic
	areholder shall be			means shall be regarded as
	garded as having			having granted the chairman of
	rfeited the voting rights			the shareholders' with the
	r extraordinary motions			power of attorney to act, on the
or	amendments to the			basis of the correspondence or
or	iginal motion.			electronic file, on the
1				shareholder's behalf; however,
1				the shareholder is regarded to
1				have forfeited his/her voting
				rights for extraordinary motions
1				or amendments to an original motion; however, the
				aforementioned granting of the
				power of attorney shall not be
				regarded as the granting of the
1				power of attorney as specified
1				by laws governing listed
				companies.)

Key matters related to the	Provisions in the Articles of	Laws of the Cayman	
protection of shareholders'	Incorporation and	Islands and description	Differences
rights	description thereof	thereof	Differences
Important matters	and description thereof		
4. If a shareholder who	Cayman Islands Companies	Cayman Islands	As per the legal opinion from
exercised voting rights by	Law does not provide	Companies Law	the Cayman Islands, under the
correspondence or by	special regulations	provides no special	Common Law system of the UK
electronic means intends	governing the matters	regulations governing the matters stated in	and the US, a person may
to personally attend the shareholders' meeting,	stated in Paragraph 5. The		revoke its proxy by attending
he/she shall revoke the	regulations of Paragraph 5 are therefore provided in	Paragraph 5.	the meeting in person. Hence, a shareholder exercising voting
power of attorney, two	Article 70 of the Articles of		rights by correspondence or
days prior to the	Incorporation.		electronic means shall be
convening of the	incorporation.		regarded as granting the power
shareholders' meeting,			of attorney to the chairperson of
and by using the same			the shareholders' meeting to act,
method for exercising the			on the basis of the instructions
voting rights, his or her			provided in the correspondence
expressed intent to			or electronic file, on the
exercise voting rights by			shareholder's behalf. Hence, the
correspondence or			provisions of Paragraph 5 may
electronic means. If the			be considered not enforceable.
shareholder failed to revoke his or her			
expressed intent within the			
time limit, the			
shareholders' voting rights			
as exercised by			
correspondence or			
electronic means will			
prevail.			
5. After the power of	Cayman Islands Companies	Cayman Islands	Legal opinion from the Cayman
attorney form is delivered	Law provides no special	Companies Law	Islands states that under
to the company, if a	regulations governing	provides no special	Common Law, a person may
shareholder intends to personally attend the	power of attorney forms or collection of power of	regulations governing power of attorney	revoke his/her proxy by attending the meeting in person.
shareholders' meeting or	attorney forms. Provisions	forms or collection of	The provisions of Paragraph 5
intends to exercise voting	from Paragraph 5 are	power of attorney	may not be enforceable.
rights by correspondence	therefore included in	forms.	may nev es smersuers.
or electronic means, the	Article 62A of the Articles		
shareholder shall provide,	of Incorporation.		
two days prior to the			
convening of the			
shareholders' meeting, a			
written notice to the			
company to revoke the			
power of attorney. Where			
power of attorney. Where the shareholder fails to			
power of attorney. Where the shareholder fails to revoke the power of			
power of attorney. Where the shareholder fails to			
power of attorney. Where the shareholder fails to revoke the power of attorney after the specified period, the voting rights exercised by an attending			
power of attorney. Where the shareholder fails to revoke the power of attorney after the specified period, the voting rights exercised by an attending proxy shall prevail.			
power of attorney. Where the shareholder fails to revoke the power of attorney after the specified period, the voting rights exercised by an attending proxy shall prevail. For the following motions	(I) Cayman Islands	Cayman Islands	Article 24 of the Cayman
power of attorney. Where the shareholder fails to revoke the power of attorney after the specified period, the voting rights exercised by an attending proxy shall prevail. For the following motions that relate to key rights of	Companies Law has	Companies Law has no	Islands Companies Law
power of attorney. Where the shareholder fails to revoke the power of attorney after the specified period, the voting rights exercised by an attending proxy shall prevail. For the following motions that relate to key rights of the shareholders, the motion	Companies Law has neither special	Companies Law has no special requirements	Islands Companies Law specifies that any amendment of
power of attorney. Where the shareholder fails to revoke the power of attorney after the specified period, the voting rights exercised by an attending proxy shall prevail. For the following motions that relate to key rights of the shareholders, the motion may be adopted by a	Companies Law has neither special requirements nor	Companies Law has no special requirements nor restrictions	Islands Companies Law specifies that any amendment of the Articles of Incorporation
power of attorney. Where the shareholder fails to revoke the power of attorney after the specified period, the voting rights exercised by an attending proxy shall prevail. For the following motions that relate to key rights of the shareholders, the motion may be adopted by a majority vote at a	Companies Law has neither special requirements nor prohibitions regarding	Companies Law has no special requirements nor restrictions regarding items 1, 4, 5	Islands Companies Law specifies that any amendment of the Articles of Incorporation can only be adopted through a
power of attorney. Where the shareholder fails to revoke the power of attorney after the specified period, the voting rights exercised by an attending proxy shall prevail. For the following motions that relate to key rights of the shareholders, the motion may be adopted by a majority vote at a shareholders' meeting,	Companies Law has neither special requirements nor prohibitions regarding matters provided in	Companies Law has no special requirements nor restrictions regarding items 1, 4, 5 (the part regarding	Islands Companies Law specifies that any amendment of the Articles of Incorporation can only be adopted through a special resolution at a
power of attorney. Where the shareholder fails to revoke the power of attorney after the specified period, the voting rights exercised by an attending proxy shall prevail. For the following motions that relate to key rights of the shareholders, the motion may be adopted by a majority vote at a shareholders' meeting, wherein the meeting is	Companies Law has neither special requirements nor prohibitions regarding matters provided in Subparagraph 1,	Companies Law has no special requirements nor restrictions regarding items 1, 4, 5 (the part regarding demerger) and 6.	Islands Companies Law specifies that any amendment of the Articles of Incorporation can only be adopted through a special resolution at a shareholders' meeting. The
power of attorney. Where the shareholder fails to revoke the power of attorney after the specified period, the voting rights exercised by an attending proxy shall prevail. For the following motions that relate to key rights of the shareholders, the motion may be adopted by a majority vote at a shareholders' meeting,	Companies Law has neither special requirements nor prohibitions regarding matters provided in	Companies Law has no special requirements nor restrictions regarding items 1, 4, 5 (the part regarding	Islands Companies Law specifies that any amendment of the Articles of Incorporation can only be adopted through a special resolution at a
power of attorney. Where the shareholder fails to revoke the power of attorney after the specified period, the voting rights exercised by an attending proxy shall prevail. For the following motions that relate to key rights of the shareholders, the motion may be adopted by a majority vote at a shareholders' meeting, wherein the meeting is attended by shareholders representing two-thirds or more of the total number of	Companies Law has neither special requirements nor prohibitions regarding matters provided in Subparagraph 1, Subparagraph 4, part of Subparagraph 5 regarding demergers,	Companies Law has no special requirements nor restrictions regarding items 1, 4, 5 (the part regarding demerger) and 6. According to items 2 and 3, Article 24 of the Cayman Islands	Islands Companies Law specifies that any amendment of the Articles of Incorporation can only be adopted through a special resolution at a shareholders' meeting. The provisions of Paragraph 2 are thus provided in Article 157 of the Articles of Incorporation,
power of attorney. Where the shareholder fails to revoke the power of attorney after the specified period, the voting rights exercised by an attending proxy shall prevail. For the following motions that relate to key rights of the shareholders, the motion may be adopted by a majority vote at a shareholders' meeting, wherein the meeting is attended by shareholders representing two-thirds or more of the total number of its outstanding shares. In the	Companies Law has neither special requirements nor prohibitions regarding matters provided in Subparagraph 1, Subparagraph 4, part of Subparagraph 5 regarding demergers, and Subparagraph 6.	Companies Law has no special requirements nor restrictions regarding items 1, 4, 5 (the part regarding demerger) and 6. According to items 2 and 3, Article 24 of the Cayman Islands Companies Law, any	Islands Companies Law specifies that any amendment of the Articles of Incorporation can only be adopted through a special resolution at a shareholders' meeting. The provisions of Paragraph 2 are thus provided in Article 157 of the Articles of Incorporation, stating that the company may
power of attorney. Where the shareholder fails to revoke the power of attorney after the specified period, the voting rights exercised by an attending proxy shall prevail. For the following motions that relate to key rights of the shareholders, the motion may be adopted by a majority vote at a shareholders' meeting, wherein the meeting is attended by shareholders representing two-thirds or more of the total number of its outstanding shares. In the event the total number of	Companies Law has neither special requirements nor prohibitions regarding matters provided in Subparagraph 1, Subparagraph 4, part of Subparagraph 5 regarding demergers, and Subparagraph 6. Hence, matters	Companies Law has no special requirements nor restrictions regarding items 1, 4, 5 (the part regarding demerger) and 6. According to items 2 and 3, Article 24 of the Cayman Islands Companies Law, any amendment to the	Islands Companies Law specifies that any amendment of the Articles of Incorporation can only be adopted through a special resolution at a shareholders' meeting. The provisions of Paragraph 2 are thus provided in Article 157 of the Articles of Incorporation, stating that the company may adopt an amendment to the
power of attorney. Where the shareholder fails to revoke the power of attorney after the specified period, the voting rights exercised by an attending proxy shall prevail. For the following motions that relate to key rights of the shareholders, the motion may be adopted by a majority vote at a shareholders' meeting, wherein the meeting is attended by shareholders representing two-thirds or more of the total number of its outstanding shares. In the event the total number of shares represented by the	Companies Law has neither special requirements nor prohibitions regarding matters provided in Subparagraph 1, Subparagraph 4, part of Subparagraph 5 regarding demergers, and Subparagraph 6. Hence, matters provided in	Companies Law has no special requirements nor restrictions regarding items 1, 4, 5 (the part regarding demerger) and 6. According to items 2 and 3, Article 24 of the Cayman Islands Companies Law, any amendment to the Articles of	Islands Companies Law specifies that any amendment of the Articles of Incorporation can only be adopted through a special resolution at a shareholders' meeting. The provisions of Paragraph 2 are thus provided in Article 157 of the Articles of Incorporation, stating that the company may adopt an amendment to the memorandum and/or Articles of
power of attorney. Where the shareholder fails to revoke the power of attorney after the specified period, the voting rights exercised by an attending proxy shall prevail. For the following motions that relate to key rights of the shareholders, the motion may be adopted by a majority vote at a shareholders' meeting, wherein the meeting is attended by shareholders representing two-thirds or more of the total number of its outstanding shares. In the event the total number of shares represented by the shareholders present at a	Companies Law has neither special requirements nor prohibitions regarding matters provided in Subparagraph 1, Subparagraph 4, part of Subparagraph 5 regarding demergers, and Subparagraph 6. Hence, matters provided in Subparagraph 1,	Companies Law has no special requirements nor restrictions regarding items 1, 4, 5 (the part regarding demerger) and 6. According to items 2 and 3, Article 24 of the Cayman Islands Companies Law, any amendment to the Articles of Incorporation requires	Islands Companies Law specifies that any amendment of the Articles of Incorporation can only be adopted through a special resolution at a shareholders' meeting. The provisions of Paragraph 2 are thus provided in Article 157 of the Articles of Incorporation, stating that the company may adopt an amendment to the memorandum and/or Articles of Association through a special
power of attorney. Where the shareholder fails to revoke the power of attorney after the specified period, the voting rights exercised by an attending proxy shall prevail. For the following motions that relate to key rights of the shareholders, the motion may be adopted by a majority vote at a shareholders' meeting, wherein the meeting is attended by shareholders representing two-thirds or more of the total number of its outstanding shares. In the event the total number of shares represented by the shareholders present at a shareholders' meeting of a	Companies Law has neither special requirements nor prohibitions regarding matters provided in Subparagraph 1, Subparagraph 4, part of Subparagraph 5 regarding demergers, and Subparagraph 6. Hence, matters provided in Subparagraph 1, Subparagraph 4, part	Companies Law has no special requirements nor restrictions regarding items 1, 4, 5 (the part regarding demerger) and 6. According to items 2 and 3, Article 24 of the Cayman Islands Companies Law, any amendment to the Articles of Incorporation requires passing of special	Islands Companies Law specifies that any amendment of the Articles of Incorporation can only be adopted through a special resolution at a shareholders' meeting. The provisions of Paragraph 2 are thus provided in Article 157 of the Articles of Incorporation, stating that the company may adopt an amendment to the memorandum and/or Articles of Association through a special resolution. Matters regarding
power of attorney. Where the shareholder fails to revoke the power of attorney after the specified period, the voting rights exercised by an attending proxy shall prevail. For the following motions that relate to key rights of the shareholders, the motion may be adopted by a majority vote at a shareholders' meeting, wherein the meeting is attended by shareholders representing two-thirds or more of the total number of its outstanding shares. In the event the total number of shares represented by the shareholders present at a shareholders' meeting of a company is less than the	Companies Law has neither special requirements nor prohibitions regarding matters provided in Subparagraph 1, Subparagraph 4, part of Subparagraph 5 regarding demergers, and Subparagraph 6. Hence, matters provided in Subparagraph 1, Subparagraph 4, part of Subparagraph 5	Companies Law has no special requirements nor restrictions regarding items 1, 4, 5 (the part regarding demerger) and 6. According to items 2 and 3, Article 24 of the Cayman Islands Companies Law, any amendment to the Articles of Incorporation requires passing of special resolution.	Islands Companies Law specifies that any amendment of the Articles of Incorporation can only be adopted through a special resolution at a shareholders' meeting. The provisions of Paragraph 2 are thus provided in Article 157 of the Articles of Incorporation, stating that the company may adopt an amendment to the memorandum and/or Articles of Association through a special resolution. Matters regarding the number of attendants at the
power of attorney. Where the shareholder fails to revoke the power of attorney after the specified period, the voting rights exercised by an attending proxy shall prevail. For the following motions that relate to key rights of the shareholders, the motion may be adopted by a majority vote at a shareholders' meeting, wherein the meeting is attended by shareholders representing two-thirds or more of the total number of its outstanding shares. In the event the total number of shares represented by the shareholders present at a shareholders' meeting of a	Companies Law has neither special requirements nor prohibitions regarding matters provided in Subparagraph 1, Subparagraph 4, part of Subparagraph 5 regarding demergers, and Subparagraph 6. Hence, matters provided in Subparagraph 1, Subparagraph 4, part of Subparagraph 5 regarding demergers,	Companies Law has no special requirements nor restrictions regarding items 1, 4, 5 (the part regarding demerger) and 6. According to items 2 and 3, Article 24 of the Cayman Islands Companies Law, any amendment to the Articles of Incorporation requires passing of special	Islands Companies Law specifies that any amendment of the Articles of Incorporation can only be adopted through a special resolution at a shareholders' meeting. The provisions of Paragraph 2 are thus provided in Article 157 of the Articles of Incorporation, stating that the company may adopt an amendment to the memorandum and/or Articles of Association through a special resolution. Matters regarding

TZ (1 1 1 1 1 1	In	I	T
Key matters related to the	Provisions in the Articles of	Laws of the Cayman	
protection of shareholders'	Incorporation and	Islands and description	Differences
rights	description thereof	thereof	
Important matters	and description thereof		
resolution may be adopted	provided in Articles 32		motion may be adopted by a
by at least two-third of the	(a), (b), (c), (d), (e),	Companies Law	shareholders' meeting where the
voting rights exercised by	and (h). Such matters	provides that a	shareholders attending in person
the shareholders present at	can only be approved	company can undergo	or by proxy represent a majority
the shareholders' meeting	through a	voluntary dissolution	of the outstanding shares of the
who represent a majority of	supermajority	only after a special	company).
the outstanding shares of the	resolution at a	resolution;	Hence, provisions of
company.	shareholders' meeting.	additionally, if the	Subparagraph 3 are provided in
1.Enter into, amend or		company motions to	Article 18 of the Articles of
terminate any contract for		undergo voluntary	Incorporation, stating that for a
lease of the company's		dissolution as a result	motion relating to an
business in whole, or for		of being unable to	amendment of the Articles of
entrusted business, for		settle its debts, the	Incorporation that damages the
regular joint operation		motion must be passed	rights of a shareholder holding
with another party,		through a shareholders'	preferred shares, the motion can
transfer the whole or any		meeting. Attorneys	only be adopted by a special
essential part of its		from the Cayman	resolution in a general
business or assets, and		Islands believe that the	shareholders' meeting, and a
accept the transfer of the		matter may only be	special resolution in a preferred
entirety of a business or		implemented with an	shareholders' meeting. Matters
asset from another party,		ordinary resolution or	regarding the number of
in which the transfer has a		special resolution	attendants at the shareholders'
great bearing on the		adopted in the	meeting are specified in the
business operation of the		aforementioned	provisions of Article 51 (stating
company.		shareholders' meeting,	that the motion may be adopted
2.Amendment to the Articles		or through a higher-	by a shareholders' meeting
of Incorporation		level resolution	where the shareholders
3. Where amendments to the		specified in the Articles	attending in person or by proxy
Articles of Incorporation		of Incorporation.	represent a majority of the
will damage the rights of		Additionally, for a	outstanding shares of the
shareholders holding		matter related to item 5	company).
preferred shares, a		(the part regarding	For the part in Subparagraph 5
resolution of the preferred		merger), they express	related to dissolution, Article
shareholders' meeting		that Article 233(6) of	116 of the Cayman Islands
must be convened		the Cayman Islands	Companies Law provides that a
4.Distribute the whole or		Companies Law	company can undergo voluntary
part of dividend or bonus		provides that the matter	dissolution only after a special
by issuing new shares		can be approved only	resolution; additionally, if the
5.Resolutions for		through a special	company motions to undergo
dissolution, merger, or		resolution. Where the	voluntary dissolution as a result
demerger		Articles of	of inability to settle its debts,
6.Private placement of		Incorporation have	the motion must be passed at a
securities		other regulations	shareholders' meeting.
		governing the	Attorneys from the Cayman
		resolution, it shall	Islands believe that the matter
		follow the relevant	may only be implemented with
		provisions of the	an ordinary resolution or special
		Articles of	resolution adopted at the
		Incorporation.	aforementioned shareholders'
			meeting, or through a higher-
			level resolution specified in the
			Articles of Incorporation.
			Hence, the part of Subparagraph
			5 related to corporate
			dissolution is provided in
			Article 33 of the Articles of
			Incorporation, stating that if the
			company motions to undergo
			voluntary dissolution as a result
			of being unable to settle its
			debts, the motion shall be
			resolved through a
			supermajority resolution at a
			shareholders' meeting (Article
			33(a)); if the company motions
			to undergo voluntary dissolution for other reasons, then the
			motion shall be resolved
	l	I	monon shan be resulved

Key matters related to the protection of shareholders'	Provisions in the Articles of Incorporation and	Laws of the Cayman	D.100
rights Important matters	description thereof and description thereof	Islands and description thereof	Differences
			through a special resolution (Article 33(b)). Matters regarding the number of attendants at the shareholders' meeting are specified in the provisions of Article 51 (stating that the motion may be adopted by a shareholders' meeting where the shareholders attending in person or by proxy represent a majority of the outstanding shares of the company). Additionally, for a matter related to the part of Subparagraph 5 regarding mergers, legal opinion from the Cayman Islands is that Article 233(6) of the Cayman Islands Companies Law provides that the matter can only be approved through a special resolution. Where the Articles of Incorporation have other regulations governing the resolution, it shall follow the relevant provisions of the Articles of Incorporation. Hence, the part of Subparagraph 5 related to mergers is included Article 31(c) of the Articles of Incorporation. Matters regarding the number of attendants at the shareholders' meeting are specified in the provisions of Article 51 (stating that the motion may be adopted by a shareholders' meeting where the shareholders attending in person or by proxy represent a majority of the outstanding shares of the company).
Regulations related to supervisors.	As the Company has not appointed a supervisor, there is no amendment to the Articles of Incorporation regarding this matter.	Cayman Islands Companies Law provides no special regulations governing supervisors.	As the Company has not appointed a supervisor, there is no amendment to the Articles of Incorporation regarding this matter.
5. After the power of attorney form is delivered to the company, if a shareholder intends to personally attend the shareholders' meeting or intends to exercise voting rights by correspondence or electronic means, the shareholder shall provide, two days prior to the convening of the shareholders' meeting, a written notice to the company to revoke the power of attorney. Where the shareholder fails to revoke the power of attorney after the specified	Cayman Islands Companies Law provides no special regulations governing power of attorney forms or collection of power of attorney forms. Provisions from Paragraph 5 are therefore included in Article 62A of the Articles of Incorporation.	Cayman Islands Companies Law provides no special regulations governing power of attorney forms or collection of power of attorney forms.	Legal opinion from the Cayman Islands states that under Common Law, a person may revoke his/her proxy by attending the meeting in person. The provisions of Paragraph 5 may not be enforceable.

V	D	I	
Key matters related to the protection of shareholders' rights	Provisions in the Articles of Incorporation and description thereof	Laws of the Cayman Islands and description thereof	Differences
Important matters period, the voting rights exercised by an attending	and description thereof		
	The Articles of	Covmon Islands	Lagal aninian from Cayman
proxy shall prevail. 1. Shareholder(s) who has/have been continuously holding 1% or more of the total number of the outstanding shares of the Company over six months may request in writing the supervisors of the Company to institute, for the Company, an action against a director of the Company, and Taiwan Taipei District Court may be the court of jurisdiction for the first instance. 2. Where the supervisor does not initiate litigation when a period of 30 days has passed after the shareholder makes the request, the shareholder may initiate litigation against the Company. The court of first instance shall be Taiwan Taipei District Court.	The Articles of Incorporation of the Cayman Islands does not have any special request or prohibitions on this matter. Also, Silergy did not appoint any supervisor, but has established an audit committee. In accordance with Tai-Zheng-Shang No. 1011702189 of the Taiwan Stocks Exchange (TWSE) on July 27, 2012, a company shall replace a supervisor with an independent director serving in an audit committee. Hence, parts of Paragraphs 1 and 2 relating to supervisors are replaced with independent directors of the audit committee, and included in Article 123 of the Articles of Incorporation. A court with jurisdiction (including Taiwan Taipei District Court) shall be the competent court. Legal opinion from the Cayman Islands states that Article 123 of the Articles of Incorporation must fulfill the statutory regulations of the Cayman Islands. According to the laws of the Cayman Islands, a director is not obliged to initiate, when receiving a request from a shareholder holding 3% or more shares, a litigation against another director if the said director believes that the litigation does not benefit the company.	Cayman Islands Companies Law provides neither special requirements nor restrictions regarding this item. According to the Cayman Islands laws, a shareholder may initiate a litigation on behalf of the company with the following conditions: (A) where an act is a legal violation or trespasses an authorized scope of a company, and cannot be ratified by the shareholder; or (B) where an act is a fraud against a minority of shareholders (in other words, the target seeking legal redress through litigation will be a major shareholder, and the major shareholder is a plaintiff who will not allow the company to adopt non-interference with respect to the litigation seeking legal redress; where the litigation is initiated for this Subparagraph, then a proof of fraud and the violator implementing such act exerts a controlling right over the company must be provided A court of the Cayman Islands is inclined to not interfere with internal activities of a company where the act is within the authorized scope of the company, or has trespassed the authorized scope but can still be ratified by the shareholders and fulfills the intent of a	Legal opinion from Cayman Islands states that although the Articles of Incorporation specify that the directors and company bear joint and several liabilities, the legal perspective is that a third party still cannot directly initiate a point of law against a director.
		majority of shareholders.	
1. A company director shall act diligently and take due care of the company as a good administrator in conducting the business operation of the company; if he/she has acted contrary to this provision,	Taking into consideration the legal opinions from the Cayman Islands (refer to the left column for details), the provisions of Paragraphs 1, 2, and 3 are included within Article 97A of the Articles of	As per the Cayman Islands Companies Law, a director has fiduciary duties to the company. If the director violates the said fiduciary duties and where the said	According to the Cayman Islands laws, where a director, in the course of performing business operations, damages a third party, the third party may request damage payments from the company. The company may, in response, request the
shall be liable for the	Association.	violation damages the	director to compensate the loss

Key matters related to the protection of shareholders' rights Important matters	Provisions in the Articles of Incorporation and description thereof and description thereof	Laws of the Cayman Islands and description thereof	Differences
damages sustained by the company there-from. If the said act is implemented by the director himself or herself, or another party, the board of shareholders may resolve and consider an earning received from the said act as an earning of the company. 2. Where a director has, in the course of conducting business operations, violated any provision of the applicable laws and thus caused damage to	and description thereof	company, the court may rule the director to bear liabilities for compensating the damage.	incurred by the company. Although the Articles of Incorporation specify that the directors and company bear joint and several liabilities, the legal perspective of the Cayman Islands is that a third party still cannot directly initiate a point of law against a director.
another party, he/she shall be liable for the damages to be sustained by the company there-from. 3. A managerial officer and supervisor when acting within the scope of their duties, shall bear the same liabilities as a company director.			

Chapter IX Any event which has a material impact on the shareholders' equity or on prices of securities as specified in Article 36, Paragraph 2, Subparagraph 2 of the Securities and Exchange Act that have occurred in the past year up to the publication date of this report:

None.

Silergy Corp. (Incorporated in the Cayman Islands) and Subsidiaries

Consolidated Financial Statements for the Years Ended December 31, 2021 and 2020 and Independent Auditors' Report

INDEPENDENT AUDITORS' REPORT

The Board of Directors and Shareholders Silergy Corp.

Opinion

We have audited the accompanying consolidated financial statements of Silergy Corp. and its subsidiaries (collectively referred to as the "Company"), which comprise the consolidated balance sheets as of December 31, 2021 and 2020, and the consolidated statements of comprehensive income, changes in equity and cash flows for the years then ended, and the notes to the consolidated financial statements, including a summary of significant accounting policies.

In our opinion, the accompanying consolidated financial statements present fairly, in all material respects, the consolidated financial position of the Company as of December 31, 2021 and 2020, and its consolidated financial performance and its consolidated cash flows for the years then ended in accordance with the Regulations Governing the Preparation of Financial Reports by Securities Issuers, and International Financial Reporting Standards (IFRS), International Accounting Standards (IAS), IFRIC Interpretations (IFRIC), and SIC Interpretations (SIC) endorsed and issued into effect by the Financial Supervisory Commission of the Republic of China.

Basis for Opinion

We conducted our audits in accordance with the Regulations Governing Auditing and Attestation of Financial Statements by Certified Public Accountants and auditing standards generally accepted in the Republic of China. Our responsibilities under those standards are further described in the Auditors' Responsibilities for the Audit of the Consolidated Financial Statements section of our report. We are independent of the Company in accordance with The Norm of Professional Ethics for Certified Public Accountant of the Republic of China, and we have fulfilled our other ethical responsibilities in accordance with these requirements. We believe that the audit evidence we have obtained is sufficient and appropriate to provide a basis for our opinion.

Key Audit Matters

Key audit matters are those matters that, in our professional judgment, were of most significance in our audit of the consolidated financial statements for the year ended December 31, 2021. These matters were addressed in the context of our audit of the consolidated financial statements as a whole, and in forming our opinion thereon, and we do not provide a separate opinion on these matters.

Key audit matters for the Company's consolidated financial statements for the year ended December 31, 2021 is stated as follows:

Occurrence of Sales Revenue for Specific Customers

The sales revenue amounted NT\$21,488,658 thousand for the year ended December 31, 2021. The revenue of specific agents had grown significantly and the sales amount was significant, thus the occurrence of sales revenue for specific agents was identified as the key audit matter.

The audit procedures developed for this key audit matter were as follows:

- 1. Understood and evaluated operating procedure and internal control related to revenue recognition. Test the design and implementation effectiveness of the control.
- 2. Sampled and tested sales transactions from specific agents, whose sales revenue had grown significantly, by inspecting orders, delivery documents, receipt of payment and sending confirmation letters in order to validate the occurrence of sales revenue.
- 3. Confirmed whether there were any material sales returns and discounts, and supporting documents for the year ended December 31, 2021 and subsequent period.

Responsibilities of Management and Those Charged with Governance for the Consolidated Financial Statements

Management is responsible for the preparation and fair presentation of the consolidated financial statements in accordance with the Regulations Governing the Preparation of Financial Reports by Securities Issuers, and International Financial Reporting Standards (IFRS), International Accounting Standards (IAS), IFRIC Interpretations (IFRIC), and SIC Interpretations (SIC) endorsed and issued into effect by the Financial Supervisory Commission of the Republic of China, and for such internal control as management determines is necessary to enable the preparation of consolidated financial statements that are free from material misstatement, whether due to fraud or error.

In preparing the consolidated financial statements, management is responsible for assessing the Company's ability to continue as a going concern, disclosing, as applicable, matters related to going concern and using the going concern basis of accounting unless management either intends to liquidate the Company or to cease operations, or has no realistic alternative but to do so.

Those charged with governance, (including members of the Audit Committee) are responsible for overseeing the Company's financial reporting process.

Auditors' Responsibilities for the Audit of the Consolidated Financial Statements

Our objectives are to obtain reasonable assurance about whether the consolidated financial statements as a whole are free from material misstatement, whether due to fraud or error, and to issue an auditors' report that includes our opinion. Reasonable assurance is a high level of assurance, but is not a guarantee that an audit conducted in accordance with the auditing standards generally accepted in the Republic of China will always detect a material misstatement when it exists. Misstatements can arise from fraud or error and are considered material if, individually or in the aggregate, they could reasonably be expected to influence the economic decisions of users taken on the basis of these consolidated financial statements.

As part of an audit in accordance with the auditing standards generally accepted in the Republic of China, we exercise professional judgment and maintain professional skepticism throughout the audit. We also:

- 1. Identify and assess the risks of material misstatement of the consolidated financial statements, whether due to fraud or error, design and perform audit procedures responsive to those risks, and obtain audit evidence that is sufficient and appropriate to provide a basis for our opinion. The risk of not detecting a material misstatement resulting from fraud is higher than for one resulting from error, as fraud may involve collusion, forgery, intentional omissions, misrepresentations, or the override of internal control.
- 2. Obtain an understanding of internal control relevant to the audit in order to design audit procedures that are appropriate in the circumstances, but not for the purpose of expressing an opinion on the effectiveness of the Company's internal control.
- 3. Evaluate the appropriateness of accounting policies used and the reasonableness of accounting estimates and related disclosures made by management.
- 4. Conclude on the appropriateness of management's use of the going concern basis of accounting and, based on the audit evidence obtained, whether a material uncertainty exists related to events or conditions that may cast significant doubt on the Company's ability to continue as a going concern. If we conclude that a material uncertainty exists, we are required to draw attention in our auditors' report to the related disclosures in the consolidated financial statements or, if such disclosures are inadequate, to modify our opinion. Our conclusions are based on the audit evidence obtained up to the date of our auditors' report. However, future events or conditions may cause the Company to cease to continue as a going concern.
- 5. Evaluate the overall presentation, structure and content of the consolidated financial statements, including the disclosures, and whether the consolidated financial statements represent the underlying transactions and events in a manner that achieves fair presentation.
- 6. Obtain sufficient and appropriate audit evidence regarding the financial information of entities or business activities within the Company to express an opinion on the consolidated financial statements. We are responsible for the direction, supervision, and performance of the Company audit. We remain solely responsible for our audit opinion.

We communicate with those charged with governance regarding, among other matters, the planned scope and timing of the audit and significant audit findings, including any significant deficiencies in internal control that we identify during our audit.

We also provide those charged with governance with a statement that we have complied with relevant ethical requirements regarding independence, and to communicate with them all relationships and other matters that may reasonably be thought to bear on our independence, and where applicable, related safeguards.

From the matters communicated with those charged with governance, we determine those matters that were of most significance in the audit of the consolidated financial statements for the year ended December 31, 2021 and are therefore the key audit matters. We describe these matters in our auditors' report unless law or regulation precludes public disclosure about the matter or when, in extremely rare circumstances, we determine that a matter should not be communicated in our report because the adverse consequences of doing so would reasonably be expected to outweigh the public interest benefits of such communication.

The engagement partners on the audit resulting in this independent auditors' report are Ming-Yen Chien and Cheng-Chun Chiu.

Deloitte & Touche Taipei, Taiwan Republic of China

March 10, 2022

Notice to Readers

The accompanying consolidated financial statements are intended only to present the consolidated financial position, financial performance and cash flows in accordance with accounting principles and practices generally accepted in the Republic of China and not those of any other jurisdictions. The standards, procedures and practices to audit such consolidated financial statements are those generally applied in the Republic of China.

For the convenience of readers, the independent auditors' report and the accompanying consolidated financial statements have been translated into English from the original Chinese version prepared and used in the Republic of China. If there is any conflict between the English version and the original Chinese version or any difference in the interpretation of the two versions, the Chinese-language independent auditors' report and consolidated financial statements shall prevail.

CONSOLIDATED BALANCE SHEETS DECEMBER 31, 2021 AND 2020 (In Thousands of New Taiwan Dollars)

CLREENT ASSETS		2021		2020	
CURRENT ASSETS	ASSETS		0/0		%
Cash and eath coptivalents (Notes 4 and 6) \$11,614,256 44 \$2,248,146 47 Financial assets at micrited out - carrent (Notes 4 and 8) \$1,269,56 52,209,66 1.0 \$2,200,66 1.0 \$1,200,67 1.0 \$1,200,67 1.0 \$1,200,67 1.0 \$1,200,67 1.0 \$1,200,67 1.0 \$1,200,67 1.0 \$1,200,67 1.0 \$1,200,67 1.0 \$1,200,67 1.0 \$1,200,67 1.0 \$1,200,67 1.0 \$1,200,67 1.0 \$1,200,67 1.0 \$1,200,67 1.0 \$1,200,67 1.0 \$1,200,67 1.0 \$1,200,67 1.0 \$1,200,67 1.0 \$1,200,67 1.0 \$1,200,67 1.0 \$1,200,67 1.0 \$1,200,67 1.0 \$1,200,67 1.0 \$1,200,67 1.0 \$1,200,67 1.0 \$1,200,67 1.0 \$1,200,67 1.0 \$1,200,67 1.0 \$1,200,67 1.0 \$1,200,67 1.0 \$1,200,67 1.0 \$1,200,67 1.0 \$1,200,67 1.0 \$1,200,67 1.0 \$1,200,67 1.0 \$1,200,67 1.0 \$1,200,67 1.0 \$1,200,67 1.0 \$1,200,67 1.0 \$1,200,67 1.0 \$1,200,67 1.0 \$1,200,67 1.0 \$1,200,67 1.0 \$1,200,67 1.0 \$1,200,67 1.0 \$1,200,67 1.0 \$1,200,67 1.0 \$1,200,67 1.0 \$1,200,67 1.0 \$1,200,67 1.0 \$1,200,67 1.0 \$1,200,67 1.0 \$1,200,67 1.0 \$1,200,67 1.0 \$1,200,67 1.0 \$1,200,67 1.0 \$1,200,67 1.0 \$1,200,67 1.0 \$1,200,67 1.0 \$1,200,67 1.0 \$1,200,67 1.0 \$1,200,67 1.0 \$1,200,67 1.0 \$1,200,67 1.0 \$1,200,67 1.0 \$1,200,67 1.0 \$1,200,67 1.0 \$1,200,67 1.0 \$1,200,67 1.0 \$1,200,67 1.0 \$1,200,67 1.0 \$1,200,67 1.0 \$1,200,67 1.0 \$1,200,67 1.0 \$1,200,67 1.0 \$1,200,67 1.0 \$1,200,67 1.0 \$1,200,67 1.0 \$1,200,67 1.0 \$1,200,67 1.0 \$1,200,67 1.0 \$1,200,67 1.0 \$1,200,67 1.0 \$1,200,67 1.0 \$1,200,67 1.0 \$1,200,67 1.0 \$1,200,67 1.0 \$1,200,67 1.0 \$1,200,67 1.0 \$1,200,67 1.0 \$1,200,67 1.0 \$1,200,67 1.0 \$1,200,67 1.0 \$1,200,67 1.0 \$1,200,67 1.0 \$1,200,67 1.0 \$1,200,67 1.0 \$1,200,67 1.0 \$1,200,67 1.0 \$1,200,67 1.0 \$1,200,67 1.0 \$1,200,67 1.0 \$1,200,67 1.0			, -		, -
Financial assets at amortized cost - current (Notes 4 and 5) 1,246,736 5 220,066 1, 1,016,1757 5 1,016,1757 5 1,016,1757 5 1,016,1757 5 1,016,1757 5 1,016,1757 5 1,016,1757 5 1,016,1757 5 1,016,1757 5 1,016,1757 5 1,016,1757 5 1,016,1757 5 1,016,1757 5 1,016,1757 5 1,016,1757 5 1,016,1757 5 1,016,1757 5 1,016,1757 5 1,016,1757 5 1,016,1757 5 1,016,1757 5 1,016,1757 5 1,016,1757 5 1,016,1757 5 1,016,1757 5 1,015,1757 5 1,015,1757 5 1,015,1757 5 1,015,1757 5 1,015,1757 5 1,015,1757 5 1,015,1757 5 1,015,1757 5 1,015,1757 5 1,015,1757 5 1,015,1757 5 1,015,1757 5 1,015,1757 5 1,015,1757 5 1,015,1757 5 1,015,1757 5 1,015,1757 5 1,015,1757 5 1,015,1757 5 1,015,1757 5 1,015,1757 5 1,015,1757 5 1,015,1757 5 1,015,1757 5 1,015,1757 5 1,015,1757 5 1,015,1757 5 1,015,1757 5 1,015,1757 5 1,015,1757 5 1,015,1757 5 1,015,1757 5 1,015,1757 5 1,015,1757 5 1,015,1757 5 1,015,1757 5 1,015,1757 5 1,015,1757 5 1,015,1757 5 1,015,1757 5 1,015,1757 5 1,015,1757 5 1,015,1757 5 1,015,1757 5 1,015,1757 5 1,015,1757 5 1,015,1757 5 1,015,1757 5 1,015,1757 5 1,015,1757 5 1,015,1757 5 1,015,1757 5 1,015,1757 5 1,015,1757 5 1,015,1757 5 1,015,1757 5 1,015,1757 5 1,015,1757 5 1,015,1757 5 1,015,1757 5 1,015,1757 5 1,015,1757 5 1,015,1757 5 1,015,1757 5 1,015,1757 5 1,015,1757 5 1,015,1757 5 1,015,1757 5 1,015,1757 5 1,015,1757 5 1,015,1757 5 1,015,1757 5 1,015,1757 5 1,015,1757 5 1,015,1757 5 1,015,1757 5 1,015,1757 5 1,015,1757 5 1,015,1757 5 1,015,1757 5 1,015,1757 5 1,015,1757 5 1,015,1757 5 1,015,1757 5 1,015,1757 5 1,015,1757 5 1,015,1757 5 1,015,1757 5 1,015,1757 5 1,015,1757 5		0.11.614.226	4.4	Ø 0.240.146	47
Accounts receivable, net (Notes 4, 9 and 27)					
Content Cont					
Inventories (Notes 4, 5, 1 and 26)					
Total current assets			10		12
Non-CURRENT ASSETS	Prepayments (Note 18)	446,083	2	152,899	1
Non-CURRENT ASSETS	T . 1	10.066.440	60	12.025.606	
Financial assets at fair value through profit or loss -non-current (Notes 4, 5 and 7) \$84,729 \$3 \$29,340 \$3 \$10 \$29,450 \$3 \$3 \$10 \$1,71,287 \$6 \$1,190,161 \$6 \$1,190,161 \$6 \$1,190,161 \$6 \$1,190,161 \$6 \$1,190,161 \$6 \$1,190,161 \$6 \$1,190,161 \$6 \$1,190,161 \$6 \$1,190,161 \$6 \$1,190,161 \$6 \$1,190,161 \$6 \$1,190,161 \$6 \$1,190,161 \$6 \$1,190,161 \$6 \$1,190,161 \$6 \$1,190,161 \$6 \$1,190,161 \$6 \$1,190,161 \$6 \$1,190,161 \$6 \$1,190,161 \$6 \$1,190,161 \$6 \$1,190,161 \$6 \$1,190,161 \$6 \$1,190,161 \$6 \$6 \$1,190,161 \$6 \$6 \$6 \$6 \$6 \$6 \$6	Total current assets	18,066,449	68	13,035,606	
Financial assets at fair value through profit or loss -non-current (Notes 4, 5 and 7) \$84,729 \$3 \$29,340 \$3 \$10 \$29,450 \$3 \$3 \$10 \$1,71,287 \$6 \$1,190,161 \$6 \$1,190,161 \$6 \$1,190,161 \$6 \$1,190,161 \$6 \$1,190,161 \$6 \$1,190,161 \$6 \$1,190,161 \$6 \$1,190,161 \$6 \$1,190,161 \$6 \$1,190,161 \$6 \$1,190,161 \$6 \$1,190,161 \$6 \$1,190,161 \$6 \$1,190,161 \$6 \$1,190,161 \$6 \$1,190,161 \$6 \$1,190,161 \$6 \$1,190,161 \$6 \$1,190,161 \$6 \$1,190,161 \$6 \$1,190,161 \$6 \$1,190,161 \$6 \$1,190,161 \$6 \$1,190,161 \$6 \$6 \$1,190,161 \$6 \$6 \$6 \$6 \$6 \$6 \$6	NON-CURRENT ASSETS				
Property, plant and equipment (Notes 4 and 13)	Financial assets at fair value through profit or loss - non-current (Notes 4, 5 and 7)	3,004,196	11	1,638,644	8
Right-of-size assets (Notes 4 and 14)				/	
Investment properties (Notes 4 and 15)					
South 1,70,260 5 1,824,929 9 9 1,821,000 5 1,824,929 9 9 1,821,000 3 3 3,53,00 4 5 5 5 5 5 5 5 5 5					
Potentianglika assets (Notes 4, 17 and 28)					
Perform tax assets (Notes 4 and 25)					
Refinable deposits (Note 32) Note of the Company (Note 18) 1					
Total non-current assets 8,576,692 32 6,831,680 34	Refundable deposits (Note 32)		1		-
Total non-current assets 8,576,692 32 6,831,680 30	,	889	-		-
Note	Long-term prepayments (Note 18)	18,609		40,229	
Note	T.4.1	9.576.602	22	(921 (90	2.4
CURRENT LIABILITIES	Total non-current assets	8,3/6,692	32	6,831,080	
CURRENT LIABILITIES	TOTAL	\$ 26,643,141	100	\$ 19.867.286	100
CURRENT LIABILITIES					
Financial liabilities at fair value through profit or loss - current (Note 7)	LIABILITIES AND EQUITY				
Financial liabilities at fair value through profit or loss - current (Note 7)	CURRENT LIARII ITIES				
Accounts payable (Note 19)		\$ 21 929	_	s -	_
Accounts payables related parties (Note 31)		, , ,	3		3
Current tax liabilities (Note 25)		7,784	-	1,720	-
Case liabilities current (Notes 4 and 14) 46,191 - 36,793 - 46,350 - 46,350 - 46,350 - 46,350 - 46,350 - 46,350 - 46,350 - 46,350 - 46,350 - 46,350 - 46,350 - 46,350 - 46,350 - 46,350 - 46,350 - 46,350 - 46,350 - 7 - 7 - 7 - 7 - 7 - 7 - 7 - 7 - 7 - 7 - 7 - 7 - 7 - 7 - 7 - 7 - 7 - 7 - 7 - 7 - 7 - 7 - 7 - 7 - 7 - 7 - 7 - 7 - 7 - 7 - 7 - 7 - 7 - 7 - 7 - 7 - 7 - 7 - 7 - 7 - 7 - 7 - 7 - 7 - 7 - 7 - 7 - 7 - 7 - 7 - 7 - 7 - 7 - 7 - 7 - 7 - 7 - 7 - 7 - 7 - 7 - 7 - 7 - 7 - 7 - 7 - 7 - 7 - 7 - 7 - 7 - 7 - 7 - 7 - 7 - 7 - 7 - 7 - 7 - 7 - 7 - 7 - 7 - 7 - 7 - 7 - 7 - 7 - 7 - 7 - 7 - 7 - 7 - 7 - 7 - 7 - 7 - 7 - 7 - 7 - 7 - 7 - 7 - 7 - 7 - 7 - 7 - 7 - 7 - 7 - 7 - 7 - 7 - 7 - 7 - 7 - 7 - 7 - 7 - 7 - 7 - 7 - 7 - 7 - 7 - 7 - 7 - 7 - 7 - 7 - 7 - 7 - 7 - 7 - 7 - 7 - 7 - 7 - 7 - 7 - 7 - 7 - 7 - 7 - 7 - 7 - 7 - 7 - 7 - 7 - 7 - 7 - 7 - 7 - 7 - 7 - 7 - 7 - 7 - 7 - 7 - 7 - 7 - 7 - 7 - 7 - 7 - 7 - 7 - 7 - 7 - 7 - 7 - 7 - 7 - 7 - 7 - 7 - 7 - 7 - 7 - 7 - 7 - 7 - 7 - 7 - 7 - 7 - 7 - 7 - 7 - 7 - 7 - 7 - 7 - 7 - 7 - 7 - 7 - 7 - 7 - 7 - 7 - 7 - 7 - 7 - 7 - 7 - 7 - 7 - 7 - 7 - 7 - 7 - 7 - 7 - 7 - 7 - 7 - 7 - 7 - 7 - 7 - 7 - 7 - 7 - 7 - 7 - 7 - 7 - 7 - 7 - 7 - 7 - 7 - 7 - 7 - 7 - 7 - 7 - 7 - 7 - 7 - 7 - 7 - 7 - 7 - 7 - 7 - 7 - 7 - 7 - 7 - 7 - 7 - 7 - 7 - 7 - 7 - 7 - 7 - 7 - 7 - 7 - 7 - 7 - 7 - 7 - 7 - 7 - 7 - 7 - 7 - 7 - 7 - 7 - 7 - 7 - 7 - 7 - 7 - 7 - 7 - 7 - 7 - 7 - 7 - 7 - 7 - 7 - 7 - 7 - 7 - 7 - 7 - 7 - 7 - 7 - 7					4
Other current liabilities (Notes 20 and 23) 49,299 - 46,350 - Total current liabilities 2,342,784 9 1,421,566 7 NON-CURRENT LIABILITIES 16,599 - 33,376 - Deferred tax liabilities of the Notes 4 and 25) 19,420 - 10,886 - Lease liabilities - non-current (Notes 4 and 14) 33,091 - 40,759 1 Guarantee deposits 33,295 - 10,095 - Total non-current liabilities 122,405 - 95,116 1 Total non-current liabilities 2,465,189 9 1,516,682 8 EQUITY ATTRIBUTABLE TO OWNERS OF THE COMPANY (Notes 4,22 and 27) 3 35,295 - 95,116 1 Common shares 943,567 4 929,014 5 2 2,256,486 35 7,799,136 39 Retained earnings 996,568 4 996,568 5 5 5 5 5 5 5 5 5 6 4					-
Total current liabilities 2,342,784 9 1,421,566 7					-
NON-CURRENT LIABILITIES Financial liabilities at fair value through profit or loss - non-current (Note 7) 16,599 - 33,376 - 10,886 - 10,886 - 10,886 - 10,886 - 10,886 - 10,886 - 10,886 - 10,886 - 10,886 - 10,886 - 10,886 - 10,886 - 10,886 - 10,886 - 10,886 - 10,886 - 10,886 - 10,886 - 10,886 - 10,886 - 10,886 - 10,886 - 10,886 - 10,886 - 10,886 - 10,886 - 10,886 - 10,886 - 10,886 - 10,886 - 10,886 - 10,886 - 10,886 - 10,886 - 10,886 - 10,886 - 10,886 - 10,886 - 10,886 - 10,886 - 10,886 - 10,886 - 10,886 - 10,886 - 10,886 - 10,886 - 10,886 - 10,886 - 10,886 - 10,886 - 10,886 - 10,886 - 10,886 - 10,886 - 10,886 - 10,886 - 10,886 - 10,886 - 10,886 - 10,886 - 10,886 - 10,886 - 10,886 - 10,886 - 10,886 - 10,886 - 10,886 - 10,886 - 10,886 - 10,886 - 10,886 - 10,886 - 10,886 - 10,886 - 10,886 - 10,886 - 10,886 - 10,886 - 10,886 - 10,886 - 10,886 - 10,886 - 10,886 - 10,886 - 10,886 - 10,886 - 10,886 - 10,886 - 10,886 - 10,886 - 10,886 - 10,886 - 10,886 - 10,886 - 10,886 - 10,886 - 10,886 - 10,886 - 10,886 - 10,886 - 10,886 - 10,886 - 10,886 - 10,886 - 10,886 - 10,886 - 10,886 - 10,886 - 10,886 - 10,886 - 10,886 - 10,886 - 10,886 - 10,886 - 10,886 - 10,886 - 10,886 - 10,886 - 10,886 - 10,886 - 10,886 - 10,886 - 10,886 - 10,886 - 10,886 - 10,886 - 10,886 - 10,886 - 10,886 - 10,886 - 10,886 - 10,886 - 10,886 - 10,886 - 10,886 - 10,886 - 10,886 - 10,886 - 10,886 - 10,886 - 10,886 - 10,886 - 10,886 - 10,886 - 10,886 - 10,886 - 10,886 - 10,886 - 10,886 - 10,886 - 10,886 - 10,886 - 10,886 - 10,886 - 10,886 - 10,886 - 10,886 - 10,886 - 10,886 - 10,886 - 10,886 - 10,886 - 10,886 - 10,886 - 10,886 - 10,886 - 10,886 - 10,886 - 10,886 - 10,886 - 10,886 - 10,886 - 10,886 - 10,886	Other current Habilities (Notes 20 and 23)	49,299		46,330	
Financial liabilities at fair value through profit or loss - non-current (Note 7) 16,599 - 133,376 - 10,6866 - 10,6866 - 10,6866 - 10,6866 - 10,6866 - 10,6866 - 10,6866 - 10,6866 - 10,6866 - 10,6866 - 10,6866 - 10,6866 - 10,6866 - 10,6866 - 10,6866 - 10,6866 - 10,6866 - 10,6866 - 10,6866 - 10,6866 - 10,6866 - 10,6866 - 10,6866 - 10,6866 - 10,6866 - 10,6866 - 10,6866 - 10,6866 - 10,6866 - 10,6866 - 10,6866 - 10,6866 - 10,6866 - 10,6866 - 10,6866 - 10,6866 - 10,6866 - 10,6866 - 10,6866 - 10,6866 - 10,6866 - 10,6866 - 10,6866 - 10,6866 - 10,6866 - 10,6866 - 10,6866 - 10,6866 - 10,6866 - 10,6866 - 10,6866 - 10,6866 - 10,6866 - 10,6866 - 10,6866 - 10,6866 - 10,6866 - 10,6866 - 10,6866 - 10,6866 - 10,6866 - 10,6866 - 10,6866 - 10,6866 - 10,6866 - 10,6866 - 10,6866 - 10,6866 - 10,6866 - 10,6866 - 10,6866 - 10,6866 - 10,6866 - 10,6866 - 10,6866 - 10,6866 - 10,6866 - 10,6866 - 10,6866 - 10,6866 - 10,6866 - 10,6866 - 10,6866 - 10,6866 - 10,6866 - 10,6866 - 10,6866 - 10,6866 - 10,6866 - 10,6866 - 10,6866 - 10,6866 - 10,6866 - 10,6866 - 10,6866 - 10,6866 - 10,6866 - 10,6866 - 10,6866 - 10,6866 - 10,6866 - 10,6866 - 10,6866 - 10,6866 - 10,6866 - 10,6866 - 10,6866 - 10,6866 - 10,6866 - 10,6866 - 10,6866 - 10,6866 - 10,6866 - 10,6866 - 10,6866 - 10,6866 - 10,6866 - 10,6866 - 10,6866 - 10,6866 - 10,6866 - 10,6866 - 10,6866 - 10,6866 - 10,6866 - 10,6866 - 10,6866 - 10,6866 - 10,6866 - 10,6866 - 10,6866 - 10,6866 - 10,6866 - 10,6866 - 10,6866 - 10,6866 - 10,6866 - 10,6866 - 10,6866 - 10,6866 - 10,6866 - 10,6866 - 10,6866 - 10,6866 - 10,6866 - 10,6866 - 10,6866 - 10,6866 - 10,6866 - 10,6866 - 10,6866 - 10,6866 - 10,6866 - 10,6866 - 10,6866 - 10,6866 - 10,6866 - 10,6866 - 10,6866 - 10,6866 - 10,6866 - 10,68	Total current liabilities	2,342,784	9	1,421,566	7
Deferred tax liabilities (Notes 4 and 25) 19,420 10,886 - 10,886 10,886 10,886 10,886 10,886 10,886 10,886 10,886 10,886 10,886 10,886 10,886 10,886 10,886 10,886 10,886 10,886 10,886 10,886 10,886 10,886 10,886 10,886 10,886 10,886 10,886 10,886 10,886 10,886 10,886 10,886 10,886 10,886 10,886 10,886 10,886 10,886 10,886 10,886 10,886 10,886 10,886 10,886 10,886 10,886 10,886 10,886 10,886 10,886 10,886 10,886 10,886 10,886 10,886 10,886 10,886 10,886 10,886 10,886 10,886 10,886 10,886 10,886 10,886 10,886 10,886 10,886 10,886 10,886 10,886 10,886 10,886 10,886 10,886 10,886 10,886 10,886 10,886 10,886 10,886 10,886 10,886 10,886 10,886 10,886 10,886 10,886 10,886 10,886 10,886 10,886 10,886 10,886 10,886 10,886 10,886 10,886 10,886 10,886 10,886 10,886 10,886 10,886 10,886 10,886 10,886 10,886 10,886 10,886 10,886 10,886 10,886 10,886 10,886 10,886 10,886 10,886 10,886 10,886 10,886 10,886 10,886 10,886 10,886 10,886 10,886 10,886 10,886 10,886 10,886 10,886 10,886 10,886 10,886 10,886 10,886 10,886 10,886 10,886 10,886 10,886 10,886 10,886 10,886 10,886 10,886 10,886 10,886 10,886 10,886 10,886 10,886 10,886 10,886 10,886 10,886 10,886 10,886 10,886 10,886 10,886 10,886 10,886 10,886 10,886 10,886 10,886 10,886 10,886 10,886 10,886 10,886 10,886 10,886 10,886 10,886 10,886 10,886 10,886 10,886 10,886 10,886 10,886 10,886 10,886 10,886 10,886 10,886 10,886 10,886 10,886 10,886 10,886 10,886 10,886 10,886 10,886 10,886 10,886 10,886 10,886 10,886 10,886 10,886 10,886 10,886 10,886 10,886 10,886 10,886 10,886 10,886 10,886 10,886 10,886 10,886 10,886 10,886 10,886 10,886	NON-CURRENT LIABILITIES				
Lease liabilities - non-current (Notes 4 and 14) 33,091 - 40,759 1 Guarantee deposits 53,295 - 10,095 - Total non-current liabilities 122,405 - 95,116 1 Total liabilities 2,465,189 9 1,516,682 8 EQUITY ATTRIBUTABLE TO OWNERS OF THE COMPANY (Notes 4, 22 and 27) Share capital - 40,3567 4 929,014 5 Common shares 92,556,486 35 7,799,136 39 Capital surplus 996,568 4 996,568 5 Retained earnings 1,129,475 4 703,512 4 Special reserve 996,568 4 996,568 5 Special reserve 11,129,475 4 703,512 4 Total retained earnings 15,310,491 57 10,612,521 54 Other equity Exchange differences on translating foreign operations (1,461,963) (6) (1,129,475) (6) Unearned employee benefits (315,207) (1)			-		-
Guarantee deposits 53,95 - 10,095 - Total non-current liabilities 122,405 - 95,116 1 Total liabilities 2,465,189 9 1,516,682 8 EQUITY ATTRIBUTABLE TO OWNERS OF THE COMPANY (Notes 4, 22 and 27) Share capital Common shares 943,567 4 929,014 5 Capital surplus 9,256,486 35 7,799,136 39 Retained earnings 996,568 4 996,568 5 Special reserve 996,568 4 996,568 5 Special reserve 1,129,475 4 703,512 4 Unappropriated earnings 15,310,491 57 10,612,521 54 Other equity 2 15,310,491 57 10,612,521 54 Other equity (1,461,963) (6) (1,129,475) (6) Unearned employee benefits (315,207) (1) (180,211) (1) Total equity attributable to owners of the Company			-		
Total non-current liabilities 122.405 - 95,116 1 Total liabilities 2,465,189 9 1,516,682 8 EQUITY ATTRIBUTABLE TO OWNERS OF THE COMPANY (Notes 4, 22 and 27) Share capital Common shares 943,567 4 929,014 5 Capital surplus 996,568 35 7,799,136 39 Retained earnings 196,568 4 996,568 5 Special reserve 1,129,475 4 703,512 4 Unappropriated earnings 13,184,448 49 8,912,441 45 Total retained earnings 15,310,491 57 10,612,521 54 Other equity Exchange differences on translating foreign operations (1,461,963) (6) (1,129,475) (6) Unearned employee benefits (315,207) (1) (180,211) (1) Total other equity 23,733,374 89 18,030,985 91 NON-CONTROLLING INTERESTS (Notes 11 and 22) 444,578 2 319,619 1 Tot			-		1
Total liabilities 2.465,189 9 1,516,682 8 EQUITY ATTRIBUTABLE TO OWNERS OF THE COMPANY (Notes 4, 22 and 27) Share capital Share capital Common shares 943,567 4 929,014 5 Capital surplus 9,256,486 35 7,799,136 39 Retained earnings 996,568 4 996,568 5 Special reserve 1,129,475 4 703,512 4 Unappropriated earnings 13,184,448 49 8,912,441 45 Total retained earnings 15,310,491 57 10,612,521 54 Other equity 2 10,612,521 54 Exchange differences on translating foreign operations (1,461,963) (6) (1,129,475) (6) Unearned employee benefits (315,207) (1) (180,211) (1) Total other equity (2) 1,2309,686 7 NON-CONTROLLING INTERESTS (Notes 11 and 22) 444,578 2 319,619 1 Total equity 24,177,952 91	Guarantee deposits			10,093	
EQUITY ATTRIBUTABLE TO OWNERS OF THE COMPANY (Notes 4, 22 and 27) Share capital Common shares 943,567 4 929,014 5 Capital surplus 9,256,486 35 7,799,136 39 Retained earnings 996,568 4 996,568 5 Special reserve 996,568 4 703,512 4 Unappropriated earnings 13,184,448 49 8,912,441 45 Total retained earnings 15,310,491 57 10,612,521 54 Other equity Exchange differences on translating foreign operations (1,461,963) (6) (1,129,475) (6) Unearned employee benefits (315,207) (1) (180,211) (1) Total other equity (1,777,170) (7) (1,309,686) (7) Total equity attributable to owners of the Company 23,733,374 89 18,030,985 91 NON-CONTROLLING INTERESTS (Notes 11 and 22) 444,578 2 319,619 1 Total equity 18,350,604 92	Total non-current liabilities	122,405		95,116	1
Share capital 943,567 4 929,014 5 Capital surplus 9,256,486 35 7,799,136 39 Retained earnings 1,129,475 4 996,568 5 Special reserve 996,568 4 996,568 5 Special reserve 1,129,475 4 703,512 4 Unappropriated earnings 13,184,448 49 8,912,441 45 Total retained earnings 15,310,491 57 10,612,521 54 Other equity Exchange differences on translating foreign operations (1,461,963) (6) (1,129,475) (6) Unearned employee benefits (315,207) (1) (180,211) (1) Total equity attributable to owners of the Company 23,733,374 89 18,030,985 91 NON-CONTROLLING INTERESTS (Notes 11 and 22) 444,578 2 319,619 1 Total equity 24,177,952 91 18,350,604 92	Total liabilities	2,465,189	9	1,516,682	8
Common shares 943,567 4 929,014 5 Capital surplus 9,256,486 35 7,799,136 39 Retained earnings 8 8 7,799,136 39 Legal reserve 996,568 4 996,568 5 Special reserve 1,129,475 4 703,512 4 Unappropriated earnings 13,184,448 49 8,912,441 45 Total retained earnings 15,310,491 57 10,612,521 54 Other equity 8 15,310,491 57 10,612,521 54 Unearned employee benefits (1,461,963) (6) (1,129,475) (6) Unearned employee benefits (315,207) (1) (180,211) (1) Total other equity (1,777,170) (7) (1,309,686) (7) NON-CONTROLLING INTERESTS (Notes 11 and 22) 444,578 2 319,619 1 Total equity 24,177,952 91 18,350,604 92					
Capital surplus 9,256,486 35 7,799,136 39 Retained earnings 996,568 4 996,568 5 Legal reserve 996,568 4 996,568 5 Special reserve 1,129,475 4 703,512 4 Unappropriated earnings 13,184,448 49 8,912,441 45 Total retained earnings 15,310,491 57 10,612,521 54 Other equity Exchange differences on translating foreign operations (1,461,963) (6) (1,129,475) (6) Unearned employee benefits (315,207) (1) (180,211) (1) Total other equity (1,777,170) (7) (1,309,686) (7) Total equity attributable to owners of the Company 23,733,374 89 18,030,985 91 NON-CONTROLLING INTERESTS (Notes 11 and 22) 444,578 2 319,619 1 Total equity 24,177,952 91 18,350,604 92		0/12 567	1	929.014	5
Retained earnings Legal reserve 996,568 4 996,568 5 Special reserve 1,129,475 4 703,512 4 Unappropriated earnings 13,184,448 49 8,912,441 45 Total retained earnings 15,310,491 57 10,612,521 54 Other equity Exchange differences on translating foreign operations (1,461,963) (6) (1,129,475) (6) Unearned employee benefits (315,207) (1) (180,211) (1) Total other equity (1,777,170) (7) (1,309,686) (7) Total equity attributable to owners of the Company 23,733,374 89 18,030,985 91 NON-CONTROLLING INTERESTS (Notes 11 and 22) 444,578 2 319,619 1 Total equity 24,177,952 91 18,350,604 92			35		39
Legal reserve 996,568 4 996,568 5 Special reserve 1,129,475 4 703,512 4 Unappropriated earnings 13,184,448 49 8,912,441 45 Total retained earnings 15,310,491 57 10,612,521 54 Other equity 20,000 10,000 10,000 10,000 10,000 10,000 10,000 10,000 10,000 10,000 10,000 10,000 10,000 10,000 10,000 10,000 10,000 10,000 10,000 10,000 10,000 10,000 10,000 10,000 10,000 10,000 10,000 10,000 10,000 10,000 10,000 10,000 10,000 10,000 10,000 10,000 10,000 10,000 10,000 10,000 10,000 10,000 10,000 10,000 10,000 10,000 10,000 10,000 10,000 10,000 10,000 10,000 10,000 10,000 10,000 10,000 10,000 10,000 10,000 10,000 10,000 10,000 10,000 10,000 10,000 10,000					
Unappropriated earnings 13,184,448 49 8,912,441 45 Total retained earnings 15,310,491 57 10,612,521 54 Other equity 8,912,441 45 57 10,612,521 54 Exchange differences on translating foreign operations (1,461,963) (6) (1,129,475) (6) Uncarned employee benefits (315,207) (1) (180,211) (1) Total other equity (1,777,170) (7) (1,309,686) (7) Total equity attributable to owners of the Company 23,733,374 89 18,030,985 91 NON-CONTROLLING INTERESTS (Notes 11 and 22) 444,578 2 319,619 1 Total equity 24,177,952 91 18,350,604 92		996,568	4	996,568	5
Total retained earnings 15,310,491 57 10,612,521 54 Other equity Exchange differences on translating foreign operations (1,461,963) (6) (1,129,475) (6) Unearned employee benefits (315,207) (1) (180,211) (1) Total other equity (1,777,170) (7) (1,309,686) (7) Total equity attributable to owners of the Company 23,733,374 89 18,030,985 91 NON-CONTROLLING INTERESTS (Notes 11 and 22) 444,578 2 319,619 1 Total equity 24,177,952 91 18,350,604 92					
Other equity Control of the control of the company Control of the control of the company Control of the comp					
Exchange differences on translating foreign operations (1,461,963) (6) (1,129,475) (6) Uncarned employee benefits (315,207) (1) (180,211) (1) Total other equity (1,777,170) (7) (1,309,686) (7) Total equity attributable to owners of the Company 23,733,374 89 18,030,985 91 NON-CONTROLLING INTERESTS (Notes 11 and 22) 444,578 2 319,619 1 Total equity 24,177,952 91 18,350,604 92		15,310,491	57	10,612,521	54
Unearned employee benefits Total other equity (315,207) (1) (180,211) (1) (180,211) (1) (1,309,686) (7) Total equity attributable to owners of the Company 23,733,374 89 18,030,985 91 NON-CONTROLLING INTERESTS (Notes 11 and 22) 444,578 2 319,619 1 Total equity 24,177,952 91 18,350,604 92		(1.461.963)	(6)	(1 129 475)	(6)
Total other equity (1,777,170) (7) (1,309,686) (7) Total equity attributable to owners of the Company 23,733,374 89 18,030,985 91 NON-CONTROLLING INTERESTS (Notes 11 and 22) 444,578 2 319,619 1 Total equity 24,177,952 91 18,350,604 92					
NON-CONTROLLING INTERESTS (Notes 11 and 22) 444,578 2 319,619 1 Total equity 24,177,952 91 18,350,604 92					
Total equity <u>24,177,952</u> <u>91</u> <u>18,350,604</u> <u>92</u>	Total equity attributable to owners of the Company	23,733,374	89	18,030,985	91
	NON-CONTROLLING INTERESTS (Notes 11 and 22)	444,578	2	319,619	1
TOTAL <u>\$ 26,643,141</u> <u>100</u> <u>\$ 19,867,286</u> <u>100</u>	Total equity	24,177,952	91	18,350,604	92
	TOTAL	<u>\$ 26,643,141</u>	100	<u>\$ 19,867,286</u>	100

The accompanying notes are an integral part of the consolidated financial statements.

CONSOLIDATED STATEMENTS OF COMPREHENSIVE INCOME FOR THE YEARS ENDED DECEMBER 31, 2021 AND 2020

(In Thousands of New Taiwan Dollars, Except Earnings Per Share)

	2021		2020	
	Amount	%	Amount	%
OPERATING REVENUE, NET (Note 23)	\$ 21,506,066	100	\$ 13,876,445	100
OPERATING COSTS (Notes 10, 24, 28 and 31)	10,050,220	<u>47</u>	7,204,323	52
GROSS PROFIT	11,455,846	53	6,672,122	<u>48</u>
OPERATING EXPENSES (Notes 4, 9, 21, 24 and 31) Selling and marketing expenses General and administrative expenses Research and development expenses Expected credit loss	968,160 665,320 3,202,832 198	4 3 15	738,991 712,877 2,161,121 722	5 5 16
Total operating expenses	4,836,510	22	3,613,711	<u>26</u>
OTHER OPERATING INCOME AND EXPENSES, NET (Notes 13 and 23)	<u>16,716</u>		50,503	_
PROFIT FROM OPERATIONS	6,636,052	<u>31</u>	3,108,914	22
NON-OPERATING INCOME AND EXPENSES Interest income Other income (Note 24) Foreign exchange loss, net (Notes 4 and 33) Interest expenses (Note 24) Gain on disposal of investments Miscellaneous expenses Impairment loss (Note 16) Gain on financial instruments at fair value through profit or loss (Note 30) Share of loss of associates (Note 12) Total non-operating income and expenses	69,833 213,356 (101,074) (1,096) 7,722 (40,617) (412,103) 66,223 (25,536) (223,292)	1 - - - (2) - - (1)	66,491 226,536 (98,111) (981) 308,371 (51,918) (334,101) 234,348 (134,754) 215,881	2 (1) - 2 - (2) 2 - (1) 2
PROFIT BEFORE INCOME TAX	6,412,760	30	3,324,795	24
INCOME TAX EXPENSE (Notes 4 and 25)	(615,430)	<u>(3</u>)	(83,000)	_(1)
NET PROFIT FOR THE YEAR	5,797,330	27	3,241,795 (Cor	23 ntinued)

CONSOLIDATED STATEMENTS OF COMPREHENSIVE INCOME FOR THE YEARS ENDED DECEMBER 31, 2021 AND 2020

(In Thousands of New Taiwan Dollars, Except Earnings Per Share)

	2021		2020	
	Amount	%	Amount	%
OTHER COMPREHENSIVE LOSS (Notes 4, 21, 22 and 25) Items that will not be reclassified subsequently to profit or loss: Exchange differences arising on translation to the				
presentation currency Remeasurement of defined benefit plans Items that may be reclassified subsequently to profit or loss: Exchange differences on translating foreign	\$ (583,859) (117)	(3)	\$ (889,929) (167)	(6)
operations Share of the other comprehensive (loss) income of associates accounted for using the equity	250,413	1	417,740	3
method	(4,885)	_	46,735	-
Other comprehensive loss for the year, net of income tax	(338,448)	<u>(2</u>)	(425,621)	(3)
TOTAL COMPREHENSIVE INCOME FOR THE YEAR	\$ 5,458,882	<u>25</u>	\$ 2,816,174	
NET PROFIT ATTRIBUTABLE TO: Owners of the Company Non-controlling interests	\$ 5,733,776 63,554	27 	\$ 3,278,478 (36,683)	23
	\$ 5,797,330	<u>27</u>	<u>\$ 3,241,795</u>	23
TOTAL COMPREHENSIVE INCOME ATTRIBUTABLE TO:				
Owners of the Company Non-controlling interests	\$ 5,401,171 57,711	25 	\$ 2,851,708 (35,534)	
	\$ 5,458,882	<u>25</u>	\$ 2,816,174	<u>20</u>
EARNINGS PER SHARE (Note 26) Basic Diluted	\$61.51 \$57.72		\$35.72 \$34.01	

The accompanying notes are an integral part of the consolidated financial statements.

(Concluded)

CONSOLIDATED STATEMENTS OF CHANGES IN EQUITY FOR THE YEARS ENDED DECEMBER 31, 2021 AND 2020 (In Thousands of New Taiwan Dollars)

					Equity Attrib	Equity Attributable to Owners of the Company	Company .						
								Other	Other Equity (Notes 22 and 27)	27)			
					Retained Earnings (Note 22)	igs (Note 22)		Differences on				Non-controlling	
	Share Capit Number of Shares	Share Capital (Note 22) of Shares Amount	Capital Surplus (Notes 22 and 27)	Legal Reserve	Special Reserve	Unappropriated Earnings	Total	Translating Foreign Operations	Unearned Employee Benefits	Total	Total	Interests (Notes 11 and 22)	Total Equity
BALANCE AT JANUARY 1, 2020	91,481	\$ 914,802	\$ 6,752,006	\$ 763,980	\$ 237,236	\$ 7,019,735	\$ 8,020,951	\$ (703,512)	\$ (136,158)	\$ (839,670)	\$ 14,848,089	\$ 356,696	\$ 15,204,785
Appropriation of the 2019 earnings Legal reserve Special reserve Cash dividends distributed by Slergy Corp.	1 1 1			232,588	466,276	(232,588) (466,276) (686,101)	(101,086)		1 1 1		. (686,101)		. (101,889)
				232,588	466,276	(1.384,965)	(686,101)				(686,101)		(686,101)
Changes in percentage of ownership interests in subsidiaries			1,543								1,543	(1.543)	
Changes in capital surplus from investments in associates accounted for using the equity method			2,984								2,984		2,984
Recognition of employee share options by Silergy Corp.			306,810								306,810		306,810
Net profit for the year ended December 31, 2020					,	3,278,478	3,278,478			,	3,278,478	(36,683)	3,241,795
Other comprehensive income (loss) for the year ended December 31, 2020, net of income tax						(807)	(807)	(425,963)	1	(425,963)	(426,770)	1,149	(425,621)
Total comprehensive income for the year ended December 31, 2020						3,277,671	3,277,671	(425,963)		(425,963)	2,851,708	(35,534)	2,816,174
Issue of common shares under employee share options	1,174	11,746	449,602							1	461,348	1	461,348
Recognition of restricted employee shares issued by Silergy Corp.	247	2,466	286,191						(44,053)	(44,053)	244,604		244,604
BALANCE AT DECEMBER 31, 2020	92,902	929,014	7,799,136	996,568	703,512	8,912,441	10,612,521	(1,129,475)	(180,211)	(1,309,686)	18,030,985	319,619	18,350,604
Appropriation of the 2020 eamings Special reserve Cash dividends distributed by Silergy Corp.					425,963	(425,963) (975,465)	(975,465)				(975,465)		(975,465)
					425,963	(1,401,428)	(975,465)				(975,465)		(975,465)
Changes in percentage of ownership interests in subsidiaries			(67,248)								(67,248)	67,248	1
Changes in capital surplus from investments in associates accounted for using the equity method			2,733			(60,224)	(60.224)				(57,491)		(57,491)
Recognition of employee share options by Silergy Corp.			522,261		1					1	522,261	1	522,261
Net profit for the year ended December 31, 2021		ı	ı	ı		5,733,776	5,733,776		ı		5,733,776	63,554	5,797,330
Other comprehensive loss for the year ended December 31, 2021, net of income tax $% \left(1\right) =\left\{ 1\right\} =\left$						(117)	(117)	(332,488)		(332,488)	(332,605)	(5,843)	(338,448)
Total comprehensive income (loss) for the year ended December 31, 2021						5,733,659	5,733,659	(332,488)		(332,488)	5,401,171	57,711	5,458,882
Issue of common shares under employee share options	1,262	12,623	503,841								516,464		516,464
Recognition of restricted employee shares issued by Silergy Corp.	193	1,930	495,763		1	1			(134,996)	(134,996)	362,697	1	362,697
BALANCE AT DECEMBER 31, 2021	94,357	\$ 943,567	\$ 9,256,486	\$ 996,568	\$ 1,129,475	\$ 13,184,448	\$ 15,310,491	\$ (1,461,963)	\$ (315,207)	\$ (1,777,170)	\$ 23,733,374	\$ 444,578	\$ 24,177,952

The accompanying notes are an integral part of the consolidated financial statements.

CONSOLIDATED STATEMENTS OF CASH FLOWS FOR THE YEARS ENDED DECEMBER 31, 2021 AND 2020 (In Thousands of New Taiwan Dollars)

	2021	2020
CASH FLOWS FROM OPERATING ACTIVITIES		
Income before income tax	\$ 6,412,760	\$ 3,324,795
Adjustments for:		
Expected credit loss recognized on trade receivables	198	722
Net gain on financial instruments at fair value through profit or loss	(66,223)	(234,348)
Depreciation expenses	280,935	180,730
Amortization expenses	183,655	199,466
Interest income	(69,833)	(66,491)
Dividend income	(66,127)	_
Interest expenses	1,096	981
Compensation cost of employee share options	522,261	306,810
Compensation cost of restricted employee shares	362,697	244,604
Share of loss of associates	25,536	134,754
Loss on disposal of property, plant and equipment	60	307
Property, plant and equipment transferred to expenses	14	_
Gains on disposal of intangible assets	(16,776)	(50,810)
Gains on disposal of investments	(7,722)	(308,371)
Write-down of inventories	102,525	97,438
Unrealized gain on foreign currency exchange	(3,073)	(1,539)
Impairment loss of goodwill	412,103	334,101
Changes in operating assets and liabilities		
Increase in accounts receivable	(899,264)	(67,385)
Decrease in other receivables	13,441	223,561
Increase in inventories	(564,479)	(462,483)
Increase in prepayments	(293,077)	(20,631)
Increase in refundable deposits	(250,227)	_
(Increase) decrease in defined benefit assets - non-current	(40)	165
Increase (decrease) in accounts payable	116,419	(72,423)
Increase in accounts payable - related parties	6,064	616
Increase in other payables	353,091	205,836
Increase in other current liabilities	 2,949	 17,519
Cash generated from operations	6,558,963	3,987,924
Interest received	74,891	47,223
Interest paid	(1,096)	(981)
Income tax paid	 (202,146)	 (50,090)
Net cash generated from operating activities	 6,430,612	 3,984,076
		(Continued)

CONSOLIDATED STATEMENTS OF CASH FLOWS FOR THE YEARS ENDED DECEMBER 31, 2021 AND 2020 (In Thousands of New Taiwan Dollars)

	2021	2020
CASH FLOWS FROM INVESTING ACTIVITIES		
Purchase of financial assets at amortized cost	\$ (1,017,240)	\$ -
Proceeds from sale of financial assets at amortized cost	-	1,581,379
Purchase of financial assets at fair value through profit or loss	(1,309,306)	(1,182,168)
Proceeds from sale of financial assets at fair value through profit or		
loss	-	88,225
Proceeds from liquidation and refund of shares of financial assets at		
fair value through profit or loss	-	1,234,280
Purchase of investments accounted for using equity method	(414,599)	(1,160,767)
Proceeds from sale of investments accounted for using equity method	27,955	1,312,220
Net cash outflow on business combinations	(520.266)	(152,776)
Payments for property, plant and equipment	(530,266)	(307,636)
Proceeds from disposal of property, plant and equipment	169	(54.024)
Payments for intangible assets	(122,106)	(54,024)
Proceeds from disposal of intangible assets	(17.170)	34,262
Increase in long-term prepayments Cash dividends received	(17,170)	(24,959)
	66,127 (27,424)	(10.092)
Increase in refundable deposits	(27,424)	(10,982)
Net cash (used in) generated from investing activities	(3,343,860)	1,357,054
CASH FLOWS FROM FINANCING ACTIVITIES		
Decrease in short-term borrowing	_	(100,000)
Increase in guarantee deposits	43,200	3,507
Repayment of the principal portion of lease liabilities	(52,807)	(39,015)
Cash dividends paid	(971,321)	(683,341)
Proceeds from exercise of employee share options	516,464	461,348
1 7 1		
Net cash used in financing activities	(464,464)	(357,501)
EFFECTS OF EXCHANGE RATE CHANGES ON THE BALANCE		
OF CASH HELD IN FOREIGN CURRENCIES	(256,198)	(243,136)
NET INCREASE IN CASH AND CASH EQUIVALENTS	2,366,090	4,740,493
CASH AND CASH EQUIVALENTS AT THE BEGINNING OF THE		
YEAR	9,248,146	4,507,653
CASH AND CASH EQUIVALENTS AT THE END OF THE YEAR	<u>\$ 11,614,236</u>	<u>\$ 9,248,146</u>

(Concluded)

The accompanying notes are an integral part of the consolidated financial statements.

NOTES TO CONSOLIDATED FINANCIAL STATEMENTS FOR THE YEARS ENDED DECEMBER 31, 2021 AND 2020 (In Thousands of New Taiwan Dollars, Unless Stated Otherwise)

1. GENERAL INFORMATION

Silergy Corp. ("Silergy") was incorporated as a limited company under the Company Act of the Cayman Islands on February 7, 2008. Silergy Corp. and its subsidiaries (collectively, the "Company") mainly design, develop, and sell various integrated circuit products and provide related technical services.

Silergy's shares have been listed on the Taiwan Stock Exchange since December 2013.

The functional currency of Silergy is the U.S. dollar. However, for greater comparability and consistency of financial reporting, the consolidated financial statements are presented in New Taiwan dollars, since Silergy's shares are listed on the Taiwan Stock Exchange.

2. APPROVAL OF FINANCIAL STATEMENTS

The consolidated financial statements were approved by the board of directors on March 10, 2022.

3. APPLICATION OF NEW AND REVISED STANDARDS, AMENDMENTS AND INTERPRETATIONS

a. Initial application of the amendments to the International Financial Reporting Standards (IFRS), International Accounting Standards (IAS), IFRIC Interpretations (IFRIC), and SIC Interpretations (SIC) (collectively, the "IFRSs") endorsed and issued into effect by the Financial Supervisory Commission (FSC)

The initial application of the amendments to the Regulations Governing the Preparation of Financial Reports by Securities Issuers and the IFRSs endorsed and issued into effect by the FSC would not have any material impact on the Company's accounting policies.

b. The IFRSs endorsed by the FSC for application starting from 2022

New, Amended or Revised Standards and Interpretations (the "New IFRSs")	Effective Date Announced by IASB			
"Annual Improvements to IFRS Standards 2018-2020"	January 1, 2022 (Note 1)			
Amendments to IFRS 3 "Reference to the Conceptual Framework"	January 1, 2022 (Note 2)			
Amendments to IAS 16 "Property, Plant and Equipment - Proceeds before Intended Use"	January 1, 2022 (Note 3)			
Amendments to IAS 37 "Onerous Contracts - Cost of Fulfilling a Contract"	January 1, 2022 (Note 4)			

- Note 1: The amendments to IFRS 9 are applied prospectively to modifications and exchanges of financial liabilities that occur on or after the annual reporting periods beginning on or after January 1, 2022. The amendments to IAS 41 "Agriculture" are applied prospectively to the fair value measurements on or after the annual reporting periods beginning on or after January 1, 2022. The amendments to IFRS 1 "First-time Adoptions of IFRSs" are applied retrospectively for annual reporting periods beginning on or after January 1, 2022.
- Note 2: The amendments are applicable to business combinations for which the acquisition date is on or after the beginning of the annual reporting period beginning on or after January 1, 2022.
- Note 3: The amendments are applicable to property, plant and equipment that are brought to the location and condition necessary for them to be capable of operating in the manner intended by management on or after January 1, 2021.
- Note 4: The amendments are applicable to contracts for which the entity has not yet fulfilled all its obligations on January 1, 2022.

As of the date the consolidated financial statements were authorized for issue, the Company assessed that the application of above standards and interpretations would not have any material impact on the Company's accounting policies.

c. New IFRSs in issue but not yet endorsed and issued into effect by the FSC

New IFRSs	Effective Date Announced by IASB (Note 1)		
	T. 1 . 1		
Amendments to IFRS 10 and IAS 28 "Sale or Contribution of Assets	To be determined by IASB		
between an Investor and its Associate or Joint Venture"			
IFRS 17 "Insurance Contracts"	January 1, 2023		
Amendments to IFRS 17	January 1, 2023		
Amendments to IFRS 17 "Initial Application of IFRS 9 and IFRS 17 -	January 1, 2023		
Comparative Information"	•		
Amendments to IAS 1 "Classification of Liabilities as Current or	January 1, 2023		
Non-current"			
Amendments to IAS 1 "Disclosure of Accounting Policies"	January 1, 2023 (Note 2)		
Amendments to IAS 8 "Definition of Accounting Estimates"	January 1, 2023 (Note 3)		
Amendments to IAS 12 "Deferred Tax related to Assets and	January 1, 2023 (Note 4)		
Liabilities arising from a Single Transaction"	. , ,		

- Note 1: Unless stated otherwise, the above New IFRSs are effective for annual reporting periods beginning on or after their respective effective dates.
- Note 2: The amendments will be applied prospectively for annual reporting periods beginning on or after January 1, 2023.
- Note 3: The amendments are applicable to changes in accounting estimates and changes in accounting policies that occur on or after the beginning of the annual reporting period beginning on or after January 1, 2023.
- Note 4: Except for deferred taxes that will be recognized on January 1, 2022 for temporary differences associated with leases and decommissioning obligations, the amendments will be applied prospectively to transactions that occur on or after January 1, 2022.

As of the date the consolidated financial statements were authorized for issue, the Company is continuously assessing the possible impact that the application of other standards and interpretations will have on the Company's financial position and financial performance and will disclose the relevant impact when the assessment is completed.

4. SUMMARY OF SIGNIFICANT ACCOUNTING POLICIES

a. Statement of compliance

The consolidated financial statements have been prepared in accordance with the Regulations Governing the Preparation of Financial Reports by Securities Issuers and IFRSs as endorsed and issued into effect by the FSC.

b. Basis of preparation

The consolidated financial statements have been prepared on the historical cost basis except for financial instruments which are measured at fair value and net defined benefit liabilities which are measured at the present value of the defined benefit obligation less the fair value of plan assets.

The fair value measurements are grouped into Levels 1 to 3 based on the degree to which the fair value measurement inputs are observable and the significance of the inputs to the fair value measurement in its entirety, which are described as follows:

- 1) Level 1 inputs are quoted prices (unadjusted) in active markets for identical assets or liabilities;
- 2) Level 2 inputs are inputs other than quoted prices included within Level 1 that are observable for the asset or liability, either directly (i.e. as prices) or indirectly (i.e. derived from prices); and
- 3) Level 3 inputs are unobservable inputs for the asset or liability.
- c. Classification of current and non-current assets and liabilities

Current assets include:

- 1) Assets held primarily for the purpose of trading;
- 2) Assets expected to be realized within 12 months after the reporting period; and
- 3) Cash and cash equivalents unless the asset is restricted from being exchanged or used to settle a liability for at least 12 months after the reporting period.

Current liabilities include:

- 1) Liabilities held primarily for the purpose of trading;
- 2) Liabilities due to be settled within 12 months after the reporting period, even if an agreement to refinance, or to reschedule payments, on a long-term basis is completed after the reporting period and before the consolidated financial statements are authorized for issue; and
- 3) Liabilities for which the Company does not have an unconditional right to defer settlement for at least 12 months after the reporting period. Terms of a liability that could, at the option of the counterparty, result in its settlement by the issue of equity instruments do not affect its classification.

Assets and liabilities that are not classified as current are classified as non-current.

d. Basis of consolidation

Principles for preparing consolidated financial statements

The consolidated financial statements incorporate the financial statements of Silergy and the entities controlled by Silergy (i.e. its subsidiaries).

Income and expenses of subsidiaries acquired or disposed of during the period are included in the consolidated statements of profit or loss and other comprehensive income from the effective date of acquisition up to the effective date of disposal, as appropriate.

When necessary, adjustments are made to the financial statements of subsidiaries to bring their accounting policies into line with those used by Silergy.

All intra-group transactions, balances, income and expenses are eliminated in full upon consolidation. Total comprehensive income of subsidiaries is attributed to the owners of the Company and to the non-controlling interests even if this results in the non-controlling interests having a deficit balance.

Changes in the Company's ownership interests in subsidiaries that do not result in the Company losing control over the subsidiaries are accounted for as equity transactions. The carrying amounts of the interests of the Company and the non-controlling interests are adjusted to reflect the changes in their relative interests in the subsidiaries. Any difference between the amount by which the non-controlling interests are adjusted and the fair value of the consideration paid or received is recognized directly in equity and attributed to the owners of the Company.

See Note 11 and Tables 6 and 7 for the detailed information of subsidiaries (including the percentage of ownership and main businesses).

e. Business combinations

Acquisitions of businesses are accounted for using the acquisition method. Acquisition-related costs are generally recognized in profit or loss as they are incurred.

Goodwill is measured as the excess of the sum of the consideration transferred, the amount of any non-controlling interests in the acquiree, and the fair value of the acquirer's previously held equity interest in the acquiree over the net of the acquisition-date amounts of the identifiable assets acquired and the liabilities assumed.

Non-controlling interests that are present ownership interests and entitle their holders to a proportionate share of the entity's net assets in the event of liquidation are initially measured at the non-controlling interests' proportionate share of the recognized amounts of the acquiree's identifiable net assets. Other types of non-controlling interests are measured at fair value.

Where the consideration the Company transfers in a business combination includes assets or liabilities resulting from a contingent consideration arrangement, the contingent consideration is measured at its acquisition-date fair value and considered as part of the consideration transferred in a business combination. Changes in the fair value of the contingent consideration that qualify as measurement period adjustments are adjusted retrospectively, with the corresponding adjustments being made against goodwill or gains on bargain purchases. Measurement period adjustments are adjustments that arise from additional information obtained during the measurement period about facts and circumstances that existed as of the acquisition date. The measurement period does not exceed 1 year from the acquisition date.

The subsequent accounting for changes in the fair value of the contingent consideration that do not qualify as measurement period adjustments is remeasured at fair value at the end of subsequent reporting period with any gain or loss recognized in profit or loss.

If the initial accounting for a business combination is incomplete by the end of the reporting period in which the combination occurs, the Company reports provisional amounts for the items for which the accounting is incomplete. Those provisional amounts are adjusted retrospectively during the measurement period, or additional assets or liabilities are recognized, to reflect new information obtained about facts and circumstances that existed as of the acquisition date that, if known, would have affected the amounts recognized as of that date.

f. Foreign currencies

In preparing the financial statements of each individual entity, transactions in currencies other than the entity's functional currency (i.e. foreign currencies) are recognized at the rates of exchange prevailing at the dates of the transactions.

At the end of each reporting period, monetary items denominated in foreign currencies are retranslated at the rates prevailing at that date. Exchange differences on monetary items arising from settlement or translation are recognized in profit or loss in the period in which they arise.

Non-monetary items measured at fair value that are denominated in foreign currencies are retranslated at the rates prevailing at the date when the fair value was determined. Exchange differences arising on the retranslation of non-monetary items are included in profit or loss for the period except for exchange differences arising from the retranslation of non-monetary items in respect of which gains and losses are recognized directly in other comprehensive income, in which case, the exchange differences are also recognized directly in other comprehensive income.

Non-monetary items that are measured at historical cost in a foreign currency are not retranslated.

For the purposes of presenting the consolidated financial statements, the assets and liabilities of Silergy and its foreign operations (including subsidiaries, associates or branches operating in other countries or those that use currencies that are different from Silergy's currency) are translated into New Taiwan dollars using exchange rates prevailing at the end of each reporting period. Income and expense items are translated at the average exchange rates for the period. The resulting currency translation differences are recognized in other comprehensive income attributed to the owners of Silergy and non-controlling interests as appropriate. The exchange differences accumulated in equity, which resulted from the translation of the assets and liabilities of the entities in the Company from functional currencies to the presentation currency, are not subsequently reclassified to profit or loss.

On the disposal of a foreign operation (i.e. disposal of the Company's entire interest in a foreign operation), all of the exchange differences accumulated in equity in respect of that operation attributable to the owners are reclassified to profit or loss.

g. Inventories

Inventories consist of raw materials, supplies, finished goods and work-in-process and are stated at the lower of cost or net realizable value. Inventory write-downs are made by item, except where it may be appropriate to group similar or related items. Net realizable value is the estimated selling price of inventories less all estimated costs of completion and costs necessary to make the sale. Inventories are recorded at weighted-average cost on the balance sheet date.

h. Investments in associates

An associate is an entity over which the Company has significant influence and that is neither a subsidiary nor an interest in a joint venture.

The Company uses the equity method to account for its investments in associates. Under the equity method, an investment in an associate is initially recognized at cost and adjusted thereafter to recognize the Company's share of the profit or loss and other comprehensive income of the associate. The Company also recognizes its share in the changes in the equity of associates attributable to the Company.

Any excess of the cost of acquisition over the Company's share of the net fair value of the identifiable assets and liabilities of an associate recognized at the date of acquisition is recognized as goodwill, which is included within the carrying amount of the investment and is not amortized.

When the Company subscribes for additional new shares of an associate at a percentage different from its existing ownership percentage, the resulting carrying amount of the investment differs from the amount of the Company's proportionate interest in the associate. The Company records such a difference as an adjustment to investments with the corresponding amount charged or credited to capital surplus - changes in capital surplus from investments in associates accounted for using the equity method. If the Company's ownership interest is reduced due to its additional subscription of the new shares of the associate, the proportionate amount of the gains or losses previously recognized in other comprehensive income in relation to that associate and joint venture is reclassified to profit or loss on the same basis as would be required had the investee directly disposed of the related assets or liabilities. When the adjustment should be debited to capital surplus, but the capital surplus recognized from investments accounted for using the equity method is insufficient, the shortage is debited to retained earnings.

The entire carrying amount of the investment (including goodwill) is tested for impairment as a single asset by comparing its recoverable amount with its carrying amount. Any impairment loss recognized forms part of the carrying amount of the investment. Any reversal of that impairment loss is recognized to the extent that the recoverable amount of the investment subsequently increases.

When the Company transacts with its associate, profits and losses resulting from the transactions with the associate are recognized in the Company's consolidated financial statements only to the extent of interests in the associate that are not related to the Company.

i. Property, plant and equipment

Property, plant and equipment are initially stated at cost and subsequently stated at cost less accumulated depreciation.

Property, plant and equipment in the course of construction are carried at cost. Cost includes professional fees. Such assets are depreciated and classified to the appropriate categories of property, plant and equipment when completed and ready for their intended use.

Depreciation is recognized using the straight-line method. Each significant part is depreciated separately. The estimated useful lives, residual values and depreciation method are reviewed at the end of each reporting period, with the effect of any changes in estimate accounted for on a prospective basis.

On derecognition of an item of property, plant and equipment, the difference between the sales proceeds and the carrying amount of the asset is recognized in profit or loss.

j. Investment properties

Investment properties are properties held to earn rental and/or for capital appreciation. Investment properties include right-of-use assets and properties under construction that meet the definition of investment properties.

Investment properties are initially measured at cost, including transaction costs. Subsequent to initial recognition, investment properties are measured at cost less accumulated depreciation and accumulated impairment loss.

Investment properties acquired through leases were initially measured at cost. These investment properties are subsequently measured at cost less accumulated depreciation and accumulated impairment loss.

Depreciation is recognized using the straight-line method.

For a transfer of classification from property, plant and equipment and right-of-use assets to investment properties, the deemed cost of an item of property for subsequent accounting is its carrying amount.

On derecognition of an investment property, the difference between the net disposal proceeds and the carrying amount of the asset is included in profit or loss.

k. Goodwill

Goodwill arising from the acquisition of a business is carried at cost as established at the date of acquisition of the business less accumulated impairment loss.

For the purposes of impairment testing, goodwill is allocated to each of the Company's cash-generating units or groups of cash-generating units (referred to as cash-generating units) that is expected to benefit from the synergies of the combination.

A cash-generating unit to which goodwill has been allocated is tested for impairment annually, or more frequently when there is an indication that the unit may be impaired, by comparing its carrying amount, including the attributed goodwill, with its recoverable amount. However, if the goodwill allocated to a cash-generating unit was acquired in a business combination during the current annual period, that unit shall be tested for impairment before the end of the current annual period. If the recoverable amount of the cash-generating unit is less than its carrying amount, the impairment loss is allocated first to reduce the carrying amount of any goodwill allocated to the unit and then to the other assets of the unit pro rata based on the carrying amount of each asset in the unit. Any impairment loss is recognized directly in profit or loss. An impairment loss recognized on goodwill is not reversed in subsequent periods.

If goodwill has been allocated to a cash-generating unit and the entity disposes of an operation within that unit, the goodwill associated with the operation which is disposed of is included in the carrying amount of the operation when determining the gain or loss on disposal, and is measured on the basis of the relative values of the operation disposed of and the portion of the cash-generating unit retained.

1. Intangible assets

1) Intangible assets acquired separately

Intangible assets with finite useful lives that are acquired separately are initially measured at cost and subsequently measured at cost less accumulated amortization. Amortization is recognized on a straight-line basis. The estimated useful life, residual value, and amortization method are reviewed at the end of each reporting period, with the effect of any changes in estimate accounted for on a prospective basis.

2) Intangible assets acquired in a business combination

Intangible assets acquired in a business combination and recognized separately from goodwill are initially recognized at their fair value at the acquisition date (which is regarded as their cost). Subsequent to initial recognition, they are measured on the same basis as intangible assets that are acquired separately.

3) Derecognition of intangible assets

On derecognition of an intangible asset, the difference between the net disposal proceeds and the carrying amount of the asset is recognized in profit or loss.

m. Impairment of property, plant and equipment, right-of-use assets, investment properties, intangible assets other than goodwill and assets related to contract costs

At the end of each reporting period, the Company reviews the carrying amounts of its property, plant and equipment, right-of-use assets, investment properties and intangible assets, excluding goodwill, to determine whether there is any indication that those assets have suffered an impairment loss. If any such indication exists, the recoverable amount of the asset is estimated in order to determine the extent of the impairment loss. When it is not possible to estimate the recoverable amount of an individual asset, the Company estimates the recoverable amount of the cash-generating unit to which the asset belongs. Corporate assets are allocated to the smallest group of cash-generating units on a reasonable and consistent basis of allocation.

The recoverable amount is the higher of fair value less costs to sell and value in use. If the recoverable amount of an asset or cash-generating unit is estimated to be less than its carrying amount, the carrying amount of the asset or cash-generating unit is reduced to its recoverable amount, with the resulting impairment loss recognized in profit or loss.

When an impairment loss is subsequently reversed, the carrying amount of the corresponding asset, cash-generating unit or assets related to contract costs is increased to the revised estimate of its recoverable amount, but only to the extent of the carrying amount that would have been determined had no impairment loss been recognized for the asset, cash-generating unit or assets related to contract costs in prior years. A reversal of an impairment loss is recognized in profit or loss.

n. Financial instruments

Financial assets and financial liabilities are recognized when the Company becomes a party to the contractual provisions of the instruments.

Financial assets and financial liabilities are initially measured at fair value. Transaction costs that are directly attributable to the acquisition or issue of financial assets and financial liabilities (other than financial assets and financial liabilities at FVTPL) are added to or deducted from the fair value of the financial assets or financial liabilities, as appropriate, on initial recognition. Transaction costs directly attributable to the acquisition of financial assets or financial liabilities at FVTPL are recognized immediately in profit or loss.

1) Financial assets

All regular way purchases or sales of financial assets are recognized and derecognized on a trade date basis.

a) Measurement category

Financial assets are classified into the following categories: Financial assets at FVTPL and financial assets at amortized cost.

i. Financial assets at FVTPL

Financial assets are classified as at FVTPL when such financial assets are mandatorily classified as at FVTPL. Financial assets mandatorily classified as at FVTPL include investments in equity instruments which are not designated as at FVTOCI and debt instruments that do not meet the amortized cost criteria or the FVTOCI criteria.

Financial assets at FVTPL are subsequently measured at fair value, and any dividends, interest earned and remeasurement gains or losses on such financial assets are recognized in other gains or losses. Fair value is determined in the manner described in Note 30.

ii. Financial assets at amortized cost

Financial assets that meet the following conditions are subsequently measured at amortized cost:

- i) The financial asset is held within a business model whose objective is to hold financial assets in order to collect contractual cash flows; and
- ii) The contractual terms of the financial asset give rise on specified dates to cash flows that are solely payments of principal and interest on the principal amount outstanding.

Subsequent to initial recognition, financial assets at amortized cost, including cash and cash equivalents, trade receivables at amortized cost, other receivables and refundable deposits, are measured at amortized cost, which equals the gross carrying amount determined using the effective interest method less any impairment loss. Exchange differences are recognized in profit or loss.

Interest income is calculated by applying the effective interest rate to the gross carrying amount of such a financial asset, except for:

- i) Purchased or originated credit-impaired financial assets, for which interest income is calculated by applying the credit-adjusted effective interest rate to the amortized cost of such financial assets; and
- ii) Financial assets that are not credit-impaired on purchase or origination but have subsequently become credit-impaired, for which interest income is calculated by applying the effective interest rate to the amortized cost of such financial assets in subsequent reporting periods.

Cash equivalents include time deposits with original maturities within 3 months from the date of acquisition, which are highly liquid, readily convertible to a known amount of cash and are subject to an insignificant risk of changes in value. These cash equivalents are held for the purpose of meeting short-term cash commitments.

b) Impairment of financial assets and contract assets

The Company recognizes a loss allowance for expected credit losses on financial assets at amortized cost (including trade receivables) and operating lease receivables.

The Company always recognizes lifetime expected credit losses (ECLs) for trade receivables and operating lease receivables. For all other financial instruments, the Company recognizes lifetime ECLs when there has been a significant increase in credit risk since initial recognition. If, on the other hand, the credit risk on a financial instrument has not increased significantly since initial recognition, the Company measures the loss allowance for that financial instrument at an amount equal to 12-month ECLs.

Expected credit losses reflect the weighted average of credit losses with the respective risks of default occurring as the weights. Lifetime ECLs represent the expected credit losses that will result from all possible default events over the expected life of a financial instrument. In contrast, 12-month ECLs represent the portion of lifetime ECLs that is expected to result from default events on a financial instrument that are possible within 12 months after the reporting date.

The Company recognizes an impairment gain or loss in profit or loss for all financial instruments with a corresponding adjustment to their carrying amount through a loss allowance account.

c) Derecognition of financial assets

The Company derecognizes a financial asset only when the contractual rights to the cash flows from the asset expire, or when it transfers the financial asset and substantially all the risks and rewards of ownership of the asset to another party.

On derecognition of a financial asset at amortized cost in its entirety, the difference between the asset's carrying amount and the sum of the consideration received and receivable is recognized in profit or loss. On derecognition of an investment in a debt instrument at FVTOCI, the difference between the asset's carrying amount and the sum of the consideration received and receivable and the cumulative gain or loss which had been recognized in other comprehensive income is recognized in profit or loss. However, on derecognition of an investment in an equity instrument at FVTOCI, the difference between the asset's carrying amount and the sum of the consideration received and receivable is recognized in profit or loss, and the cumulative gain or loss which had been recognized in other comprehensive income is transferred directly to retained earnings, without recycling through profit or loss.

2) Equity instruments

Debt and equity instruments issued by the Company are classified as either financial liabilities or as equity in accordance with the substance of the contractual arrangements and the definitions of a financial liability and an equity instrument.

Equity instruments issued by the Company are recognized at the proceeds received, net of direct issue costs.

The repurchase of the Company's own equity instruments is recognized in and deducted directly from equity. No gain or loss is recognized in profit or loss on the purchase, sale, issue or cancellation of Silergy's own equity instruments.

3) Financial liabilities

a) Subsequent measurement

Except the following situations, all financial liabilities are measured at amortized cost using the effective interest method:

i. Financial liabilities at FVTPL

Financial liabilities are classified as at FVTPL when such financial liabilities are designated as at FVTPL.

A financial liability may be designated as at FVTPL upon initial recognition when doing so results in more relevant information and if:

- i) Such designation eliminates or significantly reduces a measurement or recognition inconsistency that would otherwise arise; or
- ii) The financial liability forms part of a group of financial assets or financial liabilities or both, which is managed and has performance evaluated on a fair value basis, in accordance with the Company's documented risk management or investment strategy, and information about the grouping is provided internally on that basis; or
- iii) The contract contains one or more embedded derivatives so that the entire combined contract (asset or liability) can be designated as at FVTPL.

For a financial liability designated as at FVTPL, the amount of changes in fair value attributable to changes in the credit risk of the liability is presented in other comprehensive income and will not be subsequently reclassified to profit or loss. The gain or loss accumulated in other comprehensive income will be transferred to retained earnings when the financial liability is derecognized. If this accounting treatment related to credit risk would create or enlarge an accounting mismatch, all changes in the fair value of the liability are presented in profit or loss.

Fair value is determined in the manner described in Note 30.

b) Derecognition of financial liabilities

The difference between the carrying amount of the financial liability derecognized and the consideration paid, including any non-cash assets transferred or liabilities assumed, is recognized in profit or loss.

o. Revenue recognition

The Company identifies contracts with customers, allocates the transaction price to the performance obligations and recognizes revenue when performance obligations are satisfied.

1) Revenue from the sale of goods

Revenue from the sale of goods comes from sales of integrated circuit products. Sales of integrated circuit products are recognized as revenue at the time of delivery because it is the time when the customer has full discretion over the manner of distribution and price to sell the goods, has the primary responsibility for sales to future customers and bears the risks of obsolescence. Trade receivables are recognized concurrently.

The Company does not recognize revenue on materials delivered to subcontractors because this delivery does not involve a transfer of control.

2) Revenue from the rendering of services

Revenue from the rendering of services comes from the provision of services based on contracts. The Company recognizes revenue on the basis of percentage of completion for its contracts.

p. Leasing

At the inception of a contract, the Company assesses whether the contract is, or contains, a lease.

1) The Company as lessor

Leases are classified as finance leases whenever the terms of a lease transfer substantially all the risks and rewards of ownership to the lessee. All other leases are classified as operating leases.

Lease payments (less any lease incentives payable) from operating leases are recognized as income on a straight-line basis over the terms of the relevant leases.

2) The Company as lessee

The Company recognizes right-of-use assets and lease liabilities for all leases at the commencement date of a lease, except for short-term leases and low-value asset leases accounted for applying a recognition exemption where lease payments are recognized as expenses on a straight-line basis over the lease terms.

Right-of-use assets are initially measured at cost, which comprises the initial measurement of lease liabilities adjusted for lease payments made at or before the commencement date, plus any initial direct costs incurred and an estimate of costs needed to restore the underlying assets, and less any lease incentives received. Right-of-use assets are subsequently measured at cost less accumulated depreciation and impairment losses and adjusted for any remeasurement of the lease liabilities. Right-of-use assets are presented on a separate line in the consolidated balance sheets, except for those that meet the definition of investment properties. With respect to the recognition and measurement of right-of-use assets that meet the definition of investment properties, refer to Note j for the accounting policies for investment properties.

Right-of-use assets are depreciated using the straight-line method from the commencement dates to the earlier of the end of the useful lives of the right-of-use assets or the end of the lease terms.

Lease liabilities are initially measured at the present value of the lease payments, which comprise fixed payments, in-substance fixed payments, and variable lease payments which depend on an index or a rate, less any lease incentives receivable. The lease payments are discounted using the interest rate implicit in a lease, if that rate can be readily determined. If that rate cannot be readily determined, the Company uses the lessee's incremental borrowing rate.

Subsequently, lease liabilities are measured at amortized cost using the effective interest method, with interest expense recognized over the lease terms. When there is a change in a lease term, the Company remeasures the lease liabilities with a corresponding adjustment to the right-of-use-assets. However, if the carrying amount of the right-of-use assets is reduced to zero, any remaining amount of the remeasurement is recognized in profit or loss. Lease liabilities are presented on a separate line in the consolidated balance sheets.

q. Government grants

Government grants are not recognized until there is reasonable assurance that the Company will comply with the conditions attached to the grants and that the grants will be received.

Government grants are recognized in profit or loss on a systematic basis over the periods in which the Company recognizes as expenses the related costs for which the grants are intended to compensate. Specifically, government grants whose primary condition is that the Company should purchase, construct or otherwise acquire non-current assets are recognized as profit or loss on a systematic and rational basis over the useful lives of the related assets.

Government grants that are receivable as compensation for expenses or losses already incurred or for the purpose of giving immediate financial support to the Company with no future related costs are recognized in profit or loss in the period in which they become receivable.

r. Employee benefits

1) Short-term employee benefits

Liabilities recognized in respect of short-term employee benefits are measured at the undiscounted amount of the benefits expected to be paid in exchange for the related services.

2) Retirement benefits

Payments to defined contribution retirement benefit plans are recognized as an expense when employees have rendered services entitling them to the contributions.

Defined benefit costs (including service cost, net interest and remeasurement) under the defined benefit retirement benefit plans are determined using the projected unit credit method. Service cost and net interest on the net defined benefit liabilities (assets) are recognized as employee benefits expense in the period in which they occur. Remeasurement, comprising actuarial gains and losses, and the return on plan assets (excluding interest), is recognized in other comprehensive income in the period in which they occur. Remeasurement recognized in other comprehensive income is reflected immediately in retained earnings and will not be reclassified to profit or loss.

Net defined benefit liabilities (assets) represent the actual deficit (surplus) in the Company's defined benefit plan. Any surplus resulting from this calculation is limited to the present value of any refunds from the plan or reductions in future contributions to the plan.

s. Share-based payment arrangements

The fair value at the grant date of the employee share options or restricted shares for employees is expensed on a straight-line basis over the vesting period, based on the Company's estimate of employee share options that are expected to ultimately vest, with a corresponding increase in capital surplus - employee share options or other equity - unearned employee benefits. It is recognized as an expense in full at the grant date if vested immediately.

When restricted shares for employees are issued, other equity - unearned employee benefits are recognized on the grant date, with a corresponding increase in capital surplus - restricted shares for employees.

At the end of each reporting period, the Company revises its estimate of the number of equity instruments expected to vest. The impact of the revision of the original estimates is recognized in profit or loss such that the cumulative expense reflects the revised estimate, with a corresponding adjustment to capital surplus - employee share options or capital surplus - restricted shares for employees.

t. Taxation

Income tax expense represents the sum of the tax currently payable and deferred tax.

1) Current tax

Income tax payable (refundable) is based on taxable profit (loss) for the year determined according to the applicable tax laws of each tax jurisdiction.

According to the Income Tax Act in the ROC, an additional tax on unappropriated earnings is provided for in the year the shareholders approve to retain earnings.

Adjustments of prior years' tax liabilities are added to or deducted from the current year's tax provision.

2) Deferred tax

Deferred tax is recognized on temporary differences between the carrying amounts of assets and liabilities and the corresponding tax bases used in the computation of taxable profit. A deferred tax liability is not recognized on taxable temporary differences arising from the initial recognition of goodwill.

Deferred tax liabilities are generally recognized for all taxable temporary differences. Deferred tax assets are generally recognized for all deductible temporary differences and unused loss carryforwards to the extent that it is probable that taxable profits will be available against which those deductible temporary differences can be utilized.

Deferred tax liabilities are recognized for taxable temporary differences associated with investments in subsidiaries and associates, except where the Company is able to control the reversal of the temporary difference and it is probable that the temporary difference will not reverse in the foreseeable future. Deferred tax assets arising from deductible temporary differences associated with such investments and interests are recognized only to the extent that it is probable that there will be sufficient taxable profits against which to utilize the benefits of the temporary differences and they are expected to reverse in the foreseeable future.

The carrying amount of deferred tax assets is reviewed at the end of each reporting period and reduced to the extent that it is no longer probable that sufficient taxable profits will be available to allow all or part of the asset to be recovered. A previously unrecognized deferred tax asset is also reviewed at the end of each reporting period and recognized to the extent that it has become probable that future taxable profit will allow the deferred tax asset to be recovered.

Deferred tax liabilities and assets are measured at the tax rates that are expected to apply in the period in which the liabilities are settled or the assets are realized, based on tax rates that have been enacted or substantively enacted by the end of the reporting period. The measurement of deferred tax liabilities and assets reflects the tax consequences that would follow from the manner in which the Company expects, at the end of the reporting period, to recover or settle the carrying amount of its assets and liabilities.

3) Current and deferred tax

Current and deferred tax are recognized in profit or loss, except when they relate to items that are recognized in other comprehensive income, in which case, the current and deferred tax are also recognized in other comprehensive income.

5. CRITICAL ACCOUNTING JUDGMENTS AND KEY SOURCES OF ESTIMATION UNCERTAINTY

In the application of the Company's accounting policies, management is required to make judgments, estimates and assumptions on the carrying amounts of assets and liabilities that are not readily apparent from other sources. The estimates and associated assumptions are based on historical experience and other factors that are considered relevant. Actual results may differ from these estimates.

The estimates and underlying assumptions are reviewed on an ongoing basis. Revisions to accounting estimates are recognized in the period in which the estimates are revised if the revision affects only that period or in the period of the revision and future periods if the revision affects both current and future periods.

Critical Accounting Judgements

a. Significant influence over associates

The Company, the single largest shareholder with less than 50% of the voting rights on the investee, does not have control but has significant influence over the investee.

As stated in Note 12, the Company is the single largest shareholder with 46.09% of the voting rights of Winsheng Material Technology Co., Ltd. ("WMT"). Considering the size of the Company's holding of voting rights relative to the size and holdings of the other shareholders, which are not widely dispersed, the Company cannot direct the relevant activities of and does not have control over WMT. Consequently, the Company considered and classified WMT as an associate by virtue of the Company's ability to exercise significant influence over WMT.

Key Sources of Estimation Uncertainty

a. Impairment of goodwill

Determining whether goodwill is impaired requires an estimation of the value in use of the cash-generating units to which goodwill has been allocated. The value in use calculation requires management to estimate the future cash flows expected to arise from a cash-generating unit and a suitable discount rate in order to calculate the present value. Where the actual future cash flows are less than expected, a material impairment loss may arise.

b. Write-down of inventory

Net realizable value of inventory is the estimated selling price in the ordinary course of business less the estimated costs of completion and the estimated costs necessary to make the sale. The estimation of net realizable value is based on current market conditions and the historical experience of selling products of a similar nature. Changes in market conditions may have a material impact on the estimation of net realizable value.

c. Fair value measurements and valuation processes

Where some of the Company's assets and liabilities measured at fair value have no quoted prices in active markets, the Company determines the appropriate valuation techniques for the fair value measurements and whether to engage third party qualified valuers.

Where Level 1 inputs are not available, the Company or engaged valuers determine the appropriate inputs by referring to the analyses of the financial position and the operation results of the investees, recent transaction prices, prices of the same equity instruments not quoted in active markets, quoted prices of similar instruments in active markets, and valuation multiples of comparable entities. If the actual changes of inputs in the future differ from expectation, the fair value might vary accordingly.

The Company updates inputs every quarter to confirm the appropriateness of the fair value measurement.

Information on the valuation techniques and inputs used in determining the fair value of various assets and liabilities is disclosed in Notes 7 and 30.

6. CASH AND CASH EQUIVALENTS

	December 31				
		2021		2020	
Cash on hand Checking accounts and demand deposits Cash equivalents (investments with original maturities of 3 months	\$ 8,	546 845,690	\$ 9	607 ,247,539	
or less) Time deposits		768,000		<u>-</u>	
	<u>\$11,</u>	614,236	<u>\$ 9</u>	<u>,248,146</u>	

Interest rate ranges for bank deposits on the balance sheet date were as follows:

	Decem	December 31		
	2021	2020		
Deposits	0.00%-2.30%	0.00%-0.33%		

7. FINANCIAL INSTRUMENTS AT FAIR VALUE THROUGH PROFIT OR LOSS

	December 31			
		2021	2020	
<u>Financial assets - non-current</u>				
Non-derivative financial assets				
Overseas unlisted common shares				
Hangzhou Hualan Microelectronique Co., Ltd. ("Hualan") Calterah Semiconductor Technology (Shanghai) CO., Ltd.	\$	66,456	\$	86,367
("Calterah")		91,248		108,081
Shenzhen Anchuang Technology Equity Investment Partnership		,		,
(Limited Partnership) ("Anchuang")		26,049		26,189
Powerland Technology Inc. ("Powerland")		159,590		130,016
Ningbo Meishan Bonded Port Area Anchuang Growth Equity		,		
Investment Partnership L.P. ("Ningbo Anchuang")		75,976		76,384
Zhenjiang Puhe Equity Investment Fund Partnership (Limited		ŕ		•
Partnership) ("Puhe")		43,415		43,648
Shanghai Geometrical Perception and Learning Co., Ltd.				
("Geometrical") (a)		81,873		15,390
Hefei Kangtong Equity Investment Partnership (Limited		ŕ		•
Partnership) ("Kangtong") (b)		182,195		27,158
Alphatecture Venture Fund Limited Partnership				
("Alphatecture") (c)		178,685		144,507
Yiwu Huaxin Yuanjing Venture Investment Center L.P.				
("Huaxin") (d)		130,245		98,208
Zhejiang Sentronic Semiconductor Co., Ltd. ("Sentronic") (e)		245,871		309,016
Hangzhou Einno Semiconductor Co., Ltd. ("Einno") (f)		37,610		5,172
Hangzhou Xinling Enterprise Management Partnership L.P.				
("Xinling") (g)		136,044		80,225
				(Continued)

	December 31			
	2021			2020
Chengdu Analog Circuit Technology Inc. ("ACTT") (h)	\$ 88,	358	\$	87,296
Hefei Walden II IC Industry Investment Partnership L.P. ("Walden") (i)	613,	635		179,357
Fujian Baicheng New Energy Technology Co., Ltd.	010,			1,7,00,
("Baicheng") (j)	123,	116		152,769
AIStorm, Inc. ("AIStorm") (k)	27,0			42,720
Enovate3D (Hangzhou) Technology Co., Ltd. ("Enovate3D")	27,	,		12,720
(1)	151,9	952		-
Zhejiang Hexin Semiconductor Co., Ltd. ("Hexin") (m) Shenzhen Juyuan Xinchuang Capital Fund, LLP ("Juyuan	151,9	952		-
Xinchuang") (n)	173,	559		_
Guangzhou Huaxin Shengjing Venture Capital Center (Limited	, ,			
Partnership) ("Guangzhou Huaxin") (o)	52.0	098		_
Xiamen Jianda Guili Equity Partners LLP ("Guili") (p)	151,9			_
Hangzhou Xight Semi-conductor Technology Co., Ltd.	ĺ			
("Xight") (q)	15,	195		_
Jiangsu CAS-IGBT Technology Co., Ltd. ("CAS-IGBT") (r)	ŕ	-		26,141
Wuxi Huaxin Semiconductor Partnership (L.P.) ("Wuxi				Ź
Huaxin") (r)		-		_
Vango Technologies, Inc. ("Vango") (s)		-		_
Hangzhou Xinzhuowei Enterprise Management Partnership L.P.				
("Xinzhuowei") (t)		-		-
Silicon Micro Technology L.P. ("SMT") (u)				<u>-</u>
	\$ 3,004,	<u> 196</u>	<u>\$ 1</u>	,638,644
nancial liabilities - current and non-current				
on-derivative financial liabilities				
Contingent consideration (v)	\$ 38,	<u>528</u>	<u>\$</u> ((33,376 Concluded)

- a. In January 2019, Silergy Semiconductor Technology (Hangzhou) Co., Ltd ("Hangzhou Silergy") signed an investment agreement with Geometrical to subscribe capital for RMB8,000 thousand. In March 2020 and July 2021, Hangzhou Silergy subscribed another capital for RMB54 thousand and RMB10,000 thousand, respectively. As of December 31, 2021, the subscribed capital contribution accounted for 2.438% of the paid-in capital.
- b. In October 2019, Hangzhou Silergy signed an investment agreement with Kangtong to subscribe capital for RMB30,000 thousand. In May 2020, Hangzhou Silergy disposed partial of its investment in Kangtong at \$88,225 thousand, which bringing the gains of disposal amounting to \$3,723 thousand. As of December 31, 2021, the subscribed capital contribution accounted for 20.000% of the paid-in capital. The operation of Kangtong is conducted by the General Partner. Hangzhou Silergy is limited partner, only have distribution right, and does not have power over the relevant activities of Kangtong. Thus, Hangzhou Silergy does not have significant influence over Kangtong.
- c. In January 2020, the Company signed an investment agreement with Alphatecture to subscribe capital for US\$10,000 thousand. The Company paid US\$5,074 thousand and US\$1,381 thousand in 2020 and February 2021, respectively. As of December 31, 2021, the Company has paid US\$6,455 thousand, and the subscribed capital contribution accounted for 7.906% of the paid-in capital.

- d. In April 2020, Hangzhou Silergy signed an investment agreement with Huaxin to subscribe capital for RMB30,000 thousand. Hangzhou Silergy paid RMB22,500 thousand and RMB7,500 thousand in 2020 and March 2021, respectively. As of December 31, 2021, Hangzhou Silergy has paid RMB30,000 thousand, and the subscribed capital contribution accounted for 2.147% of the paid-in capital.
- e. In April 2020, Hangzhou Silergy signed an investment agreement with Sentronic to subscribe capital for RMB39,744 thousand. In November 2020, Hangzhou Silergy subscribe another capital for RMB31,350 thousand. As of December 31, 2021, Hangzhou Silergy has paid RMB71,094 thousand, and the subscribed capital contribution accounted for 23.169% of the paid-in capital. Pursuant to the articles of incorporation of Sentronic, voting rights were determined on the basis of percentage of capital commitment. Hangzhou Silergy had a capital commitment of 19.674% in Sentronic, and thus Hangzhou Silergy does not have significant influence over Sentronic.
- f. In May 2020, Hangzhou Silergy signed an investment agreement with Einno to subscribe capital for RMB5,000 thousand. In July 2021, Hangzhou Silergy subscribed another capital for RMB1,000 thousand. As of December 31, 2021, Hangzhou Silergy has subscribed RMB6,000 thousand, and the subscribed capital contribution accounted for 13.625% of the paid-in capital.
- g. In September 2020, Hangzhou Silergy signed an investment agreement with Xinling to subscribe capital for RMB35,020 thousand. Hangzhou Silergy paid RMB18,380 thousand and RMB12,956 thousand in 2020 and January 2021, respectively. As of December 31, 2021, Hangzhou Silergy has paid RMB31,336 thousand, and the subscribed capital contribution accounted for 36.857% of the paid-in capital. The operation of Xinling is conducted by the General Partner. Hangzhou Silergy is limited partner, only have distribution right, and does not have power over the relevant activities of Xinling. Thus, Hangzhou Silergy does not have significant influence over Xinling.
- h. In September 2020, Hangzhou Silergy signed an investment agreement with ACTT to subscribe capital for RMB20,000 thousand. As of December 31, 2021, the subscribed capital contribution accounted for 1.139% of the paid-in capital.
- i. In October 2020, Hangzhou Silergy signed an investment agreement with Walden to subscribe capital for RMB200,000 thousand. Hangzhou Silergy paid RMB41,091 thousand, RMB31,279 thousand, RMB22,484 thousand, RMB40,846 thousand and RMB5,642 thousand in 2020, January, April, May and June 2021, respectively. As of December 31, 2021, Hangzhou Silergy has paid RMB141,342 thousand, and the subscribed capital contribution accounted for 11.418% of the paid-in capital.
- j. In December 2020, Hangzhou Silergy signed an investment agreement with Baicheng to subscribe capital for RMB35,000 thousand. As of December 31, 2021, the subscribed capital contribution accounted for 5.776% of the paid-in capital.
- k. In November 2020, Silergy Technology signed an investment agreement with AIStorm to acquire 178,784 preferred shares for US\$1,500 thousand. As of December 31, 2021, the subscribed capital contribution accounted for 0.682% of the paid-in capital.
- 1. In July 2021, Hangzhou Silergy signed an investment agreement with Enovate3D to subscribe capital for RMB35,000 thousand. As of December 31, 2021, the subscribed capital contribution accounted for 16.367% of the paid-in capital.
- m. In July 2021, Hangzhou Silergy signed an investment agreement with Hexin to subscribe capital for RMB35,000 thousand. As of December 31, 2021, the subscribed capital contribution accounted for 14.113% of the paid-in capital.
- n. In November 2021, Hangzhou Silergy signed an investment agreement with Juyuan Xinchuang to subscribe capital for RMB100,000 thousand. Hangzhou Silergy paid RMB40,000 thousand in November 2021. As of December 31, 2021, the subscribed capital contribution accounted for 1.429% of the paid-in capital.

- o. In November 2021, Hangzhou Silergy signed an investment agreement with Guangzhou Huaxin to subscribe capital for RMB30,000 thousand. Hangzhou Silergy paid RMB12,000 thousand in November 2021. As of December 31, 2021, the subscribed capital contribution accounted for 1.768% of the paid-in capital.
- p. In October 2021, Hangzhou Silergy signed an investment agreement with Guili to subscribe capital for RMB35,000 thousand. As of December 31, 2021, the subscribed capital contribution accounted for 58.236% of the paid-in capital. The operation of Guili is conducted by the General Partner. Hangzhou Silergy is limited partner, only have distribution right, and does not have power over the relevant activities of Guili. Thus, Hangzhou Silergy does not have significant influence over Guili.
- q. In October 2021, Hangzhou Silergy signed an investment agreement with Xight to subscribe capital for RMB3,500 thousand. As of December 31, 2021, the subscribed capital contribution accounted for 8.587% of the paid-in capital.
- r. In March 2021, CAS-IGBT restructured investment structure by set up Wuxi Huaxin with all the equity of CAS-IGBT as the price. As of December 31, 2021, the subscribed capital contribution accounted for 3.442% of the paid-in capital.
- s. The board of directors of Vango had resolved to liquidate Vango in April 2020. The Company received partial refunds from the liquidation in August 2020 and June 2021. As of December 31, 2021, Vango has not completed its liquidation procedures.
- t. In March 2020, Hangzhou Silergy signed an investment agreement with Hangzhou Xinzhuowei to subscribe capital for RMB20,000 thousand. Hangzhou Silergy paid RMB15,800 thousand in 2020. In December 2020, Xinzhuowei liquidated. In January 2021, all related registration procedures had been completed.
- u. In August 2018, the Company signed an investment agreement with SMT to subscribe capital for US\$30,000 thousand. The subscribed capital contribution accounted for 24.671% of the paid-in capital. The Company did not have power over the relevant activities of SMT. Thus, the Company did not have significant influence over SMT. However, in April 2020, the Company acquired 21.875% equity of Greenpine Device Ltd. ("Greenpine"). The Company is able to exercise significant influence over Greenpine, and it was accounted for using the equity method. Besides, SMT was a shareholder of Greenpine, and according to the investment agreement, Greenpine must be the sole investment target of SMT. The aforementioned change in influence led to the Company accounting for all of its shares held of SMT using the equity method starting from April 2020. In October 2020, the Company disposed of the equity of Greenpine, which caused the Company to lose significant influence over SMT, and accounted for the shares as at FVTPL again. The aforementioned adjustment was regarded as a disposal of all of the equity of SMT and the reacquisition of 24.671% equity of SMT based on the fair value of US\$26,966 thousand in October 2020. In November 2020, SMT liquidated and the Company received refunds.
- v. In July 2019, the Company acquired a division of NewEdge Technologies, Inc. Pursuant to the contract, under specific conditions, the Company has to pay a certain amount of contingent consideration, which would be settled in two phases. Contingent consideration in the amounts of US\$792 thousand and US\$555 thousand has to be paid before May 31, 2022 and 2023, respectively.
- w. In January 2022, Hangzhou Silergy signed an investment agreement with Hangzhou Xinruiwei Equity Investment Partnership (Limited Partnership) ("Xinruiwei") to subscribe capital for RMB23,400 thousand. Hangzhou Silergy paid RMB1,000 thousand and RMB22,400 in January and February 2022, respectively.

- x. In February 2022, Hangzhou Silergy signed an investment agreement with Hangzhou Huaxin Yunkai Equity Investment Partnership (Limited Partnership) ("Yunkai") to subscribe capital for RMB30,000 thousand. Hangzhou Silergy paid RMB15,000 thousand in February 2022.
- y. In February 2022, Hangzhou Silergy signed an investment agreement with Sichuan ZILLNK Technology Co., Ltd. ("ZILLNK") to subscribe capital for RMB30,000 thousand.

8. FINANCIAL ASSETS MEASURED AT COST - NON-CURRENT

	December 31		
	2021	2020	
Current			
Time deposits with original maturities of more than 3 months	<u>\$ 1,246,936</u>	<u>\$ 229,696</u>	
Interest rate range	0.20%-0.28%	0.55%-2.73%	

9. ACCOUNTS RECEIVABLE AND OTHER RECEIVABLES

	December 31			
		2021		2020
Accounts receivable				
At amortized cost				
Gross carrying amount	\$ 1	,922,901	\$ 1	1,019,670
Less: Allowance for impairment loss		(3,027)		(2,913)
	<u>\$ 1</u>	,919,874	<u>\$ 1</u>	1,016,757
Other receivables				
Rent receivables	\$	7,501	\$	508
Tax refund receivables - income tax	Ψ	2,378	Ψ	2,981
Interest receivables		1,127		6,185
Tax refund receivables - export tax				38,795
Others		44,353		25,543
	\$	54,909	\$	74,012

Accounts Receivable

The average credit period of sales of goods was 30-90 days. Due to the short average credit period of sales of goods, no interest was charged on trade receivables.

In order to minimize credit risk, the management of the Company has delegated a team responsible for determining credit limits, credit approvals and other monitoring procedures to ensure that follow-up action is taken to recover overdue debts. In addition, the Company reviews the recoverable amount of each individual trade debt at the end of the reporting period to ensure that adequate allowance is made for possible irrecoverable amounts. In this regard, the management believes the Company's credit risk was significantly reduced.

The Company applies lifetime expected loss provision for all accounts receivable. The expected credit losses on accounts receivable are estimated with reference to the past default records of the debtor and an analysis of the debtor's current financial position and general economic conditions of the industry in which the debtors operate. As the Company's historical credit loss experience does not show significantly different loss patterns for different customer segments, the provision for loss allowance based on past due status is not further distinguished according to the Company's different customer base.

The following table details the loss allowance of accounts receivable:

December 31, 2021

	Not Past Due	1 to 60 Days Past Due	61 to 90 Days Past Due	91 to 180 Days Past Due	Over 180 Days Past Due	Total
Gross carrying amount	\$ 1,838,486	\$ 84,323	\$ 56	\$ 36	\$ -	\$ 1,922,901
Loss allowance (Lifetime ECLs)		(3,009)	-	(18)		(3,027)
Amortized cost	<u>\$ 1,838,486</u>	<u>\$ 81,314</u>	<u>\$ 56</u>	<u>\$ 18</u>	<u>\$ -</u>	\$ 1,919,874
<u>December 31, 2020</u>						
	Not Past Due	1 to 60 Days Past Due	61 to 90 Days Past Due	91 to 180 Days Past Due	Over 180 Days Past Due	Total
Gross carrying amount Loss allowance (Lifetime	\$ 853,949	\$ 165,092	\$ 626	\$ 3	\$ -	\$ 1,019,670
ECLs)		(2,913)	-	_	=	(2,913)
Amortized cost	\$ 853,949	\$ 162,179	<u>\$ 626</u>	<u>\$ 3</u>	<u>\$ -</u>	\$ 1,016,757

The movements of the loss allowance of accounts receivable were as follows:

	2021	2020
Balance at January 1	\$ 2,913	\$ 2,406
Net remeasurement of loss allowance	198	722
Amounts written off	-	(73)
Foreign exchange gains and losses	(84)	(142)
Balance at December 31	<u>\$ 3,027</u>	<u>\$ 2,913</u>

10. INVENTORIES

	December 31		
	2021	2020	
Finished goods Work in progress Raw materials	\$ 853,089 1,358,925 	\$ 779,702 1,135,170 399,224	
	<u>\$ 2,784,411</u>	<u>\$ 2,314,096</u>	

The cost of goods sold for the years ended December 31, 2021 and 2020 was \$10,050,220 thousand and \$7,204,323 thousand, respectively. The cost of goods sold included inventory write-downs of \$102,525 thousand and \$97,438 thousand for the years ended December 31, 2021 and 2020, respectively.

11. SUBSIDIARIES

a. Subsidiaries included in the consolidated financial statements:

			Proportion of	f Ownership	
			Decem		
Investor	Investee	Nature of Activities	2021	2020	Remark
Silergy Corp. ("Silergy")	Silergy Technology ("TECH")	Development, design and sales of power management ICs	100.00%	100.00%	1)
	Silergy Semiconductor Technology (Hangzhou) Co., Ltd ("Hangzhou Silergy")	Development, design and sales of electronic components, and related technical services	100.00%	100.00%	2)
	Silergy Semiconductor (Samoa) Limited ("Silergy Samoa")	Holding company	100.00%	100.00%	3)
	Silergy Semiconductor (Hong Kong) Limited ("HK Silergy")	Holding company	100.00%	100.00%	4)
	Silicon Prospect Investment Limited ("Silicon Prospect")	Holding company	100.00%	100.00%	5)
Hangzhou Silergy	Nanjing Silergy Micro Technology Co., Ltd. ("Nanjing Silergy Micro") (originally named Nanjing Silergy Semiconductor Technology Co., Ltd. ("Nanjing Silergy"))	Development, design and sales of electronic components	66.67%	66.67%	6)
	Xian Silergy Semiconductor Technology Co., Ltd. ("Xian Silergy")	Development, design and sales of electronic components	100.00%	100.00%	7)
	Chengdu Silergy Semiconductor Technology Co., Ltd. ("Chengdu Silergy")	Development and design of electronic components	100.00%	100.00%	8)
	Shanghai Silergy Semiconductor Technology Co., Ltd. ("Shanghai Silergy")	Development and design of electronic components	100.00%	100.00%	9)
	Hefei Silergy Semiconductor Technology Co., Ltd. ("Hefei Silergy")	Development, design and sales of electronic components	100.00%	-	10)
Silergy Samoa	Silergy Technology (Taiwan) Inc. (originally named Integrated Crystal Technology Inc. ("Crystal"))	Development, design and sales of electronic components	100.00%	100.00%	11)
	Silergy Technologies Private Limited	Development, design and sales of electronic components	100.00%	100.00%	12)
	Silergy Korea Limited	Development, design and sales of electronic components	100.00%	100.00%	13)
Nanjing Silergy Micro	Shanghai Silergy Microelectronics Technology Co., Ltd. ("Shanghai Silergy Micro") (originally named Shanghai Pengxi Semiconductor Technology Co., Ltd. ("Shanghai Pengxi"))	Development and design of electronic components	100.00%	100.00%	14)
	Nanjing Silergy Micro (HK) Co., Limited ("Nanjing Silergy (HK)") (originally named Nanjing Silergy Semiconductor (Hong Kong) Technology Co., Ltd.)	Development, design and sales of electronic components	100.00%	100.00%	15)

Remarks:

- 1) In May 2008, Silergy set up TECH, which mainly develops and designs power management integrated circuits (ICs). As of December 31, 2021, the paid-in capital of TECH was US\$3,122 thousand.
- 2) In May 2008, Silergy set up Hangzhou Silergy, which develops, designs, and sells electronic components (e.g., ICs), electronic products, communications products and computer software and provides related technical services. As of December 31, 2021, the capital of Hangzhou Silergy was US\$58,520 thousand.
- 3) In December 2012, Silergy set up Silergy Samoa, a holding company. As of December 31, 2021, the capital of Silergy Samoa was US\$24,300 thousand. Silergy Samoa set up a Japan branch in April 2016. As of December 31, 2021, a total capital of US\$3,619 thousand had been injected into the Japan branch.
- 4) In October 2015, Silergy set up HK Silergy, a holding company. Silergy injected capital into HK Silergy at US\$425 thousand in April 2021. As of December 31, 2021, the capital of HK Silergy was US\$11,800 thousand.

- 5) In May 2020, Silergy set up Silicon Prospect, a holding company. Silergy injected capital into Silicon Prospect at US\$8,000 thousand in June 2021. As of December 31, 2021, the capital of Silicon Prospect was US\$13,000 thousand.
- 6) In August 2012, Hangzhou Silergy set up Nanjing Silergy, which mainly develops, designs, and sells electronic components (e.g., ICs), electronic products, communications products and computer software. On December 31, 2019, due to consideration of the overall operation plan, the Company's board of directors decided to bring in external investors and implemented a capital increase by issuing common shares at a premium in the amount of RMB100,203 thousand, and RMB15,500 thousand of capital increase was fully subscribed by the external investors. After the capital increase, the paid-in capital of Nanjing Silergy was RMB46,500 thousand and Hangzhou Silergy's proportion of ownership decreased from 100% to 66.67%. In April 2020, Nanjing Silergy changed its registration name to Nanjing Silergy Micro Technology Co., Ltd.
- 7) In April 2015, Hangzhou Silergy set up Xian Silergy, which develops, designs, and sells electronic components (e.g., ICs), semiconductors and other electronic products. As of December 31, 2021, the capital of Xian Silergy was RMB91,000 thousand.
- 8) In November 2016, Hangzhou Silergy set up Chengdu Silergy, which develops and designs electronic components (e.g., ICs), semiconductors and other electronic products. As of December 31, 2021, the capital of Chengdu Silergy was RMB34,000 thousand.
- 9) In December 2019, Hangzhou Silergy set up Shanghai Silergy, which mainly develops and designs electronic components (e.g., ICs), semiconductors and other electronic products. As of December 31, 2021, the capital of Shanghai Silergy was RMB10,000 thousand.
- 10) In August 2021, Hangzhou Silergy set up Hefei Silergy, which mainly develops, designs, and sells electronic components (e.g., ICs), semiconductors and other electronic products. As of December 31, 2021, the capital of Shanghai Silergy was RMB35,000 thousand.
- 11) In September 2014, Silergy Samoa acquired a 42.59% equity interest in Crystal, consisting of 7,028 thousand common shares, at \$71,685 thousand. Crystal mainly develops, designs, and sells electronic components. In January 2015, Silergy Samoa bought 9,472 thousand common shares of Crystal at \$99,579 thousand and thus acquired a 100% equity interest in Crystal. Crystal changed its registration name to Silergy Technology (Taiwan) Inc. in March 2017. As of December 31, 2021, Crystal's capital was \$317,000 thousand.
- 12) In May 2016, Silergy Samoa set up Silergy Technologies Private Limited in India, which develops, designs and sells electronic components. As of December 31, 2021, the capital of Silergy Technologies Private Limited was US\$2 thousand.
- 13) In November 2017, Silergy Samoa set up Silergy Korea Limited in Korea, which develops, designs and sells electronic components. As of December 31, 2021, the capital of Silergy Korea Limited was US\$311 thousand.
- 14) In April 2016, Hangzhou Silergy set up Shanghai Pengxi, which develops and designs electronic components (e.g., ICs), semiconductors and other electronic products. In June 2019, in consideration of the overall operation plan, the Company's board of directors resolved to adjust the organizational structure, by transferring all of its shares owned of Shanghai Pengxi to Nanjing Silergy (In April 2020, Nanjing Silergy changed its registration name to Nanjing Silergy Micro Technology Co., Ltd.). In August 2021, Shanghai Pengxi changed its registration name to Shanghai Silergy Microelectronics Technology Co., Ltd. ("Shanghai Silergy Micro"). As of December 31, 2021, the paid-in capital of Shanghai Silergy Micro was RMB53,000 thousand.

- 15) In December 2019, Nanjing Silergy set up Nanjing Silergy Semiconductor (Hong Kong) Technology Co., Ltd. in Hong Kong, which mainly develops, designs, and sells electronic components (e.g., ICs), semiconductors and other electronic products. In June 2020, Nanjing Silergy Semiconductor (Hong Kong) Technology Co., Ltd. changed its registration name to Nanjing Silergy Micro (HK) Co., Limited ("Nanjing Silergy (HK)"). As of December 31, 2021, Nanjing Silergy Micro has injected capital of US\$5,201 into Nanjing Silergy (HK).
- b. Details of subsidiaries that have material non-controlling interests

	•	Proportion of Ownership and Voting		
	Rights Held by Non-			
	Decem	ber 31		
Name of Subsidiary	2021	2020		
Nanjing Silergy Micro	33.33%	33.33%		

See Table 7 for information on the places of incorporation and principal places of business.

	Profit (Loss) Allocated to Non-controlling Interests		Accumulated Non-controlling	
	For the Y	ear Ended	Inte	rests
	Decem	iber 31	Decem	nber 31
Name of Subsidiary	2021	2020	2021	2020
Nanjing Silergy Micro	\$ 63,554	<u>\$ (36,683)</u>	<u>\$ 444,578</u>	<u>\$ 319,619</u>

The summarized financial information below represents amounts before intragroup eliminations.

Nanjing Silergy Micro and subsidiaries

	December 31		
	2021	2020	
Current assets Non-current assets Current liabilities Non-current liabilities	\$ 1,260,786 460,300 (363,259) (24,092)	\$ 808,830 471,474 (288,071) (33,376)	
Equity	<u>\$ 1,333,735</u>	\$ 958,857	
Equity attributable to: Owners of Nanjing Silergy Micro Non-controlling interests of Nanjing Silergy Micro	\$ 889,157 444,578 \$ 1,333,735	\$ 639,238 319,619 \$ 958,857	

	For the Year Ended December 31		
	2021	2020	
Revenue Profit (loss)/total comprehensive income for the year	\$ 2,515,945 \$ 190,661	\$ 1,272,510 \$ (110,049)	
Profit (loss)/total comprehensive income attributable to: Owners of Nanjing Silergy Micro Non-controlling interests of Nanjing Silergy Micro	\$ 127,107 63,554	\$ (73,366) (36,683)	
	<u>\$ 190,661</u>	<u>\$ (110,049)</u>	
Net cash inflow (outflow) from: Operating activities Investing activities Financing activities	\$ 295,582 (68,054) (26,051)	\$ (218,705) (181,591) 223,515	
Net cash inflow (outflow)	<u>\$ 201,477</u>	<u>\$ (176,781)</u>	

12. INVESTMENTS ACCOUNTED FOR USING THE EQUITY METHOD

	December 31	
	2021	2020
<u>Investments in associates</u>		
Material associates		
Hefei SMAT Technology Co., Ltd. ("SMAT")	\$ 455,379	\$ 474,709
Winsheng Material Technology Co., Ltd. ("WMT")	204,031	54,640
Associates that are not individually material		
Zhuhai Hengqin Accu-Rate Technology Co., Ltd. ("Accu-Rate")	150,514	-
JT Microelectronics (Shenzhen) Co., Ltd. ("JT")	44,805	
	\$ 854,729	\$ 529,349

a. Material Associates

1) SMAT

In December 2015, SMAT was set up by Hangzhou Silergy, HK Silergy and unrelated third parties. The Company acquired, through Hangzhou Silergy, a 22.22% equity interest in SMAT using a patent worth RMB100,000 thousand, and, through HK Silergy, a 16.42% equity interest for RMB73,876 thousand. The fair value of the patent was determined by an independent third party. Accordingly, a gain of RMB61,361 thousand resulting from the patent-related transaction with SMAT was recognized only to the extent of the interests in this associate that were not related to the Company. To the extent of the investment related to the Company, Hangzhou Silergy recognized an unrealized gain of RMB38,639 thousand, which would be amortized over the economic life of the patent. As of the end of 2021 and 2020, the total realized gain was \$16,776 thousand and \$16,548 thousand, respectively.

The board of directors of SMAT agreed to increase capital and complete the related procedures by the first half of 2018 and the fourth quarter of 2020. The Company did not subscribe to the capital increase in shares in accordance to the original shareholding ratio. Thus, the shareholding ratio of Hangzhou Silergy and HK Silergy dropped from 22.22% and 16.42% to 20.20% and 14.92%, respectively, in the first capital increase, and then dropped to 19.80% and 14.63% in the second capital increase. The Company recognized a loss on disposal of associates amounting to \$112 thousand.

On March 16, 2021, the board of directors of the Company resolved to dispose of 1.29% of the equity of SMAT for RMB6,500 thousand, and the transaction was completed in July 2021. The Company recognized a profit on disposal of associates amounting to \$1,779 thousand, and the shareholding ratio of Hangzhou Silergy dropped to 18.51%.

2) WMT

In November 2020, Silicon Prospect acquired 2,750,000 ordinary shares of WMT for \$55,000 thousand, and its shareholding percentage was 19.84% after the acquisition. Since Silicon Prospect has a seat on the board of directors of WMT, Silicon Prospect is able to exercise significant influence over WMT. The goodwill amounting to US\$514 thousand generated from the acquisition of WMT is included within the carrying amount of the investment.

On May 12, 2021, the board of directors of the Company subscribed for 8,800,000 shares of WMT through share issuance for cash of \$220,000 thousand, and the subscription was completed in October 2021. After the subscription, the shareholding ratio of Silicon Prospect rose to 46.09%. However, management considers that it only does exercise significant influence over WMT; thus, the Company accounts for WMT as an associate, refer to Note 5 for the details.

3) Greenpine and SMT

In April 2020, the Company acquired 3,500 ordinary shares of Greenpine for US\$36,500 thousand, and its shareholding percentage after the acquisition was 21.875%. Since the Company is able to exercise significant influence over Greenpine, and SMT was a shareholder of Greenpine, and Greenpine must be the sole investment target of SMT based on the investment agreement, the Company accounted for its shares held in SMT using the equity method starting from April 2020. The aforementioned adjustment was regarded as a disposal of all of the equity of SMT and the reacquisition of 24.671% of the equity of SMT based on its fair value of US\$28,035 thousand in April 2020. The goodwill generated from the direct and indirect acquisition of Greenpine is included within the carrying amount of the investment.

On September 14, 2020, the board of directors of the Company had resolved to dispose of 21.875% of its shareholding of Greenpine. The equity method of accounting for the investment had been discontinued and the investment was reclassified as non-current assets held for sale. The aforementioned transaction was completed in October 2020, and a gain on disposal of investments amounting to \$308,483 thousand was recognized. On the other hand, since the Company disposed of the investment of Greenpine and lost significant influence over Greenpine, the equity method of accounting for the investment of SMT had been discontinued and the investment was reclassified as financial assets at FVTPL, refer to Note 7 (u) for the details.

The summarized financial information below represents amounts shown in the associates' financial statements prepared in accordance with IFRSs adjusted by the Company for equity accounting purposes.

SMAT

Carrying amount

	December 31	
	2021	2020
Current assets Non-current assets Current liabilities Non-current liabilities	\$ 552,482 1,695,453 (339,761) (331,776)	\$ 492,305 1,734,526 (395,544) (207,645)
Equity	<u>\$ 1,576,398</u>	<u>\$ 1,623,642</u>
Proportion of the Company's ownership	33.14%	34.43%
Equity attributable to the Company Unrealized gain on disposal of intangible assets	\$ 522,479 (67,100)	\$ 559,035 (84,326)
Carrying amount	\$ 455,379	<u>\$ 474,709</u>
	For the Year End	ed December 31
	2021	2020
Operating revenue Net loss for the year	\$ 612,801 \$ (38,566)	\$\frac{\$ 275,321}{\$ (177,536)}
WMT		
	Decem	ber 31
	2021	2020
Current assets Non-current assets Current liabilities Non-current liabilities	\$ 271,689 158,828 (25,482) (11,895)	\$ 89,419 63,924 (6,161) (712)
Equity	<u>\$ 393,143</u>	<u>\$ 146,470</u>
Proportion of the Company's ownership	46.09%	<u>19.84%</u>
Equity attributable to the Company Goodwill Other intangible assets	\$ 181,197 14,231 8,603	\$ 29,061 25,579

<u>\$ 204,031</u>

\$ 54,640

	For the Year Ended December 31, 2021	From November 12, 2020 (Acquisition Date) to December 31, 2020
Operating revenue Net loss for the year	\$ 8,157 \$ (36,820)	<u>\$</u> - (869)
Greenpine (December 31, 2021 and 2020: None)		
Operating revenue		From April 2, 2020 (Acquisition Date) to September 13, 2020 (Discontinued Date)
Operating revenue Net loss for the period		\$ - \$ (194,336)
SMT (December 31, 2021 and 2020: None)		
		From April 2, 2020 (Acquisition Date) to October 27, 2020 (Discontinued Date)
Operating revenue Net loss for the period		\$ <u>-</u> \$ (145,753)

b. Associates that are not individually material

1) Accu-Rate

In July 2021, Hangzhou Silergy acquired 26.92% of the equity of Accu-Rate for RMB35,000 thousand. The goodwill generated from the acquisition of Accu-Rate is included within the carrying amount of the investment. Since the valuation of goodwill was not completed before the reporting date, the fair value of goodwill is tentative. As of December 31, 2021, the fair value of goodwill was based on the best possible estimation made by management.

2) JT

In September 2021, Hangzhou Silergy subscribed for 8.33% of the equity of JT for RMB10,000 thousand. Hangzhou Silergy paid RMB6,000 and RMB4,000 in September and December 2021, respectively. Since Hangzhou Silergy is a director of JT, Hangzhou Silergy is able to exercise significant influence over JT. The goodwill generated from the acquisition of JT is included within the carrying amount of the investment. Since the valuation of goodwill was not completed before the reporting date, the fair value of goodwill is tentative. As of December 31, 2021, the fair value of goodwill was based on the best possible estimation made by management.

The board of directors of JT agreed to increase capital and complete the related procedures by the fourth quarter of 2021. Hangzhou Silergy did not subscribe for the capital increase in shares in accordance with its original shareholding ratio. Thus, the shareholding ratio of Hangzhou Silergy decreased from 8.33% to 7.99%.

From July 16, 2021 (Acquisition Date) to December 31, 2021

The Company's share of: Loss/total comprehensive loss for the period

\$ (1,776)

Refer to Tables 6 and 7 for the nature of activities, principal places of business and countries of incorporation of the associates.

Investments accounted for using the equity method and the share of profit or loss and other comprehensive income or loss of those investments were calculated based on the associates' audited financial statements for the same period as the Company.

13. PROPERTY, PLANT AND EQUIPMENT

	Buildings	Machinery and Equipment	Office Equipment	Leasehold Improvements	Construction in Progress	Total
Cost						
Balance at January 1, 2021 Additions Disposals Reclassification Effect of foreign currency exchange differences	\$ 966,655 51,612 - 14,848 (5,055)	\$ 373,411 361,943 (949) 38,790 (3,053)	\$ 140,264 28,207 (1,315) 285 (1,764)	\$ 21,467 8,072 - - (192)	\$ 5,893 80,432 (83,458)	\$ 1,507,690 530,266 (2,264) (29,535) (10,095)
Balance at December 31, 2021	\$ 1,028,060	\$ 770,142	\$ 165.677	\$ 29,347	\$ 2,836	\$ 1,996,062
Accumulated depreciation	<u>5 1,020,000</u>	<u> </u>	<u> </u>	<u> </u>	<u> </u>	<u>~ 1,770,002</u>
Balance at January 1, 2021 Depreciation expense Disposals Reclassification Effect of foreign currency	\$ 52,493 27,533 (776)	\$ 190,640 148,997 (930)	\$ 60,047 34,101 (1,105)	\$ 13,894 3,153 - (188)	\$ - - - -	\$ 317,074 213,784 (2,035) (964)
exchange differences Balance at December 31, 2021	(272) \$ 78,978	(1,693) \$ 337,014	(976) \$ 92,067	(143) \$ 16,716		(3,084) \$ 524,775
Carrying amount at December 31, 2021	\$ 949,082	\$ 433.128	\$ 73,610	\$ 12,631	\$ 2,836	\$ 1,471,287 (Continued)

	Buildings	Machinery and Equipment	Office Equipment	Leasehold Improvements	Construction in Progress	Total
Cost						
Balance at January 1, 2020 Additions Acquisitions through business	\$ 762,743 7,647	\$ 241,885 129,045	\$ 94,412 52,004	\$ 52,690 1,717	\$ 171,317 117,223	\$ 1,323,047 307,636
combinations (Note 28) Disposals	- -	1,569 (2,796)	(7,034)	(4,199)	- -	1,569 (14,029)
Reclassification Transfers to investment properties	302,468 (121,433)	137	(315)	(28,412)	(282,169)	(8,291) (121,433)
Effect of foreign currency exchange differences	15,230	3,571	1,197	(329)	(478)	
Balance at December 31, 2020	<u>\$ 966,655</u>	<u>\$ 373,411</u>	<u>\$ 140,264</u>	<u>\$ 21,467</u>	\$ 5,893	<u>\$ 1,507,690</u>
Accumulated depreciation						
Balance at January 1, 2020 Depreciation expense Disposals Reclassification Effect of foreign currency	\$ 24,370 24,774 - 2,474	\$ 123,191 69,249 (2,796) (160)	\$ 36,919 29,625 (6,860) (18)	\$ 15,948 4,678 (4,066) (2,474)	\$ - - - -	\$ 200,428 128,326 (13,722) (178)
exchange differences	<u>875</u>	1,156	381	(192)		2,220
Balance at December 31, 2020	<u>\$ 52,493</u>	<u>\$ 190,640</u>	\$ 60,047	<u>\$ 13,894</u>	<u>\$</u>	<u>\$ 317,074</u>
Carrying amount at December 31, 2020	<u>\$ 914,162</u>	<u>\$ 182,771</u>	<u>\$ 80,217</u>	\$ 7,573	\$ 5,893	\$ 1,190,616 (Concluded)

The Company built their headquarters in Hangzhou, and the buildings were used since June 2019.

As of December 31, 2021, transfer of property rights of the buildings in Chengdu had not been completed due to local laws and regulations. The carrying amount of the buildings is RMB12,243 thousand. However, according to the agreement, relevant property rights of the Company are protected by law.

No impairment assessment was performed for the years ended December 31, 2021 and 2020 as there was no indication of impairment.

The above items of property, plant and equipment are depreciated on a straight-line basis over their estimated useful lives as follows:

Buildings	35-50 years
Machinery and equipment	3-10 years
Office equipment	2-10 years
Leasehold improvements	3-5 years

14. LEASE ARRANGEMENTS

a. Right-of-use assets

	December 31	
	2021	2020
Carrying amount		
Land	\$ 23,481	\$ 24,149
Buildings	76,906	75,686
Machinery and equipment	537	_
	<u>\$ 100,924</u>	<u>\$ 99,835</u>
	For the Year End	ded December 31
	2021	2020
Additions to right-of-use assets	<u>\$ 55,977</u>	<u>\$ 22,723</u>
Depreciation charge for right-of-use assets		
Land	\$ 540	\$ 532
Buildings	49,602	39,641
Machinery and equipment	3,218	_
	\$ 53,360	<u>\$ 40,173</u>

Except for the aforementioned addition and recognized depreciation, the Company did not have significant impairment of right-of-use assets during the 12 months ended December 31, 2021 and 2020.

The Company built their headquarters on leasehold land located in Hangzhou and plans to sublease part of the office space under operating leases. The related land use rights are presented as investment properties as set out in Note 15. The amounts disclosed above related to the right-of-use assets do not include right-of-use assets that meet the definition of investment properties.

b. Lease liabilities

	December 31	
Comming amount	2021	2020
Carrying amount		
Current	<u>\$ 46,191</u>	\$ 36,793
Non-current	<u>\$ 33,091</u>	<u>\$ 40,759</u>
Range of discount rate for lease liabilities was as follows:		
	Decen	ıber 31
	2021	2020
Buildings	1.88%-2.88%	1.88%-2.88%
Machinery and equipment	1.88%	-

c. Material lease activities and terms

The Company also leases land, buildings and machinery and equipment for the plants and offices and for the use of research and development with lease terms of 1 to 50 years. The Company does not have bargain purchase options to acquire the leasehold land, buildings and machinery and equipment at the end of the lease terms. In addition, the Company is prohibited from subleasing or transferring all or any portion of the underlying assets without the lessor's consent.

d. Other lease information

For the investment properties leased out under operating leases, refer to Note 15.

	For the Year Ended December 31		
	2021	2020	
Expenses relating to short-term leases	\$ 13,168	\$ 15,182	
Total cash outflow for leases	\$ (67,071)	\$ (54,888)	

The Company's leases of certain land and buildings qualify as low-value asset leases. The Company has elected to apply the recognition exemption and thus, did not recognize right-of-use assets and lease liabilities for these leases.

15. INVESTMENT PROPERTIES

	Buildings	Right-of-use Assets	Total
Cost			
Balance at January 1, 2021 Transfers from property, plant and equipment Effects of foreign currency exchange differences	\$ 583,361 68,311 (3,122)	\$ 18,566 (99)	\$ 601,927 68,311 (3,221)
Balance at December 31, 2021	<u>\$ 648,550</u>	<u>\$ 18,467</u>	<u>\$ 667,017</u>
Accumulated depreciation and impairment			
Balance at January 1, 2021 Transfers from property, plant and equipment Depreciation expense Effects of foreign currency exchange differences	\$ 19,137 964 13,389 (103)	\$ 606 402 (3)	\$ 19,743 964 13,791 (106)
Balance at December 31, 2021	<u>\$ 33,387</u>	<u>\$ 1,005</u>	<u>\$ 34,392</u>
Carrying amount at December 31, 2021	<u>\$ 615,163</u>	<u>\$ 17,462</u>	<u>\$ 632,625</u>
Cost			
Balance at January 1, 2020 Transfers from property, plant and equipment Transfers from right-of-use assets Effects of foreign currency exchange differences Balance at December 31, 2020	\$ 452,508 121,433 	\$ 18,081 198 	\$ 470,589 121,433 198 9,707 \$ 601,927 (Continued)

	Buildings	Right-of-use Assets	Total
Accumulated depreciation and impairment			
Balance at January 1, 2020 Depreciation expense Effects of foreign currency exchange differences	\$ 6,966 11,835 336	\$ 199 396 11	\$ 7,165 12,231 347
Balance at December 31, 2020	\$ 19,137	<u>\$ 606</u>	<u>\$ 19,743</u>
Carrying amount at December 31, 2020	<u>\$ 564,224</u>	<u>\$ 17,960</u>	\$ 582,184 (Concluded)

Right-of-use assets included in investment properties refer to land located in Hangzhou, which the Company leased to build their headquarters, and planned to sublease part of their office space to others under operating leases.

The maturity analysis of lease payments receivable of investment properties leased under operating leases as of December 31, 2021 and 2020 was as follows:

	December 31		
	2021	2020	
Year 1	\$ 63,256	\$ 24,851	
Year 2	77,651	28,361	
Year 3	58,123	22,786	
Year 4	41,042	20,632	
Year 5	22,557	14,372	
Over year 5	92,170	-	
	<u>\$ 354,799</u>	<u>\$ 111,002</u>	

Management was unable to reliably measure the fair value of investment properties located in Hangzhou and Xi'an, because the market for comparable properties in those areas is inactive and alternative reliable measurements of fair value are not available; therefore, the Company determined that the fair values of the investment properties are not reliably measurable.

Investment properties are depreciated using the straight-line method over their estimated useful lives as follows:

Main buildings	35-46 years
Right-of-use assets	50 years

16. GOODWILL

	For the Year Ended December	
	2021	2020
<u>Cost</u>		
Balance at January 1 Additional amounts recognized from business combinations that	\$ 2,549,161	\$ 2,550,552
occurred during the year (Note 28) Effect of foreign currency exchange differences	(62,646)	107,319 (108,710)
Balance at December 31	<u>\$ 2,486,515</u>	<u>\$ 2,549,161</u>
Accumulated impairment losses		
Balance at January 1 Impairment losses recognized Effect of foreign currency exchange differences	\$ 724,232 412,103 (20,080)	\$ 409,308 334,101 (19,177)
Balance at December 31	<u>\$ 1,116,255</u>	<u>\$ 724,232</u>
Carrying amount at December 31	<u>\$ 1,370,260</u>	<u>\$ 1,824,929</u>

For the year ended December 31, 2021, the Company evaluated the goodwill generated from the acquisition of the power management related businesses and net assets of Maxim Integrated Products, Inc. ("Maxim") and Jieng Tai International Electronic Co. ("Jieng Tai") and recognized impairment losses on goodwill of \$312,040 thousand and \$100,063 thousand for Maxim and Jieng Tai, respectively. The recoverable amount of Maxim and Jieng Tai was US\$61,114 thousand and US\$0 thousand, respectively, which was determined on the basis of the value in use and the discount rate of 13.9% and 14.2%, respectively. The main reason for the impairment loss was the lower than expected profitability of the related products.

For the year ended December 31, 2020, the Company evaluated the goodwill generated from the acquisition of the power management related businesses and net assets of Maxim, NXP B.V. ("NXP"), and NewEdge Technologies Inc. ("NewEdge"), and recognized impairment losses on goodwill of \$193,197 thousand, \$114,395 thousand and \$26,509 thousand for Maxim, NXP and NewEdge, respectively. The recoverable amount of Maxim and NXP was US\$76,474 thousand and US\$11,203 thousand, respectively, which was determined on the basis of the value in use and the discount rate of 13.0% and 17.4%, respectively. The main reason for the impairment loss was the lower than expected profitability of the related products. In addition, the Company evaluated that NewEdge is no longer economically viable, thus, the full amount of goodwill was recognized as an impairment loss.

17. OTHER INTANGIBLE ASSETS

	omputer oftware	echnical now-how	Customer elationships	Total
Cost				
Balance at January 1, 2021 Additions	\$ 123,116 81,281	\$ 457,039 28,221	\$ 1,131,790	\$ 1,711,945 109,502 (Continued)

	Computer Software	Technical Know-how	Customer Relationships	Total
Disposals	\$ (4,158)	\$ -	\$ -	\$ (4,158)
Effect of foreign currency exchange differences	(3,959)	(10,063)	(31,487)	(45,509)
Balance at December 31, 2021	<u>\$ 196,280</u>	<u>\$ 475,197</u>	\$ 1,100,303	<u>\$ 1,771,780</u>
Accumulated amortization				
Balance at January 1, 2021 Amortization expenses Disposals Effect of foreign currency	\$ 106,090 32,739 (4,158)	\$ 290,915 53,472	\$ 482,310 97,444	\$ 879,315 183,655 (4,158)
exchange differences	(3,164)	(6,706)	(14,517)	(24,387)
Balance at December 31, 2021	<u>\$ 131,507</u>	\$ 337,681	\$ 565,237	<u>\$ 1,034,425</u>
Carrying amount at December 31, 2021	<u>\$ 64,773</u>	<u>\$ 137,516</u>	<u>\$ 535,066</u>	<u>\$ 737,355</u>
Cost				
Balance at January 1, 2020 Additions Acquisitions through business	\$ 99,075 29,423	\$ 453,435 6,872	\$ 1,184,251 -	\$ 1,736,761 36,295
combinations (Note 28) Disposals Effect of foreign currency	(254)	12,154	6,249	18,403 (254)
exchange differences	(5,128)	(15,422)	(58,710)	(79,260)
Balance at December 31, 2020	<u>\$ 123,116</u>	<u>\$ 457,039</u>	<u>\$ 1,131,790</u>	<u>\$ 1,771,945</u>
Accumulated amortization				
Balance at January 1, 2020 Amortization expenses Disposals Effect of foreign currency	\$ 83,550 27,620 (254)	\$ 231,694 67,935	\$ 401,835 103,911	\$ 717,079 199,466 (254)
exchange differences	(4,826)	(8,714)	(23,436)	(36,976)
Balance at December 31, 2020	<u>\$ 106,090</u>	<u>\$ 290,915</u>	<u>\$ 482,310</u>	<u>\$ 879,315</u>
Carrying amount at December 31, 2020	<u>\$ 17,026</u>	<u>\$ 166,124</u>	<u>\$ 649,480</u>	\$ 832,630 (Concluded)

The above items of intangible assets are amortized on a straight-line basis over their estimated useful lives as follows:

Computer software	3-10 years
Technical know-how	6-10 years
Customer relationships	5-12 years

18. PREPAYMENTS

	December 31		
	2021	2020	
<u>Current</u>			
Prepayments to suppliers	\$ 328,944	\$ 58,841	
Offset against business tax payable	69,496	56,892	
Prepaid expenses	22,855	10,198	
Other prepayments	24,788	26,968	
	<u>\$ 446,083</u>	<u>\$ 152,899</u>	
Non-current			
Prepayments for equipment	<u>\$ 18,609</u>	\$ 40,229	

19. ACCOUNTS PAYABLE

	December 31	
	2021	2020
Accounts payable - operating	<u>\$ 733,715</u>	<u>\$ 616,402</u>

The Company has financial risk management policies in place to ensure that all payables are paid within the pre-agreed credit terms.

20. OTHER PAYABLES AND LIABILITIES

	December 31	
	2021	2020
Current		
Other payables		
Payables for salaries and bonuses	\$ 793,769	\$ 475,174
Payables for equipment	67,368	29,664
Payables for remuneration of directors	11,850	7,900
Payables for property tax	8,620	1,238
Payables for dividends	8,311	4,167
Payables for mask fees	3,782	5,348
Payables for business tax	1,789	143
Payables for commissions	-	51,366
Payables for royalties	-	12,816
Others	121,699	84,953
	<u>\$ 1,017,188</u>	\$ 672,769
Other liabilities		
Contract liabilities	\$ 33,853	\$ 39,341
Others	15,446	7,009
	\$ 49,299	\$ 46,350

In December 2016, the Company signed a cross-licensing agreement with Monolithic Power Systems, Inc. regarding particular patents. The agreement stated that the Company has to pay US\$150 thousand each quarter, for 5 years from the end of December 2016 to the end of September 2021, totaling US\$3,000 thousand. As of December 31, 2020, the payables for royalties were US\$450 thousand, which had been fully paid in September 2021.

21. RETIREMENT BENEFIT PLANS

a. Defined contribution plans

Silergy Technology (Taiwan) Inc. (originally named Integrated Crystal Technology Inc.) adopted a pension plan under the Labor Pension Act in Taiwan (LPA), which is a state-managed defined contribution plan. Under the LPA, an entity makes monthly contributions to employees' individual pension accounts at 6% of monthly salaries and wages.

The employees of Silergy's subsidiaries in China are members of retirement benefit plans operated by their respective governments. The subsidiaries are required to contribute a specified percentage of payroll costs to the retirement benefit scheme to fund the benefits. The only obligation of the Company with respect to the retirement benefit plan is to make the specified contributions.

Silergy's subsidiaries, branches and offices in other areas are required to contribute to the retirement benefit plans according to the relevant policies in their respective areas.

b. Defined benefit plans

Silergy Technology (Taiwan) Inc. adopted a defined benefit plan under the Labor Standards Act of Taiwan (LSA), under which pension benefits are calculated on the basis of the length of service and average monthly salaries of the six months before retirement. Silergy Technology (Taiwan) Inc. (originally named Integrated Crystal Technology Inc.) contributes amounts equal to 2% of total monthly salaries and wages to a pension fund administered by the pension fund monitoring committee. Pension contributions are deposited in the Bank of Taiwan in the committee's name. Before the end of each year, the Company assesses the balance in the pension fund. If the amount of the balance in the pension fund is inadequate to pay retirement benefits for employees who conform to retirement requirements in the next year, the Company is required to fund the difference in one appropriation that should be made before the end of March of the next year. The pension fund is managed by the Bureau of Labor Funds ("the Bureau") under Taiwan's Ministry of Labor; the Company has no right to influence the Bureau's investment policy and strategy.

The amounts included in the consolidated balance sheets in respect of the Company's defined benefit plans were as follows:

	December 31	
	2021	2020
Present value of defined benefit obligation Fair value of plan assets	\$ 1,415 (2,304)	\$ 1,233 (2,228)
Net defined benefit assets	<u>\$ (889)</u>	<u>\$ (995)</u>

Movements in net defined benefit liabilities (assets) were as follows:

	Present Value of the Defined Benefit Obligation	Fair Value of the Plan Assets	Net Defined Benefit Liabilities (Assets)
Balance at January 1, 2021 Net interest expense (income) Recognized in profit or loss Remeasurement	\$ 1,233 6 6	\$ (2,228) (10) (10)	\$ (995) (4) (4)
Return on plan assets (excluding amounts included in net interest) Actuarial loss - experience adjustments Actuarial loss - changes in financial	52	(30)	(30) 52
assumptions Recognized in other comprehensive income Contributions from the employer	124 176	(30) (36)	124 146 (36)
Balance at December 31, 2021	<u>\$ 1,415</u>	<u>\$ (2,304)</u>	<u>\$ (889)</u>
Balance at January 1, 2020 Net interest expense (income) Recognized in profit or loss Remeasurement	\$ 948	\$ (2,108) (16) (16)	\$ (1,160) (9) (9)
Return on plan assets (excluding amounts included in net interest) Actuarial loss - experience adjustments Actuarial loss - changes in financial	- 71	(69) -	(69) 71
assumptions Recognized in other comprehensive income Contributions from the employer	207 278	(69) (35)	207 209 (35)
Balance at December 31, 2020	<u>\$ 1,233</u>	<u>\$ (2,228)</u>	<u>\$ (995)</u>

Through the defined benefit plans under the Labor Standards Act in Taiwan, the Company is exposed to the following risks:

- 1) Investment risk: The plan assets are invested in domestic and foreign equity and debt securities, bank deposits, etc. The investment is conducted at the discretion of the Bureau or under the mandated management. However, in accordance with relevant regulations, the return generated by plan assets should not be below the interest rate for a 2-year time deposit with local banks.
- 2) Interest risk: A decrease in the government or corporate bond interest rate will increase the present value of the defined benefit obligation; however, this will be partially offset by an increase in the return on the plan's debt investments.
- 3) Salary risk: The present value of the defined benefit obligation is calculated by reference to the future salaries of plan participants. As such, an increase in the salary of the plan participants will increase the present value of the defined benefit obligation.

The actuarial valuations of the present value of the defined benefit obligation were carried out by qualified actuaries. The significant assumptions used for the purposes of the actuarial valuations were as follows:

	December 31	
	2021	2020
Discount rate	0.57%	0.44%
Expected rate of salary increase	2.50%	2.00%

If possible reasonable change in each of the significant actuarial assumptions will occur and all other assumptions will remain constant, the present value of the defined benefit obligation would decrease/increase as follows:

	December 31	
	2021	2020
Discount rate		
0.5% increase	\$ (114)	\$ (105)
0.5% decrease	\$ 125	\$ 103
Expected rate of salary increase		
0.5% increase	\$ 121	\$ 113
0.5% decrease	<u>\$ (111)</u>	<u>\$ (103)</u>

The sensitivity analysis presented above may not be representative of the actual change in the present value of the defined benefit obligation as it is unlikely that the change in assumptions would occur in isolation of one another as some of the assumptions may be correlated.

	December 31	
	2021	2020
Expected contributions to the plan for the next year	<u>\$ 37</u>	<u>\$ 35</u>
Average duration of the defined benefit obligation	17.04 years	18.07 years

22. EQUITY

a. Common shares

	December 31	
	2021	2020
Number of shares authorized (in thousands)	200,000	200,000
Shares authorized	<u>\$ 2,000,000</u>	\$ 2,000,000
Number of shares issued and fully paid (in thousands)	94,357	92,902
Shares issued	\$ 943,567	\$ 929,014

Fully paid common shares, which have a par value of NT\$10, carry one vote per share and a right to dividends.

For the years ended December 31, 2021 and 2020, Silergy's shares increased by 1,455 thousand and 1,421 thousand because of the employees' exercise of their employee share options and the issuance of restricted shares to employees, respectively.

b. Capital surplus

	December 31		
	2021	2020	
May be used to offset a deficit, distributed as cash dividends, or transferred to share capital (1)			
Issuance of ordinary shares Employee share options	\$ 6,136,738 456,652	\$ 5,632,897 303,279	
Employee restricted shares	980,615	711,110	
May be used to offset a deficit only			
Share of changes in capital surplus of associates Change in percentage of ownership interest in subsidiaries (2)	8,742 8,218	6,009 75,466	
May not be used for any purpose			
Employee share options Employee restricted shares	1,088,649 576,872	719,761 350,614	
	\$ 9,256,486	\$ 7,799,136	

- 1) Such capital surplus may be used to offset a deficit; in addition, when the Company has no deficit, such capital surplus may be distributed as cash dividends or transferred to share capital (limited to a certain percentage of the Company's capital surplus and to once a year).
- 2) Such capital surplus arises from the effects of changes in ownership interests in subsidiaries resulting from equity transactions other than actual disposals or acquisitions or from employee share options of subsidiaries.

c. Retained earnings and dividend policy

Under the Company's dividend policy in the Articles, where the Company made a profit in a fiscal year, the profit shall be first utilized for paying taxes, offsetting losses of previous years, setting aside as legal reserve 10% of the remaining profit, setting aside or reversing a special reserve in accordance with the laws and regulations, and then any remaining profit together with any undistributed retained earnings shall be used by the Company's board of directors as the basis for proposing a distribution plan, which should be resolved in the shareholders' meeting for the distribution of dividends and bonuses to shareholders. In the case of dividends to be paid in cash, the Company's board of directors shall report such distribution in the next annual shareholders' general meeting, after the Company's board of directors approves the distribution of dividends in cash. For the policies on the distribution of employees' compensation and remuneration of directors and supervisors before and after amendment, refer to Note 24(g) on employee benefits expense.

Appropriation of earnings to the legal reserve shall be made until the legal reserve equals Silergy's paid-in capital. The legal reserve may be used to offset deficit. If Silergy has no deficit and the legal reserve has exceeded 25% of Silergy's paid-in capital, the excess may be transferred to capital or distributed in cash.

The appropriations of earnings for 2020 and 2019 were as follows:

	Appropriation of Earnings For the Year Ended December 31		Dividends Per Share (NT\$) For the Year Ended December 3				_		
	2020		iea D	2019	. —	<u>e year Ei</u> 2020		ember 3. 2019	<u>L</u>
Legal reserve	\$	_	\$	232,588	\$	_	\$	_	
Special reserve	425,	963	7	466,276	4	-	4	-	
Cash dividends	975,	465		686,101		10.5		7.5	

The above appropriations for cash dividends were resolved by the Company's board of directors on March 16, 2021 and March 18, 2020, respectively; the other proposed appropriations were resolved by the shareholders in their meeting on July 8, 2021 and June 11, 2020, respectively.

In 2020, since the exercise of employee stock options and employee restricted shares is not entitled to dividend distribution, the actual cash dividends per share distributed was adjusted to NT\$10.46497049.

In 2019, since the exercise of employee stock options and employee restricted shares is not entitled to dividend distribution, the actual cash dividends per share distributed was adjusted to NT\$7.47526328.

The appropriations of earnings for 2021, which were proposed by the Company's board of directors on March 10, 2022, were as follows:

	Appropriation of Earnings	Dividends Per Share (NT\$)
Special reserve	\$ 332,488	\$ -
Cash dividends	1,698,420	18

The above appropriation for cash dividends was resolved by the Company's board of directors; the other proposed appropriation was resolved by the shareholders in their meeting on May 27, 2022.

d. Other equity items

1) Exchange differences on translating the financial statements of foreign operations

	2021	2020
Balance at January 1	\$ (1,129,475)	\$ (703,512)
Recognized for the year		
Exchange differences arising on translation to the		
presentation currency	(583,325)	(895,392)
Exchange differences on translating the financial		
statements of foreign operations	255,722	422,054
Share of other comprehensive income of associates	ŕ	ŕ
accounted for using the equity method	(4,885)	47,375
Balance at December 31	<u>\$ (1,461,963)</u>	\$ (1,129,475)

2) Unearned employee benefits

In the meetings of the shareholders, the shareholders approved a restricted share plan for employees (see Note 27 for the details).

	2021	2020
Balance at January 1	\$ (180,211)	\$ (136,158)
Shares granted	(497,693)	(288,657)
Share-based payment expenses recognized	362,697	244,604
Balance at December 31	<u>\$ (315,207)</u>	<u>\$ (180,211</u>)
e. Non-controlling interests		
	2021	2020
Balance at January 1	\$ 319,619	\$ 356,696
Net income (loss)	63,554	(36,683)
Exchange differences arising on translation to the presentation	,	(
currency	(534)	5,463
Exchange differences on translating the financial statements of		
foreign operations	(5,309)	(4,314)
Change in percentage of ownership interest in subsidiaries	67,248	(1,543)
	<u> </u>	(1,0.0)
Balance at December 31	\$ 444,578	\$ 319,619

23. REVENUE

	For the Year Ended December 31		
	2021	2020	
Revenue from contracts with customers Revenue from the sale of goods Revenue from the rendering of services	\$ 21,488,658 17,408	\$ 13,873,447 2,998	
ner state from the remaining of services	\$ 21,506,066	\$ 13,876,445	

a. Contract information

Refer to Note 4 (o).

b. Contract balances

	December 31, 2021	December 31, 2020	January 1, 2020
Trade receivables (Note 9)	<u>\$ 1,919,874</u>	\$ 1,016,757	\$ 940,390
Contract liabilities Sale of goods Operating leases	\$ 8,175 25,678	\$ 27,164 12,177	\$ 17,669
	<u>\$ 33,853</u>	\$ 39,341	<u>\$ 17,669</u>

The changes in the balance of contract assets and contract liabilities primarily result from the timing difference between the Company's satisfaction of performance obligations and the respective customer's payment.

Revenue in the current year that was recognized from the contract liability balance at the beginning of the year and from the performance obligations satisfied in the previous periods was summarized as follows:

	For the Year Ended December 31		
	2021	2020	
From contract liabilities at the beginning of the year			
Sale of goods	\$ 27,164	\$ 17,669	
Operating leases	12,177	_	
	\$ 39,341	<u>\$ 17,669</u>	

For information regarding revenue details, refer to Note 35.

24. NET PROFIT

a. Other operating income and expenses

	For the Year Ended December 31		
	2021	2020	
Gain on disposal of intangible assets Net loss on disposal of property, plant and equipment	\$ 16,776 (60)	\$ 50,810 (307)	
	<u>\$ 16,716</u>	\$ 50,503	

b. Other income

	For the Year Ended December 31		
	2021	2020	
Rental income	\$ 76,071	\$ 27,688	
Dividend income	66,127	-	
Government grants	50,063	183,181	
Others	21,095	<u>15,667</u>	
	<u>\$ 213,356</u>	<u>\$ 226,536</u>	

c. Interest expense

	For the Year Ended December 31		
	2021	2020	
Interest on lease liabilities Interest on bank loans	\$ 1,096 	\$ 691 290	
	<u>\$ 1,096</u>	<u>\$ 981</u>	

d. Depreciation and amortization

e.

f.

	For the Year End 2021	ded December 31 2020
Other intangible assets Property, plant and equipment Right-of-use assets	\$ 183,655 213,784 53,360	\$ 199,466 128,326 40,173
Investment properties	13,791	12,231
	<u>\$ 464,590</u>	<u>\$ 380,196</u>
An analysis of depreciation by function Operating cost	\$ 95,038 172,106	\$ 27,764 140,735
Operating expenses Non-operating income and expenses	13,791	12,231
	\$ 280,935	<u>\$ 180,730</u>
An analysis of amortization by function Operating expenses	<u>\$ 183,655</u>	<u>\$ 199,466</u>
Operating expenses directly related to investment properties		
	For the Year End	
	2021	2020
Direct operating expenses from investment properties generating rental income Direct operating expenses from investment properties not	\$ 19,853	\$ 7,566
generating rental income	12,481	23,745
	<u>\$ 32,334</u>	<u>\$ 31,311</u>
Employee benefits expense		
	For the Year End 2021	ded December 31 2020
Post-employment benefits (Note 21) Defined contribution plan Defined benefit plans	\$ 126,666 (4) 126,662	$\begin{array}{c} \$ & 27,850 \\ \underline{ & (9)} \\ \hline 27,841 \end{array}$
Share-based payments Equity-settled Short term applicate benefits	<u>884,958</u>	551,414
Short-term employee benefits Salary Labor and health insurance Others	2,195,823 116,511 166,559	1,613,095 80,774 133,793
Total employee benefits expense	<u>2,478,893</u> <u>\$ 3,490,513</u>	1,827,662 \$ 2,406,917
An analysis of employee benefits expense by function Operating expenses	<u>\$ 3,490,513</u>	<u>\$ 2,406,917</u>

g. Employees' compensation and remuneration of directors

The Company accrued employees' compensation and remuneration of directors at rates of 8% to 20% and no higher than 2%, respectively, of net profit before income tax, employees' compensation, and remuneration of directors. The employees' compensation and remuneration of directors for the years ended December 31, 2021 and 2020 which have been approved by the Company's board of directors on March 10, 2022 and March 16, 2021, respectively, were as follows:

Accrual rate

	For the Year Ended December 31		
	2021	2020	
Employees' compensation	8.76%	8.10%	
Remuneration of directors	0.19%	0.22%	
Amount			
	For the Year End	ed December 31	
	2021	2020	
Employees' compensation	\$ 560,180	\$ 289,580	
Remuneration of directors	11,850	7,900	

If there is a change in the amounts after the annual consolidated financial statements are authorized for issue, the differences are recorded as a change in the accounting estimate.

There was no difference between the actual amounts of employees' compensation and remuneration of directors paid and the amounts recognized in the consolidated financial statements for the years ended December 31, 2019. Part of the employees' compensation and remuneration of directors for the year ended December 31, 2020 has yet to be distributed.

Information on the employees' compensation and remuneration of directors resolved by Silergy's board of directors is available at the Market Observation Post System website of the Taiwan Stock Exchange.

25. INCOME TAX

a. Major components of tax expense recognized in profit or loss

	For the Year Ended December 31		
	2021	2020	
Current tax			
In respect of the current year	\$ 624,695	\$ 94,684	
In respect of prior years	(1,636)	5,243	
Deferred tax			
In respect of the current year	(7,629)	(16,927)	
Income tax expense recognized in profit or loss	<u>\$ 615,430</u>	<u>\$ 83,000</u>	

A reconciliation of accounting profit and income tax expense was as follows:

	For the Year Ended December 3		
	2021	2020	
Profit before tax	<u>\$ 6,412,760</u>	\$ 3,324,795	
Income tax expense calculated at the statutory rate	\$ 989,468	\$ 112,432	
Nondeductible expenses in determining taxable income	31,847	25,590	
Tax-exempt income	(198,090)	-	
Tax credit of research and development	(142,953)	(51,291)	
Unrecognized loss carryforwards used	(62,025)	(8,345)	
Adjustments for prior year's current tax expense	(1,636)	5,243	
Others	(1,181)	(629)	
Income tax expense recognized in profit or loss	\$ 615,430	\$ 83,000	

Silergy and Silergy Samoa are exempt from business income tax in accordance with local laws and regulations.

The applicable corporate tax rate for Silergy Technology (Taiwan) Inc. (originally named Integrated Crystal Technology Inc.) in the ROC was 20%.

The applicable tax rate used by Hangzhou Silergy, Nanjing Silergy Micro (originally named Nanjing Silergy), Xian Silergy, Shanghai Silergy Micro (originally named Shanghai Pengxi), Chengdu Silergy, Shanghai Silergy and Hefei Silergy in China is 25%. The applicable tax rate used by branch of Silergy in Hong Kong and Nanjing Silergy (HK) in Hong Kong is 16.5%. Nanjing Silergy Micro obtained approval from local tax authorities to have tax credits on its IC design business. Thus, the applicable tax rate for Nanjing Silergy Micro was nil in 2016 and 2017 and will be 12.5% from 2018 to 2020. In addition, starting from 2021, the tax rate applicable to Nanjing Silergy Micro decreased to 15% after approval was obtained from the local tax authorities, as tax credits are given to high-tech enterprises. Hangzhou Silergy obtained approval from the local tax authorities to have an additional tax-deduction; the applicable tax rate decreased to 10%. Tax rates used by other entities operating in other jurisdictions are based on the tax laws in those jurisdictions.

b. Income tax recognized in other comprehensive income

	For the Year Ended December 31		
	2021	2020	
Deferred tax			
In respect of the current year Remeasurement of defined benefit plan	<u>\$ 29</u>	<u>\$ 42</u>	

c. Deferred tax assets and liabilities

The movements of deferred tax assets and deferred tax liabilities were as follows:

For the year ended December 31, 2021

	Opening Balance	Recognized in Profit or Loss	Recognized in Other Comprehen- sive Income	Exchange Difference	Closing Balance
Deferred tax assets					
Temporary differences Write-downs of inventory Property, plant and equipment Allowance for uncollectible	\$ 24,238 5,269	\$ 11,639 1,322	\$ - -	\$ (129) (164)	\$ 35,748 6,427
amounts Unrealized gain on disposal of	11	219	-	1	231
intangible assets Others	8,433 301	(1,678) 4,749		(45) (16)	6,710 5,034
	\$ 38,252	<u>\$ 16,251</u>	<u>\$ -</u>	<u>\$ (353)</u>	<u>\$ 54,150</u>
Deferred tax liabilities					
Temporary differences Financial assets at FVTPL Prepaid pension	\$ 10,828 58	\$ 8,622 	\$ - (29)	\$ (58) (1)	\$ 19,392 <u>28</u>
	<u>\$ 10,886</u>	<u>\$ 8,622</u>	<u>\$ (29)</u>	<u>\$ (59)</u>	<u>\$ 19,420</u>
For the year ended December :	31 2020				
	Opening Balance	Recognized in Profit or Loss	Recognized in Other Comprehen- sive Income	Exchange Difference	Closing Balance
Deferred tax assets	Opening		Other Comprehen-		
Deferred tax assets Temporary differences Write-downs of inventory Property, plant and equipment Allowance for uncollectible	Opening Balance \$ 15,888	\$ 7,949 2,985	Other Comprehen-	\$ 401 (234)	\$ 24,238 5,269
Deferred tax assets Temporary differences Write-downs of inventory Property, plant and equipment Allowance for uncollectible amounts Unrealized gain on disposal of	Opening Balance \$ 15,888	\$ 7,949 2,985	Other Comprehen- sive Income	\$ 401 (234)	\$ 24,238 5,269
Deferred tax assets Temporary differences Write-downs of inventory Property, plant and equipment Allowance for uncollectible amounts	Opening Balance \$ 15,888	\$ 7,949 2,985	Other Comprehen- sive Income	\$ 401 (234)	\$ 24,238 5,269
Deferred tax assets Temporary differences Write-downs of inventory Property, plant and equipment Allowance for uncollectible amounts Unrealized gain on disposal of intangible assets	Opening Balance \$ 15,888 2,518 14 9,963	\$ 7,949 2,985 (3) (1,655)	Other Comprehensive Income	\$ 401 (234)	\$ 24,238 5,269 11 8,433
Deferred tax assets Temporary differences Write-downs of inventory Property, plant and equipment Allowance for uncollectible amounts Unrealized gain on disposal of intangible assets	Opening Balance \$ 15,888 2,518 14 9,963 1,044	\$ 7,949 2,985 (3) (1,655) (718)	Other Comprehensive Income	\$ 401 (234) - 125 (25)	\$ 24,238 5,269 11 8,433 301

d. Unused loss carryforwards for which no deferred tax assets have been recognized in the consolidated balance sheets

	For the Year En	For the Year Ended December 31		
	2021	2020		
Loss carryforwards				
Expiry in 2021	\$ -	\$ 51,448		
Expiry in 2022	-	94,571		
Expiry in 2023	-	48,812		
Expiry in 2024	-	74,725		
Expiry in 2025	174,196	18,311		
Expiry in 2026	22,989	23,750		
	\$ 197,18 <u>5</u>	\$ 311,617		

e. Income tax assessments

The tax returns of Silergy Technology (Taiwan) Inc. (originally named Integrated Crystal Technology Inc.) through 2019 have been assessed by the tax authorities.

26. EARNINGS PER SHARE

Unit: Dollars Per Share

	For the Year En	For the Year Ended December 31		
	2021	2020		
Basic earnings per share	\$ 61.51	\$ 35.72		
Diluted earnings per share	<u>\$ 57.72</u>	\$ 34.01		

The earnings and weighted average number of common shares outstanding used in the computation of earnings per share were as follows:

Net Profit for the Year

	For the Year Ended December 3	
	2021	2020
Earnings used in the computation of basic and diluted earnings per		
share	\$ 5,733,776	<u>\$ 3,278,478</u>

Common Shares Outstanding

(In Thousands of Shares)

	For the Year Ended December 31	
	2021	2020
Weighted average number of common shares used in the		
computation of basic earnings per share	93,217	91,776
Effect of potentially dilutive common shares:		
Employee share options	5,698	4,169
Restricted shares for employees	285	285
Employees' compensation	<u> 136</u>	<u> 178</u>
Weighted average number of common shares used in the		
computation of diluted earnings per share	<u>99,336</u>	<u>96,408</u>

The Company offered to settle compensation paid to employees in cash or shares, therefore, the Company assumed the entire amount of the compensation will be settled in shares and the resulting potential shares were included in the weighted average number of shares outstanding used in the computation of diluted earnings per share, as the effect is dilutive. Such dilutive effect of the potential shares is included in the computation of diluted earnings per share until the number of shares to be distributed to employees is resolved in shareholders' meeting in the following year.

27. SHARE-BASED PAYMENT ARRANGEMENTS

a. Employee share option plan of the Company

The outstanding options granted are valid for 10 years and exercisable at certain percentages after a certain period from the grant date. Except for options currently outstanding but granted before the IPO whose exercise price needs to be separately agreed on, other options were granted at an exercise price equal to the closing price of the Company's common shares listed on the Taiwan Stock Exchange on the grant dates.

The board of directors of Silergy agreed to issue 2,500,000 options on March 19, 2019. Upon completion of registration with the FSC, Silergy issued 166,000 options, 92,500 options, 25,000 options, 2,187,000 options and 29,500 options in August 2019, November 2019, December 2019, March 2020 and April 2020, respectively. Each option entitles the holder to subscribe for one common share of Silergy.

The board of directors of Silergy agreed to issue 2,000,000 options on March 18, 2020. Upon completion of registration with the FSC, Silergy issued 227,500 options, 64,500 options, 41,600 options, 1,167,100 options, 17,500 options and 21,500 options in August 2020, November 2020, December 2020, March 2021, May 2021 and June 2021, respectively. Each option entitles the holder to subscribe for one common share of Silergy.

The board of directors of Silergy agreed to issue 1,350,000 options on March 16, 2021. Upon completion of registration with the FSC, Silergy issued 28,300 options and 34,700 options in August 2021 and December 2021. Each option entitles the holder to subscribe for one common share of Silergy.

Information about employee share options was as follows:

)21	20	020	
Employee Share Options	Units of Options	Weighted- average Exercise Price	Units of Options	Weighted- average Exercise Price
Balance at January 1	7,265,037	\$ 603	5,889,589	\$ 450
Options granted	1,269,100	2,331	2,550,100	862
Options exercised	(1,262,303)	410	(1,174,652)	395
Balance at December 31	7,271,834	938	7,265,037	603
Options exercisable, at December 31	2,233,226	445	2,032,579	393
Weighted-average fair value of options granted (\$)	<u>\$ 718</u>		<u>\$ 287</u>	

For any subsequent changes in Silergy's capital surplus, the exercise price or the number of shares corresponding to each option unit is adjusted in accordance with the rules for each plan.

For the years ended December 31, 2021 and 2020, the weighted-average share prices at the date of exercise were NT\$3,783 and NT\$1,734, respectively.

Information about outstanding options as of December 31, 2021 and 2020 was as follows:

	December 31		
	2021	2020	
Range of exercise price	\$47-\$4,265	\$47-\$2,330	
Weighted-average remaining contractual life (years)	0.99-9.95	1.99-9.99	

Options granted from 2020 to 2021 were priced using the binomial option pricing model and the inputs to the model were as follows:

Issue Date	Fair Value Per Option - Grant Date	Exercise Price	Expected Volatility	Expected Life	Expected Dividend Yield	Risk-free Interest
issue Date	Option - Grant Date	Extress Trice	Volatility	Life	Ticiu	Interest
March 18, 2020	229-232	712	44.55%-	6.0 years-	-	0.558%-
, and the second			44.96%	7.5 years		0.570%
April 30, 2020	376	1,195	45.20%-	6.0 years-	-	0.425%-
• ,			45.52%	7.5 years		0.455%
August 19, 2020	583	1,630	45.89%-	6.5 years-	-	0.349%-
			46.03%	7.5 years		0.368%
November 11, 2020	767	2,130	46.48%-	6.5 years-	-	0.246%-
			46.60%	7.5 years		0.263%
December 28, 2020	840	2,330	46.55%-	6.5 years-	-	0.208%-
			46.75%	7.5 years		0.240%
March 23, 2021	639-785	2,210	47.03%-	6.5 years-	-	0.353%-
			47.26%	7.5 years		0.375%
May 12, 2021	975	2,655	47.37%-	6.5 years-	-	0.315%-
			47.51%	7.5 years		0.345%
June 17, 2021	1,245	3,370	47.58%-	6.5 years-	-	0.345%-
			47.89%	7.5 years		0.375%
August 31, 2021	1,472	3,980	47.50%-	6.5 years-	-	0.360%-
			48.09%	7.5 years		0.383%
December 14, 2021	1,590	4,265	47.61%-	6.5 years-	-	0.506%-
			48.20%	7.5 years		0.530%

Compensation cost recognized was \$522,261 thousand and \$306,810 thousand for the years ended December 31, 2021 and 2020, respectively.

b. Restricted shares for employees

The restrictions on the rights of the outstanding restricted shares in 2021 and 2020 that have not met the vesting conditions are as follows:

- 1) The employees should not sell, pledge, transfer, donate or in any other way dispose of these shares.
- 2) The employees holding these shares are entitled for receive stock dividends but not cash dividends, but are not entitled to subscribe for new common shares issued for cash.
- 3) The employees holding these shares have no voting rights.

In the shareholders' meeting on June 13, 2019, the shareholders approved the issuance of 350,000 shares under a restricted share plan. Upon the completion of the registration of this issuance with the FSC, Silergy issued to employees 97,230 shares, 35,820 shares, 47,331 shares, 104,619 shares, 6,300 shares and 58,700 shares in August 2019, November 2019, December 2019, March 2020, April 2020 and May 2020, respectively.

In the shareholders' meeting on June 11, 2020, the shareholders approved the issuance of 300,000 shares under a restricted share plan. Upon the completion of the registration of this issuance with the FSC, Silergy issued to employees 69,200 shares, 3,200 shares, 4,600 shares, 121,590 shares, 32,700 shares and 20,200 shares in August 2020, November 2020, December 2020, March 2021, May 2021 and June 2021, respectively.

In the shareholders' meeting on July 8, 2021, the shareholders approved the issuance of 150,000 shares under a restricted share plan. Upon the completion of the registration of this issuance with the FSC, Silergy issued to employees 16,150 shares and 2,300 shares in August 2021 and December 2021, respectively.

If an employee fails to meet the vesting conditions, Silergy will recall and cancel the restricted shares without any reimbursement.

Information on the restricted shares for employees is as follows:

Restricted Shares for Employees	2021	2020
Balance at January 1 Shares issued Shares vested	342,850 192,940 (222,850)	305,851 246,619 (209,620)
Balance at December 31	<u>312,940</u>	342,850

As of December 31, 2021 and 2020, information on the outstanding restricted employee shares is as follows:

Grant Date	Fair Value Per Share - Grant Date	Shares Granted (In Thousands of Shares)	Vesting Period
2-11-1-11-1		0 - 10	, g
March 18, 2020	712	105	1 year-3 years
April 30, 2020	1,195	6	1 year
May 12, 2020	1,300	59	1 year
August 19, 2020	1,630	69	1 year
November 11, 2020	2,130	3	1 year
December 28, 2020	2,330	5	1 year
March 23, 2021	2,210	122	1 year-3 years
May 12, 2021	2,655	33	1 year
June 17, 2021	3,370	20	3 years
August 31, 2021	3,980	16	1 year
December 14, 2021	4,265	2	1 year

Compensation cost recognized was \$362,697 thousand and \$244,604 thousand for the years ended December 31, 2021 and 2020, respectively.

28. BUSINESS COMBINATIONS

a. Acquisition of assets and operations

			Proportion of Voting Equity Interests	
	Principal Activity	Date of Acquisition	Acquired (%)	Consideration Transferred
Jieng Tai International Electronic Co.	Development, design and sale of SAR ICs.	January 2020	100.00	<u>\$ 152,776</u>

The business unit of Jieng Tai International Electronic Co. ("Jieng Tai") was acquired in January 2020 to increase product lines.

b. Considerations transferred

Cash S 152,776

Acquisition-related costs were excluded from the consideration transferred and recognized as an expense in the year of acquisition.

c. Assets acquired and liabilities assumed at the date of acquisition

	Jieng Tai
Current assets	
Accounts receivable	\$ 8,298
Inventories	17,187
Non-current assets	
Property, plant and equipment	1,569
Other intangible assets	<u>18,403</u>
	<u>\$ 45,457</u>
d. Goodwill arising on acquisition	
	Jieng Tai
Consideration transferred	\$ 152,776
Less: Fair value of identifiable net assets acquired	(45,457)
Goodwill arising on acquisition	<u>\$ 107,319</u>

The goodwill recognized in the acquisitions of Jieng Tai mainly represents the control premium included in the cost of the combinations. In addition, the consideration paid for the combinations effectively included amounts attributed to the benefits of expected synergies, revenue growth, future market development and the assembled workforces of Jieng Tai and NewEdge. These benefits are not recognized separately from goodwill because they do not meet the recognition criteria for identifiable intangible assets.

e. Net cash outflow on acquisition of subsidiaries, assets and operations

Consideration paid in cash

\$\frac{152,776}{2}\$

f. Impact of acquisition on the results of the Company

The extrapolated results of operations from the acquisition of Jieng Tai had the acquisition been in effect for the whole year could not be reliably estimated; thus, the Company's pro-forma financial information related to such acquisitions is unable to be disclosed.

29. CAPITAL MANAGEMENT

The Company manages its capital to ensure that it will be able to continue as a going concern while maximizing the return to stakeholders through the optimization of the debt and equity balance.

The Company's capital structure management strategy is based on (a) its scale of operations and expected growth and product development - an appropriate market share target is determined, and the capital expenditures required to meet this target are estimated; (b) industry developments - the Company calculates the required working capital under an overall plan for long-term asset development; and (c) the Company's competitiveness - estimates are made of marginal contribution, operating profit rate and cash flows of possible products, taking into consideration the risk factors of industrial cyclical fluctuations and product life cycles to determine the Company's appropriate capital structure.

Management regularly reviews the Company's capital structure and considers the costs and risks of different capital structures, and balances the Company's capital structure by raising debt and issuing convertible bonds. In general, the Company has a prudent risk management strategy.

30. FINANCIAL INSTRUMENTS

a. Fair value of financial instruments that are not measured at fair value

Management believed the carrying amounts of financial assets and financial liabilities recognized in the consolidated financial statements approximate their fair values.

- b. Fair value of financial instruments that are measured at fair value on a recurring basis
 - 1) Fair value hierarchy

December 31, 2021

	Level 1	Level 2	Level 3	Total
Financial assets at FVTPL Equity instruments	<u>\$</u>	<u>\$</u>	\$ 3,004,196	\$ 3,004,196
Financial liabilities at FVTPL Contingent consideration	<u>\$</u> _	<u>\$</u> _	<u>\$ 38,528</u>	\$ 38,528
<u>December 31, 2020</u>				
	Level 1	Level 2	Level 3	Total
Financial assets at FVTPL Equity instruments	<u>\$</u> _	<u>\$</u>	<u>\$ 1,638,644</u>	<u>\$ 1,638,644</u>
Financial liabilities at FVTPL Contingent consideration	<u>s -</u>	<u>\$</u>	<u>\$ 33,376</u>	\$ 33,376

2) Reconciliation of Level 3 fair value measurements of financial instruments

For the year ended December 31, 2021

	Financial Assets at FVTPL	Financial Liabilities at FVTPL	
Financial Assets (Liabilities)	Equity Instruments	Contingent Consideration	Total
Balance at January 1, 2021	\$ 1,638,644	\$ (33,376)	\$ 1,605,268
Recognized in profit or loss	71,553	(5,330)	66,223
Current year additions	1,309,306	-	1,309,306
Translation adjustments	(15,307)	<u> 178</u>	(15,129)
Balance at December 31, 2021	\$ 3,004,196	\$ (38,528)	\$ 2,965,668

For the year ended December 31, 2020

	Financial Assets at FVTPL	Financial Liabilities at FVTPL	
Financial Assets (Liabilities)	Equity Instruments	Contingent Consideration	Total
Balance at January 1, 2020	\$ 1,608,505	\$ (32,861)	\$ 1,575,644
Recognized in profit or loss	234,348	· -	234,348
Settlements due to significant influence	(847,358)	-	(847,358)
Reclassification	815,763	-	815,763
Current year additions	1,182,168	-	1,182,168
Disposals	(88,225)	-	(88,225)
Liquidation and refund of shares	(1,234,280)	-	(1,234,280)
Translation adjustments	(32,277)	(515)	(32,792)
Balance at December 31, 2020	\$ 1,638,644	<u>\$ (33,376)</u>	<u>\$ 1,605,268</u>

3) Valuation techniques and inputs applied for Level 3 fair value measurement

a) Equity instrument investments

Equity instrument investments are unlisted company stock with no active market. Fair values are estimated mainly using the market approach, which is estimated with reference to the Company's recent financing activities, valuation of similar companies, market conditions and other economic indicators, etc.

b) Contingent consideration

Contingent consideration is calculated based on the actual revenue of NewEdge in 2021 and expected revenue of NewEdge in 2022, using the formula on arrangement.

c. Categories of financial instruments

	December 31	
	2021	2020
Financial assets		
Financial assets at FVTPL		
Equity instruments	\$ 3,004,196	\$ 1,638,644
Assets measured at amortized cost (1)	15,165,245	10,619,647
Financial liabilities		
Financial liabilities at FVTPL		
Contingent consideration	38,528	33,376
Measured at amortized cost (2)	1,811,982	1,300,986

- 1) The balances included financial assets measured at amortized cost, which comprise cash and cash equivalents, financial assets measured at amortized cost, accounts receivable, other receivables (excluding tax receivable), and refundable deposits.
- 2) The balances included financial liabilities measured at amortized cost, which comprise accounts payable, accounts payable related parties, other payables and guarantee deposits.

d. Financial risk management objectives and policies

The Company's major financial instruments included equity and debt investments, accounts receivable, other receivables, refundable deposits, accounts payable, other payables, lease liabilities and guarantee deposits. The Company's corporate treasury function provides services to the business departments, coordinates access to domestic and international financial markets, monitors and manages the financial risks relating to the operations of the Company through internal risk reports. These risks include market risk (including currency risk and interest rate risk), credit risk and liquidity risk.

1) Market risk

The Company's activities exposed it primarily to the financial risks of changes in foreign currency exchange rates (see (a) below), interest rates (see (b) below) and other prices (see (c) below).

a) Foreign currency risk

The Company had foreign currency-denominated sales and purchases, which exposed the Company to foreign currency risk. The carrying amounts of the Company's foreign currency-denominated monetary assets and monetary liabilities at the end of the reporting period are set out in Note 33.

Sensitivity analysis

The Company was mainly exposed to the U.S. dollar.

The following table details the Company's sensitivity to a 5% increase and decrease in the functional currency against the relevant foreign currencies. The sensitivity analysis included only outstanding foreign currency-denominated monetary items and adjusts their translation at the end of the reporting period for a 5% change in foreign currency rates. A positive number below indicates an increase in pre-tax profit associated with the U.S. dollar strengthening 5% against the relevant currency. For a 5% weakening of the U.S. dollar against the relevant currency, there would be an equal and opposite impact on pre-tax profit and the balances below would be negative.

U.S. Dollar Impact		
For the Year En	ded December 31	
2021	2020	
\$158,153	\$ 34,547	

Profit or loss and equity*

* This was mainly attributable to the exposure on outstanding U.S. dollar-denominated deposits, receivables and payables, which were not hedged at the end of the reporting period.

b) Interest rate risk

The carrying amounts of the Company's financial assets and financial liabilities with exposure to interest rates at the end of the reporting period were as follows:

	December 31		
	2021	2020	
Fair value interest rate risk Financial assets Financial liabilities	\$ 4,014,936 79,282	\$ 229,696 77,552	
Cash flow interest rate risk Financial assets	8,741,922	9,134,581	

Sensitivity analysis

The sensitivity analysis below was determined based on the Company's floating-rate financial assets and financial liabilities at the end of the reporting period.

Had interest rates been 50 basis points higher and all other variables held constant, the Company's pretax profit for the years ended December 31, 2021 and 2020 would have increased by \$43,710 thousand and \$45,673 thousand, respectively, which was mainly attributable to the Company's exposure to interest rate changes on its variable-rate bank deposits.

c) Other price risk

The Company's price risk of equity instrument investments in 2021 and 2020 are primarily from the investments of financial assets at FVTPL.

If the price of the equity instrument increased (decreased) by 5% at the end of the reporting period, the Company's profit before tax will increase (decrease) by \$150,210 thousand and \$81,932 thousand in 2021 and 2020, respectively.

2) Credit risk

Credit risk refers to the risk that a counterparty will default on its contractual obligations resulting in a financial loss to the Company. As at the end of the reporting period, the Company's maximum exposure to credit risk which will cause a financial loss to the Company due to failure of counterparties to discharge an obligation approximates the carrying amount of the respective recognized financial assets as stated in the consolidated balance sheets.

The Company adopted a policy of only dealing with creditworthy counterparties and obtaining sufficient collateral, where appropriate, as a means of mitigating the risk of financial loss from defaults. The Company uses publicly or non-publicly available financial information and its own trading records to rate its major customers. The Company's exposure and the credit ratings of its counterparties are continuously monitored and the aggregate value of transactions concluded is spread amongst approved counterparties.

The accounts receivable balances of individual customers that each accounted for more than 10% of the total balance as of December 31, 2021 and 2020, were as follows:

	December 31, 2021
Customer A Customer G Customer F	\$ 501,108 336,692 229,055
	<u>\$ 1,066,855</u>
	December 31, 2020
Customer A Customer B	\$ 173,544 168,261
Customer F	132,234

3) Liquidity risk

The Company manages liquidity risk by monitoring and maintaining a level of cash and cash equivalents deemed adequate to finance the Company's operations and mitigate the effects of fluctuations in cash flows.

As of December 31, 2020, the Company's working capital was sufficient and there was no liquidity risk due to lack of funds needed to meet contractual obligations.

31. TRANSACTIONS WITH RELATED PARTIES

Balances and transactions between Silergy and its subsidiaries, which are related parties of Silergy, had been eliminated on consolidation and are not disclosed in this note. Details of transactions between the Company and its related parties are disclosed below:

a. Related party name and category

Related Party Name	Related Party Category
SMAT Hangzhou XinTu Semiconductor Technology Co., Ltd.	Associate Related party in substance (Until January 19, 2021)

b. Purchases of goods

	For the Year End	ded December 31
Related Party Category/Name	2021	2020
Associates	\$ 49,389	\$ 15,174

Terms and conditions for purchases of goods from related parties are the same as that of general transactions.

c. Payables to related parties

		Decem	iber 31	
Line Item	Related Party Category/Name	2021	2020	
Accounts payable - related parties	Associates	<u>\$ 7,784</u>	<u>\$ 1,720</u>	

d. Disposal of financial assets (for the year ended December 31, 2021: None)

For the year ended December 31, 2020

Related Party Category	Line Item	Number of Shares	Underlying Asset	Proceeds	Gain on Disposal
Related party in substance	Investment accounted for using the equity method	3,500	Greenpine Device Ltd.	\$ 1,312,220	\$ 308,483

e. Others

		For the Year En	ded December 31
Line Item	Related Party Category/Name	2021	2020
Research and development expense	Associates	<u>\$ 3,458</u>	<u>\$ 3,447</u>

f. Remuneration of key management personnel

	For the Year Ended December 31		
	2021	2020	
Salaries Share-based payments	\$ 57,571 <u>30,221</u>	\$ 42,619 11,171	
	<u>\$ 87,792</u>	\$ 53,790	

32. SIGNIFICANT CONTINGENT LIABILITIES AND UNRECOGNIZED COMMITMENTS

In addition to those disclosed in other notes, significant contingencies and unrecognized commitments of the Company at December 31, 2021 were as follows:

Significant unrecognized commitment

The Company signed long-term raw material purchase contracts with several suppliers, and paid a certain amount of money as deposit. The contracts also stipulated the minimum purchase amount per year.

33. SIGNIFICANT ASSETS AND LIABILITIES DENOMINATED IN FOREIGN CURRENCIES

The following information was aggregated by the foreign currencies other than functional currencies of the Company and the exchange rates between the foreign currencies and the respective functional currencies were disclosed. The significant assets and liabilities denominated in foreign currencies were as follows:

(Foreign Currencies and Carrying Amounts in Thousands)

December 31, 2021

	Foreign Currency	Exchange Rate	Carrying Amount
Financial assets			
Monetary items USD USD USD	\$ 1,434 115,406 498	27.68 (USD:NTD) 6.3757 (USD:RMB) 1,177.87 (USD:KRW)	\$ 39,692 3,194,451 13,774 \$ 3,247,917
Financial liabilities			
Monetary items USD USD NTD	349 2,717 20,161	27.68 (USD:NTD) 6.3757 (USD:RMB) 0.0361 (NTD:USD)	\$ 9,661 75,194 20,161 \$ 105,016
December 31, 2020			
	Foreign Currency	Exchange Rate	Carrying Amount
Financial assets	_	Exchange Rate	• 0
Financial assets Monetary items USD USD USD	_	28.48 (USD:NTD) 6.5249 (USD:RMB) 1,077.16 (USD:KRW)	• 0
Monetary items USD USD	S 2,054 22,581	28.48 (USD:NTD) 6.5249 (USD:RMB)	\$ 58,505 643,101 7,772

For the years ended December 31, 2021 and 2020, realized and unrealized net foreign exchange losses were \$101,074 thousand and \$98,111 thousand, respectively. It is impractical to disclose net foreign exchange gains (losses) by each significant foreign currency due to the variety of the foreign currency transactions and functional currencies of the group entities.

34. SEPARATELY DISCLOSED ITEMS

- a. Information about significant transactions and investees:
 - 1) Financing provided to others (None)
 - 2) Endorsements/guarantees provided (Table 1)
 - 3) Marketable securities held (excluding investments in subsidiaries and associates) (Table 2)
 - 4) Marketable securities acquired or disposed of at costs or prices of at least NT\$300 million or 20% of the paid-in capital (Table 3)
 - 5) Acquisition of individual real estate at costs of at least NT\$300 million or 20% of the paid-in capital (None)
 - 6) Disposal of individual real estate at prices of at least NT\$300 million or 20% of the paid-in capital (None)
 - 7) Total purchases from or sales to related parties amounting to at least NT\$100 million or 20% of the paid-in capital (Table 4)
 - 8) Receivables from related parties amounting to at least NT\$100 million or 20% of the paid-in capital (None)
 - 9) Trading in derivative instruments (None)
 - 10) Intercompany relationships and significant intercompany transactions (Table 5)
- b. Information on investees (Table 6)
- c. Information on investments in mainland China
 - 1) Information on any investee company in mainland China, showing the name, principal business activities, paid-in capital, method of investment, inward and outward remittance of funds, ownership percentage, net income of investees, investment income or loss, carrying amount of the investment at the end of the period, repatriations of investment income, and limit on the amount of investment in the mainland China area: (Table 7)
 - 2) Any of the following significant transactions with investee companies in mainland China, either directly or indirectly through a third party, and their prices, payment terms, and unrealized gains or losses:
 - a) The amount and percentage of purchases and the balance and percentage of the related payables at the end of the period. (Note 31 and Table 5)
 - b) The amount and percentage of sales and the balance and percentage of the related receivables at the end of the period. (Tables 4 and 5)

- c) The amount of property transactions and the amount of the resultant gains or losses. (None)
- d) The balance of negotiable instrument endorsements or guarantees or pledges of collateral at the end of the period and the purposes. (Table 1)
- e) The highest balance, the end of period balance, the interest rate range, and total current period interest with respect to financing of funds. (None)
- f) Other transactions that have a material effect on the profit or loss for the period or on the financial position, such as the rendering or receiving of services. (None)
- d. Information of major shareholders: List all shareholders with ownership of 5% or greater showing the name of the shareholder, the number of shares owned, and percentage of ownership of each shareholder (Table 8)

35. SEGMENT INFORMATION

a. Segment information

Information reported to the chief operating decision maker is for the purposes of resource allocation and assessment of segment performance. Under IFRS 8 "Operating Segments," if the operating revenue of an operating segment accounts for up to 90% of the Company's total revenue, the Company is considered as having only one reportable segment.

b. Revenue from major products and services

The Company mainly develops, designs, and sells electronic products, which is the major source of revenue.

c. Geographical information

The Company's revenue from external customers by location of operations and information about its non-current assets by location of assets are detailed below:

		om External omers		
	For the Year Ended December 31		Non-current Assets December 31	
	2021	2020	2021	2020
China (including Hong Kong) Others	\$ 11,811,335 <u>9,694,731</u>	\$ 6,856,538 7,019,907	\$ 4,482,759 <u>179,969</u>	\$ 4,451,157 <u>173,283</u>
	\$ 21,506,066	<u>\$ 13,876,445</u>	\$ 4,662,728	<u>\$ 4,624,440</u>

Non-current assets included property, plant and equipment, right-of-use assets, investment properties, goodwill, other intangible assets, refundable deposits and long-term prepayments.

d. Information about major customers

Customers that individually contributed 10% or more to the Company's revenue were as follows:

		For the Year Ended December 31, 2021	
	Amount	Percentage of Revenue (%)	
Customer X	<u>\$ 2,403,903</u>	11.19	
	For the Yea December 3		
	Amount	Percentage of Revenue (%)	
Customer X Customer Y	\$ 1,906,993 	13.74 	
	\$_3,309,475	23.85	

(Incorporated in the Cayman Islands) AND SUBSIDIARIES SILERGY CORP.

ENDORSEMENTS/GUARANTEES PROVIDED FOR THE YEAR ENDED DECEMBER 31, 2021 (In Thousands of New Taiwan Dollars, Unless Stated Otherwise)

	Note			
	Endorsement Endorsement Endorsement Guarantee Given Guarantee Given Guarantee Given Guarantee Given Behalf of Behalf of Ompanies in Subsidiaries Parent Mainland China	Ā	Y	Z
	Endorsement Endorsement Endorsement Endorsement Davarente Given Guarantee Given Day Parent on Phy Subsidiaries on Behalf of Rehalf of Companies in Subsidiaries Parent Mainland Chin	z	z	z
	Endorsement/ Guarantee Given by Parent on Behalf of Subsidiaries	Y	X	z
	Aggregate Gu Endorsement Gu Guarantee Limit (Note 3)	\$ 11,866,688	11,866,688	666,867
Ratio of	Accumulated Endorsement/ Guarantee to Ne Equity in Lates Financial Statements (%)	11.66	3.50	2.08
	Amount Endorsed/ Guaranteed by Collateral			1
	Actual Amount Borrowed	· ·	ı	19,376
	Outstanding Endorsement/ Guarantee at the End of the Period	\$ 2,768,000	830,400	27,680
Movimum	Amount Endorsed/ Guaranteed During the Period	\$ 2,768,000	830,400	27,680
I imite on	ip Endorsement Guarantee Given on Behalf of Each Party (Note 3)	\$ 4,746,675	4,746,675	266,747
ntee	Relationship (Note 2)	2	7	2
Endorsee/Guarantee	Name	Silergy Semiconductor Technology (Hangzhou)	Co., Ltd. Xian Silergy Semiconductor Technology Co., Ltd.	Nanjing Silergy Micro (HK) Co., Limited.
	Endorser/Guarantor	Silergy Corp.		Nanjing Silergy Micro Technology Co., Ltd.
	No. (Note 1)	0		-

Note 1: No. 0 represents the parent company; other numbers represent subsidiaries.

Note 2: The nature of the relationship between the endorser/guarantor and the endorsee/guarantee are represented by the following numerals:

No. 1 - companies with business transactions.

No. 2 - a subsidiary directly holding over 50% of the common shares.

No. 3 - a parent and subsidiary collectively holding over 50% of the commons shares of the investee company.

No. 4 - a parent company holding 50% of the commons shares directly or through a subsidiary indirectly.

No. 4 - a parent company holding 50% of the commons shares directly or through a subsidiary indirectly.

No. 5 - companies (based on the contractual project requirements of the same industry) with contractual mutual guarantees.

No. 6 - companies guaranteed by their respective common shareholdings in accordance with mutual investment relations.

No. 7 - companies engaged in performance guarantees of contracts related to the pre-sale of real estate in accordance with the Consumer Protection Law.

Note 3: The total amount of guarantee shall not exceed 50% of Silergy Com.'s net value. The total amount of the guarantee provided by Silergy Com, to any individual entity shall not exceed 50% of Silergy Com.'s net value.

MARKETABLE SECURITIES HELD
DECEMBER 31, 2021
(In Thousands of New Taiwan Dollars, Unless Stated Otherwise)

Tyne and Issuer of Marketable Securities	ble Securities	Relationship with the	Financial Statement Account			December 31, 2021	, 2021 Percentage of			Note
Ho	Ho	Iding Company	Financial Statement Account	Number of Shares	Carryin	Carrying Amount	Ownership (%)	Fair	Fair Value	101
Shares Vango Technologies, Inc.			Financial assets at FVTPL - non-current	2,666,667	89	1	6.342	ss.	1	Note 2
Alphatecture Venture Fund Limited Partnership	'		Financial assets at FVTPL - non-current		SSID	178,685	7.906	SSID	178,685	
Wuxi Huaxin Semiconductor Partnership (L.P.) Hangzhou Hualan Microelectronique Co., Ltd.	1 1		Financial assets at FVTPL - non-current Financial assets at FVTPL - non-current	1,166,700		66,456	3.442 0.778		66,456	
Calterah Semiconductor Technology (Shanghai) Co., Ltd.	'		Financial assets at FVTPL - non-current		(KIMID	91,248	10.057	(KIMID	91,248	
Shenzhen Anchuang Technology Equity Investment			Financial assets at FVTPL - non-current		(RMB)	26,049	082.9	(RMB)	26,049	
Powerland Technology Inc.			Financial assets at FVTPL - non-current			159,590	5.796		159,590	
Ningbo Meishan Bonded Port Area Anchuang Growth Equity			Financial assets at FVTPL - non-current		(KIMIB	36,739,406) 75,976	1.186	(KIMIB	36,739,406) 75,976	
Investment Partnership L.r. Shanghai Geometrical Perception and Learning Co., Ltd.	•		Financial assets at FVTPL - non-current		(KIMIB	81,873	2.438	(KIMIB	81,873	
Hefei Kangtong Equity Investment Partnership (Limited	·		Financial assets at FVTPL - non-current		(KIVIB	182,195	20.000	(KIMIB	182,195	
rarmersnip) Yiwu Huaxin Yuanjing Venture Investment Center L.P.	·		Financial assets at FVTPL - non-current		(KMB	41,966,000) 130,245	2.147	(KMB	41,966,000) 130,245	
Zhejiang Sentronic Semiconductor Co., Ltd.	'		Financial assets at FVTPL - non-current		(RMB	30,000,000)	23.169	(RMB	30,000,000)	
Hanozhou Einno Semiconductor Co. 11d	,		Financial assets at FVTPL - non-current		(RMB	56,633,000)	13 625	(RMB	56,633,000)	
			AND THE PROPERTY OF THE PROPER		(RMB	8,663,000)		(RMB	8,663,000)	
Hangzhou Xınlıng Enterprise Management Partnership L.P.			Financial assets at FV LPL - non-current		(RMB	136,044 31,335,789)	36.85/	(RMB	136,044 31,335,789)	
Chengdu Analog Circuit Technology Inc.			Financial assets at FVTPL - non-current	631,333	DVD.	88,358	1.139	gWa.	88,358	
Hefei Walden II IC Industry Investment Partnership L.P.			Financial assets at FVTPL - non-current			613,635	11.418		613,635	
Fujian Baicheng New Energy Technology Co., Ltd.			Financial assets at FVTPL - non-current			123,116	5.776	(KIMID	123,116	
Enovate3D (Hangzhou) Technology Co., Ltd.			Financial assets at FVTPL - non-current			151,952	16.367		151,952	
Zhejiang Hexin Semiconductor Co., Ltd.			Financial assets at FVTPL - non-current		(KIMIB	35,000,000) 151,952	14.113	(KIMIB	35,000,000) 151,952	
Shenzhen Juvuan Xinchuang Capital Fund. LLP.			Financial assets at FVTPL - non-current		(RMB	35,000,000)	1.429	(RMB	35,000,000)	
form the desired form the form					(RMB	40,000,000)	ì	(RMB	40,000,000)	
Guangzhou Huaxin Shengjing Venture Capital Center			Financial assets at FVTPL - non-current		/RMB	52,098	1.768	(RMB	52,098	
Xiamen Jianda Guili Equity Partners LLP.			Financial assets at FVTPL - non-current			151,952	58.236		151,952	
Hangzhou Xight Semi-conductor Technology Co., Ltd.			Financial assets at FVTPL - non-current		GMM)	15,195	8.587	GIMIN)	15,195	
					(RMB	3,500,000)		(RMB	3,500,000)	

4	_
	5
	9
	ž
,	-
	9
	5
	Ç
- 3	

		D. 1. 45 1. 1			December 31, 2021	31, 2021		
Holding Company Name	Type and Issuer of Marketable Securities	Relationship with the Holding Company	Financial Statement Account	Number of Shares	Number of Shares Carrying Amount	Percentage of Ownership (%)	Fair Value	Note
Nanjing Silergy Micro Technology Co., Ltd.	(anjing Silergy Micro Technology Co., Ltd. Phenjiang Puhe Equity Investment Fund Partnership (Limited Partnership)		Financial assets at FVTPL - non-current		\$ 43,415 (RMB 10,000,000)	4.975	\$ 43,415 (RMB 10,000,000)	
Silergy Technology	AlStorm, Inc.	1	Financial assets at FVTPL - non-current	178,784	27,022 (US\$ 976,232)	0.682	27,022 (US\$ 976,232)	

Note 1: Refer to Tables 6 and 7 for information about subsidiaries and associates.

Note 2: The board of directors of Vango had resolved to liquidate Vango in April 2020. As of December 31, 2021, Vango has not completed its liquidation procedures.

SILERGY CORP. (Incorporated in the Cayman Islands) AND SUBSIDIARIES

MARKETABLE SECURITIES ACQUIRED OR DISPOSED OF AT COSTS OR PRICES OF AT LEAST NTS300 MILLION OR 20% OF THE PAID-IN CAPITAL FOR THE YEAR ENDED DECEMBER 31, 2021 (In Thousands of New Taiwan Dollars, Unless Stated Otherwise)

of Shares Amount		Amount Number of Shares 179,357 - \$	terparty Relationship Number of Shares Note 3	Number of Shares
	- \$ 436,455	- \$ (RM	Note 3 - \$ 179,357 - \$ Note 3 Note	Financial assets at FVTPL Note 3 Note 3 - \$ 179,357 - \$ 179,357 - \$ 179,357 - \$ 179,357 - \$ 179,357 - \$ 179,357 - \$ 179,357 - \$ 179,357 - \$ 179,357 - \$ 179,357 - \$ 179,357 - \$ 179,357 - \$ 179,357 - \$ 179,357 - \$ 179,357 - \$ 179,357 - \$ 179,357 - \$ 179,357 - \$ 179,357 - \$ 179,357 - \$ 179,357 - \$ 179,357 - \$ 179,357 - \$ 179,357 - \$ 179,357 - \$ 179,357 - \$ 179,357 - \$ 179,357 - \$ 179,357 - \$ 179,357 - \$ 179,357 - \$ 179,357 - \$ 179,357 - \$ 179,357 - \$ 179,357 - \$ 179,357 - \$ 179,357 - \$ 179,357 - \$ 179,357 - \$ 179,357 - \$ 179,357 - \$ 179,357 - \$ 179,357 - \$ 179,357 - \$ 179,357 - \$ 179,357 - \$ 179,357 - \$ 179,357 - \$ 179,357 - \$ 179,357 - \$ 179,357 - \$ 179,357 - \$ 179,357 - \$ 179,357 - \$ 179,357 - \$ 179,357 - \$ 179,357 - \$ 179,357 - \$ 179,357 - \$ 179,357 - \$ 179,357 - \$ 179,357 - \$ 179,357 - \$ 179,357 - \$ 179,357 - \$ 179,357 - \$ 179,357 - \$ 179,357 - \$ 179,357 - \$ 179,357 - \$ 179,357 - \$ 179,357 - \$ 179,357 - \$ 179,357 - \$ 179,357 - \$ 179,357 - \$ 179,357 - \$ 179,357 - \$ 179,357 - \$ 179,357 - \$ 179,357 - \$ 179,357 - \$ 179,357 - \$ 179,357 - \$ 179,357 - \$ 179,357 - \$ 179,357 - \$ 179,357 - \$ 179,357 - \$ 179,357 - \$ 179,357 - \$ 179,357 - \$ 179,357 - \$ 179,357 - \$ 179,357 - \$ 179,357 - \$ 179,357 - \$ 179,357 - \$ 179,357 - \$ 179,357 - \$ 179,357 - \$ 179,357 - \$ 179,357 - \$ 179,357 - \$ 179,357 - \$ 179,357 - \$ 179,357 - \$ 179,357 - \$ 179,357 - \$ 179,357 - \$ 179,357 - \$ 179,357 - \$ 179,357 - \$ 179,357 - \$ 179,357 - \$ 179,357 - \$ 179,357 - \$ 179,357 - \$ 179,357 - \$ 179,357 - \$ 179,357 - \$ 179,357 - \$ 179,357 - \$ 179,357 - \$ 179,357 - \$ 179,357 - \$ 179,357 - \$ 179,357 - \$ 179,357 - \$ 179,357 - \$ 179,357 - \$ 179,357 - \$ 179,357 - \$ 179,357 - \$ 179,357 - \$ 179,357 - \$ 179,357 - \$ 179,357 - \$ 179,357 - \$ 179,357 - \$ 179,357 - \$ 179,357 - \$ 179,357 - \$ 179,357 - \$ 179,357 - \$ 179,357 - \$ 179,357 - \$ 179,357 - \$ 179,357 - \$ 179,357 - \$ 179,357 - \$ 179,357 - \$ 179,357 - \$ 179,357 - \$ 179,357 - \$ 179,357 - \$ 179,357 - \$ 179,357 - \$ 179,357 - \$ 179,357 - \$ 179,357 - \$ 179,357 - \$ 179,357 - \$ 179,357 - \$ 179,357 - \$ 179,357 - \$ 179,357 -
	(KMB 100,250,900)			(OUTS OF THE THEFT)
	8,800,000 220,000		Note 3 2,750,000 54,640 8,800,000	2,750,000 54,640 8,800,000

Note 1: Translation was based on the exchange rate at remittance date.

Note 2: Translation was based on the exchange rate at December 31, 2021.

Note 3: Marketable securities was acquired through capital increase in cash.

Note 4: The amount included unrealized losses on financial instruments at FVTPL and share of loss of associates.

TOTAL PURCHASES FROM OR SALES TO RELATED PARTIES AMOUNTING TO AT LEAST NT\$100 MILLION OR 20% OF THE PAID-IN CAPITAL FOR THE YEAR ENDED DECEMBER 31, 2021 (In Thousands of New Taiwan Dollars, Unless Stated Otherwise)

77.1	Note	Note 2	Note 2	4.31 Note 2
ints yable)	% of Total	0.47	2.44	4.31
Notes/Accounts Receivable (Payable)	Ending Balance % of Total	\$ 3,398	1,745	3,966
Abnormal Transaction	Payment Terms			
Abno	Unit Price	·		
ails	Payment Terms			
Transaction Details	% of Total	(5.16)	(5.67)	(100.00)
	Amount	\$ (501,682)	(126,281) (5.67)	(109,697) (100.00)
	Purchase/ Sale	Sale	Sale	Sale
Relationship		Parent company	Parent company	Fellow Subsidiary
יייים דיין ח	Neialeu Fafty	Silergy Corp.	Silergy Corp.	Nanjing Silergy Micro (HK) Co., Limited.
ď	Buyer	Silergy Semiconductor Technology (Hangzhou) Co., Ltd.	Nanjing Silergy Micro Technology Co., Ltd.	Silergy Technology (Taiwan) Inc.

Note 1: Transaction terms and prices between the Company and its subsidiaries are similar to regular transactions.

Note 2: Intercompany balances and transactions were eliminated upon consolidation.

INTERCOMPANY RELATIONSHIPS AND SIGNIFICANT INTERCOMPANY TRANSACTIONS FOR THE YEAR ENDED DECEMBER 31, 2021 (In Thousands of New Taiwan Dollars)

					Transaction Details	S	
No. (Note 1)	Company Name	Counterparty	Flow of Transactions (Note 2)	Financial Statement Account	Amount (Note 4)	Terms (Note 5)	Percentage to Consolidated Total Gross Sales or Total Assets (Note 3)
0 Silergy Corp.		Silergy Semiconductor Technology (Hangzhou) Co.,	-	Accounts payable - related parties	\$ 3,398	,	0.01
		Ltd. Silergy Semiconductor Technology (Hangzhou) Co.,	-	Other payable - related parties	25,344		0.10
		Ltd. Silergy Semiconductor Technology (Hangzhou) Co., 1 td	-	Sales	724	1	1
		Silera Silera Trd Trd	П	Operating expenses	2,313,251		10.76
		Xian Silergy Semiconductor Technology Co., Ltd.	-	Other payable - related parties	14,059	1	0.05
		Xian Silergy Semiconductor Technology Co., Ltd.	_	Sales	645		ı
		Xian Silergy Semiconductor Technology Co., Ltd.	-1	Operating expenses	182,280		0.85
		Nanjing Silergy Micro Technology Co., Ltd.		Accounts payable - related parties	1,745	•	0.01
		Nanjing Silergy Micro Technology Co., Ltd.		Sales	2,807	,	0.01
		Nanjing Silergy Micro (HK) Co., Limited	-	Accounts payable - related parties	15		ı
		Silergy Technology	-	Other payable - related parties	113,905		0.43
		Silergy Technology	1	Sales	24,521		0.11
		Silergy Technology	-	Operating expenses	416,128		1.93
		Silergy Semiconductor (Samoa) Limited	-	Other payable - related parties	18,478		0.07
		Silergy Technology (Taiwan) Inc.	-	Other payable - related parties	97,631	•	0.37
		Silergy Technology (Taiwan) Inc.	_	Operating expenses	168,188		0.75
		Silergy Korea Limited	-	Other payable - related parties	60,645	•	0.23
		Silergy Korea Limited	1	Operating expenses	77,607		0.36
		Silergy Technology Private Limited	-	Other payable - related parties	9,818	1	0.04
		Silergy Technology Private Limited	-	Operating expenses	18,026		0.08
1 Silergy Semicond	Silergy Semiconductor Technology (Hangzhou) Co.,	Silergy Corp.	2	Sales	501,682		2.33
Ltd.		Xian Silergy Semiconductor Technology Co., Ltd.	33	Accounts payable - related parties	43		ı
		Xian Silergy Semiconductor Technology Co., Ltd.		Sales	15,734	•	0.07
		Nanjing Silergy Micro Technology Co., Ltd.	3	Other payables - related parties	2,556	•	0.01
		Nanjing Silergy Micro Technology Co., Ltd.		Sales	770	•	ı
		Chengdu Silergy Semiconductor Technology Co., Ltd.	3	Operating expenses	65,535		0.30
		Shanghai Silergy Semiconductor Technology Co., Ltd.		Operating expenses	93,960		0.44
		Silergy Technology		Sales	18,429		60.0
							(Continued)

					Transaction Details	ls.	
No. (Note 1)	Company Name	Counterparty	Flow of Transactions (Note 2)	Financial Statement Account	Amount (Note 4)	Terms (Note 5)	Percentage to Consolidated Total Gross Sales or Total Assets (Note 3)
7	Xian Silergy Semiconductor Technology Co., Ltd.	Silergy Corp. Silergy Semiconductor Technology (Hangzhou) Co., Ltd.	3.2	Sales Sales	\$ 791	1 1	
33	Hefei Silergy Semiconductor Technology Co., Ltd.	Nanjing Silergy Micro Technology Co., Ltd.	3	Sales	3,603	1	0.02
4	Nanjing Silergy Micro Technology Co., Ltd.	Silergy Corp. Silergy Semiconductor Technology (Hangzhou) Co., Ltd. Hefei Silergy Semiconductor Technology Co., Ltd. Shanghai Silergy Microelectronics Technology Co., Ltd. Silergy Technology	0 m m m	Sales Sales Sales Operating expenses Sales	126,281 770 10,754 94,329 3,631		0.59 0.05 0.44 0.02
		Silergy Technology (Taiwan) Inc. Silergy Technology (Taiwan) Inc.	3 3	Accounts receivable - related parties Sales	7,592		0.04
v.	Nanjing Silergy Micro (HK) Co., Limited	Silergy Corp. Silergy Technology Nanjing Silergy Micro Technology Co., Ltd. Silergy Technology (Taiwan) Inc. Silergy Technology (Taiwan) Inc. Silergy Technology (Taiwan) Inc.	2 6 6 6 6 6 6 6 6 6 6 6 6 6 6 6 6 6 6 6	Sales Sales Sales Accounts payable - related parties Other payable - related parties Operating expenses	1,528 13 169 3,966 1,098 12,361		0.01
9	Silergy Technology	Silergy Corp.	2 8	Sales	645		1
7	Silergy Technology (Taiwan) Inc.	Nanjing Silergy Micro (HK) Co., Limited	3	Sales	109,697	1	0.51

Note 1: No. 0 represents the parent company; other numbers represent subsidiaries.

Note 2: The directional flow of the transactions are represented by the following numerals:

No. 1 - from parent company to subsidiary. No. 2 - from subsidiary to parent company. No. 3 - between subsidiaries.

Note 3: The accounts in the consolidated balance sheets and those in the consolidated statements of comprehensive income were based on the Company's consolidated balance sheets and total assets as total as total assets as total assets as total assets as total as total assets as total as tota

Note 4: Intercompany balances and transactions were eliminated upon consolidation.

Note 5: The selling prices and payment terms for intercompany sales and purchases were not significantly different from those for unrelated parties. For other intercompany transactions, prices and terms were based on mutual agreements.

SILERGY CORP. (Incorporated in the Cayman Islands) AND SUBSIDIARIES

INFORMATION ON INVESTEES
FOR THE VEAR ENDED DECEMBER 31, 2021
(In Thousands of New Taiwan Dollars, Unless Stated Otherwise)

				Investment Amount	Amount		As of	As of December 31, 2021	121	Net Inco	Net Income (Loss)	Share of Profit		
Investor Company	Investee Company	Location	Main Businesses and Products	December 31, 2021	December 31, 2020		Number of Shares C	Percentage of Ownership (%)	Percentage of Carrying Amount Ownership (%) (Notes 1 and 2)		of the Investee (Notes 3 and 4) ((Loss) (Notes 1, 3 and 4)	Note	
Silergy Corp.	Silergy Technology	Suite 100, 1307 S. Mary Ave. Sunnyvale City, Development, design and sales of power Santa Clara County. California State. U.S.A. manasement IC	Development, design and sales of power management IC	US\$ 7,378,454	US\$ 7,3	7,378,454		100:00	\$ 342,359	\$ (16,161 \$ 576,977) (US\$	16,161	Subsidiary 7)	
	Silergy Semiconductor (Samoa) Limited	Portcullis TrustNet chambers, P.O. Box 1225, Holding company Apia, Samoa	Holding company	US\$ 24,300,000	US\$ 24,3	24,300,000	1	100.00	447,702		18,762 669,856) (T		2 Subsidiary	
	Silergy Semiconductor (Hong Kong) Limited	15/F, BOC Group Life Assurance Tower, 136 Holding company Des Voeux Road Central, Hong Kong	Holding company	US\$ 11,800,000	US\$ 11,3	11,375,000	•	100.00	239,506		(8,607)	ě	(8,607) Subsidiary 07,305)	
	Silicon Prospect Investment Limited	Portcullis Chambers, 4th Floor, Ellen Skelton Building, 3076 Sir Francis Drake Highway, Road Town, Tortola, British Virgin Island	Holding company	US\$ 13,000,000	US\$ 5,0	2,000,000	1	100.00	291,834	\$SO)	(11,206) -393,677) (US\$, ώ	11,206) Subsidiary 93,677)	
Silergy Semiconductor (Samoa) Limited	Silergy Technology (Taiwan) Inc.	7F8, No. 38, Taiyuan St., Zhubei City, Hsinchu County 302, Taiwan	Development, design and sales of electronic components	314,831 (Note 6)	3	314,831 (Note 6)	31,700,000	100.00	199,426		22,949	22,949	Subsidiary	
	Silergy Technologies Private Limited	Unit #501,5th Floor, Prestige Towers, Residency Road, Bangalore-560025, Kamataka, India	Development, design and sales of electronic components	US\$ 38,200	ns\$	38,200	1	100.00	13,696	(US\$	2,873 102,572) (US\$	2,873 (S\$ 102,572)	Subsidiary (2)	
	Silergy Korea Limited	#1202, #1203, 120 Heungdeokjungang-ro, Il Giheung-gu, Yongin-si, Gyeonggi-do, Korea (UTOWER)	Development, design and sales of electronic components	US\$ 600,000 (KRW655,800,000)	US\$ 600,000 (KRW 655,800,000)	800,000)	1	100.00	61,286	(US\$	18,451 658,754) (US\$	18,451 IS\$ 658,754)	Subsidiary 1)	
Nanjing Silergy Micro Technology Co., Ltd.	Nanjing Silergy Micro (HK) Co., Limited	Nanjing Silengy Micro (HK) Co., Limited Unit 701, 7/F Citicorp CTR 18 Whirfield Rd, Development, design and sales of electronic components Causeway Bay, Hong Kong components	Development, design and sales of electronic components	US\$ 5,200,960	US\$ 5,2	5,200,960	•	100.00	86,779	(US\$	(70,308) -2,510,202) (US\$	-2,5	(70,308) Subsidiary (10,202)	
Silicon Prospect Investment Limited	Winsheng Material Technology Co., Ltd.	Winsheng Material Technology Co., Ltd. No. 191, Jieyukeng Rd., Rueifang Dist., New Manufacturing of electronic components Taipei City	Manufacturing of electronic components	275,000		55,000	11,550,000	46.09	204,031		(36,820)	(10,68	(10,689) Related company	

Note 1: Except for Winsheng Material Technology Co., Ltd., the carrying amount of the investments and the share of profit or loss were eliminated upon consolidation.

Note 2: Translation was based on the exchange rate at December 31, 2021.

Note 3: Translation was based on the average exchange rate for the year ended December 31, 2021.

Note 4: Information was based on the investee's current year's audited financial statements.

Note 5: Refer to Table 7 for information on investments in mainland China.

Silergy Samoa acquired 9,472 thousand shares of Crystal at NTS99,579 thousand in January 2015, resulting in Crystal becoming a wholly owned subsidiary of Silergy Samoa. The fair value of the equity interest held previously was NT\$63,252 thousand. Silergy Samoa injected a total of NT\$1152,000 thousand in Crystal increased to NT\$314,831 thousand. Note 6:

INFORMATION ON INVESTMENTS IN MAINLAND CHINA FOR THE YEAR ENDED DECEMBER 31, 2021 (In Thousands of New Taiwan Dollars, Unless Stated Otherwise)

Investee Company Main Businesses Silergy Semiconductor Technology (Hangzhou Co., Lud. electronic compon technical services)					Accumulated Outward	Remittance of Funds	Accumulated Outward					Comming	Accumulated
Ω	Main Businesses and Products	Paid-in Capital (Note 1)	Capital	Method of Investment	Remittance for Investment from Taiwan as of January 1, 2021	Outward	Remittance for Investment from Taiwan as of December 31, 2021	Net Incon In	Net Income (Loss) of the Investee (Note 2)	Percentage of Ownership (%)	Investment Income (Loss) Recognized (Notes 2, 3 and 4)	Amount as of December 31, 2021 (Notes 1 and 4)	Repatriation of Investment Income as of December 31, 2021
	and sale of ents and related	US\$ 58 (RMB 381	58,520,270 Th	Through Silergy Corp.	· · · · · · · · · · · · · · · · · · ·	ν ₀	S	S (RMB 1	6,050,331 1,393,548,438)	100.00	\$ 6,050,331 (RMB 1,393,548,438)	s 13,077,377	
Nanjing Silergy Micro Technology Co., Development, design and sale of Ltd.		RMB 46	46,500,000 Th	Through Silergy Semiconductor Technology (Hangzhou) Co., Ltd.	•	•	•	(RMB	190,661 43,914,083)	66.67	127,107 (RMB 29,276,055)	7 889,157	•
Xian Silergy Semiconductor Technology Co., Lid.	I sale of	RMB 91	91,000,000 Th	Through Silergy Semiconductor Technology (Hangzhou) Co., Ltd.	,	•		(RMB	439,189 101,156,637)	100.00	439,189 (RMB 101,156,637)	737,742	,
Chengdu Silergy Semiconductor Developmenta Technology Co., Ltd.	nd design of electronic	RMB 34	34,000,000 Th	Through Silergy Semiconductor Technology (Hangzhou) Co., Ltd.	,	•		(RMB	(4,449)	100.00	(4,449) (RMB -1,024,718)	(1,942)	,
Shanghai Silergy Semiconductor Developmenta Technology Co., Ltd.	nd design of electronic	RMB 1	10,00,000 Th	Through Silergy Semiconductor Technology (Hangzhou) Co., Ltd.	•	•	•	(RMB	(15,575)	100.00	(RMB -3,587,397)	(18,296)	,
Hefei Silergy Semiconductor Technology Co., Ltd.	nd design of electronic	RMB 35	35,000,000 Th	Through Silergy Semiconductor Technology (Hangzhou) Co., Ltd.	•	•		(RMB	(3,696)	100.00	(3,696) (RMB -851,279)	64,239	•
Shanghai Silergy Microelectronics Development a Technology Co., Ltd.	nd design of electronic	RMB 53	53,000,000 Th	Through Nanjing Silergy Micro Technology Co., Ltd.	•		•	(RMB	(41,300) -9,512,492)	66.67	(RMB -6,341,661)	(8,881)	•
Hefei SMATTechnology Co., Ltd. Development and m vehicles and IOT Development and m vehicles and IOT relations and IOT	anufacturing of anufacturing of	RMB 505 RMB 505	Th 000,000,505	Through Silergy Semiconductor Technology (Hangzhou) Co., Ltd. Through Silergy Semiconductor (Hong Kong) Limited				(RMB	(38,566) -8,882,733) (38,566) -1,376,912)	18.51	(RMB -1,711,118) (5,642) (US\$ -201,427)	224,769 (Note 6) 230,610	
Accu-Rate Development and manufi	eturing of	RMB 1	1,428,600 Th	Through Silergy Semiconductor Technology (Hangzhou) Co., Ltd.	•	•	•	(RMB	(5,341)	26.92	(RMB -331,187)	150,514	•
JT Microelectronics (Shenzhen) Co., Development a Ltd.	ind design of electronic	RMB 1	1,137,548 Th	Through Silergy Semiconductor Technology (Hangzhou) Co., Ltd.	•			(RMB	(7,021)	7.99	(338) -77,876)	3) 44,805	

ent Stipulated by	
Limit on the Amount of Investment Stipula the Investment Commission, MOEA	(Note 5)
Investment Amount Authorized by the Investment Limit on the Amount of Investment Stipulated by the Investment Commission, MOEA Commission, MOEA	S (Note 5)
Accumulated Outward Remittance for Investments from Taiwan in Mainland China as of December 31, 2021	S (Note 5)

Note 1: Translation was based on the exchange rate at December 31, 2021.

Note 2: Translation was based on the average exchange rate for the year ended December 31, 2021.

Note 3: Information was based on the investee's audited financial statements for the current year.

Note 4: Except for Hefei SMAT Technology Co., Ltd., Accu-Rate and JT Microelectronics (Shenzhen) Co., Ltd., the carrying amount of the investments and the share of profit or loss were eliminated upon consolidation.

Note 5. Foreign security issuers are not subject to the investment limitation set out in the "Guidelines on Investment and Technical Copperation in Mainland China" issued by the Ministy of Economic Affairs on August 29, 2008, whereby the limit is 60% of an investment mity's most recent net value.

Note 6: Refers to the net amount after deducting the unrealized gain on disposal of intangible assets.

INFORMATION OF MAJOR SHAREHOLDERS FOR THE YEAR ENDED DECEMBER 31, 2021

	Sha	ares
Name of Major Shareholder	Number of Shares	Percentage of Ownership (%)
Chen Wei JPMorgan Chase Bank N.A., Taipei Branch in custody for New Perspective Fund	6,981,140 4,720,239	7.40 5.00

- Note 1: The information of major shareholders presented in this table is provided by the Taiwan Depository & Clearing Corporation based on the number of ordinary shares and preferred shares held by shareholders with ownership of 5% or greater, that have been issued without physical registration (including treasury shares) by the Company as of the last business day for the current quarter. The share capital in the consolidated financial statements may differ from the actual number of shares that have been issued without physical registration because of different preparation basis.
- Note 2: If a shareholder delivers the shareholdings to the trust, the above information will be disclosed by the individual trustor who opened the trust account. For shareholders who declare insider shareholdings with ownership greater than 10% in accordance with the Security and Exchange Act, the shareholdings include shares held by shareholders and those delivered to the trust over which shareholders have rights to determine the use of trust property. For information relating to insider shareholding declaration, please refer to the Market Observation Post System website of the TWSE.