Stock Code: 6415



2019 Annual Report

Printed on April 13, 2020

Taiwan Stock Exchange Market Observation Post System: http://mops.twse.com.tw The annual report is available at http://www.silergy.com

Disclaimer:

This English version is a translation of an original annual report in Mandarin Chinese language. The English version is provided for information purposes only. In the event of any discrepancy between this translation and the original annual report, the original annual report shall prevail.

Spokesperson, Deputy spokesperson and	d Litigation and non litigated agants
	; Name: Jacqueline Zhou, Title: HR Manager
Name: Kuan-cheng Pan, Title: CFO	, Name. Jacquenne Znou, The. HK Manager
Tel: 886 2 2221 5266	Email: IR@silergycorp.com
	Eman. IK@snergycorp.com
Company Information:	
Head office: Silergy Corp.	Tel: 86 571 8775 9971
	bad, P.O. Box 32052, Grand Cayman KY1-1208, Cayman Islands
Subsidiary:	
Silergy Semiconductor Technology (Hang	zhou) Tel: 86 571 8775 9971
Address: No.8, Lianhui Rd., Binjiang Dist	rict, Hangzhou, Zhejiang Province, China.
Silergy Technology	Tel: 1 408 746 5696
Address: 1309 S. Mary Ave Sunnyvale, Ca	a 94087
Nanjing Silergy Semiconductor Technolog	gy Tel: 86 25 6677 7620
Address: Room 301, Zone B, Building F, 2	Xuzhuang Software Park, Xuanwu District, Nanjing, Jiangsu,
China, 210042	
Silergy Semiconductor (Samoa) Limited	Tel: 86 571 8775 9971
Address: Portcullis TrustNet Chambers P.	O. Box 1225, Apia, Samoa
Silergy Korea Limited	Tel: 86 13634188507
Address: 1202, 1203, 120 Heungdeokjung	ang-ro, Giheung-gu, Yongin-si, Gyeonggi-do, Korea (UTOWER)
Silergy Technology (Taiwan) Inc.	Tel: 886 3 5600123
Address: 7F-8, No. 38, Taiyuan Street, Zh	
Silergy Semiconductor (Hong Kong) Limi	ted Tel: 86 571 8775 9971
Address: 15/F., BOC Group Life Assurance	ce Tower, 136 Des Voeux Road Central, Hong Kong
Xian Silergy Semiconductor Technology	Tel: 86 29 81131899-8050
	nt International Plaza, No.10 Jinye First Road, District Gaoxin,
Xi'an, China, 710075	
Silergy Technologies Private Limited	Tel: 44 121 449 1010
	t, Near South End Circle, Basavanagudi, Bangalore, Karnataka,
India, S60004	
Shanghai Pengxi Semiconductor Technolo	pgy Tel: 86-21-61510950
	B 3A-5room Minhang district Shanghai, China
Chengdu Silergy Semiconductor Technolo	bey Tel: 86-28-62695596

Chengdu Silergy Semiconductor Technology Tel: 86-28-62695596 Address: RM901, Building4, Zone G,No.1800, YiZhou Road, GaoXin District, ChengDu, China, 610000 **Directors:**

Title	Name	Nation	Major experience /academic background
Chairman	Wei Chen	USA	
Director	Budong You	USA	
Director	Jiun-huei Shih	ROC	Please refer to pages 13-14 for the
Director	Lai-Juh Chen	ROC	information on the directors.
Independent Director			information on the directors.
Independent Director	Yong-Song Tsai	ROC	
Independent Director	Henry King	ROC	

Stock Transfer Agent:

Name: Yuanta Securities Common Stock Transfer Agent

Address: B1, No.210, Sec. 3, Chongqing S. Rd., Zhongzheng Dist., Taipei City 10083, Taiwan (R.O.C.) Website: http://www.yuanta.com.tw/ Tel: 886 2 2586 5859

Auditors:

Kuo, Tzu-Jung and Chiu, Cheng-Chun of Deloitte & Touche Address: 20F, No. 100, Songren Rd., Xinyi Dist., Taipei, 11073, Taiwan (R.O.C.) Website: http://www.deloitte.com.tw/ Tel: 886 2 2725 9988

Name of overseas securities dealers and methods to inquire into overseas securities: NA

Company Website: http://www.silergy.com

Table of Contents

Chapter I	Letter	to Shareholders	1
Chapter II	Comp	any Introduction	3
	I.	Date of Founding and Summary	3
	II.	Corporate Structure	3
	III.	Company History	4
	IV.	Risks	5
Chapter III	Corpo	rate Governance Report	11
	I.	Organization	11
	II.	Information on the directors and main managerial officers	13
	III.	Remuneration paid out to directors, general manager, and vice president in the most recent fiscal year	18
	IV.	State of implementation of Corporate Governance	21
	V.	Audit fee information	43
	VI.	Replacement of certified public accountant	43
	VII.	Company's chairman, general manager, or any managerial officer in charge of finance or accounting matters who has, during the past year, held a position at the accounting firm of its certified public accountant or at an affiliated enterprise of such accounting firm	43
	VIII.	Equity transfer or changes to equity pledge of a director, supervisor, managerial officer, or shareholder holding more than 10% of company shares during the most recent fiscal year and up to the date of publication of the annual report	44
	IX.	Relationship information, if among the 10 largest shareholders any one is a related party of another	45
	Х.	The total number of shares held in any single enterprise by the Company, its directors and key managerial officers, and any companies controlled either directly or indirectly by the Company	45
Chapter IV	Capita	Il raising activities	46
	I.	Capital and shares	46
	II.	Corporate bonds	53
	III.	Preferred shares	53
	IV.	Overseas depository receipts	53
	V.	Employee share subscription warrants	54
	VI.	New restricted employee shares	56

	VII.	Status of mergers and acquisitions or issuance of new shares for the purpose of acquiring the shares of another company	58
	VIII.	Implementation of capital allocation plans	58
Chapter V	Busine	ess operations	59
	I.	Business description	59
	II.	Market, and production and marketing overview	68
	III.	Employee information	76
	IV.	Disbursements for environmental protection	77
	V.	Labor relations	77
	VI.	Important contracts	78
Chapter VI	Financ	vial status	79
	I.	Condensed balance sheets and statements of comprehensive income for the past 5 fiscal years	79
	II.	Financial analyses for the past 5 fiscal years	81
	III.	Audit committee's report	83
	IV.	Consolidated financial statement and auditor's report of the most recent years	84
	V.	The Company's individual financial statement of the most recent fiscal year, certified by a CPA	84
	VI.	Effect of financial difficulties experienced by the Company or its affiliates in the most recent fiscal year or up to the date of publication of the annual report, on the Company's financial situation	84
Chapter VII		w, analysis and risk assessment of financial position and financial mance	85
	I.	Financial position	85
	II.	Financial performance	86
	III.	Cash flow	87
	IV.	Material expenditure over the past year and its impact on the company's finances and operations	87
	V.	Policy on investment in other companies, main reasons for profit/losses resulting therefrom, improvement plan, and investment plans for the upcoming fiscal year	88
	VI.	Analysis and assessment of risks during the most recent fiscal year and as they stood on the date of publication of the annual report	89
	VII.	Other important matters	89

Chapter VIII	[Specia	l items to be included	90
	I.	Information of affiliates	90
	II.	Private placement of securities carried out by the Company during the most recent fiscal year up to the date of publication of the annual report	93
	III.	Holding or disposal of shares in the Company by the Company's subsidiaries during the most recent fiscal year up to the date of publication of the annual report	94
	IV.	Other supplementary information	94
Chapter IX	Exchar securit	ons listed in Article 36, paragraph 3, subparagraph 2 of the Securities and nge Act, which might materially affect shareholders' equity or the price of ies, occurred during the most recent fiscal year up to the date of publication annual report	00
Appendix. C	Consolid	lated financial Report and CPA audit report of the most recent year1	01

Chapter I Letter to Shareholders

2019 is a year of challenges and preparation for Silergy. With the world's supply chain impacted by the trade war, we were still able to generate a revenue of NT\$10.8 billion in 2019, an increase of 14.5%. The rising trade conflict between China and the United States since 2018 has resulted in huge uncertainties in tariff agreements, directly impacting China market and the supply chain dominated by Chinese manufacturers. As the world's industrial supply chain has gone global in the past decades, global industrial market and consumption economy development are affected to a certain extent. In the midst of the severe environment, we put in even more effort in product research and development, market development and the Company's mid and long-term strategic planning. In 2019, we saw a quarterly revenue growth, and our more diversified product portfolio and continuous process optimization enabled us to maintain stable gross and net profit margins, and continued net profit increase along with our revenue growth. On the whole, looking at product, market and financial indicators in 2019, we are still moving towards our long-term goals.

2019 consolidated revenue was NT\$10,777,781,000, an increase of approximately 14.5% compared to NT\$9,414,159,000 in 2018. Our net profit was NT\$2,333,169,000, which is about 21.9% higher than NT\$1,913,422,000 in 2018. Our product lines have been maintaining steady growth and we have continued to launch new products.

2019 operating expenses was NT\$2,799,118,000, an increase of 11.9% at NT\$297,191,000, compared to NT\$2,501,927,000 in 2018. With our long-term strategic objectives remaining unchanged, and to drive the continued growth of the Company, we actively invest in product research and development and market development, and develops more advanced processes in manufacturing, to meet the needs of more high-end products. In terms of cost in manpower, research and development, and sales, we maintain a certain ratio of increase to meet the demand. Net income after taxes (NIAT) amounted to NT\$2,325,882,000, with a net profit margin of 21.6%, and basic earnings per share (EPS) of NT\$25.83.

Our four major categories of terminal applications and products have maintained stable growth. Besides the continued growth of existing product market, Silergy actively develops new production lines to drive revenue. Our new product development is moving towards higher specification and higher efficiency high-end products. The Company's main products include DCDC, ACDC, PMU, LED lighting, LED backlight drivers, solid state drive protection switch, smart meter IC, network communication equipment, etc. Products with sensors and smart functions are also widely used in terminal applications, bringing our product items to more than 2000. Our major markets include China, Taiwan, and South Korea, and we are gradually expanding to the United States, Europe, and Asian regions such as India, Japan, South East Asia, etc. In 2019, consumer products, industrial products, computer products, and communication products contributed to about 43%, 38%, 14%, and 5% respectively of total revenue.

In line with the Company's long-term development targets and research and development plans, we strive to pursue continued expansion of product lines for terminal applications. At present, there are more than twenty product lines from the four main product categories. The newly developed markets such as India, Japan, Europe and the United States are gradually seeing a stable growth. Our staff strength, product lines and organizational size have also increased with the business expansion.

In terms of technological development, we have implemented G3 platform in our process technologies, and the optimized process increases our product competitiveness and capacity utilization. Silergy has been actively investing in product research and development. In 2019, we continue to set our foundation in automotive products, and some products have passed the tests and are in the process of vehicle specification certification. Also, we accelerate the expansion of products with strict industrial specifications, such as those in high current and high voltage application environment, like server, 5G base station, etc. For consumer products, we continuously expand in technology domains, such as application of wireless charging in mobile phone and TWS, etc. Our patents for new products and new technologies have also continued to increase. As at end of 2019, we have obtained 1,142 patents from China, United States, Taiwan, Japan, India, etc. comprising 193 new patents in 2019. We have been investing in research and development, and technologies over the years, and have since received several awards, including 2019 China National Intellectual Property Demonstration Enterprise and 21st National Outstanding Innovation Award. The recognition and encouragement we receive show our continued commitment in sustainable development and corporate social responsibilities.

Looking ahead to 2020, with the ongoing trade war and tense international trade relations and supply chain, Silergy will focus on technological research and development and market development. Our product research and development will continue and we will be even more active in business development. We will continue to dedicate in the research and development of high-end automotive and industrial products. We actively invest in research and development projects relating to 5G communication equipment and user requirements, and automotive electronics, in line with the trend of intelligentization and automation, to enhance our product portfolio and accelerate our differentiation in technologies. Silergy aims to grasp the technological and industrial development trend in analog IC, and is dedicated in pursuing the highest standard of analog IC with innovative technologies, to reduce energy consumption and maintain a clean earth. We uphold the business philosophies of integrity, innovation and sustainability, and we hope to achieve our long-term goals together with you. We will continue to create company values and give back to the shareholders, establishing long-term growth together with our customers, employees and shareholders.

Chairman, Wei Chen

Chapter II Company Profile

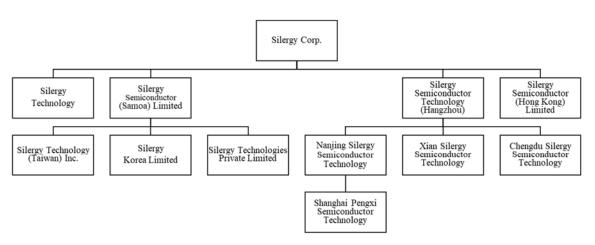
I. Date of Founding and Summary

Silergy Corp. was founded on February 7, 2008, as a holding company in the British Cayman Islands (hereinafter referred to as "Cayman Islands"), with main businesses in the research and development, design, and sales of power management IC (PMIC). The Company has set up R&D, sales or service locations in China, America, Taiwan, South Korea, Japan and India. Silergy Corp. and its subsidiaries (hereinafter referred to as "Silergy", "the Company", or "the Group") is a professional analog IC design house, and is one of the few IC design houses in the world capable of producing high-voltage, high-current IC in small packages. Silergy has R&D teams specializing in IC design and systems design technologies, and are equipped with industry-leading wafer fabrication and packaging technology design capabilities, enabling Silergy to provide customers with highly integrated products of high performance and quality. Our comprehensive and total solutions enable us to successfully enter the supply chain of companies or ODM/OEM of tablet computers, LED lighting, solid-state drive (SSD), LED TV, notebook, security and surveillance equipment, and smart phones, and expand our customer base for different product applications through IC distributors.

Silergy's management team has years of industrial experience and is well aware of the future directions of the development of products technologies. With our team which specializes in key technologies, Silergy is able to quickly respond to the latest specifications of computer products and provide customers with development platform equipped with comprehensive specifications, designs, and real-time customer service during the product development stage. With the rapid development of information products, Silergy has proven to be a professional IC design house with competitive advantages.

II. Corporate Structure

December 31, 2019



III. Company History

Date	Important event
2008	February: Established Silergy Corp., with primary business in power management IC (PMIC) design. May: Established Silergy Technology, a US subsidiary primarily engaged in collecting advanced technologies from the market. Established Silergy (Hangzhou) on April 22, a subsidiary mainly responsible for receiving orders, design, operations, and
2009	technical support. Released industry's first 6V, 2A, 1 MHz synchronous step-down IC in SOT23 package
2007	that went into mass production; developed the industry's first 6V, 3.5A, 1 MHz synchronous step-down IC in DFN3x3 package that went into mass production.
2010	Released the world's smallest dual-channel 6A smart-load switch IC in DFN2x2 package. Also released industry's first 30V/2A, 1 MHz buck-boost MR16 LED driver IC in SOT23 package. Passed ISO9001 certification and recognized as a high-tech enterprise and
2011	integrated circuit (IC) design enterprise in China.
2011	Released the world's smallest 6V/6A, 1 MHz synchronous step-down IC in DFN2x2 package; released industry's first PFC/QRC/PSR isolated LED driver IC in SOT23 package.
2012	Established Nanjing Silergy Semiconductor Technology. Released industry's first built-in MOS PFC/QRC/PSR isolated LED driver IC in SO8 package. Also released industry's smallest 18V/5A synchronous step-down IC in an SOT23-6 package.
2013	Released industry's first MOS built-in LED driver IC in SOT23 package; and released industry's first input current 6A step-up smart charging IC in QFN3x3 package.
2014	Established Hangzhou Innvolt Technology. Released industry's first SCR dimmable MR16 driver IC. Released industry's first 30V/15A synchronous step-up IC in DFN4x4 package.
2015	Released industry's first motor-driver IC in SOT23 package. Released industry's first high-performance MOS built-in 6.78 MHz wireless charging emitter IC.
2016	Acquired smart-meter and energy-monitoring business units of Maxim Integrated and LED lighting business unit of NXP Semiconductors. Released industry's smallest 500V MOS with PFC silicon-controlled light-modulating LED driver IC in SOT23 package. Released industry's first dual-output DC/DC IC.
2017	Released the industry's first non-inductive high-efficiency Triac dimmable driver IC. Released the industry's smallest 28V/10A four-switch fully integrated buck converter IC in QFN4x4 package. Released the industry's smallest 3.2x3.2 high-efficiency SSD PMIC. Released the industry's smallest QFN4x4 20W power bank PMIC that supports fast charging of mobile phone. Released the industry's smallest 5A switch IC with reverse insertion, over-voltage and over-current protection in QFN2x2 package.
2018	Industry's first single IC, single-inductor, 5-output smart LED dimmable driver IC in QFN5X5 package. Industry's first non-inductive, non-MLCC, high-efficiency Triac dimmable driver IC. IOT buck DCDC IC with ultra-low static power dissipation, 0.5A current in DFN2x2 package. Industry's first single IC 60W PD buck-boost DCDC IC in QFN5X5 package.
2019	Industry first high efficiency 30W isolated charge pump fast charger IC. Industry leading miniLED driver IC for high quality display applications.

IV. Risks

- (I) Risk factors
 - 1. The impact of changes in interest rates, exchange rate fluctuations, and inflation, on the Company's gain or loss, and the Company's future response measures:
 - (1) Interest rate changes

Silergy incurred an interest expense of NT\$817,000 in 2019, mainly from interest expense generated from lease liability using the effective interest method, and will be amortized during the lease period. It amounts to 0.008% of the year's net operating revenue, showing limited impact on the Company's gain and loss.

As the Company increases its scale of operations and profitability, we have adequate equity fund and less reliance on loans from financial institutions. Hence, even if China's interest rates increase in the future, Silergy will not be exposed to risks from significant increase in interest expenses owing to increased interest rates. There will be no material impact on the Company due to interest rate changes.

(2) Exchange rate fluctuations

Majority of Silergy's sales and purchases are transacted in US dollars. As such, receivables and payables from the sales and purchases will offset each other, resulting in a natural hedging effect. The Company's 2019 exchange gain was NT\$18,200,000, amounting to 0.2% of the year's net operating revenue, showing limited impact on the Company's gain and loss.

The main functional currency of Silergy is US dollar, and there is no major risk of exchange rate fluctuation to date. To reduce the impact on the Company's gain or loss as a result of fluctuation in exchange rate, Silergy constantly collects currency exchange information, relies on real-time online exchange rate system, and strengthens communication with financial institutions, to determine the trend in exchange fluctuations and use it as basis for exchange settlements. Silergy strives to balance foreign currency assets and liabilities to achieve natural hedging and lower the impact from exchange rate fluctuations. In the future, Silergy will base on the exchange rate fluctuations and foreign currency funding needs, employ financial derivatives for hedging to avoid foreign exchange risks.

(3) Inflation

Silergy continues to monitor market price fluctuations and maintain positive interactions with both suppliers and customers. There has been no significant impact caused by inflation in recent years.

2. Policies on high-risk, highly leveraged investments, loans to other parties, endorsements, guarantees, and derivatives trading, main reasons for profits or losses generated thereby, and future response measures to be undertaken:

Silergy has formulated regulations that include Procedure for Acquisition and Disposition of Assets, Procedure for Loaning Capital to Other Parties, and Procedure for Endorsements and Guarantees. These regulations are used by Silergy and its subsidiaries as the basis for compliance when pursuing relevant activities. Up to the publication date of the annual report, Silergy has not made high-risk or highly leveraged investments, nor provided any capital loan to other parties, made no endorsements or guarantees to other parties, nor engaged in derivatives trading. Silergy practices a steady and conservative business strategy and focuses on our primary business. As we do not branch into high-risk industries, adopt a steady and conservative financial policy, and do not engage in highly leveraged investments, the risk is limited.

- 3. Future research and development plans and expected expenditure
 - (1) Future research and development plans
 - A. Develop high-efficiency and highly reliable high-voltage IC manufacturing processes to create control units, driver units, and highly integrated single-chip.
 - B. Develop novel digital-analog mixed control technologies, optimize system architecture, and promote smart PMIC developments.
 - C. Digitally controlled PMIC.
 - D. Develop sensor and detector IC for future Internet of Things (IoT) applications.
 - (2) Expected research and development expenditures

R&D investments by Silergy will be based on the progress achieved in the development of new products and technologies. With the growth of revenue in the future, Silergy will gradually increase its annual R&D expenses, and is expected to invest at least NT\$1.6 billion by 2020 to support the R&D projects of new product development in the future, and upgrading the performance of existing products, increasing the market competitiveness of the Company.

4. Major changes to local and overseas policies and laws that impact the Company's financial operations, and response measures:

Silergy's daily operations are compliant with both local and overseas laws and regulations, and our financial operations have not been affected by major changes in local or overseas policies and laws. Silergy is also constantly monitoring the trends and development in local and overseas policies to collect relevant information as reference for the management to develop suitable response strategies.

5. Developments in science and technology as well as industrial change that impact the company's financial operations, and response measures

Silergy has a strong foundation in research and development which has been recognized by our customers. Our management team constantly monitors the market development and technological trends, and assesses the impact of the risk on the Company's product positioning, so as to reduce all risk factors and generate maximum benefits for our shareholders. Silergy will also continue to invest in the research and development of new products, monitor product development cycles, formulate relevant response measures, and maintain stable financial structure and flexibility in capital allocation, to cater for future market development. In the last fiscal year up to the date of printing of the annual report, changes in technologies and the industry did not have any material impact on the financial operations of Silergy.

6. Changes to corporate image that impact the Company's crisis management, and response measures

Silergy upholds the spirit of integrity management and stability, and is committed in improving quality, efficiency, and internal management, thereby establishing good reputation and corporate image in the industry. There were no changes to corporate image which led to business crisis. Silergy will continue to maintain corporate governance and operational transparency, as well as protect the shareholders' rights to strengthen the image of the Company.

7. Expected benefits and possible risks of mergers and acquisitions, and response measures

Silergy did not engage in any mergers or acquisitions in the past fiscal year and up to the publication date of the annual report. If there are any mergers and acquisition plan in the future, it will be handled in accordance with relevant laws and regulations and relevant regulations formulated by the Company, to protect the interests of the Company and shareholders.

8. Expected benefits and possible risks of plant expansion, and response measures

Silergy is an IC design house and adopts a fabless business model. There is no plan to expand the plant.

- 9. Risks resulting from consolidation of purchasing or sales operations, and response measures
 - (1) Risks resulting from consolidation of purchasing operations and response measures

Semiconductor industry is a vertical specialization business model. After Silergy completes a design, the rest of the manufacturing process, including photomask production, wafer fabrication, singulation, packaging, and backend testing are outsourced to other specialized companies. Wafer is the primary material in this production process. The key factors of consideration for IC design houses include process technology, quality yield, capacity, and delivery date. One or two fabrication plants are selected as suppliers, and Silergy selected Company R and Company S as ours. To avoid risks of supply shortage or interruptions, Silergy has also established a backup supply, maintains a constant supply proportion, and has built a positive relationship with its suppliers. Product technical specifications are also used to adjust supply proportions. Although consolidation of supply operations is common in the industry, Silergy will continue to monitor the state of production and maintain close contact to avoid risks of over consolidation of production.

(2) Risks resulting from consolidation of sales and response measures

In 2019, sales to the Company's top customer was approximately 15%, while that to most of other customers was lower than 10%. In general, there is no risk of over-consolidation of sales. Silergy also constantly monitors the customer's financial status, makes credit assessments, and sets aside an allowance for doubtful accounts according to the collection and aging of delinquent accounts. Besides establishing a positive and stable partnership with its customers, Silergy continues to expand its customer base.

10. Impact and risk to the Company due to major quantity of shares belonging to a director, supervisor, or shareholder holding greater than a 10% stake in the Company has been transferred or changed hands, and response measures:

Election for the third board of directors of Silergy was held at the 2019 annual shareholders' meeting. A total of seven directors were elected, including three independent directors. The term of the new directors is three years, starting from the date of election. For information of the third board of directors, please refer to the inner cover of the annual report. For the past fiscal year up to the publication date of this report, changes to members of the board of directors, and major shareholders holding at least ten percent

(10%) of the shares did not result in operation risks or material impact to the finances and operations of Silergy.

11. Impact and risk due to any change in governance rights in the company, and response measures

Over the past fiscal year up to the publication date of this report, there has been no change in governance rights in Silergy. Silergy has enhanced various corporate governance measures and introduced independent directors to safeguard the rights and interests of its shareholders. Silergy's professional managerial officers manage our day-to-day operations, and our strong management team has made significant contributions to the performances of the Company, and is expected to continue to gain support from the shareholders. Hence, any change in management power in the future will not have material negative impact on the Company's management and operational advantages.

- 12. Any litigious or non-litigious matters or administrative disputes up to the publication date of this report where the company and company directors, supervisors, general managers, and persons with actual responsibility in the company, and major shareholders holding more than 10% of the company's shares and affiliated companies who have been concluded through final judgment or still under litigation, to be a party thereof, and where the results thereof could materially affect the shareholders' equity or prices of the company's securities, as well as the facts of the dispute, amount of money at stake, date of litigation commencement, and main parties to the litigation: No such incident.
- 13. Other material risks and response measures
 - (1) Safeguarding shareholder rights and interests

There are a number of differences in the provisions of the Cayman Islands Companies Law and the Company Act of the Republic of China (ROC). Although Silergy has revised its Articles of Incorporation according to the Checklist for the Protection of Shareholder Rights and Interests in the Registration Site of a Foreign Issuer, there are still a number of differences related to corporate operations in the laws of both countries. An investor is unable to adopt the concept of legal rights protection for investments in Taiwanese companies when investing in a Cayman Islands company. Investors should have proper understanding and acquire professional advice to ensure that investments made in a company incorporated in the Cayman Islands are subject to shareholders' rights protection.

(2) Overall risks of economy, political environment, foreign exchange, and laws

Silergy is registered in the Cayman Islands while the major business operations are conducted in China. The overall economy, changes in political environment and foreign exchange fluctuations of the country of incorporation and countries where its main operations are conducted will affect the operations of Silergy.

(3) Cash dividend distribution and tax liabilities

According to the relevant laws of China, when a subsidiary in China distributes profit, at least 10% of net income after taxes (NIAT) every year must be first set aside as the legal surplus (regarded as a legal reserve that cannot be distributed as dividend on shares until it reaches 50% of the registered capital of the company). A tax on any share dividend, bonus, interest, and other income earned in and from China by a non-resident company of a country or territory that has signed a tax agreement with China shall be, according to the provisions of the relevant tax agreement, less than 10%. After the company's applications are reviewed and approved by a competent tax

authority, the company may be eligible to the agreed tax rate. With the exception of the aforementioned scenarios, and when the China subsidiary remits the share dividends to places outside China, an income tax of 10% shall be deducted on behalf of the shareholder. These provisions may potentially reduce the ability of Silergy to distribute share dividends to its shareholders. A subsidiary in China must comply with local laws for overseas remittance of shares dividend. If China changes laws related to the aforementioned activities and to dividend remittance so that a subsidiary of Silergy in China is unable to comply with the relevant laws or must acquire permission or submit files related to the activities, there may be a risk of failure to remit share dividends.

(4) Rapid changes to market scale of the product

The demand for consumer electronics depends on the consumer's taste, preference, and government policies of various countries. End-user product suppliers, which include Silergy's customers and market share, are constantly and rapidly changing. The integration of Silergy's products and manufacturers, and the growth of the Company's product market share, in the past and foreseeable future, depend on the ability in predicting consumer tastes and preference, as well as the Company's ability to provide cost-effective design, production, and sale of product to end consumers who control the market.

Silergy will continue to monitor the market demand and work closely with end product manufacturers, so as to grasp market opportunities. We will research and develop more innovative and advanced products, and beat our competitors in launching new products that meet the customer's tastes and preferences to reduce risks caused by demand changes in consumer electronics.

(5) Risks of reduced average sales prices

ICs developed and sold by Silergy are widely used in various types of consumer electronics. Potential price pressure from customers, and the highly competitive and price sensitivity consumer products, may cause a rapid drop in price in the future, leading to reduced gross earnings for Silergy. With expected price pressure from competitors, Silergy may have to lower its products' average sale price. If Silergy is unable to increase sales volume, reduce manufacturing cost, or quickly develop more innovative and higher value-added products to compensate for the reduction in average sales price, it may affect the Company's gross earnings and financial results.

Silergy will continue to monitor customer demands, research and develop products that are more innovative and with more added value to create new markets. It will also continue to use flexible and low-cost business models to raise profitability, in the aim to reduce the risks of falling average selling prices of consumer electronics.

(6) Risks for violating intellectual property laws and patent rights

As commonly seen in semiconductor industry, Silergy or its customers may encounter intellectual property charges from time to time, or may discover that patent rights or IP rights owned by others contain technologies, products or services of Silergy or its end customers. It is a characteristic of the semiconductor industry that many companies own a large number of patents and other IPs, and actively seek, protect and exercise these IP rights.

Silergy is an IC design house, and its core assets are its research and development personnel, and the intangible intellectual properties developed by them.

If the Company's intellectual properties are infringed by third parties, besides affecting the Company's products and revenue, significant time and cost may be incurred in legal proceedings to protect the Company's interest, which may have adverse effect on the Company's operations.

Charges of IP infringement are not uncommon in the technology industry. Silergy may also face IP infringement charges in the future. Regardless of whether there is sufficient evidence, the accusation may affect the Company's reputation, finance, business and revenue, and may cause the Company to incur high litigation cost, resulting in adverse impact on the Company's operations.

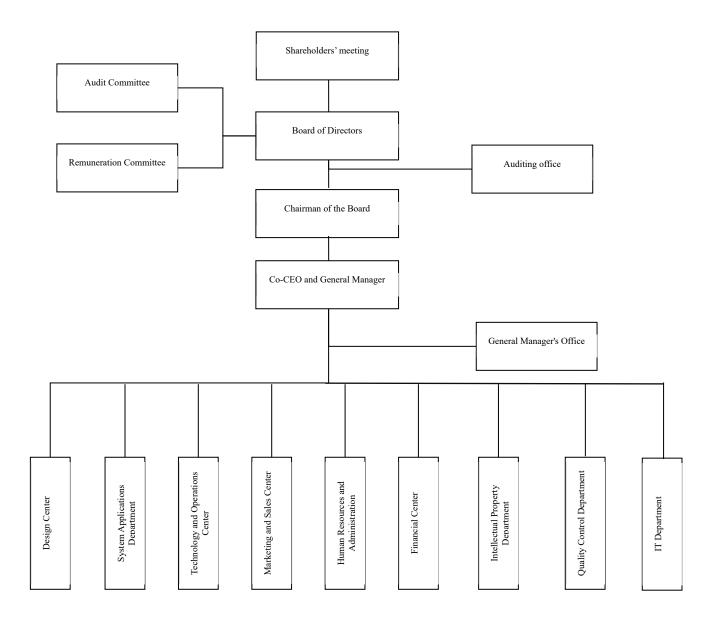
(7) Information security risk

Information security control is an unavoidable issue for companies in the era of industrial control and Internet of Things. In terms of network security planning, Silergy has established security control mechanism in its computer network system to prevent unauthorized system access, conducts periodic review and assessment on various software and hardware security and firewall settings, regularly conveys information security policies and regulations to the employees, conducts tests and network intrusion in a non-periodic manner, and conducts publication and drills for response procedures of possible impacts. The Company has established information security management regulations, where information security and protection and emergency response procedures for information and communication security shall be handled accordingly.

Chapter III Corporate Governance Report

I. Organization

(I) Organizational structure



Department	Duties and responsibilities
Audit Committee	 Establish or revise an internal control system. Evaluate the effectiveness of the internal control system. Establish or amend the handling procedures for financial or operational actions of material significance, such as acquisition or disposal of assets, derivatives trading, extension of monetary loans to others, or endorsements or guarantees for others. Resolve issues related to the personal interest of a director. Approve material asset or derivatives transaction. Review and approve material monetary loan, endorsement, or provision of
	 guarantee. Offering, issuance, or private placement of equity-type securities. Appoint, discharge, or set remuneration for certified public accountants. Appoint or discharge financial, accounting, or internal audit supervisors. Audit annual and semi-annual financial reports. Any other material matter so required by the Company or the competent authority.
Remuneration Committee	 Formulate and regularly review the policy, system, standards, and structure of the performance assessment and remuneration of directors and managerial officers. Regularly review and set remuneration of directors and managerial officers. Establish, amend, evaluate, and approve the ICS of the company.
Auditing Office	 Establish, amend, evaluate, and approve the ICS of the company. Implement auditing and independent assessment of the activities of central or branch units. Research, improve, and recommend matters related to legal regulations and auditing techniques.
Chairman	Decides on the major businesses and administrative activities of the Company.
Co-CEO and General Manager	Jointly implements the resolution of the shareholders' meeting and the board of directors, manage all Company's matters and outline the directions and objectives of the Company's business and operations.
General Manager's Office	Responsible for internal and external coordination for overall operations, and comprises investor relation and stock affairs personnel.
Design Center	 R&D and design of new product technologies, circuit layout and verification of products. Review, implement, and evaluate research proposals.
Technology and Operations Center	 Manage Company's production and outsourced processes, achieve the annual goals of production plans and cost control. Responsible for product testing, verification, maintenance, and quality improvement.
System Applications Department	 Define, research and develop, and verify product architecture and application systems. Evaluate customer requirements and support customer service activities for field application departments.
Marketing and Sales Center	 Responsible for product sales, customer service, and sales market expansion. Collect overseas and domestic market information, analyze industrial trends, and investigate competitors' information.
Financial Center	Provide accurate and effective financial accounting information, and make use investment or financing activities to generate value for the Company.
Human Resources	Responsible for human resources management, administration and general affairs, environmental protection public security, and occupational safety and health activities.
IT department	Responsible for computer and information product purchase, maintenance, and security.
Intellectual Property Department	Responsible for product IP writing, application and maintenance.
Quality Control Department	Responsible for product quality and reliability planning, implementation, and evaluation, establishing quality assurance framework and system, and quality-related training.

(II) Responsibilities and functions of major departments

II. Information on the directors and main managerial officers (I) Directors information (Silergy has not appointed any supervisors):

March 31, 2020, Unit: 1000 shares; %

Title	Nationality or place of registration	Name		Date of election (appointment)	Length of term	Date of first election	Shares whe elect Shares	ed	Shar currer hel Shares	ntly d	Shares by director the nam othe perso Shares	rs in ie of r	Main experience and academic background	Positions currently assumed in Silergy and other companies
Chairman	US	Wei Chen	Male	2019/6/13	3 years	2008/02/07	7,168	7.93	7,168	7.81	15	0.02	PhD, Department of Electrical Engineering, Virginia Polytechnic Institute and State University, USA Technical Manager, Linear Technology Deputy Chief System and Applications Technology Officer, Monolithic Power Systems, Inc.	For information on positions in the Company's affiliates, please refer to "Directors, supervisors, and general managers of affiliated companies" under "VIII. Special Items to be Included" (Page 91) of the Annual Report.
Director	US	Budong You	Male	2019/6/13	3 years	2008/02/22	3,687	4.08	3,805	4.14	-	-	PhD, Department of Electrical Engineering, Virginia Polytechnic Institute and State University, USA Deputy Technology Manager, Volterra Semiconductor	For information on positions in the Company's affiliates, please refer to "Directors, supervisors, and general managers of affiliated companies" under "VIII. Special Items to be Included" (Page 91) of the Annual Report.
Director	ROC	Jiun- huei Shih	Male	2019/6/13	3 years	2016/6/2	-	-	-	_	-	-	JD, Stanford University Law school BS, United States Military Academy Managing Director and Partner at JP Morgan/One Equity Partners Industry banker at both Merrill Lynch and Deutsche	Founding Partner, Hudson Highland Partners Advisory Partner, eJnnn Phecda Partners
Director	ROC	Lai-Juh Chen	Male	2019/6/13	3 years	2019/6/13	-	-	-	-	-	-	EMBA, Thunderbird School of Global Management Ph.D., Chemical Engineering, National Tsing Hua University President and CEO, AU Optronics Corp.	Independent Director, UNIMICRON TECHNOLOGY CORP. Independent Director, Ardentec Corporation

Title	Nationality or place of registration	Name	Gender	Date of election (appointment)	Length of term	Date of first election	Shares whe elect Shares	ed	Shar currer helo Shares	ntly	Shares h by director the nam other person Shares	rs in e of r		Positions currently assumed in Silergy and other companies
Independent director	ROC	Shun- hsiung Ko	Male	2019/6/13	3 years	2013/3/29	-	-	-	-	-	-	Masters, Finance, National Taiwan University (NTU) CPA, Jianda Lianhe Accounting Firm	CPA, Jianda Lianhe Accounting Firm Independent director, Nishoku Technology Inc. Independent director, Ruentex Development Co. Ltd
Independent director	ROC	Yong- Song Tsai	Male	2019/6/13	3 years	2014/6/24	-	-	-	_	-	_	Masters, International Business, National Taiwan University (NTU) Partner, APP Capital Limited Deputy General Manager, Walden International Taiwan Co., Ltd.	Independent director, WAFER WORKS Corporation
Independent director	ROC	Henry King	Male	2019/6/13	3 years	2016/6/2	-	-	-	-	-	-	EMBA Enterprise Class, National Cheng-Chi University, TAIWAN MBA in Finance, Loyola University of Chicago, USA BS in Electrical Engineering (minor in BA), National Central University, TAIWAN Managing Director, Co-head of Asia Technology team, Head of Taiwan research, Goldman Sachs Asia Senior analyst, Credit Suisse	Chairman, Kashman Investment Co., Ltd Director, GOLDEN BRIDGE ELECTECH INC. Independent Director, CHIP HOPE CO., LTD Independent Director, PANRAM INTERNATIONAL CORP.

Silergy shares held by spouse or minor children: None.

Any managerial officer, director, or supervisor who is a spouse or relative within the second degree of kinship: None.

Where the Chairperson and the general manager or person of an equivalent post (the highest level manager) of the Company are the same person, spouses, or relatives within the first degree of kinship, an explanation shall be given of the reason for, reasonableness, necessity thereof, and the measures adopted in response thereto (such as increase number of independent directors, and more than half of the directors do not concurrently hold position as an employee or managerial officer): none

Professional qualifications and independence of the directors:

March 31, 2020

		l have more than five y e and the following qua		Compliant to the requirements of independence (Note)											
Condition	Currently serving as an instructor or higher post in a private or public college or university in the field of business, the field of business, currently serving as a judge, prosecutor, lawyer, accountant, or other professional practice or technician that must undergo		Work experience necessary for business administration, legal affairs,	1									11		Currently serving as an independent director of other public
Name		national examinations and specialized	finance, accounting, or business sector of the Company.												companies
Wei Chen	-	-	V	-	-	-	- -	-	-	V	V	V	V	V	0
Budong You	-	-	V	1	-	-	- -	-	-	V	V	V	V	V	0
Jiun-huei Shih	-	-	V	V	V	V	٧V	V V	V	V	V	V	V	V	0
Lai-Juh Chen	-	-	V	V	V	V	٧V	V V	V	V	V	V	V	V	2
Shun-hsiung Ko	-	-	V	V	V	V	٧V	V V	V	V	V	V	V	V	1
Yong-Song Tsai	-	V	V	V	V	V	٧V	V V	V	V	V	V	V	V	2
Henry King	-	-	V	V	V	v	٧V	v v	V	V	V	V	V	V	2

Note: For any director or supervisor who fulfills the relevant condition(s) for two fiscal years before being elected to the office or during the term of office, put a "V" sign in the box for the corresponding conditions. ✓

(1) Not an employee of the Company or any of its affiliates.

(2) Not a director or supervisor of the Company or any of its affiliates. (do not apply to independent directors appointed in accordance with the Act or the laws and regulations of the local country by, and concurrently serving as such at, the Company and its parent or subsidiary or a subsidiary of the same parent).

(3) Not a natural person shareholder who holds more than 1% of issued shares or is ranked top ten in terms of the total quantity of shares held, including the shares held in the name of the person's spouse, minor children, or in the name of others.

(4) Not a spouse, relative within the second degree of kinship, or lineal relative within the third degree of kinship, of a managerial officer under subparagraph (1) or any of the persons in subparagraphs (2) and (3).

- (5) Not a director, supervisor, or employee of a corporate shareholder that directly holds 5% or more of the total number of issued shares of the Company, or that ranks among the top five in shareholdings, or that designates its representative to serve as a director or supervisor of the Company under Article 27, paragraph 1 or 2 of the Company Act. (do not apply to independent directors appointed in accordance with the Act or the laws and regulations of the local country by, and concurrently serving as such at, the Company and its parent or subsidiary or a subsidiary of the same parent).
- (6) Majority of the Company's director seats or voting shares and those of any other company are not controlled by the same person: a director, supervisor, or employee of that other company. (do not apply to independent directors appointed in accordance with the Act or the laws and regulations of the local country by, and concurrently serving as such at, the Company and its parent or subsidiary or a subsidiary of the same parent).
- (7) The Company's chairperson, general manager, or person holding an equivalent position of the Company, and a person in any of those positions at another company or institution are not the same person and are not spouses: a director (or governor), supervisor, or employee of that other company or institution. (do not apply to independent directors appointed in accordance with the Act or the laws and regulations of the local country by, and concurrently serving as such at, the Company and its parent or subsidiary or a subsidiary of the same parent).
- (8) Not a director, supervisor, officer, or shareholder holding 5% or more of the shares, of a specified company or institution that has a financial or business relationship with the Company. (do not apply to specified company or institution holds 20% or more and no more than 50% of the total number of issued shares of the Company, and to independent directors appointed in accordance with the Act or the laws and regulations of the local country by, and concurrently serving as such at, the Company and its parent or subsidiary or a subsidiary of the same parent).
- (9) Not a professional individual who, or an owner, partner, director, supervisor, or officer of a sole proprietorship, partnership, company, or institution that, provides auditing services to the Company or any affiliate of the Company, or that provides commercial, legal, financial, accounting or related services to the Company or any affiliate of the Company for which the provider in the past 2 years has received cumulative compensation exceeding NT\$500,000, or a spouse thereof. However, this restriction does not apply to a member of the remuneration committee, public tender offer review committee, or special committee for merger/consolidation and acquisition, who exercises powers pursuant to the Securities and Exchange Act or to the Business Mergers and Acquisitions Act or related laws or regulations.
- (10) Not a spouse or a relative within the second degree of kinship with any director.
- (11) Where none of the circumstances in the subparagraphs of Article 30 of the Company Act applies.
- (12) Where the person is not elected in the capacity of the government, a juristic person, or a representative thereof as provided in Article 27 of the Company Act.

(II)	Information	of main	managerial officers:	
------	-------------	---------	----------------------	--

	N	Iarch	31,	2020,	Unit:	Thousand sha	ares; %
ac							

									farch 51, 2020, Unit.	Thousand Shares, 70
Title	Nationality	Name	Gender	Date of appointment		d	Shar held by manag officen the na of otl perso	by erial rs in ime ner ons	Main experience and academic background	Positions currently assumed in other companies affiliated companies
Chairman	US	Wei Chen	Male	2008/02/07	<u>Shares</u> 7,168		<u>Shares</u> 15	<u>%</u> 0.02	Engineering, Virginia Polytechnic Institute and State University, USA; Technical Manager, Linear Technology; Deputy Chief System and Applications Technology Officer, Monolithic Power	positions in the Company's affiliates, please refer to "Directors, supervisors, and general managers of affiliated companies" under "VIII. Special Items to be Included"
Co-CEO and general manager	US	Budong You	Male	2008/02/22	3,805	4.14	_	-	Systems, Inc. PhD, Department of Electrical Engineering, Virginia Polytechnic Institute and State University, USA; Deputy Technology Manager, Volterra Semiconductor	
Co-CEO and general manager	US	Michael Grimm	Male	2008/05/19	1,872	2.04	_	-	Masters, Electrical Engineering, University of California, Berkeley General Manager, Notebook Computers Business Unit, Maxim Integrated	
VP of Asia Sales	ROC	Chih-chung Lu	Male	2016/11/14	27	0.03	_	-	Deputy Marketing Manager, Magnachip Semiconductor Corp; General Manager of Taiwan Region, ON Semiconductor Marketing Manager of Taiwan Region, Fairchild Semiconductor	
Fellow	US	Jaime Tseng	Male	2008/05/28	1,682	1.83	-	-	Electrical Engineering, University of California, Berkeley; Design Manager, Linear Technology	

Title	Nationality	Name	Gender	Date of appointment	Shar hel Shares	d	Shar held by manag officer the na of oth perso Shares	by erial rs in me ner ons	Main experience and academic background	Positions currently assumed in other companies affiliated companies
Chief Financial Officer		Kuan- cheng Pan	Male	2012/02/13		0.01		_	Department of Finance and International Business, Fu Jen Catholic University; Director, Financial Affairs Division, ViewSil Microelectronics Limited; Manager, Financial Affairs, BenQ Materials Corporation; Deputy Manager, Investment Department, Harvest Capital Group	

Silergy shares held by spouse or minor children: None.

Managerial officer has, during the above period, held a position at the accounting firm of its certified public accountant or at an affiliated enterprise of such accounting firm: none.

Any managerial officer who is a spouse or relative within the second degree of kinship: none.

Where the Chairperson and the general manager or person of an equivalent post (the highest level manager) of the Company are the same person, spouses, or relatives within the first degree of kinship, an explanation shall be given of the reason for, reasonableness, necessity thereof, and the measures adopted in response thereto (such as increase number of independent directors, and more than half of the directors do not concurrently hold position as an employee or managerial officer): none

III. Remuneration paid out to directors, general manager, and vice presidents in the last three years

(I) Director's remuneration:

Unit: NT\$ thousand; thousand shares; %

					Director's re	emuneratio	n			Proportion	n of sum of			loyee remu	neration for	other	activities			Proportion	n of sum of	
		Remune	eration (A)	Retireme (1	nt pension B)		ctor's eration C)	fe	execution es D)	A, B, C,	and D, to IAT	Salaries	, bonuses al expenses Note 1)	Retireme	nt pension F)	Emp	loyee's co	mpens	ation (G)	A, B, C, I G, to		Whether the person receives
Title	Name	The Company	All companies in the	The Company	All companies in the	The	Company		ompanies financial eport	The Company	All companies in the											
		company	financial report	company	financial report	Cash	Dividend	Cash	Dividend Sum	company	financial report	investments										
	Wei Chen																					
	Budong You																					
	Jiun-huei Shih	-	-	-	-	-	1,800	-	135	-	0.08	-	17,929	-	-	-	-	-	-	-	0.85	None
	Kwan-chu Yang																					
	Lai-Juh Chen																					
	Shun-hsiung Ko																					
1	Yong-Song Tsai		_	_	_	_	3,900	_	270	_	0.18	_	_	_	_	_	_	-	_	_	0.18	None
	Hung-chi Lee	-	-	-	-	-	5,900	-	270	-	0.10	-	-	-	-	-	-	-	-	-	0.10	ivone
	Henry King																					
Independent	ndependent directors' remuneration policies, system, standard and structure, and the relation to the individual's responsibilities, risk, time spent by the individual, etc.: Independent directors' remuneration shall be assessed in accordance with the Company's																					
"Regulations	for Board Perform	ance Evalu	uation". The	Company'	s remunerat	ion commi	ttee and boa	rd of direc	tors, shall ir	n accordan	ce with the 0	Company's	Articles of	Associatio	n, take into	accour	nt the indiv	vidual's	s responsib	oilities, risk	, the time s	pent by the

"Regulations for Board Performance Evaluation". The Company's remuneration committee and board of direindividual, etc., as well as the reasonable remuneration standard in the industry, both locally and overseas.

Remuneration provided to a director for providing services (such as serving as a non-employed consultant) to any company in the financial report in the most recent fiscal year: None.

Note 1: Salary expenses recognized under IFRS 2 Share-based Payment, such as employee share subscription warrants, new restricted employee shares, and participation in subscription of stocks in cash capital increase, shall be included in the remuneration.

Note 2: Silergy held re-election of directors during the annual shareholders' meeting on June 13, 2019. After the re-election, director Lai-Juh Chen and independent director Henry King were appointed, and former director David Yang and independent director Hung-chi Lee discharged their duties.

Table of remuneration range

		Nan	ne of directo	or
Remuneration range for each Company's director	Sum of first four items (A+B+C+D)			m of first seven items (A+B+C+D+E+F+G)
	The Company	All companies in this Financial Report	The Company	All companies in this Financial Report
Less than NT\$1,000,000	-	Wei Chen, Budong You, Kwan-chu Yang, Jiun-huei Shih, Hung-chi Lee, Lai-Juh Chen, Henry King	-	Kwan-chu Yang, Jiun-huei Shih, Hung-chi Lee, Lai-Juh Chen, Henry King
NT\$1,000,000 (inclusive) to 2,000,000 (not inclusive)	-	Shun-hsiung Ko, Yong-Song Tsai,	-	Shun-hsiung Ko, Yong-Song Tsai,
NT\$2,000,000 (inclusive) to 3,500,000 (not inclusive)	-	-	-	-
NT\$3,500,000 (inclusive) to 5,000,000 (not inclusive)	-	-	-	-
NT\$5,000,000 (inclusive) to 10,000,000 (not inclusive)	-	-	-	Wei Chen, Budong You
NT\$10,000,000 (inclusive) to 15,000,000 (not inclusive)	-	-	-	-
NT\$15,000,000 (inclusive) to 30,000,000 (not inclusive)	-	-	-	-
NT\$30,000,000 (inclusive) to 50,000,000 (not inclusive)	-	-	-	-
NT\$50,000,000 (inclusive) to 100,000,000 (not inclusive)	-	-	-	-
More than NT\$100,000,000	-	-	-	-
Total	-	9 people	-	9 people

- 18

(II) Remuneration for general manager and vice presidents:

		0	8		1							Unit: NT\$	S thousand; thou	sand shares; %
		Sala	ry (A)		nt pension B)	expenses and s	and special (C) (Note) special (C) (Note)		Employee's	remuneration	n (D)		on of sum of A, D, to NIAT(%)	person
Title	Name		All companies		All		All	The C	Company		nies listed in cial Report		All companies	receives remuneration from non-
		The Company	listed in this Financial Report	Commons	companies in this Financial Report	The Company	companies in this Financial Report	Cash	Dividend	Cash	Dividend	The Company	in this	subsidiary investments
Chairman	Wei Chen													
Co-CEO and general manager	Budong You													
	Michael Grimm	-	31,314	-	-	-	2,563	-	-	1,070	-	-	1.50	None
VP of Asia Sales	Chih-chung Lu													

Note: Salary expenses recognized under IFRS 2 Share-based Payment, such as employee share subscription warrants, new restricted employee shares, and participation in subscription of stocks in cash capital increase, shall be included in the remuneration.

- 19 -

Table of remuneration range

Dominantian range for concerning manager and vice presidents	Name of the	e general manager and vice presidents
Remuneration range for general manager and vice presidents	The Company	All companies in the financial report $(A + B + C + D)$
Less than NT\$1,000,000	-	-
NT\$1,000,000 (inclusive) to 2,000,000 (not inclusive)	-	-
NT\$2,000,000 (inclusive) to 3,500,000 (not inclusive)	-	-
NT\$3,500,000 (inclusive) to 5,000,000 (not inclusive)	-	-
NT\$5,000,000 (inclusive) to 10,000,000 (not inclusive)	-	Wei Chen, Budong You, Michael Grimm, Chih-chung Lu
NT\$10,000,000 (inclusive) to 15,000,000 (not inclusive)	-	-
NT\$15,000,000 (inclusive) to 30,000,000 (not inclusive)	-	-
NT\$30,000,000 (inclusive) to 50,000,000 (not inclusive)	-	-
NT\$50,000,000 (inclusive) to 100,000,000 (not inclusive)	-	-
More than NT\$100,000,000	-	-
Total	-	4 people

(III) Names of managerial officers provided with employee's compensation and state of distribution:

					Uni	t: NT\$ thousand; %
	Title	Name	Dividend	Cash	Total	Ratio to NIAT
	Chairman	Wei Chen				
Managerial	Co-CEO and general manager	Budong You				
ıgeria	Co-CEO and general manager	Michael Grimm	_	1,766	1,766	0.08
	Fellow	Jaime Tseng			-	
ff	VP of Asia Sales	Chih-chung Lu				
officer	Chief Financial Officer	Kuan-cheng Pan				

- (IV) Analysis of total remuneration paid to directors, supervisors, general managers, and vice presidents over the past two years by Silergy and all companies listed in the consolidated financial statement as a percentage of NIAT, and descriptions of the policies, standards and packages, procedures for determining remuneration, and relation to operational performance and future risk exposure:
 - 1. Analysis of the total remuneration paid to the Company's directors, supervisors, general managers, and vice presidents by the Company and all companies listed in the consolidated financial statement as a percentage of NIAT:

				Unit: NT\$ thousand; %		
Item		2018	2019			
Itelli	Amount	As a proportion of NIAT	Amount	As a proportion of NIAT		
NIAT	1,829,851	100.00	2,325,882	100.00		
Total remuneration paid to the Company's directors, supervisors, general managers, and vice presidents by the Company and all companies listed in the consolidated financial statement	48,906	2.67	41,052	1.77		

- 2. Policies, standards and packages, procedures for determining remuneration, and relation to operational performance and future risk exposure:
 - (1) In accordance with Article 129 of the Articles of Association, no more than 2% of the profit before tax shall be set aside as directors' remuneration if there is profit before tax for the year. Directors' remuneration shall be assessed in accordance with the Company's "Regulations for Board Performance Evaluation". The Company's remuneration committee and board of directors, besides referencing the Company's overall operational performance, future risk exposure and development trend in accordance with the Company's Articles of Association, shall also take into account the individual's performance achievement rate and contribution to the Company's performance, as well as the reasonable remuneration standard in the industry, both domestic and overseas. The Company's remuneration committee and board of directors shall review the remuneration system in a timely manner, based on the actual operating conditions and relevant laws and regulations, so as to balance the Company's sustainability and risk control.
 - (2) Remunerations paid to a general manager and vice presidents are determined by the Company's remuneration committee and the board of directors in accordance with the Company's Personnel Charter, based on their position held, contributions to the Company, and their performance.
 - (3) Silergy offers competitive remuneration to attract talents. Performance evaluation indicators for managerial officers include contributions to the Company according the position held. Future business risks and long-term business outcomes are also taken into consideration.

IV. State of implementation of corporate governance

(I) State of operations of the board of directors

The Company's board of directors has held 7 board meetings in 2019, and the directors' attendance rates are as follows:

Title	Name	Actual attendance	Proxy attendance	Actual attendance rate (%)	Notes
Director	Wei Chen	7	0		Re-elected on June 13, 2019
Director	Budong You	7	0	100	Re-elected on June 13, 2019
Director	Kwan-chu Yang	1	2	33	Discharged on June 13, 2019
Director	Jiun-huei Shih	7	0	100	Re-elected on June 13, 2019
Director	Lai-Juh Chen	4	0	100	Elected on June 13, 2019
Independent director	Shun-hsiung Ko	7	0	100	Re-elected on June 13, 2019
Independent director	Yong-Song Tsai	7	0	100	Re-elected on June 13, 2019
Independent director	Hung-chi Lee	2	1	66	Re-elected on June 13, 2019
Independent director	Henry King	4	0	100	Elected on June 13, 2019

1. Where the proceedings of the board meeting include one of the following circumstances, the date of board meeting, session, topic discussed, opinions of every independent director, and their handling by Silergy, shall be stated:

(1) Matters included in Article 14-3 of the Securities and Exchange Act: Regulations from Article 14-3 is not applicable since the Company has already established an audit committee. For explanations on matters stipulated in Article 14-5 of the Securities and Exchange Act, please refer to Operations of the Audit Committee (Page 22).

(2) In addition to the aforementioned motions, other board meeting motions where an independent director expressed a dissenting or qualified opinion that have been recorded or stated in writing: none.

- 2. For recusal of directors due to conflict of interests, the name of the directors, the content of the proposals, reasons for recusal, and participation in voting shall be stated:
 - (1) Silergy discussed director's remuneration for 2018 during the board meeting on March 19, 2019. The attending directors recused themselves when matters related to them are being discussed and decided in accordance with Article 13 of the Rules of Procedure for Board of Directors Meetings. The related motion was approved by the attending directors. During the discussion of managerial officers' performance evaluation, bonus and 2019 remuneration adjustment, Chairman Wei Chen and Budong You, in accordance with Article 13 of the Rules of Procedure for Board of Directors Meetings, stated their positions as the Company's managerial officers, and recused themselves from the discussion and voting. The other directors appointed independent director Yong-Song Tsai as the acting Chairman, and upon inquiry by the acting Chairman, the motion was approved by the remaining attending directors.
 - (2) During the board meeting on May 10, 2019, discussion about the adjustment of shareholding structure in subsidiaries Nanjing Silergy Semiconductor Technology and Shanghai Pengxi Semiconductor Technology Limited was held. Chairman Wei Chen and director Budong You stated their positions as the Company's managing team, and recused themselves from voting. The other attending directors elected independent director Shun-hsiung Ko as the acting Chairman, and upon inquiry by the acting Chairman, the other attending directors approved the motion.
 - (3) During the board meeting on June 13, 2019, discussion about the appointment of the Company's 3rd remuneration committee was held. Independent directors Shun-hsiung Ko, Yong-Song Tsai and Henry King stated their positions as the Company's independent director, and recused themselves from the discussion and the voting. Upon inquiry by the Chairman, the other attending directors approved the motion.

3.	Board of directors' self-evaluation (or peer evaluation) cycles and periods, scope, method and content; and how
	the board performance evaluation has been conducted:

the board p	performance evaluat	ion has been cond	ucted:						
Evaluation	Evaluation	Evaluation	Evaluation	Evaluation content					
cycle	period	scope	methods	Evaluation content					
Executed every year.	Evaluate the performance of the board of directors for the period from January 1, 2019 to December 31, 2019.	Covers the evaluation of the board as a whole and individual directors.	Internal evaluation of the board, self- evaluation by individual board members.	(1) Participation in the operation of the Company, quality of the board of directors' decision making, position and structure of the board of directors, election and continuing education of the directors; internal control, etc. (2) Board members' performance evaluation: alignment of the goals and missions of the Company, awareness of the duties of a director, participation in the operation of the Company, management of internal relationship and communication, the director's professionalism and continuing education, internal control, etc.					
4. Goals for enhancing the functions of the board of directors for the current and most recent fiscal period as well as									
assessments of the actions implemented:									
Silergy has established an Audit Committee and a Salary and Remuneration Committee. Refer to Pages 22 and 31									
for the acti	vities of the commit	tees.							

(II) State of operations of audit committee

The Company has set up an audit committee, which is composed of the entire number of independent directors, to assist the board of directors in fulfilling its duties in supervising the Company in accounting, audit, and financial report review, and evaluate the effectiveness of the internal control. The Company's audit committee held 6 meetings in 2019, and the following describes the independence directors' attendance, main job scope and state of operations

Title	Name	Actual attendance	Proxy attendance	Actual attendance rate (%)	Notes
Independent director	Shun-hsiung Ko	6	0	100	Re-elected on June 13, 2019
Independent director	Yong-Song Tsai	6	0	100	Re-elected on June 13, 2019
Independent director	Hung-chi Lee	2	1	66	Discharged on June 13, 2019
Independent director	Henry King	3	0	100	Elected on June 13, 2019

 Key tasks for Silergy's audit committee for the year: (1) review financial report, (2) assess the effectiveness of internal control, (3) appoint certified public account, (4) CPA provides independent assessment on audit and nonaudit services, (5) amend handling procedures for financial or operational actions of material significance, such as acquisition or disposal of assets, extension of monetary loans to others, or endorsements or guarantees for others, (6) review material asset, monetary loan, endorsement, or provision of guarantee transactions.

2 Vhere the proceedings of the audit committee meeting include one of the following circumstances, the date of meeting, session, and motion of the board meeting, resolutions of the audit committee, and Silergy's handling of the comments shall be stated:

- Items listed in Article 14-5 of the Securities and Exchange Act: Items listed in Article 14-5 of the Securities and Exchange Act shall be subject to the consent of one-half or more of all audit committee members and be submitted to the board of directors for a resolution. The details are in the Annual Report's III. Corporate Governance Report, Material Resolutions of Shareholders Meeting and Board of Directors Meeting (Pages 40 - 42).
- (2) In addition to the aforementioned motions, other motions not passed by the audit committee but passed by at least two-thirds of the votes of the entirety of the board of directors: none.
- 3 For the implementation and state of the independent director's recusal on conflict of interest, describe the director's name, contents of the motion, reasons for the required recusal, and participation in the voting process: none.
- 4 Communication between the independent director and the internal audit manager or certified public accountant (shall include material matters, methods, and results of communication on the finances and state of business of Silergy):

- (1) Silergy convenes regular audit committee meetings every quarter. Where necessary, the certified public accountant, audit manager, and relevant managers are invited to the meeting.
- (2) The internal audit manager regularly submits audit reports to each independent director for review. During the quarterly audit committee meeting, report on the implementation of internal audits and operations of the internal control system (ICS) for the quarter is presented. The manager may also convene a meeting where there is a major non-conformity.
- (3) Silergy convenes regular audit committee meetings to communicate and discuss with the certified public accountants, the review and assessment results of the quarterly financial statements, and compliance of the laws and regulations.
- (III) The state of the Company's implementation of corporate governance, any departure of such implementation from the Corporate Governance Best-Practice Principles for TSEC/TPEx Listed Companies, and the reason for any such departure.

	Companies, and the reason for any such departure.											
				State of implementation	Departure of such implementation from the							
	Item	Yes	No	Summary	Corporate Governance Best-Practice Principles for TSEC/TPEx Listed Companies, and the reason for any such departure							
1.	Does the company establish and disclose the Corporate Governance Best-Practice Principles" based on "Corporate Governance Best-Practice Principles for TWSE/TPEx Listed Companies"?		V	The Company has not established Corporate Governance Best Practice Principles. However, it upholds key principles such as safeguarding the shareholders' rights, enhancing the functions of the board of directors, establishing the functions of an independent director, respecting the rights of stakeholders, and improving information transparency based on essential elements for corporate governance best practices principles of listed companies, and implemented the following corporate governance rules: Rules of Procedure for Board of Directors Meetings, Remuneration Committee Charter, Management Regulations for Handling Major Internal Information and Prevention of Insider Trading, Responsibilities and Rules for independent directors, and Procedures and Implementation Guidelines for Best Practice Principles for Ethical Corporate Management. Key information of Silergy is disclosed according to relevant rules, while financial information is disclosed regularly. The board of directors also refers to the responsibilities and authorities granted by the shareholders to guide corporate management strategies and supervise the management of the corporate governance organization.	No major gaps.							
II. (I)	Equity structure and shareholders' rights of the company Did the company establish an internal procedure for handling shareholder proposals, inquiries, disputes, and litigations? Are such matters handled according to the internal procedure?	V		 (I) Silergy has established a spokesperson system and has appointed a spokesperson and a deputy spokesperson to handle shareholder recommendations, doubts, disputes, and litigations to safeguard the shareholders' rights. 	No major gaps.							

			State of implementation	Departure of such			
Item	Yes	implementation from the Corporate Governance Best-Practice Principles for TSEC/TPEx Listed Companies, and the reason					
				for any such departure			
(II) Did the company maintain a register of major shareholders with controlling power as well as a register of persons exercising ultimate control over those major shareholders?	ajor shareholdersshareholding conditions of its directors, managerial officers, and major shareholders holding more than 10% of the shares.						
(III) Did the company establish and enforce risk control and firewall systems with its affiliates?	V		(III) Silergy has established relevant control measures in its internal control system (ICS) and Regulations for Financial Transactions with Related Parties, Specific Companies, and Groups according to relevant laws.	No major gaps.			
(IV)Did the company stipulate internal rules that prohibit company insiders from trading securities using information not disclosed to the market?	V		(IV)Silergy has stipulated Regulations for Handling Major Internal Information and Prevention of Insider Trading, prohibiting company insiders from trading securities using information not disclosed to the market.	No major gaps.			
III. Composition and responsibilities of the board of directors:(I) Has a policy of diversity been established and implemented for the composition of the board of directors?	v		 In consideration of future business directions, Silergy actively seeks business professionals within the industry as members of its directors, and has created positions for three 	No major gaps.			
			independent directors: Shun-hsiung Ko, Yong-Song Tsai, and Henry King. Shun-hsiung Ko has professional background in financial affairs and accounting, and the household registrations of all three independent directors are in the Republic of China (ROC).				
(II) In addition to salary and remuneration committee and audit committee established according to law, has the company voluntarily established other functional committees?		V	(II) Silergy has established a remuneration committee and audit committee in accordance with the relevant laws, and will form other functional committees according to actual requirements and legal regulations.	No major gaps.			
(III) Did the company stipulate regulations for performance evaluation of the board, and its evaluation method, and conduct performance evaluation on a yearly basis; and submit the results of performance assessments to the board of directors and use them as reference in determining compensation for individual directors, their nomination and additional office term?	V		 (III) Silergy has established "Regulations for Board Performance Evaluation" which was passed on November 14, 2016. Since 2916, self-evaluation questionnaire on performance are given to all directors at the end of every year. In addition to evaluating the overall operations of the board of directors, every director is also required to review their own performance. Evaluations for the entire board of directors include the following five dimensions: Level of participation in corporate 	No major gaps.			

			State of implementation	Departure of such
Item	Yes	No	Summary	implementation from the Corporate Governance Best-Practice Principles for TSEC/TPEx Listed Companies, and the reason for any such departure
			 operations. 2. Improving board of directors' decision-making. 3. Composition and structure of the board of directors. 4. Elections and continuous training of the directors. 5. Internal control. Self-evaluation of director performance shall comprise at least the six following dimensions: Knowledge of corporate objectives and mission. Knowledge of the director's responsibilities. Level of participation in corporate operations. Internal relationships and communications. Director's professionalism and continuous training. Internal control. Evaluations for functional committee include the following five dimensions: Amareness of the duties of the functional committee include the following five dimensions: Awareness of the duties of the functional committee. Improvement of quality of decisions made by the functional committee. Internal control. Avareness of the duties of the functional committee and election of its members. Internal control. After the questionnaires have been returned, the Company's board meeting unit conducts analysis in accordance with the above methods, submits the results to the board of directors, and proposes recommendations for improvements. The results of performance evaluation of individual directors can serve as the basis of reference for the election or nomination of directors, and proposes recommendations for improvements. The results of performance evaluation ensults are disclosed on the Company's website. Board performance scored 100 points (maximum 100 points). 	
			(1

					State of impleme	entation		Departure			
		Item	Yes						implementation from the Corporate Governance Best-Practice Principles for TSEC/TPEx Listed Companies, and the reason for any such departure		
· ·	(IV)Did the company regularly implement assessments on the independence of the certified public accountants?			enden	 Self-evaluation members score 4.00 points). (IV) The financial de implements a se independence of once every year. 2019 were report committee and be March 18, 2020 approved. Silerg evaluated CPA T Cheng-Chun Ch and both conform independence (N Silergy and are of CPA of Silergy. 	No major gaps.					
110	ю 1. <i>Ц</i> (-		Silergy Cor	p.		_			
l r	Item					nt, and Performance Eva Evaluation standard		on Form Score	Notes		
		pendence indicator:	ific in	dicato	of and a second s	Evaluation standard	1	Score	Inotes		
	1. 1100	Whether the CPA has di financial interest in the		r mate	erial indirect	If No, 5 points; if Yes, point	0	5			
	2	Whether the CPA has in client	appro	priate	interest in the	If No, 5 points; if Yes, point	0	5			
	3	Whether the CPA has as director, managerial off client, and has left the p	icer or	key p	personnel of the	If No, 5 points; if Yes, point	0	5			
	4	Whether the CPA's nam (declaration)				If No, 5 points; if Yes, point	0	5			
	5	Whether the CPA and a hold shares in the client		nbers	of the audit team	If No, 5 points; if Yes, point	0	5			
	6	Whether there is loan of client		ey betv	ween the CPA and	If No, 5 points; if Yes, point	0	5			
	7	Whether there is co-invo between the CPA and cl		nt or s	haring of interest	If No, 5 points; if Yes, point	0	5			
	8	Whether the CPA assum and receives a fixed sala		egula	job with the client,	If No, 5 points; if Yes, point	0	5			
	9	Whether the CPA receiv commission									
	10 Whether the CPA's audit tenure has not been rotated for more than 7 years point					0	5				
			ototal	(Indep	pendence indicator)			50			
IV.	compa numbe goverr approp appoin goverr charge	he TWSE/TPEx listed iny have an adequate er of corporate nance personnel with priate qualifications, and at a chief corporate nance officer to be in e of corporate governance (include but not limited		V	of corporate governa appropriate qualifica the Company's corpor- matters. However, it such as safeguarding rights, enhancing the of directors, establish	tions to be in charge of orate governance upholds key principles	No	major gap	JS.		

				State of implementation	Departure of such
	Item				implementation from the Corporate Governance Best-Practice Principles for
		Yes	No	Summary	TSEC/TPEx Listed Companies, and the reason for any such departure
	to furnishing information			of stakeholders, and improving information	tor any such departure
	required for business execution by directors and supervisors, assisting directors and supervisors with legal compliance, handling matters relating to board meetings and shareholders meetings according to laws, producing minutes of board meetings and shareholders meetings, etc.)?			transparency based on essential elements for corporate governance best practices principles of listed companies, and implemented the following corporate governance rules: Rules of Procedure for Board of Directors Meetings, Remuneration Committee Charter, Management Regulations for Handling Major Internal Information and Prevention of Insider Trading, Responsibilities and Rules for independent directors, and Procedures and Implementation Guidelines for Best Practice Principles for Ethical Corporate Management. Key information of Silergy is disclosed according to relevant rules, while financial information is disclosed regularly. The board of directors also refers to the responsibilities and authorities granted by the shareholders to guide corporate management strategies and supervise the	
				management strategies and supervise the management of the corporate governance organization. The personnel or unit will also be in charge of relevant matters as required in the future.	
V.	Has the company established a communication channel with stakeholders (including but not limited to shareholders, employees, customers, and suppliers)? Has a stakeholders' area been established in the company's website? Are major corporate social responsibility (CSR) topics that the stakeholders are concerned with addressed appropriately by the company?	V		exclusively to handle matters related to stakeholders, including financial institutions and other creditors, employees, customers, suppliers, and related parties of corporate interest, and to maintain open communication channels. Silergy has also appointed a spokesperson and a deputy spokesperson as a contact window for communicating with external parties and provide appropriate responses to relevant matters.	No major gaps.
	Has the company delegated a professional shareholder services agent to handle matters of shareholders' meeting?	V		Silergy has delegated the responsibility of handling matters related to shareholders' meetings to the shareholders affairs department of Yuanta Securities.	No major gaps.
(I)	Information disclosure Did the company establish a website to disclose information on financial operations and corporate governance? Did the company adopt other means of information	V V		 Silergy has complied with relevant laws to disclose finance related matters and material information on the Market Observation Post System (MOPS). Silergy has also established a special area for shareholders' interaction on its official Chinese and English website (http://www.silergy.com) to promptly disclose corporate information. Silergy has appointed personnel in charge of collecting corporate 	No major gaps.

			State of implementation	Departure of such
Item	Yes	No	Summary	implementation from the Corporate Governance Best-Practice Principles for TSEC/TPEx Listed Companies, and the reason
 disclosure (such as establishing an English language website, delegating a professional to collect and disclose company information, implement a spokesperson system, and disclosing the process of investor conferences on the company website)? (III) Did the Company publish and report its annual financial report within two months after the end of the accounting year, and publish and report its financial reports for the first, second and third quarters as well as its operating status for each month before the specified deadline? 		V	 information and disclosure of material events (email: IR@silergy.com). It has also appointed a spokesperson and deputy spokesperson system according to law; while holding investors' conference, information related to the conference is uploaded to the corporate website and the Market Observation Post System (MOPS); the relevant material information is readily available on MOPS. (III) Though the Company has not published and reported its annual financial report within two months after the end of the accounting year, it has published and reported its financial reports for the first, second and third quarters as well as its operating status for each month before the specified deadline. 	for any such departure No major gaps. No major gaps.
VIII.Has the company provided important information to enable better understanding of the state of corporate governance (including but not limited to employees' rights, employee care, investor relations, supplier relations, stakeholders' rights, progress of training of directors and supervisors, risk management policy and state of implementing risk impact standards, state of implementing customer policies, and the company's purchase of liability insurance for its directors and supervisors)?	V		 (I) Employees' rights: To safeguard the employees' rights, Silergy has established an employees' manual and corporate welfare policy, clearly stating the employees' rights, obligations, and welfare. (II) Employee care: Silergy provides social insurance according to relevant laws of the local government to safeguard employees' interests. Silergy also holds meal gatherings, tours, and other activities every now and then to improve employees' physical and mental well-being. (III) Investor relations, supplier relations, and stakeholder relations: Silergy maintains an open communication channel with its investors, suppliers, and stakeholders to safeguard their legal rights and interests. (IV) Supplier relations: Silergy has maintained a positive relationship with its suppliers. (V) Stakeholder relations: Stakeholders can communicate and make recommendations to Silergy to safeguard their legal rights. (VI) Director's training: Directors of Silergy participate in various professional training courses (Note 2). (VII) Director recusal on conflict of interest, Silergy has stipulated clear rules and 	

				State of i	mplementation		parture of such
Item	Yes	No		implementation from the Corporate Governance Best-Practice Principles for TSEC/TPEx Listed Companies, and the reason for any such departure			
			Meeting (VIII)Risk ma assessme establish (ICS) an accordin impleme and asse systems prevent a (IX) State of policies: departm and prov (X) Liability Silergy I insuranc of paym premiun reported	ated the rules in the Board Rules. anagement policy and risk ent standards, and entation thereof: Silergy has the internal control systems d internal management rules g to relevant laws, and ented various risk management ssment according to relevant and rules to reduce and any possible risks. implementation of customer There is a dedicated ent to address customer queries ride channel for complaint. r insurance for the directors: has purchased liability e for every director. The status ent for liability insurance n for the directors has been at the board meeting held on er 12, 2019.			
Note 2: Director trai	ning in Silergy d	luring	2019:				
Name	Training date		Org	anizer	Course title		Training hours
Wei Chen	2019.08.12			porate	Corporate M & A and Insider T . Trade Secrets and Intellectual		3
wer enen	2017.00.12	Gove	rnance	e Association	Property Protection		3
Budong You	2019.08.12			porate Association	Corporate M & A and Insider Trading Trade Secrets and Intellectual Property Protection		3
Jiun-huei Shih	2018.06.11			porate Association	Analysis of the practices and c studies of corporate mergers		3
					Strategies of Trade Secret Prot		3
	2019.05.02			porate Association	Advocacy of Effective Perform of Board Functions	nance	3
Lai-Juh Chen	2019.08.28	Assoc	ciation	Depration of the China	Opportunities and Strategies w Integration of Taiwan Enterpri under US-China Trade War		3
	2019.11.06		an Sto	ck Exchange	Reconstructing Information Se with Digital Forensics	curity	3
	2019.08.02		· · · · · · · · · · · · · · · · · · ·		Strategy and Execution		3
	2019.08.12	T_:		manat-	Corporate M & A and Insider	Frading	3
Shun-hsiung Ko	laiwan Cornorate			Impact of Global Trends on Taiwanese Enterprises and Rel Analyses	ated	3	
Yong-Song Tsai	2019.08.12	Taiwan Corporate Governance AssociationCorporate M & A and Insider Trading Trade Secrets and Intellectual		*			
				2014000	Property Protection	D 1'	
Henry King	2019.08.12			porate	Corporate M & A and Insider Trade Secrets and Intellectual	Irading	3
rielly Killg	2017.00.12	Gove	Bovernance Association		Property Protection	3	

			State of implementation	Departure of such implementation from the
Item	Yes	No	Summary	Corporate Governance Best-Practice Principles for TSEC/TPEx Listed Companies, and the reason for any such departure
the Corporate Governance Cent	er of t be tak	he Tai en for	he corporate governance assessment made in t wan Stock Exchange Corporation (TWSE), a improvements that have yet to be carried out.	nd provide priority

(IV) Composition, duties, and operations of the remuneration committee:

To enhance corporate governance and to establish a comprehensive remuneration system for the directors and managerial officers, Silergy has established a remuneration committee on March 29, 2013, and appointed three independent directors to serve as the members of the first committee, with the duration of a service term similar to that of a director on the board of directors.

1. Information on members of the current remuneration committee

													Ν	larc	h 31, 2020		
		years of prof	essional experi	vidual have more than five essional experience and the ring qualifications?				Compliant to the requirements of independence (Note)									
Identity	Condition	Currently serving as an instructor or higher post in a private or public college or university in the field of business, law, finance, accounting, or the business sector of a company	or other	Has professional experience necessary for business administratio n, legal affairs, finance, accounting, or business sector of the company.	1	2	3	4	5	6	7	8	9	10	Number of salary and remuneration committee memberships concurrently held in other public companies End of this section		
Independent Director	Yong- Song Tsai	-	-	V	V	V	V	V	V	V	V	V	V	V	1		
Independent Director	Shun- hsiung Ko	-	V	V	V	V	V	V	V	V	V	V	V	V	3		
Independent Director	Henry King	-	-	V	V	V	V	V	V	V	V	V	V	V	2		

Note: For any committee member who fulfills the relevant condition(s) 2 years before being elected or during the term of office, please put a "V" sign in the box of the corresponding condition(s).✓

(1) Not an employee of the Company or any of its affiliates.

- (2) Not a director or supervisor of the Company or any of its affiliates. (do not apply to independent directors appointed in accordance with the Act or the laws and regulations of the local country by, and concurrently serving as such at, the Company and its parent or subsidiary or a subsidiary of the same parent).
- (3) Not a natural person shareholder who holds more than 1% of issued shares or is ranked top ten in terms of the total quantity of shares held, including the shares held in the name of the person's spouse, minor children, or in the name of others.
- (4) Not a spouse, relative within the second degree of kinship, or lineal relative within the third degree of kinship, of a managerial officer under subparagraph (1) or any of the persons in subparagraphs (2) and (3).
- (5) Not a director, supervisor, or employee of a corporate shareholder that directly holds 5% or more of the total number of issued shares of the Company, or that ranks among the top five in shareholdings, or that designates its representative to serve as a director or supervisor of the Company under Article 27, paragraph 1 or 2 of the Company Act. (do not apply to independent directors appointed in accordance with the Act or the laws and

regulations of the local country by, and concurrently serving as such at, the Company and its parent or subsidiary or a subsidiary of the same parent).

- (6) If a majority of the Company's director seats or voting shares and those of any other company are not controlled by the same person: a director, supervisor, or employee of that other company. (do not apply to independent directors appointed in accordance with the Act or the laws and regulations of the local country by, and concurrently serving as such at, the Company and its parent or subsidiary or a subsidiary of the same parent).
- (7) The Company's chairperson, general manager, or person holding an equivalent position of the company, and a person in any of those positions at another company or institution are not the same person and are not spouses: a director (or governor), supervisor, or employee of that other company or institution. (do not apply to independent directors appointed in accordance with the Act or the laws and regulations of the local country by, and concurrently serving as such at, the Company and its parent or subsidiary or a subsidiary of the same parent).
- (8) Not a director, supervisor, officer, or shareholder holding 5% or more of the shares, of a specified company or institution that has a financial or business relationship with the Company (do not apply to specified company or institution holds 20% or more and no more than 50% of the total number of issued shares of the Company, and to independent directors appointed in accordance with the Act or the laws and regulations of the local country by, and concurrently serving as such at, the Company and its parent or subsidiary or a subsidiary of the same parent).
- (9) Not a professional individual who, or an owner, partner, director, supervisor, or officer of a sole proprietorship, partnership, company, or institution that, provides auditing services to the company or any affiliate of the company, or that provides commercial, legal, financial, accounting or related services to the company or any affiliate of the company for which the provider in the past 2 years has received cumulative compensation exceeding NT\$500,000, or a spouse thereof. However, this restriction does not apply to a member of the remuneration committee, public tender offer review committee, or special committee for merger/consolidation and acquisition, who exercises powers pursuant to the Securities and Exchange Act or to the Business Mergers and Acquisitions Act or related laws or regulations.
- (10) Where none of the circumstances in the subparagraphs of Article 30 of the Company Act applies.
- 2. State of operations of the remuneration committee
 - (1) Silergy has a remuneration committee composed of three members.
 - (2) Term of current committee members: From June 13, 2019 to June 12, 2022, the remuneration committee has convened two meetings in 2019. The following outlines the qualifications of the committee members and their attendance:

Title	Name	Actual attendance	Proxy presence	Actual attendance rate (%)	Notes
Convener	Yong-Song Tsai	2	0	100	Reappointed on June 13, 2019
Committee member	Shun-hsiung Ko	2	0	100	Reappointed on June 13, 2019
Committee member	Hung-chi Lee	1	0	100	Discharged on June 13, 2019
Committee member	Henry King	1	0	100	Appointed on June 13, 2019

Other items that shall be recorded:

- 1. The duty of the Company's remuneration committee is to professionally and objectively evaluate the remuneration policy and system for the Company's directors and managerial officers, and make recommendations to the board of directors, to be used as reference for their decision making. The scope of duties include regular review of the Company's Remuneration Committee Charter and propose amendment recommendations, establish and conduct review on performance evaluation standards of the Company's directors, supervisors and managerial officers, set annual and long-term performance targets, establish remuneration policies, system, standard and structure, regularly evaluate the performance target achievement of the Company's directors, supervisors and managerial, and set the individual's remuneration content and quantity based on the results from the performance evaluation standards.
- 2. The Company has conducted the 7th meeting of the 2nd remuneration committee, and 1st meeting of the 3rd remuneration committee on March 19, 2019 and December 20, 2019, respectively, to discuss employee and director remuneration, managerial officers' performance evaluation and remuneration, managerial officers annual remuneration and employee equity incentive plan, etc., which were approved by the attending committee members and submitted to the board of directors for discussion.
- 3. If the board of directors chooses not to adopt or revise the recommendations proposed by the remuneration committee, the date of the board meeting, session, contents discussed, results of board resolutions, and how the Company handle the opinions of the remuneration committee shall be described in detail: none.
- 4. Where resolutions of the remuneration committee include dissenting or qualified opinion which is on record or stated in a written statement, the date of remuneration committee meeting, session, contents discussed, opinions from every member, and how the members' opinions are handled, shall be described in detail: none.

(V) Fulfillment of Corporate Social Responsibility (CSR), and Deviations from the Corporate Social Responsibility Best Practice Principles for TWSE/TPEx Listed Companies and reasons thereof

					Implementation status	Deviations from the Corporate Social	
	Assessed item	Yes No		Description		Responsibility Best Practice Principles for TWSE/TPEx Listed Companies and reasons thereof	
	Has the Company conducted risk assessments of environmental, social and corporate governance issues related to the company's operations in accordance with the materiality principle, and established relevant risk management policies or strategies?		V	Ι.	Silergy has not yet conducted risk assessments of environmental, social and corporate governance issues related to the company's operations in accordance with the materiality principle, or established relevant risk management policies or strategies. However, to fulfill its CSR, Silergy undertakes CSR activities focusing on issues such as environmental protection, social contributions, social services, social charity, consumer protection, human rights, and safety and health.	No material deviations.	
	Has the Company established exclusively (or concurrently) dedicated units to implement CSR, and has the board of directors appointed executive- level positions with responsibility for CSR, and to report the status of the implementation to the board of directors?		V	II.	Silergy has not yet established any exclusively (or concurrently) responsible unit for handling CSR activities. However, employees of Silergy often focus on upholding CSR principles during regular business operations within the scope of their work.	No material deviations.	
(I)	Environmental Issues Has the Company established a suitable environment management system (EMS) in reference to the nature of its industry?	v		(I)	Since its founding, Silergy has appointed exclusively responsible personnel in charge of various environmental protection measures in accordance with relevant environment protection regulations.	No material deviations.	
	Is the Company committed to improving usage efficiency of various resources and utilizing renewable resources with reduced environmental impact?	V		(II)	Silergy continues to improve utilization of various resources as well as recycling and re-use of various raw materials.	No material deviations.	
(III)	Has the Company assessed the potential risks and opportunities arising from climate change at present and in the future and taken related countermeasures?		V	(III)	Silergy has not yet evaluated the potential risks and opportunities arising from climate change at present and in the future. However, Silergy continues to uphold CSR on environmental protection by adhering to no-toxicity, reducing the use of natural resources, being environment-friendly, and improving energy efficiency.	No material deviations.	
	Has the Company calculated the greenhouse gas emissions, water consumption, and total weight of waste over the past two years and establish policies on energy		V	(IV)	Silergy has not yet calculated the greenhouse gas emissions, water consumption, and total weight of waste over the past two years. However, Silergy continues to	No material deviations.	

				Implementation status	Deviations from the Corporate Social
Assessed item	Yes	No		Description	Responsibility Best Practice Principles for TWSE/TPEx Listed Companies and reasons thereof
conservation, reductions in carbon and greenhouse gas emission and water consumption, as well as waste management?				support energy-saving and carbon- reducing policies, promote turning off of lights when leaving a room, and control air conditioning temperatures. Silergy also enhances energy saving and carbon-reducing management measures during production processes to meet relevant environmental protection regulations.	
 IV. Social Issues (I) Has the Company established appropriate management policies and procedures according to relevant regulations and the International Bill of Human Rights? 	V		(I)	Silergy has stipulated HR management rules, employee rules of work, and various management systems in accordance with relevant labor laws, to safeguard the employee's legal rights.	No material deviations.
 (II) Has the Company established and offered proper employee benefits (including compensation, leave, and other benefits) and reflected the business performance results in employee compensation appropriately? 	V		(II)	employee's legal rights. Silergy has stipulated "Performance Evaluation Management Policy", "Employee Reward and Penalty Management Policy", "Employee Training Management Policy", "Attendance and Leave Management Policy", "Employee Compensation Management Policy", "Employee Benefits and Service Management Policy", and "Employee Handbook" and other relevant regulations, and appropriately reflected the business performance results in employee compensation.	No material deviations.
(III) Does the Company provide a healthy and safe work environment and organize health and safety training for its employees on a regular basis?	V		(III)	Silergy provides employees with a comfortable, safe, and healthy work environment and arranges regular health checkups to care for their safety and health.	No material deviations.
(IV) Does the Company provide effective career development and training plans for its employees?	V		(IV)	Silergy provides an excellent career- building environment for its employees and established an effective career and competence development and training program.	No material deviations.
 (V) Does the Company comply with relevant laws, regulations and international guidelines for the customer health and safety, customer privacy, and marketing and labeling of its products and services and establish related consumer protection policies and grievance procedures? (VI) Has the company formulated a 	V	V	(V) (VI)	regulations and international guidelines for the customer health and safety, customer privacy, and marketing and labeling of its products and services and has established a dedicated department to process customer inquiries and complaints. Silergy has not yet formulated the	No material deviations. No material deviations.
vendor management policy requesting suppliers to comply with laws and regulations related				vendor management policy. However, Silergy requests suppliers to comply with laws and regulations	

				Implementation status	Deviations from the Corporate Social Responsibility Best Practice				
	Assessed item	Yes	No	Description	Principles for TWSE/TPEx Listed Companies and reasons thereof				
	to environmental protection, occupational safety and health, or labor rights, and supervised their compliance?			related to environmental protection, occupational safety and health, or labor rights, in order to meet the Company's requirement of its suppliers.					
V.	Does the company prepare and publish non-financial reports such as the CSR report in accordance with internationally recognized reporting principles or guidelines? Are such reports verified or assured by a third party accreditation institution?		V	Silergy has not yet prepared any non- financial report such as the CSR report. Such a report will be considered and prepared according to needs and regulations.	No material deviations.				
VI. VII.									

(VI) Compliance with ethical corporate management, and Deviations from the Ethical Corporate Management Best Practice Principles for TWSE/TPEx Listed Companies and reasons thereof

				Sta	te of implementation	Deviations from the Ethical
	Assessed items		No		Summary	Corporate Management Best Practice Principles for TWSE/TPEx Listed Companies and reasons thereof
I.	Formulation of policies and plans for ethical corporate management					
(I)	Has the Company established the ethical corporate management policies approved by the Board of Director and specified rules and activities related to ethical corporate management in its bylaws and external documents? Do the Company's directors and management actively fulfill their commitment to corporate policies?	V		(I)	Silergy has developed "Procedures and Guidelines for the Implementation of Ethical Management Best Practice Principles", specifying that when engaging in commercial activities, directors, managers, employees, or persons having substantial control of Silergy shall not directly or indirectly offer, promise to offer, request or accept any improper benefits, nor commit unethical acts including breach of ethics, illegal acts, or breach of fiduciary duty to acquire or receive benefits.	No material deviations.
(II)	Has the Company established a risk assessment mechanism against unethical conduct? Does the Company on a regular basis	V		(II)	Silergy has put in place "Procedures and Guidelines for the Implementation of Ethical Management Best Practice	No material deviations.

			State of implementation	Deviations from the Ethical
Assessed items	Yes	No	Summary	Corporate Management Best Practice Principles for TWSE/TPEx Listed Companies and reasons thereof
 analyze and assess business activities within its business scope which are at a higher risk of being involved in unethical conduct? Has the Company put in place preventive measures for the items prescribed in Article 7, Paragraph 2 of the Ethical Corporate Management Best Practice Principles for TWSE/TPEx-Listed Companies? (III) Has the Company specified in its prevention programs and implemented the operating procedures, guidelines, punishments for violations, and a grievance system and reviewed the prevention programs on a regular basis? 			 Principles" to increase prevent measures against the offering and receiving of bribes, making illegal political contributions, making inappropriate charitable donations, receiving inappropriate gifts and services, and other illegal activities in business activities with a higher potential risk for unethical behavior. (III) Silergy has formulated "Procedures and Guidelines for the Implementation of Ethical Management Best Practice Principles" outlining corporate operations and procedures, guide relevant activities, and establish a whistle-blowing and deterrence system. Silergy also communicates in a non-periodic manner, the importance of ethical behaviors to its internal emplovees. 	No material deviations.
 II. Implementing ethical corporate management (I) Has the Company evaluated ethical records of its counterparty? Do the contracts signed by the Company and its trading counterparty clearly provide terms on ethical conduct? (II) Has the Company established an exclusively (or concurrently) dedicated unit to promote ethical corporate management and to answer to the board of directors? Does the such unit regularly (at least once a year) report to the monitoring and implementation of its ethical corporate management policies and prevention measures of 		V	 Silergy personnel avoid commercial dealings with unethical suppliers, customers, or other trading parties. Once unethical conduct is identified, Silergy will immediately suspend all dealings and blacklist the identified supplier, customer, or other trading parties to uphold ethical management practices of Silergy. Silergy has not yet established an exclusively (or concurrently) dedicated unit to promote ethical corporate management principles, and will establish a unit as required in the future and report its activities on a regular basis (at least once a year) to the Board of Directors accordingly. 	No material deviations.
unethical behaviors? (III) Has the Company established policies preventing conflict of	V		(III) During the course of business activities, if Silergy personnel	No material deviations.

			State of implementation	Deviations from the Ethical
Assessed items	Yes	No	Summary	Corporate Management Best Practice Principles for TWSE/TPEx Listed Companies and reasons thereof
 interest, provided proper channels of appeal, and e these policies accordingly (IV) Has the Company establi effective accounting syste and internal control syste enforcing ethical corpora management? Has its in audit department, based of results of risk assessment unethical conducts, devis relevant audit plans and a the compliance with the prevention programs 	y? shed V ems ms for te nternal on the t on ed		 discover conflict of interest, the conflict has to be reported to a direct supervisor, who shall provide appropriate guidance. (IV) The management of Silergy has established an effective accounting system and internal control system (ICS). The internal audit unit audits the state of compliance according to an annual audit plan. 	No material deviations.
accordingly or commissie CPA to conduct the audit (V) Does the Company regul organize internal and exte trainings for ethical corpo management?	? arly ernal orate	V	(V) Silergy promotes the principles of ethical corporate management in a non-periodic manner during various meetings. In the future, Silergy will assess the actual need and determine whether to organize regular trainings on ethical corporate management.	No material deviations.
 III. Status of enforcing whist blowing systems in the Company (I) Has the Company establic concrete whistle-blowing reward systems and access whistle-blowing channels assigned a suitable and dedicated individual for t exposed by the whistle-b 	shed V and ssible s and he case lowers?		 Silergy has established "Procedures and Guidelines for the Implementation of Ethical Management Best Practice Principles", "Ethical Behavior Standards", "Performance Evaluation Management Policy", "Employee Reward and Penalty Management Policy", and other relevant management regulations, set up employee grievance procedures and channels, and will appoint suitable and dedicated personnel for the matter reported. 	No material deviations.
(II) Has the Company stipula standard operating proceed (SOP) and relevant confidentiality protection mechanisms for investiga the case exposed by the v blowers?	dures h ating vhistle-		 (II) To encourage employees to report violations, Silergy has made employees aware that the Company will protect the identity of the whistle-blowers and maintain confidentiality in accordance with relevant regulations. 	No material deviations.
(III) Has the Company adopte	d V		(III) Silergy will ensure the	No material deviations.

				State of implementation	Deviations from the Ethical			
	Assessed items	Yes	No	Summary	Corporate Management Best Practice Principles for TWSE/TPEx Listed Companies and reasons thereof			
	protection measures against inappropriate disciplinary action on the whistle-blowers?			confidentiality of the whistle- blowers, and the Company has a duty to protect them from inappropriate disciplinary actions on whistle-blowering.				
IV.	Enhance information disclosure Has the Company disclosed the content of its best practices on ethical corporate management and the effectiveness of its activities on its official website or Market Observation Post System (MOPS)?	V		Silergy has formulated the "Procedures and Guidelines for the Implementation of Ethical Management Best Practice Principles" and disclosed the content as well as the outcome of implementing such principles on its official website and on Market Observation Post System (MOPS).	No material deviations.			
V. VI.	Where the Company has formulated its own best practices on ethical corporate management according to the "Ethical Corporate Management Best Practice Principles for TWSE/TPEx-Listed Companies", please describe any deviations between the prescribed best practices and actual action taken by the Company: Silergy has established the "Procedures and Guidelines for the Implementation of Ethical Management Best Practice Principles", upheld the principles of social responsibility in accordance with the principles of sustainable business management, and established good management system and risk control system. When engaging in business activities, Silergy personnel are required to follow the principles of fairness, integrity, trust, and transparency, to uphold ethical corporate management principles, and to actively prevent unethical conduct.							

- (VII) Means for reviewing corporate governance best practice principles and relevant regulations: Silergy has yet to formulate corporate governance best practice principles or relevant regulations. Silergy has, however, formulated "Regulations for Shareholders' Meetings", "Regulations for Election of Directors and Independent Directors", and "Audit Committee Charter", and operate and execute regulations relating corporate governance in line with the spirit of corporate governance. Silergy will revise relevant management regulations, enforce information transparency, and enhance the functions of the board of directors to promote corporate governance.
- (VIII) Other important information to better understand the state of implementation of corporate governance: None.

(IX) Implementation of internal control system

1. Statement of Internal Control System

Silergy Corp.

Statement of Internal Control System

Date: March 18, 2020

Silergy makes the following statement based on the self-evaluation of its internal control system in 2019:

- I. Silergy fully understands that the establishment, implementation, and maintenance of internal control system (ICS) are the responsibilities of Silergy's board of directors and managerial officers, and have established the said system accordingly. The objectives of ICS include achieving various objectives in business benefits and efficiency (including profitability, performance, and protection of assets and safety), ensuring reliability, timeliness, transparency, and regulatory compliance of reporting, and providing reasonable assurance.
- II. All ICS are bound by natural limitations and regardless of the robustness of designs, effective ICS can only provide reasonable assurance for the three objectives listed above. Efficacy of the ICS will also change with the changing environment or context. However, Silergy's ICS has self-monitoring systems, allowing Silergy to promptly initiate corrective actions for any defects detected.
- III. Silergy will refer to the "Regulations Governing Establishment of Internal Control Systems by Public Companies" (hereinafter referred to as "ICS Regulations") to identify assessment items for determining the effectiveness of ICS as well as the performance of design and implementation of the system. The ICS is divided into five key components according to the process of management control to generate ICS assessment items used by the ICS Regulations, namely:
 - 1. control environment,
 - 2. risk assessment,
 - 3. control activities,
 - 4. information and communication, and
 - 5. monitoring activities.

Each key component also includes a number of sub-items. For the aforementioned items, please refer to the provisions in the ICS Regulations.

- IV. Silergy has adopted the aforementioned ICS assessment items to evaluate the effectiveness of ICS design and implementation.
- V. Based on the above assessment results, it is determined that the Company's internal control system (include monitoring and management of subsidiaries) as at December 31, 2019, is effectively designed and implemented, and can reasonably ensures that: it understand the degree of achievement of operational effectiveness and efficiency objectives; the reporting is reliable, timely, transparent, and complies with applicable rules; and the applicable laws, regulations, and bylaws have been complied with.
- VI. For public announcements and declarations required of a listed company, Silergy has referred to Article 28 of the ICS Regulations and commissioned a certified public accountant to review on the internal control system related to the reliability of the external financial reports for the aforementioned periods and protection of assets security (ensuring that the asset is not acquired, used, or disposed of without authorization). As described in the previous paragraphs, the design and implementation of the ICS are considered effective, and there is no major defect related to the records, disposition, compilation, and report reliability of financial information, nor any major defect for the protection of asset security concerning unauthorized acquisition, use, or disposition of the asset.
- VII. This Statement shall be a major content of Silergy's annual report and prospectus, and shall be publicly disclosed. Where any of the disclosed content contains any illegal acts such as misrepresentation or nondisclosures, Silergy shall be subject to legal responsibilities provided in Articles 20, 32, 171, and 174 of the Securities and Exchange Act.
- VIII. We hereby declare that this Statement has been approved by the board of directors on March 18, 2020. Amongst the seven directors present at the meeting, none had dissenting views, and all have all agreed with the content of this Statement.

Silergy Corp.

Chairman: Wei Chen

General manager: Budong You

2. CPA's audit report:

Internal Control System Audit Report

Attached is the ICS statement issued by Silergy Corp. on March 18, 2020, which upon evaluation is relevant to its internal control over financial reporting and safeguarding of assets. The statement on the ICS designed and implemented from January 1 to December 31, 2019 is effective in all material respects as reviewed by our certified public accountants (CPAs). It is the responsibility of the Company's management to maintain an effective ICS and evaluate its effectiveness. Our responsibility is to express an opinion on the effectiveness of the Company's ICS and the Company's statement on the ICS, based on the audit results.

We plan and perform the audit in accordance with "Regulations Governing Establishment of Internal Control Systems by Public Companies" and Generally Accepted Auditing Standards (GAAS), to obtain reasonable assurance on whether effective internal control was maintained in all material aspects. Our audit procedures include obtaining an understanding of the Company's ICS, evaluating the process by which the management assesses the effectiveness of its ICS, testing and evaluating the effectiveness of the design and operation of the ICS, and performing other audit procedures as our CPAs considered necessary. We believe that the results of our procedures provide a reasonable basis for our conclusion.

Any internal control system is subject to inherent limitations. Hence, the aforementioned Silergy Corp.'s ICS may not prevent or detect error or fraud that has occurred. In addition, given future changes in the environment, compliance to the ICS may be compromised. Therefore, the ICS deemed effective in the stated period may not maintain its effectiveness in the future.

Based on the assessment items for the effective ICS in accordance with "Regulations Governing Establishment of Internal Control Systems by Public Companies", we give the opinion that Silergy Corp. maintained, in all material aspects, effective ICS over financial reporting and safeguarding of assets in terms of design and implementation from January 1 to December 31, 2019. We evaluate that the ICS statement, which is issued by Silergy Corp. on March 18, 2020 and declares that the design and implementation of its ICS over financial reporting and safeguarding of assets is effective in all material respects, is a presented fairly.

Deloitte Taiwan CPA Tzu-Jung Kuo

CPA Cheng-Chun Chiu

March 18, 2020

- (X) The disciplines towards the internal personal of the Company in compliance with rules and the internal personal in violation of internal rules, the related major deficiency and the improvement of the most recent fiscal year up to the publication date of this report: None.
- (XI) Major resolutions of shareholders meeting and meeting of the board of directors of the most recent fiscal year up to the publication date of this report:
 - 1. Major resolutions of 2019 annual general meeting and state of implementation
 - * Election of the third Board of Directors

Resolution and state of implementation: Elected directors are Wei Chen, Budong You, Jiun-huei Shih, and Lai-Juh Chen; elected independent directors are Shun-hsiung Ko, Yong-Song Tsai, and Henry King. Appointment begins on June 13, 2019 and ends on June 12, 2022.

* 2018 Business Report and Consolidated Financial Statements

Resolution and state of implementation: Approved.

* Proposal for 2018 Earnings Distribution

Resolution and state of implementation: Approved to issue cash dividends of NT\$ 586,667,692 for common shares on August 9, 2019.

* Revision of the Articles of Association

Resolution and state of implementation: Approved, and the revision will be effected on June 13, 2019.

* Revision of the "Handling Procedures for Acquisition or Disposal of Assets", "Procedures for Loaning of Funds", and "Procedures for Endorsements and Guarantees"

Resolution and state of implementation: Approved, and the revision will be effected and implemented on June 13, 2019.

* Issuance of New Restricted Employee Shares

Resolution and state of implementation: Approved and effective on June 27, 2019, in accordance with the Financial Supervisory Commission Official Letter Jin-Guan-Zheng-Fa-Zi No. 10803209131. The shares may be distributed in one installment or in several within a period of one year starting from the date of receipt of the notice informing formal activation of the declaration.

* Lifting non-competition restrictions on board members and their representatives

Resolution and state of implementation: Approved and lifted are non-competition restrictions on Wei Chen, Budong You, Lai-Juh Chen, Shun-hsiung Ko, Yong-Song Tsai, and Henry King

2. Major board meeting resolutions

Meeting Date	Major resolution
March 18, 2020	 2019 Statement of Internal Control System (Note) 2019 Review on the independence and performance evaluation of the certified public accountants Appointment of certified public accountants to audit 2020 internal control system (Note)
	(4) Investment in Shanghai Pengxi Semiconductor Technology by Silergy Semiconductor Technology (Hangzhou) Co., Ltd (Note)

Meeting Date	Major resolution
	(5) Issuance of new shares in cooperation with execution of employee
	stock option certificates
	(6) 2019 employees' compensation and directors' remuneration
	(7) 2019 Consolidated Financial Statements (Note)
	(8) 2019 Business Report
	(9) 2019 Earnings Distribution Proposal
	(10) Revision of the Articles of Incorporation
	(11) Issuance of employee stock option certificates (Note)
	(12) Issuance of new restricted employee shares (Note)
	(13) Setting the agenda for 2020 annual shareholders' meeting
	(14) 2019 managerial officers' performance evaluation and bonus, and
	2020 remuneration adjustment
	(15) List of employees granted forth issuance of new restricted
	employee shares for 2019
	(16) List of employees granted forth issuance of employee stock option
	certificates for 2019
	(17) Revision of the Company's Audit Committee Organization
	Regulations, Remuneration Committee Organization Regulations,
	Board of Directors Meeting Regulations, and Board of Directors
	Performance Evaluation Regulations (Note)
	(18) Authorizing the Chairperson of the Board to sing the related
	documents of Cayman Islands' annual return
	(1) 2020 operating budget
	(2) Motion for investing in Greenpine Device Ltd. (Note)
	(3) Motion for provision of guarantee for subsidiary Silergy
	Technology (Taiwan) Inc. (Note)
	(4) 2019 audit fees for certified public accountants (Note)
	(5) Appointment of representatives to the submission of economic
	substance report in accordance with Cayman Islands' economic
December 20,	substance laws and regulations.
2019	(6) Establishment of Hong-Kong branch (not registered in Hong
	Kong) (Note)
	(7) Designation of retention location for company records, accounting
	books, register of directors, and records of collateralized shares
	(8) List of employees granted third issuance of new restricted
	employee shares for 2019 (9) List of employees granted third issuance of employee stock option
	(9) List of employees granted third issuance of employee stock option certificates for 2019
	(1) Issuance of new shares in cooperation with execution of employee
	stock option certificates
	(2) Established the Company's 2020 audit plan (Note)
	(2) Established the company's 2020 addit plan (Note)(3) Motion for investing in ALPHATECTURE VENTURE
	FUNDLIMITED PARTNERSHIP (Note)
November 12,	(4) Return and cancellation of newly issued restricted shares for
2019	employee who did not meet vesting conditions, and corresponding
	capital reduction
	(5) List of employees granted second issuance of new restricted
	employee shares for 2019
	(6) List of employees granted second issuance of employee stock
	option certificates for 2019

Meeting Date	Major resolution
	(1) Capital increase of subsidiary Shanghai Pengxi Semiconductor
	Technology (Note)
	(2) Issuance of new shares in cooperation with execution of employee
	stock option certificates
August 12, 2010	(3) Revision of Regulations on the Issuance of 2019 Employee Stock
August 12, 2019	Option Certificates
	(4) List of employees granted first issuance of new restricted
	employee shares for 2019
	(5) List of employees granted first issuance of employee stock option
	certificates for 2019
10 0010	(1) Election of the Chairperson of the Board
June 13, 2019	(2) Appointment of the committee members for the Company's third
	Remuneration Committee
	(1) Issuance of new shares in cooperation with execution of employee
	stock option certificates
	(2) Adjustment of equity structures of subsidiaries Nanjing Silergy Semiconductor Technology and Shanghai Pengxi Semiconductor
	Technology (Note)
May 10, 2019	(3) Revision of the Board of Directors Meeting Regulations
	(4) List of employees granted forth issuance of new restricted
	employee shares for 2018
	(5) List of employees granted fifth issuance of employee stock option
	certificates for 2018
	(1) Revision of the "Procedures for Loaning of Funds", and
	"Procedures for Endorsements and Guarantees" (Note)
	(2) Revision of the Articles of Incorporation
April 30, 2019	(3) Nomination and review of candidates for the directors and
ripin 50, 2017	independent directors of the third Board of Directors
	(4) Review of shareholders' proposals for 2019 annual shareholders'
	meeting
	(5) Revision of the agenda for 2019 annual shareholders' meeting
	 2018 Statement of Internal Control System (Note) 2018 Devices on the independence and performance evaluation of
	(2) 2018 Review on the independence and performance evaluation of the certified public accountants
	(3) Appointment of certified public accountant to review on 2019
	internal control system (Note)
	(4) Issuance of new shares in cooperation with the exercise of
	employee stock option certificates and conversion of overseas
	convertible corporate bonds
	(5) 2018 Consolidated Financial Statements (Note)
March 19, 2019	(6) 2018 Business Report
March 19, 2019	(7) 2018 Earnings Distribution Proposal
	(8) Revision of the Articles of Incorporation
	(9) Revision of the Procedures for the Acquisition and Disposal of Assets (Note)
	(10) Issuance of employee share options (Note)
	(11) Issuance of new restricted employee shares (Note)
	(12) Election of directors
	(12) Election of directors (13) Releasing directors from non-competition restrictions
	(14) Setting the agenda for 2020 annual shareholders' meeting
	(15) 2018 employees' compensation and directors' remuneration

Meeting Date	Major resolution
	(16) 2018 managerial officers' performance evaluation and bonus, and
	2019 remuneration adjustment
	(17) List of employees granted third issuance of new restricted
	employee shares for 2018
	(18) List of employees granted third issuance of employee stock option
	certificates for 2018

Note: Company Matters as specified in Article 14-5 of the Securities and Exchange Act

- (XII) Major content of any dissenting opinions on entry or stated in a written statement made by directors or supervisors regarding key resolutions of board meetings during the past fiscal year up to the publication date of this report: None.
- (XIII) Any resignation or dismissal of company personnel related to the financial report in the most recent fiscal year up to the publication date of this report: None.

V. Audit fee information

(I) Fee information

Unit: NT\$ thousand

Name of	Name of	Audit		Non-	audit charge	e			
accounting firm	CPA	fee	System design	Business registration	Human resource	Others	Subtotal	Auditing period	Notes
Deloitte Taiwan	Tzu-Jung Kuo Cheng-Chun Chiu	6,470	-	-	-	-	-	2019.01.01~ 2019.12.31	-

- 1. When non-audit fees paid to the CPA, to the accounting firm of the certified public accountant, and/or to any affiliated enterprise of such accounting firm are one quarter or more of the audit fees paid thereto, the amounts of both audit and non-audit fees as well as details of non-audit services shall be disclosed: not applicable.
- 2. When the Company changes its accounting firm and the audit fees paid for the fiscal year in which such change took place are lower than those for the previous fiscal year, the amounts of the audit fees before and after the change and the reasons shall be disclosed: not applicable.
- 3. When the audit fees paid for the current fiscal year are lower than those for the previous fiscal year by 15% or more, the reduction in the amount of audit fees, reduction percentage, and reason(s) therefor shall be disclosed: not applicable.
- (II) The professional fees for auditing services referred to in the preceding item means the professional fees paid by the company to a certified public accountant for auditing and review of financial reports and tax certification.

VI. Replacement of certified public accountants: None.

VII. Company's chairman, general manager, or any managerial officer in charge of finance or accounting matters who has, during the past year, held a position at the accounting firm of its certified public accountant or at an affiliated enterprise of such accounting firm: None.

VIII. Equity transfer or changes to equity pledge of a director, managerial officer, or shareholder with a stake of more than 10% during the most recent fiscal year and up to the date of publication of the annual report

				UII	t: Thousand shares
		20	19	2020 till 1	March 31
Title	Name	Number of shares held Addition (reduction)	shares pledged Addition (reduction)	Number of shares held Addition (reduction)	shares pledged Addition (reduction)
Chairman	Wei Chen	15	1,070	-	80
Director and Co-CEO and General Manager	Budong You	149	250	(32)	-
Director	Jiun-huei Shih	-	-	-	-
Director	Lai-Juh Chen	-	-	-	-
Independent director	Shun-hsiung Ko	-	-	-	-
Independent director	Yong-Song Tsai	-	-	-	-
Independent director	Henry King	-	-	-	-
Co-CEO and General Manager	Michael Grimm	(181)	-	(18)	-
VP of Asia Sales	Chih-chung Lu	6	-	10	-
Fellow	Jaime Tseng	(53)	-	(10)	-
Chief Financial Officer	Kuan-cheng Pan	(21)	-	-	-

(I) Changes to the equity of directors, supervisors, managerial officers, and major shareholders Unit: Thousand shares

(II) Where the counterparty of equity transfer is a related party: None.

(III) Where the counterparty of equity pledge is a related party: None.

IX. Relationship information, if among the 10 largest shareholders any one is a related party of another

April 13, 2020, Unit: thousand shares; %

Name	the p	held by erson s held	spouse	s held by or minor ldren	the n	s held in ame of persons	Title or nar relationships largest shard where they a parties, spo relatives wi second deg kinsh Title	of the 10 eholders re related uses, or thin the gree of	Notes
	Shares	%	Shares	%	Shares	%	(or Name)	Relations	
Wei Chen	7,168	7.81	-	-	15	0.02	-	-	-
Morgan Stanley & Co. International Plc	7,086	7.72	-	-	-	-	-	-	-
Budong You	3,805	4.14	-	-	-	-	-	-	-
JPMorgan Chase Bank N.A. Taipei Branch in custody for New World Fund Inc.	2,562	2.79	-	-	-	-	-	-	-
National Westminster Bank Plc as Trustee of St. James's Place Emerging Markets Equity Unit Trust - Wasatch Advisors Inc. as external fund manager	2,406	2.62	-	-	_	-	-	-	-
GAOLING FUND L.P.	2,119	2.31	-	-	-	-	-	-	-
UBS Europe SE	2,083	2.27	-	-	-	-	-	-	-
Norges Bank-fund mgr Zeal Asset Management Limited	2,040	2.22	-	-	-	-	-	-	-
MAGICAL SQUARE LIMITED	1,992	2.17	-	-	-	-	-	-	-
Yu Tzu Ming	117	0.13	-	-	-	-	-	-	-
SmallCap World Fund Inc.	1,888	2.06	-	-	-	-	-	-	-

X. The total number of shares held in any single enterprise by the Company, its directors and managerial officers, and any companies controlled either directly or indirectly by the Company

December 31.	2019	Unit	thousand	shares: %	6
December 51	, 2017,	Unit.	mousana	sindles, /	0

Other companies in which Silergy has invested (Note)	Investments by Silergy		Investments by the directors, supervisors, managerial officers, and companies directly or indirectly controlled by the Company		Total investments	
	Shares	%	Shares	%	Shares	%
HF SMAT Microtech	-	35.12%	-	-	-	35.12%

Note: Long-term investments made by Silergy using the equity method.

Chapter IV Capital raising activities

I. Capital and shares

(I) Source of shares

(I) Sou	rce of shares	5					Units: Thousa	nd shares; NTS
		Author	rized stock	Paid	-in capital		Notes	, ,
Year and month	Issued price (NT\$)	Shares	Amount	Shares	Value in US\$	Source of shares	Equity contributions made in the form of assets other than cash	Par value per share (US\$)
2008.02	US\$1	25,000	5,000	0.1	0.02	Capital stock at establishment	-	US\$0.0002
2008.06	US\$0.0003	25,000	5,000	7,722	1,544.40	Cash capital increase	-	US\$0.0002
2008.12	US\$0.0003	25,000	5,000	7,924	1,584.80	Cash capital increase	-	US\$0.0002
2009.04	US\$0.0003	25,000	5,000	8,109	1,621.80	Cash capital increase	-	US\$0.0002
2009.11	US\$0.0003	25,000	5,000	8,149	1,629.80	Cash capital increase	-	US\$0.0002
2010.03	US\$0.0500	25,000	5,000	8,357	1,671.47	Exercising of employee stock options	-	US\$0.0002
2011.02	US\$0.0500	50,000	10,000	8,421	1,684.30	Exercising of employee stock options	-	US\$0.0002
2011.03	US\$0.0003	50,000	10,000	8,428	1,685.63	Exercising of employee stock options	-	US\$0.0002
2011.03	US\$0.0003	50,000	10,000	10,360	2,072.00	increase	-	US\$0.0002
2011.12	US\$0.4000	50,000	10,000	10,380	2,076.00	Exercising of employee stock options	-	US\$0.0002
2012.03	US\$0.0000	50,000	10,000	13,763	2,752.60	Exercising of employee stock options	-	US\$0.0002
2012.03	US\$0.2300	50,000	10,000	13,770	2,754.10	Exercising of employee stock options	-	US\$0.0002
2012.07	US\$0.4000	50,000	10,000	13,830	2,766.10	Exercising of employee stock options	-	US\$0.0002
2012.10	US\$2.2000	50,000	10,000	14,785	2,957.00	Cash capital increase	-	US\$0.0002
Restri	cted stock							
2008.06	US\$0.0003	25,000	5,000	300	60	Cash capital increase	-	US\$0.0002
	convertible red stock							
2008.05	US\$0.5000	15,000	45,000	9,900	29,700.00	Issuance of Class A convertible preferred stock	-	US\$0.0030
	convertible red stock							
2010.03	US\$1.5000	30,000	90,000	3,864	11,591.00	Issuance of Class B convertible preferred stock	-	US\$0.0030
	convertible red stock							
2011.12	US\$2.2000	30,000	90,000	6,818		Issuance of Class C convertible preferred stock	-	US\$0.0030
		1			value to NT\$10) 		
Year and month	Par value per share (US\$)	Author	ized stock Amount	Paid Shares	-in capital Amount	Source of shares	Notes Equity contributions made in the form of assets other than	Par value per share (US\$)
2012.12	NT\$10	100,000	1,000,000,000	54,000	540,000,000	-	cash -	NT\$10
			, , .,	,	, .,	1	1	

2013.04 NTS10 100.000 1000.000 54901 549.007.970 Diversity interval - NTS10 2013.05 NTS10 100.000 1000.000.000 55.007 550.067.700 Exercising of potions. - NTS10 2013.05 NTS10 100.000 1000.000.000 55.007 550.97.670 Exercising of explores stock - NTS10 2013.10 NTS10 100.000 1000.000.000 63.040 63.040.2570 Interventing of each capital cach capital - NTS10 2013.12 NTS10 100.000 2.000.000.00 63.040 63.040.2570 Interventing of each capital - NTS10 2014.07 NTS10 200.000 2.000.000.00 76.737 767.629.950 Perticing of employee stock options - NTS10 2014.12 NTS10 200.000 2.000.000.00 77.271 772.714.950 Exercising of employee stock - NTS10 2014.12 NTS10 200.000 2.000.000.00 77.828 778.217.60 Exercising of employee stock<	2013.03	NT\$10	100,000	1,000,000,000	54,363	543,633,600	Cash capital	-	NT\$10
2013.05 NTS10 100.000 1000.000,000 55,007 550.077,00 Excessing of options options . NTS10 2013.05 NTS10 100.000 1000.000,000 550.00 550.97,670 employes stock options . NTS10 2013.10 NTS10 100.000 1000.000,000 55.99 555.992,570 inderwing of cach ceptual increase . NTS10 2013.12 NTS10 100.000 1,000,000,000 63,040 630,402,570 inderwring of cach ceptual increase . NTS10 2014.07 NTS10 200,000 2,000,000,000 76,731 767,629,920 restricted cach ceptual increase . NTS10 2014.11 NTS10 200,000 2,000,000,000 76,733 767,629,920 restricted cach ceptual increase . NTS10 2014.12 NTS10 200,000 2,000,000,000 77,235 776,249,900 restricted cach ceptual increase . NTS10 2015.03 NTS10 200,000 2,000,000,00 77,825 778,284,880 employ					54 901		Cash capital	_	NT\$10
Image: second	2015.01	11010					Exercising of		
2013.05 NTS10 100.00 1,000,000,000 55,06 550,597,707 Forerising of employee stock options - NTS10 2013.10 NTS10 100,000 1,000,000,000 55,599 555,592,577,670 employee stock options - NTS10 2013.12 NTS10 100,000 1,000,000,000 63,640 630,402,770 employee stock options - NTS10 2014.07 NTS10 200,000 2,000,000,000 63,563 635,634,440 employee stock options - NTS10 2014.07 NTS10 200,000 2,000,000,000 76,763 767,629,900 restricted employee stock options - NTS10 2014.12 NTS10 200,000 2,000,000,000 77,271 772,714,950 restricted employee stock options - NTS10 2014.12 NTS10 200,000 2,000,000,000 77,282 778,950,370 employee stock options - NTS10 2015.07 NTS10 200,000 2,000,000,000 77,828 778,950,370 employee stock options	2013.05	NT\$10	100,000	1,000,000,000	55,007	550,067,770	employee stock	-	NT\$10
2013.10 NTS10 100.00 1,000,000,000 55,599 555,992,75 Creating of employee stock of thouses - NTS10 2013.12 NTS10 100,000 1,000,000,000 63,040 630,042,570 Imployee stock orthouse - NTS10 2014.07 NTS10 200,000 2,000,000,000 63,563 635,634,44 Formasing of employee stock orthouse - NTS10 2014.07 NTS10 200,000 2,000,000,000 76,171 761,714,950 Recaptilization of employee stock orthouse - NTS10 2014.11 NTS10 200,000 2,000,000,000 77,271 772,714,950 Recaptilization of employee stock options - NTS10 2014.12 NTS10 200,000 2,000,000,000 77,395 773,950,370 employee stock options - NTS10 2015.03 NTS10 200,000 2,000,000,000 77,822 776,217,020 employee stock options - NTS10 2015.03 NTS10 200,000 2,000,000,000 78,123 781,824,830	2012.05	NT\$10	100.000	1 000 000 000	55.060	550 507 670	Exercising of		NT\$10
2013.10 NTS10 100,000 100,000 100,000 55,599 555,992.570 employee stock cash capital - NTS10 2013.12 NTS10 100,000 1000,000,000 63,040 630,402.570 employee stock cash capital - NTS10 2014.07 NTS10 200,000 2,000,000,000 63,563 635,634,440 employee stock cash capital - NTS10 2014.07 NTS10 200,000 2,000,000,000 76,763 767,629,595 rescription - NTS10 2014.11 NTS10 200,000 2,000,000,000 77,372 772,714,950 restricted employee stock options - NTS10 2014.12 NTS10 200,000 2,000,000,000 77,322 776,217,620 restricted employee stock options - NTS10 2015.03 NTS10 200,000 2,000,000,000 77,822 776,217,620 restricted employee stock options - NTS10 2015.03 NTS10 200,000 2,000,000,000 78,130 781,302,080 restr	2013.03	N1\$10	100,000	1,000,000,000	55,000	550,597,070	options	-	11310
2013.12 NTS10 100,000 1000,000,000 63,040 630,402 Cisted cash capital recease NTS10 2014.07 NTS10 200,000 2,000,000,000 63,563 635,634,440 Exercising of relating of relat	2013.10	NT\$10	100,000	1,000,000,000	55,599	555,992,570	employee stock	-	NT\$10
2013.12 NTS10 100,000 100,000 03,040 03,040 03,040 03,040 03,040 03,040 03,040 03,040 03,040 03,040 03,040 03,040 03,040 03,040 03,040 03,040 03,040 03,040 03,040 03,040 03,040 03,040 03,040 03,040 03,040 03,040 03,040 03,040 03,040 03,040 03,040 03,040 03,040 03,040 03,040 03,040 03,040 03,040 03,040 03,040 03,040 03,040 03,040 03,040 03,040 03,040 03,040 03,040 03,040 03,040 03,040 03,040 03,040 03,040 03,040 03,040 03,040 03,040 03,040 03,040 03,040 03,040 03,040 03,040 03,040 03,040 03,040 03,040 03,040 03,040 03,040 03,040 03,040 03,040 03,040 03,040 03,040 03,040 03,040 03,040 03,04									
International structure International structure <thinternational structure<="" th=""> <thinternational st<="" td=""><td>2013.12</td><td>NT\$10</td><td>100,000</td><td>1,000,000,000</td><td>63,040</td><td>630,402,570</td><td>underwriting of</td><td>-</td><td>NT\$10</td></thinternational></thinternational>	2013.12	NT\$10	100,000	1,000,000,000	63,040	630,402,570	underwriting of	-	NT\$10
2014.07 NTS10 200.000 2.000,000,000 63.563 635.634.40 employee stack options - NTS10 2014.07 NTS10 200.000 2.000,000,000 76.171 761.714.950 Respinalization of entained entrings - NTS10 2014.11 NTS10 200,000 2.000,000,000 76.763 767.629.90 Issuance of new enployee shares - NTS10 2014.12 NTS10 200,000 2.000,000,000 77.271 772.714,950 Issuance of new employee shares - NTS10 2014.12 NTS10 200,000 2.000,000,000 77.395 773.950.370 employee stock options - NTS10 2015.04 NTS10 200,000 2.000,000,000 77.828 778.284.80 employee stock options - NTS10 2015.04 NTS10 200,000 2.000,000,000 77.828 778.278.080 employee stock options - NTS10 2015.04 NTS10 200,000 2.000,000,000 78.127 781.752.080 restricted employee stock optio							increase		
2014.07 NTS10 200.00 2.000.000,000 76,171 761,714.950 Resignalization of semical damages . NTS10 2014.11 NTS10 200,000 2.000,000,000 76,763 767,629,950 restricted employee shares employee shares . NTS10 2014.12 NTS10 200,000 2.000,000,000 77,271 772,714,950 restricted employee shares . NTS10 2014.12 NTS10 200,000 2.000,000,000 77,395 773,950,370 remployee shares . NTS10 2015.03 NTS10 200,000 2.000,000,000 77,828 778,274,800 restricted employee stock options . NTS10 2015.04 NTS10 200,000 2.000,000,000 77,828 778,274,800 restricted employee stock options . NTS10 2015.04 NTS10 200,000 2.000,000,000 78,137 781,320,800 restricted employee stock options . NTS10 2015.04 NTS10 200,000 2.000,000,000 78,137 781,720,800 <t< td=""><td>2014.07</td><td>NT\$10</td><td>200,000</td><td>2,000,000,000</td><td>63,563</td><td>635,634,440</td><td>employee stock</td><td>-</td><td>NT\$10</td></t<>	2014.07	NT\$10	200,000	2,000,000,000	63,563	635,634,440	employee stock	-	NT\$10
2014.11 NT\$10 200,000 2,000,000,000 76,763 767,629,990 restricted restricted employee shares - NT\$10 2014.12 NT\$10 200,000 2,000,000,000 77,271 772,714,950 restricted employee shares - NT\$10 2014.12 NT\$10 200,000 2,000,000,000 77,271 772,714,950 restricted employee stock - NT\$10 2015.03 NT\$10 200,000 2,000,000,000 77,822 778,284,880 employee stock options - NT\$10 2015.04 NT\$10 200,000 2,000,000,000 77,828 778,284,880 employee stock options - NT\$10 2015.07 NT\$10 200,000 2,000,000,000 78,130 781,302,080 restricted employee stock - NT\$10 2015.08 NT\$10 200,000 2,000,000,000 78,130 781,732,080 restricted employee stock - NT\$10 2015.01 NT\$10 200,000 2,000,000,000 78,231 782,205,670 restricted employee stock	2014.07	NIT#10	200.000	2 000 000 000	76 171	7(1 714 050			NT010
2014.11 NTS10 200,000 2,000,000,000 76,763 767,629,950 restricted employee shares - NTS10 2014.12 NTS10 200,000 2,000,000,000 77,271 772,714,950 Pestricted employee shares - NTS10 2014.12 NTS10 200,000 2,000,000,000 77,395 773,950,370 Exercising of employee slock options - NTS10 2015.03 NTS10 200,000 2,000,000,000 77,822 776,217,620 employee slock options - NTS10 2015.04 NTS10 200,000 2,000,000,000 77,987 779,870,580 Exercising of employee slock options - NTS10 2015.07 NTS10 200,000 2,000,000,000 78,175 781,320,208 Exercising of employee slares - NTS10 2015.01 NTS10 200,000 2,000,000,000 78,175 781,752,780 restricted employee slares - NTS10 2015.01 NTS10 200,000 2,000,000,000 78,301 783,631,606 remployee sla	2014.07	IN I \$10	200,000	2,000,000,000	/0,1/1	/01,/14,930		-	IN I \$10
2014.12 NTS10 200,000 2,000,000,000 77,271 772,714,950 Issuance of new employee shares options - NTS10 2014.12 NTS10 200,000 2,000,000,000 77,395 773,950,370 employee stock options - NTS10 2015.03 NTS10 200,000 2,000,000,000 77,825 776,217,620 employee stock options - NTS10 2015.04 NTS10 200,000 2,000,000,000 77,828 778,284,886 employee stock options - NTS10 2015.07 NTS10 200,000 2,000,000,000 78,135 781,752,080 employee stock options - NTS10 2015.01 NTS10 200,000 2,000,000,000 78,135 781,752,080 restricted - NTS10 2015.11 NTS10 200,000 2,000,000,000 78,231 782,752,080 restricted - NTS10 2015.12 NTS10 200,000 2,000,000,000 78,321 783,013,060 employee stock options - NTS10 <td>2014.11</td> <td>NT\$10</td> <td>200,000</td> <td>2,000,000,000</td> <td>76,763</td> <td>767,629,950</td> <td>restricted</td> <td>-</td> <td>NT\$10</td>	2014.11	NT\$10	200,000	2,000,000,000	76,763	767,629,950	restricted	-	NT\$10
2014.12NT\$10 $200,000$ $2,000,000,000$ $77,395$ $773,950,370$ employee stock options $-$ NT\$10 2015.03 NT\$10 $200,000$ $2,000,000,000$ $77,622$ $776,217,620$ Exercising of employee stock options $-$ NT\$10 2015.04 NT\$10 $200,000$ $2,000,000,000$ $77,828$ $778,284,880$ employee stock options $-$ NT\$10 2015.07 NT\$10 $200,000$ $2,000,000,000$ $77,828$ $778,284,880$ employee stock options $-$ NT\$10 2015.08 NT\$10 $200,000$ $2,000,000,000$ $78,130$ $781,350,080$ employee stock options $-$ NT\$10 2015.08 NT\$10 $200,000$ $2,000,000,000$ $78,130$ $781,350,080$ employee shares employee shares $-$ NT\$10 2015.11 NT\$10 $200,000$ $2,000,000,000$ $78,137$ $782,205,670$ employee shares employee shares $-$ NT\$10 2016.03 NT\$10 $200,000$ $2,000,000,000$ $78,301$ $783,013,060$ employee stock options $-$ NT\$10 2016.04 NT\$10 $200,000$ $2,000,000,000$ $78,369$ $783,094,420$ employee stock options $-$ NT\$10 2016.04 NT\$10 $200,000$ $2,000,000,000$ $78,897$ $788,967,020$ Exercising of employee stock options $-$ NT\$10 2016.04 NT\$10 $200,000$ $2,000,000,000$ $78,897$ $788,967,020$ Exercising of employee stock <td></td> <td></td> <td></td> <td></td> <td></td> <td></td> <td>Issuance of new</td> <td></td> <td></td>							Issuance of new		
2014.12 NTS10 200,000 2,000,000,000 77,395 773,950,370 Exercising of options - NTS10 2015.03 NTS10 200,000 2,000,000,000 77,622 776,217,620 employee stock options - NTS10 2015.04 NTS10 200,000 2,000,000,000 77,828 778,284,880 employee stock options - NTS10 2015.07 NTS10 200,000 2,000,000,000 77,828 778,284,880 employee stock options - NTS10 2015.07 NTS10 200,000 2,000,000,000 78,130 781,302,000 restricted options - NTS10 2015.01 NTS10 200,000 2,000,000,000 78,175 781,752,080 restricted options - NTS10 2015.11 NTS10 200,000 2,000,000,000 78,175 781,752,080 restricted omployee stock options - NTS10 2016.03 NTS10 200,000 2,000,000,000 78,301 783,013,060 employee stock options - <td< td=""><td>2014.12</td><td>NT\$10</td><td>200,000</td><td>2,000,000,000</td><td>77,271</td><td>772,714,950</td><td></td><td>-</td><td>NT\$10</td></td<>	2014.12	NT\$10	200,000	2,000,000,000	77,271	772,714,950		-	NT\$10
2015.03 NT\$10 $200,000$ $2,000,000,000$ $77,622$ $776,217,620$ $employee$ stock options $-$ NTS10 2015.04 NT\$10 $200,000$ $2,000,000,000$ $77,828$ $778,284,880$ $employee$ stock options $-$ NTS10 2015.07 NT\$10 $200,000$ $2,000,000,000$ $77,987$ $778,284,880$ $employee$ stock options $-$ NTS10 2015.07 NT\$10 $200,000$ $2,000,000,000$ $78,130$ $781,302,080$ $employee$ stock options $-$ NTS10 2015.11 NT\$10 $200,000$ $2,000,000,000$ $78,175$ $781,352,080$ $restricted$ $-$ NTS10 2015.12 NT\$10 $200,000$ $2,000,000,000$ $78,317$ $783,013,600$ $restricted$ $-$ NTS10 2016.04 NT\$10 $200,000$ $2,000,000,000$ $78,363$ $783,631,600$ $restricted$ $-$ NTS10 2016.04 NT\$10 $200,000$ $2,000,000,000$ $78,363$ $783,693,200$	2014 12	NT\$10	200.000	2 000 000 000	77 305	773 950 370	Exercising of	_	NT\$10
2015.03 NTS10 200,000 2,000,000,000 77,622 776,217,620 employee stock options - NTS10 2015.04 NTS10 200,000 2,000,000,000 77,828 778,284,880 employee stock options - NTS10 2015.07 NTS10 200,000 2,000,000,000 77,828 778,284,880 employee stock options - NTS10 2015.07 NTS10 200,000 2,000,000,000 78,130 781,302,080 Exercising of restricted - NTS10 2015.11 NTS10 200,000 2,000,000,000 78,175 781,752,080 restricted remployee stock options - NTS10 2015.12 NTS10 200,000 2,000,000,000 78,321 783,013,060 employee stock options - NTS10 2016.03 NTS10 200,000 2,000,000,000 78,363 783,013,060 employee stock options - NTS10 2016.04 NTS10 200,000 2,000,000,000 78,363 783,631,560 restricted employee stock options	2014.12	11510	200,000	2,000,000,000	11,375	115,750,510	options	_	11010
2015.04 NT\$10 200,000 2,000,000,000 77,828 778,284,880 Exercising of options . NT\$10 2015.07 NT\$10 200,000 2,000,000,000 77,987 779,870,880 employee stock options . NT\$10 2015.07 NT\$10 200,000 2,000,000,000 77,987 779,870,880 employee stock options . NT\$10 2015.08 NT\$10 200,000 2,000,000,000 78,130 781,752,080 restricted memployee stock options . NT\$10 2015.11 NT\$10 200,000 2,000,000,000 78,175 781,752,080 restricted memployee stock options . NT\$10 2015.12 NT\$10 200,000 2,000,000,000 78,221 782,205,670 employee stock options . NT\$10 2016.03 NT\$10 200,000 2,000,000,000 78,363 783,631,560 restricted memployee stock options . NT\$10 2016.04 NT\$10 200,000 2,000,000,000 78,363 783,631,560 restricted employee stock	2015.03	NT\$10	200,000	2,000,000,000	77,622	776,217,620	employee stock	-	NT\$10
2015.04 NT\$10 200,000 2,000,000,000 77,828 778,284,880 employes stock options - NTS10 2015.07 NT\$10 200,000 2,000,000,000 77,987 779,870,580 employee stock options - NTS10 2015.08 NT\$10 200,000 2,000,000,000 78,130 781,302,800 restricted employee shares - NTS10 2015.11 NT\$10 200,000 2,000,000,000 78,175 781,752,080 restricted employee shares - NTS10 2015.12 NT\$10 200,000 2,000,000,000 78,221 782,205,670 employee stock options - NTS10 2016.03 NT\$10 200,000 2,000,000,000 78,361 783,013,060 employee stock options - NTS10 2016.04 NT\$10 200,000 2,000,000,000 78,363 783,013,060 employee stock options - NTS10 2016.06 NT\$10 200,000 2,000,000,000 78,569 783,994,420 employee stock options - NTS10 2016.08 NT\$10 200,000 2,000,000,000<									
2015.07 NT\$10 200,000 2,000,000,000 77,987 779,870,580 Exercising of employee stock options - NT\$10 2015.08 NT\$10 200,000 2,000,000,000 78,130 781,302,080 restricted employee shares - NT\$10 2015.11 NT\$10 200,000 2,000,000,000 78,175 781,752,080 restricted employee shares - NT\$10 2015.12 NT\$10 200,000 2,000,000,000 78,221 782,205,670 employee stock options - NT\$10 2016.03 NT\$10 200,000 2,000,000,000 78,361 783,613,660 employee stock options - NT\$10 2016.04 NT\$10 200,000 2,000,000,000 78,363 783,631,560 restricted employee stock options - NT\$10 2016.04 NT\$10 200,000 2,000,000,000 78,363 783,631,560 restricted employee stock options - NT\$10 2016.06 NT\$10 200,000 2,000,000,000 78,569 785,693,920 restricted emplo	2015.04	NT\$10	200,000	2,000,000,000	77,828	778,284,880	employee stock	-	NT\$10
2015.08NT\$10 $200,000$ $2,000,000,000$ $78,130$ $781,302,080$ Issuance of new restricted employee shares $-$ NT\$10 2015.11 NT\$10 $200,000$ $2,000,000,000$ $78,175$ $781,752,080$ restricted restricted employee shares $-$ NT\$10 2015.12 NT\$10 $200,000$ $2,000,000,000$ $78,175$ $781,752,080$ restricted restricted employee shares $-$ NT\$10 2015.12 NT\$10 $200,000$ $2,000,000,000$ $78,221$ $782,205,670$ mployee shares employee shares $-$ NT\$10 2016.03 NT\$10 $200,000$ $2,000,000,000$ $78,301$ $783,013,060$ Exercising of restricted employee stock options $-$ NT\$10 2016.04 NT\$10 $200,000$ $2,000,000,000$ $78,363$ $783,631,560$ Issuance of new restricted employee stock options $-$ NT\$10 2016.04 NT\$10 $200,000$ $2,000,000,000$ $78,369$ $783,631,560$ Issuance of new restricted employee stock options $-$ NT\$10 2016.04 NT\$10 $200,000$ $2,000,000,000$ $78,897$ $788,967,020$ Issuance of new restricted employee stock options $-$ NT\$10 2016.04 NT\$10 $200,000$ $2,000,000,000$ $78,897$ $788,967,020$ Issuance of new restricted employee stock options $-$ NT\$10 2016.05 NT\$10 $200,000$ $2,000,000,000$ $81,256$ $812,557,610$ ECB conversion $-$	2015.07	NIT#10	200.000	2 000 000 000	77.007	770 070 500	Exercising of		NT010
2015.08 NT\$10 200,000 2,000,000,000 78,130 781,302,080 restricted employee shares - NT\$10 2015.11 NT\$10 200,000 2,000,000,000 78,175 781,752,080 restricted employee shares - NT\$10 2015.12 NT\$10 200,000 2,000,000,000 78,221 782,205,670 employee stares - NT\$10 2016.03 NT\$10 200,000 2,000,000,000 78,301 783,013,000 Exercising of employee stock - NT\$10 2016.04 NT\$10 200,000 2,000,000,000 78,363 783,631,560 Issuance of new restricted - NT\$10 2016.06 NT\$10 200,000 2,000,000,000 78,369 783,994,420 Issuance of new restricted - NT\$10 2016.08 NT\$10 200,000 2,000,000,000 78,569 785,693,920 Issuance of new restricted - NT\$10 2016.09 NT\$10 200,000 2,000,000,000 78,897 788,967,020 Employee stock options -	2015.07	N1\$10	200,000	2,000,000,000	//,98/	//9,8/0,580	options	-	IN 1 \$10
2015.11 NT\$10 200,000 2,000,000,000 78,175 78,1752,080 Issuance of new restricted employee shares - NT\$10 2015.12 NT\$10 200,000 2,000,000,000 78,221 782,205,670 Exercising of employee stock options - NT\$10 2016.03 NT\$10 200,000 2,000,000,000 78,301 783,631,560 Exercising of employee stock options - NT\$10 2016.04 NT\$10 200,000 2,000,000,000 78,363 783,631,560 Exercising of employee stock options - NT\$10 2016.06 NT\$10 200,000 2,000,000,000 78,369 783,631,560 Exercising of employee stock options - NT\$10 2016.08 NT\$10 200,000 2,000,000,000 78,897 788,967,020 Exercising of employee stock options - NT\$10 2016.09 NT\$10 200,000 2,000,000,000 81,256 812,557,610 ECB conversion - NT\$10 2016.12 NT\$10 200,000 2,000,000,000 81,256 812,557	2015.08	NT\$10	200,000	2,000,000,000	78,130	781,302,080		-	NT\$10
2015.11 NT\$10 200,000 2,000,000,000 78,175 781,752,080 restricted employee shares - NT\$10 2015.12 NT\$10 200,000 2,000,000,000 78,221 782,205,670 employee shares - NT\$10 2016.03 NT\$10 200,000 2,000,000,000 78,301 783,013,060 employee stock options - NT\$10 2016.04 NT\$10 200,000 2,000,000,000 78,363 783,631,560 employee stock options - NT\$10 2016.04 NT\$10 200,000 2,000,000,000 78,363 783,631,560 restricted employee stock options - NT\$10 2016.06 NT\$10 200,000 2,000,000,000 78,569 783,693,20 restricted employee stock options - NT\$10 2016.08 NT\$10 200,000 2,000,000,000 78,897 788,967,020 employee stock options - NT\$10 2016.09 NT\$10 200,000 2,000,000,000 81,255 812,557,610 ECB conversion -									
2015.12 NT\$10 200,000 2,000,000,000 78,221 782,205,60 Exercising of employee stock options - NT\$10 2016.03 NT\$10 200,000 2,000,000,000 78,301 783,013,060 Exercising of employee stock options - NT\$10 2016.04 NT\$10 200,000 2,000,000,000 78,363 783,631,600 Exercising of employee stock options - NT\$10 2016.04 NT\$10 200,000 2,000,000,000 78,363 783,631,600 Issuance of new employee stock options - NT\$10 2016.06 NT\$10 200,000 2,000,000,000 78,569 785,693,920 Issuance of new employee stock options - NT\$10 2016.08 NT\$10 200,000 2,000,000,000 78,897 785,693,920 Issuance of new employee stock options - NT\$10 2016.09 NT\$10 200,000 2,000,000,000 81,255 812,557,610 ECB conversion - NT\$10 2016.12 NT\$10 200,000 2,000,000,000 83,941 839,413,	2015.11	NT\$10	200,000	2,000,000,000	78,175	781,752,080	restricted	-	NT\$10
Image: Constraint of the second sec	0015.10	N.T. 0	200.000	2 000 000 000	50.001	502 205 (50	Exercising of		2.000
2016.03 NT\$10 200,000 2,000,000,000 78,301 783,013,060 employee stock options - NT\$10 2016.04 NT\$10 200,000 2,000,000,000 78,363 783,631,560 Issuance of new restricted employee stares - NT\$10 2016.06 NT\$10 200,000 2,000,000,000 78,399 783,994,420 employee stock options - NT\$10 2016.06 NT\$10 200,000 2,000,000,000 78,599 783,994,420 employee stock options - NT\$10 2016.08 NT\$10 200,000 2,000,000,000 78,569 785,693,920 restricted employee stock options - NT\$10 2016.09 NT\$10 200,000 2,000,000,000 78,897 788,967,020 Exercising of employee stock options - NT\$10 2016.09 NT\$10 200,000 2,000,000,000 81,256 812,557,610 ECB conversion - NT\$10 2016.12 NT\$10 200,000 2,000,000,000 83,997 838,972,860 ECB conversion	2015.12	NT\$10	200,000	2,000,000,000	78,221	782,205,670	options	-	N1\$10
2016.04NT\$10 $200,000$ $2,000,000,000$ $78,363$ $783,631,560$ $1suance of new restricted employee shares$ $-$ NT\$10 2016.06 NT\$10 $200,000$ $2,000,000,000$ $78,399$ $783,994,420$ $1suance of new employee shares$ $-$ NT\$10 2016.08 NT\$10 $200,000$ $2,000,000,000$ $78,569$ $785,693,920$ $1suance of new employee shares$ $-$ NT\$10 2016.09 NT\$10 $200,000$ $2,000,000,000$ $78,569$ $785,693,920$ $1suance of new employee shares$ $-$ NT\$10 2016.09 NT\$10 $200,000$ $2,000,000,000$ $78,897$ $788,967,020$ $1suance of new employee shares$ $-$ NT\$10 2016.09 NT\$10 $200,000$ $2,000,000,000$ $81,256$ $812,557,610$ ECB conversion $-$ NT\$10 2016.12 NT\$10 $200,000$ $2,000,000,000$ $83,897$ $838,972,860$ ECB conversion $-$ NT\$10 2016.12 NT\$10 $200,000$ $2,000,000,000$ $83,897$ $838,972,860$ ECB conversion $-$ NT\$10 2016.12 NT\$10 $200,000$ $2,000,000,000$ $83,941$ $839,413,570$ $838,972,860$ ECB conversion $-$ NT\$10 2016.12 NT\$10 $200,000$ $2,000,000,000$ $84,023$ $840,231,570$ $1suance of new employee stock options-NT$102016.12NT$10200,0002,000,000,00084,161841,605,160employee stock options-NT$102016.03NT$10200,0002.000.000.00078,301783.013.060-NT10	2016.03	NT\$10	200,000	2.000.000.000	78,301	783.013.060		-	NT\$10
2016.04 NT\$10 200,000 2,000,000,000 78,363 783,631,560 restricted employee shares restricted employee shares - NT\$10 2016.06 NT\$10 200,000 2,000,000,000 78,399 783,994,420 Exercising of employee stock options - NT\$10 2016.08 NT\$10 200,000 2,000,000,000 78,569 785,693,920 Issuance of new restricted employee stock options - NT\$10 2016.09 NT\$10 200,000 2,000,000,000 78,897 788,967,020 Issuance of new restricted employee stock options - NT\$10 2016.09 NT\$10 200,000 2,000,000,000 81,256 812,557,610 ECB conversion - NT\$10 2016.12 NT\$10 200,000 2,000,000,000 83,997 838,972,860 ECB conversion - NT\$10 2016.12 NT\$10 200,000 2,000,000,000 83,941 839,413,570 Exercising of employee stock options - NT\$10 2016.12 NT\$10 200,000 2,000,000,000 84,023			,	, , ,	,	, ,	options		
2016.06 NT\$10 200,000 2,000,000,000 78,399 783,994,420 Exercising of employee stock options - NT\$10 2016.08 NT\$10 200,000 2,000,000,000 78,569 785,693,920 Issuance of new restricted employee shares - NT\$10 2016.09 NT\$10 200,000 2,000,000,000 78,897 788,967,020 Exercising of employee stock options - NT\$10 2016.09 NT\$10 200,000 2,000,000,000 81,256 812,557,610 ECB conversion - NT\$10 2016.12 NT\$10 200,000 2,000,000,000 83,897 838,972,860 ECB conversion - NT\$10 2016.12 NT\$10 200,000 2,000,000,000 83,941 839,413,570 Exercising of employee stock options - NT\$10 2016.12 NT\$10 200,000 2,000,000,000 84,023 840,231,570 Exercising of employee stock - NT\$10 2016.12 NT\$10 200,000 2,000,000,000 84,023 840,231,570 Issuance	2016.04	NT\$10	200,000	2,000,000,000	78,363	783,631,560	restricted	-	NT\$10
1000000000000000000000000000000000000		•					Exercising of		
2016.08 NT\$10 200,000 2,000,000,000 78,569 785,693,920 restricted employee shares - NT\$10 2016.09 NT\$10 200,000 2,000,000,000 78,897 788,967,020 Exercising of employee stock options - NT\$10 2016.09 NT\$10 200,000 2,000,000,000 81,256 812,557,610 ECB conversion - NT\$10 2016.12 NT\$10 200,000 2,000,000,000 83,897 838,972,860 ECB conversion - NT\$10 2016.12 NT\$10 200,000 2,000,000,000 83,991 839,413,570 Exercising of employee stock options - NT\$10 2016.12 NT\$10 200,000 2,000,000,000 84,923 840,231,570 Issuance of new restricted employee shares - NT\$10 2016.12 NT\$10 200,000 2,000,000,000 84,023 840,231,570 Issuance of new restricted employee shares - NT\$10 2017.01 NT\$10 200,000 2,000,000,000 84,161 841,605,160 Exer	2016.06	NT\$10	200,000	2,000,000,000	78,399	783,994,420		-	NT\$10
$ \begin{array}{ c c c c c c c c c c c c c c c c c c c$	2016.08	NT\$10	200.000	2,000.000.000	78.569	785.693.920	Issuance of new	-	NT\$10
2016.09 NT\$10 200,000 2,000,000,000 78,897 788,967,020 employee stock options - NT\$10 2016.09 NT\$10 200,000 2,000,000,000 81,256 812,557,610 ECB conversion - NT\$10 2016.12 NT\$10 200,000 2,000,000,000 83,897 838,972,860 ECB conversion - NT\$10 2016.12 NT\$10 200,000 2,000,000,000 83,897 838,972,860 ECB conversion - NT\$10 2016.12 NT\$10 200,000 2,000,000,000 83,941 839,413,570 Exercising of employee stock options - NT\$10 2016.12 NT\$10 200,000 2,000,000,000 84,023 840,231,570 restricted employee stock options - NT\$10 2016.12 NT\$10 200,000 2,000,000,000 84,023 840,231,570 Issuance of new employee stock - NT\$10 2017.01 NT\$10 200,000 2,000,000,000 84,161 841,605,160 Exercising of employee stock options <	_010.00	1.1410	_00,000	_,,,,,	. 0,007	,,,,,	employee shares		
$ \begin{array}{c ccccccccccccccccccccccccccccccccccc$	2016.09	NT\$10	200,000	2,000,000,000	78,897	788,967,020	employee stock	-	NT\$10
2016.12 NT\$10 200,000 2,000,000,000 83,897 838,972,860 ECB conversion - NT\$10 2016.12 NT\$10 200,000 2,000,000,000 83,941 839,413,570 Exercising of employee stock options - NT\$10 2016.12 NT\$10 200,000 2,000,000,000 84,023 840,231,570 Exercising of employee stock options - NT\$10 2016.12 NT\$10 200,000 2,000,000,000 84,023 840,231,570 Issuance of new employee shares - NT\$10 2017.01 NT\$10 200,000 2,000,000,000 84,161 841,605,160 Exercising of employee stock options - NT\$10	2016.09	NT\$10	200.000	2,000,000.000	81,256	812,557.610		-	NT\$10
2016.12 NT\$10 200,000 2,000,000,000 83,941 839,413,570 employee stock options - NT\$10 2016.12 NT\$10 200,000 2,000,000,000 84,023 840,231,570 employee stock options - NT\$10 2016.12 NT\$10 200,000 2,000,000,000 84,023 840,231,570 employee stock options - NT\$10 2017.01 NT\$10 200,000 2,000,000,000 84,161 841,605,160 employee stock options - NT\$10							ECB conversion	-	
2016.12 NT\$10 200,000 2,000,000,000 84,023 840,231,570 Issuance of new restricted employee shares - NT\$10 2017.01 NT\$10 200,000 2,000,000,000 84,161 841,605,160 Exercising of employee stock options - NT\$10	2016.12	NT\$10	200,000	2,000,000,000	83,941	839,413,570	employee stock	-	NT\$10
2017.01 NT\$10 200,000 2,000,000,000 84,161 841,605,160 Exercising of employee stock options - NT\$10	2016.12	NT\$10	200,000	2,000,000,000	84,023	840,231,570	Issuance of new restricted	-	NT\$10
	2017.01	NT\$10	200,000	2,000,000,000	84,161	841,605,160	Exercising of employee stock	-	NT\$10
	2017.03	NT\$10	200,000	2,000,000,000	85,985	859.851.600		-	NT\$10

2017.06	NT\$10	200,000	2,000,000,000	86,023	860,233,320	ECB conversion	-	NT\$10
2017.06	NT\$10	200,000	2,000,000,000	86,092	860,919,060	Exercising of employee stock options	-	NT\$10
2017.04	NT\$10	200,000	2,000,000,000	86,124	861,237,060	Issuance of new restricted employee shares	-	NT\$10
2017.06	NT\$10	200,000	2,000,000,000	86,140	861,401,560	Issuance of new restricted employee shares	-	NT\$10
2017.08	NT\$10	200,000	2,000,000,000	86,378	863,776,860	Issuance of new restricted employee shares	-	NT\$10
2017.09	NT\$10	200,000	2,000,000,000	86,559	865,585,860	Exercising of employee stock options	-	NT\$10
2017.09	NT\$10	200,000	2,000,000,000	87,391	873,905,210	ECB conversion	-	NT\$10
2017.11.	NT\$10	200,000	2,000,000,000	87,408	874,075,210	Issuance of new restricted employee shares	-	NT\$10
2017.12	NT\$10	200,000	2,000,000,000	87,423	874,229,270	ECB conversion	-	NT\$10
2017.12	NT\$10	200,000	2,000,000,000	87,733	877,326,120	Exercising of employee stock options	-	NT\$10
2018.02	NT\$10	200,000	2,000,000,000	87,735	877,354,120	Issuance of new restricted employee shares	-	NT\$10
2018.03	NT\$10	200,000	2,000,000,000	88,032	880,315,850	Exercising of employee stock options	-	NT\$10
2018.05	NT\$10	200,000	2,000,000,000	88,074	880,742,550	Issuance of new restricted employee shares	-	NT\$10
2018.06	NT\$10	200,000	2,000,000,000	88,259	882,591,290	ECB conversion	-	NT\$10
2018.06	NT\$10	200,000	2,000,000,000	88,693	886,931,640	Exercising of employee stock options	-	NT\$10
2018.09	NT\$10	200,000	2,000,000,000	88,769	887,686,360	Exercising of employee stock options	-	NT\$10
2018.09	NT\$10	200,000	2,000,000,000	89,362	893,617,750	ECB conversion	-	NT\$10
2018.09	NT\$10	200,000	2,000,000,000	89,423	894,233,250	Issuance of new restricted employee shares	-	NT\$10
2018.10	NT\$10	200,000	2,000,000,000	89,431	894,313,250	Exercising of employee stock options	-	NT\$10
2018.10	NT\$10	200,000	2,000,000,000	90,086	900,860,880	ECB conversion	-	NT\$10
2018.11	NT\$10	200,000	2,000,000,000	90,083	900,830,880	Return and cancellation of new restricted employee shares	-	NT\$10
2018.11	NT\$10	200,000	2,000,000,000	90,196	901,960,680	Issuance of new restricted employee shares	-	NT\$10
2018.12	NT\$10	200,000	2,000,000,000	90,257	902,565,680	Exercising of employee stock options	-	NT\$10
2019.03	NT\$10	200,000	2,000,000,000	90,332	903,315,680	Issuance of new restricted employee shares	-	NT\$10
2019.03	NT\$10	200,000	2,000,000,000	90,381	903,805,450	Exercising of employee stock options	-	NT\$10
2019.05	NT\$10	200,000	2,000,000,000	90,431	904,310,150	Issuance of new restricted employee shares	-	NT\$10
2019.06	NT\$10	200,000	2,000,000,000	90,688	906,880,430	Exercising of employee stock options	-	NT\$10
2019.08	NT\$10	200,000	2,000,000,000	90,785	907,852,730	Issuance of new restricted employee shares	-	NT\$10

2019.09	NT\$10	200,000	2,000,000,000	91,051	910,510,730	Exercising of employee stock options	-	NT\$10
2019.11	NT\$10	200,000	2,000,000,000	91,050	910,500,730	Return and cancellation of new restricted employee shares	-	NT\$10
2019.11	NT\$10	200,000	2,000,000,000	91,086	910,858,930	Issuance of new restricted employee shares	-	NT\$10
2019.12	NT\$10	200,000	2,000,000,000	91,133	911,332,240	Issuance of new restricted employee shares	-	NT\$10
2019.12	NT\$10	200,000	2,000,000,000	91,480	914,801,740	Exercising of employee stock options	-	NT\$10
2020.03	NT\$10	200,000	2,000,000,000	91,585	915,847,930	Issuance of new restricted employee shares	-	NT\$10
2019.03	NT\$10	200,000	2,000,000,000	91,823	918,225,450	Exercising of employee stock options	-	NT\$10
2019.04	NT\$10	200,000	2,000,000,000	91,824	918,237,450	Exercising of employee stock options	-	NT\$10

Note 1: Silergy has 9,900,000 Class A preferred shares; 3,863,666 Class B preferred shares; and 6,818,182 Class C preferred shares. All of these preferred shares have been converted to common shares on August 1, 2012. One preferred share is converted to one common share

Note 2: The shareholders' meeting of Silergy, held on December 30, 2012, resolved to convert the par-value share of US\$0.0002 to NT\$10, repossessing a total of 35,666,872 shares that were already issued, while issuing another 54,000,000 shares at a price of NT\$10. The shareholding proportion of the existing shareholders remains the same even after this change.

April 13, 2020, Unit: Shares

Type of Shares			Notes	
Type of Shares	Outstanding shares	Unissued shares	Total	Notes
Registered common shares	91,823,745	108,176,255	200,000,000	-

Information on the shelf registration system: Not applicable.

(II) Shareholder structure

April 13, 2020, Unit: Shares; %

Shareholder structure	Government agencies	Financial institutions	Other juristic person	Personal	Overseas institutions and foreigners	China investment	Total
Persons	4	70	18	607	515	4	1,218
Number of shares held	866,000	2,631,081	143,458	3,705,833	81,129,637	3,347,736	91,823,745
Shareholding percentage	0.94	2.87	0.16	4.04	88.35	3.65	100.00

(III) Dispersion of equity ownership

April 13, 2020, Unit: Shares; %

Shareholding range	Number of shareholders	Number of shares held	Shareholding percentage
1 to 999	262	29,829	0.03
1,000 to 5,000	469	872,608	0.95
5,001 to 10,000	70	540,847	0.59
10,001 to 15,000	56	732,324	0.80
15,001 to 20,000	29	530,737	0.58
20,001 to 30,000	54	1,346,140	1.47
30,001 to 50,000	42	1,663,918	2.00
50,001 to 100,000	89	6,441,215	7.01
100,001 to 200,000	64	9,011,031	9.81
200,001 to 400,000	38	10,663,127	11.61
400,001 to 600,000	17	8,107,064	8.83
600,001 to 800,000	3	1,873,678	2.04
800,001 to 1,000,000	7	6,423,685	7.00
1,000,001 or more	18	43,587,542	47.47

Note: The Company has not issued preferred shares

(IV) List of major shareholders

(IV) List of major shareholders		
April 1	3, 2020, Unit: the	ousand shares; %
Shares Name of major shareholder	Number of shares held	Shareholding percentage
Wei Chen	7,168	7.81
Morgan Stanley & Co. International Plc	7,086	7.72
Budong You	3,805	4.14
JPMorgan Chase Bank N.A. Taipei Branch in custody for New World Fund Inc.	2,562	2.79
National Westminster Bank Plc as Trustee of St. James's Place Emerging Markets Equity Unit Trust - Wasatch Advisors Inc. as external fund manager	2,406	2.62
GAOLING FUND L.P.	2,119	2.31
UBS Europe SE	2,083	2.27
Norges Bank-fund mgr Zeal Asset Management Limited	2,040	2.22
MAGICAL SQUARE LIMITED	1,992	2.17
SmallCap World Fund Inc.	1,888	2.06

				Unit: NT\$;	Thousand shares
Item		Year	2018	2019	2020 Up to March 31
Montrat note non	Highest		780.00	1,035.00	1,240.00
Market rate per share	Lowest		369.00	420.00	700.00
Share	Average (Not	e 1)	562.28	682.42	1,007.53
Net value per	Before allotm	nent	143.34	162.31	(Note 3)
share	After allotme	nt	136.84	154.81	-
	Weighted ave		88,072	90,029	(Note 3)
Earnings per share (EPS)	Earnings per	Before retrospective application	20.78	25.83	(Note 3)
share (Er S)	share (EPS)	After retrospective application	20.78	25.83	-
	Cash dividen	d	6.52367324	7.5(Note 2)	-
Dividend per	Free	Surplus allotment	-	-	-
share (DPS)	allotment	Capital reserve allotment	-	-	-
	Cumulative u	npaid dividends	-	-	-
Return on Price-to-earnings (P/E) (No		0	27.06	26.42	(Note 3)
investment (ROI) analysis	Price-to-divid (Note 5)	lend ratio (P/D)	86.19	90.99	-
	Cash dividen	d yield (Note 6)	1.16	1.10	_

(V) Prices, net-asset value per share (NAVPS), earnings per share (EPS), and dividend per share (DPS), and related information over the past two years.

1 1

Note 1: Average market price = Total transaction value/ Total transaction volume of the year

Note 2: The Company's board meeting convened on March 18, 2020, passed a resolution to declare a cash dividend of NT\$7.5 per share to shareholders.

Up to the publication date of the annual report, no information has been attested or Note 3: reviewed by a certified public accountant.

Price-to-earnings (P/E) = Average market price per share/Earnings per share (before Note 4: retrospective application) for the year

Price-to-dividend (P/D) = Average market price per share/Cash dividend per share for the Note 5: year.

Cash dividend yield = Cash dividend per share/Average market price per share for the Note 6: year.

(VI) Dividend policy and its implementation

1. Dividend distribution policy stipulated in Article 129 of the Articles of Incorporation

Silergy is currently in growth phase. The Company has requirements for capital expenditure, expansion of business operations, establish robust financial planning systems, and seek sustainable development. The dividend distribution policy of Silergy will be arrived at based on future capital expenditure, budget, and its own requirements; share dividend will be distributed to the stockholders of Silergy in the form of cash and/or shares in place of cash dividend.

In addition to laws governing listed companies, if Silergy had earned net income before tax for the year, it will have to set aside from the net income before tax: (1) a maximum of twenty percent (20%) and a minimum of eight percent (8%) as the compensation to employees (including employees of Silergy and/or affiliated businesses) (hereinafter referred to as "employees' compensation"); and (2) a maximum of two percent (2%) as the directors' remuneration (hereinafter referred to as "directors' remuneration"). Regardless of the aforementioned provisions, if Silergy has any accumulated losses from previous years, it must set aside an equivalent amount to make up for the said losses before allocation to employees and the directors. In addition to the laws of the British Cayman Islands, laws governing listed companies, and provisions of Article 139, employees' compensation and directors' remuneration may be distributed in cash and/or shares after a motion thereof is approved by more than half of directors at a board meeting attended by at least half of the attending directors. For the board meeting resolution on the employees' compensation and the directors' remuneration, said resolution shall, after being voted for in the board meeting. After the approval at the board meeting, it has to be reported to the shareholders during the shareholders' meeting.

For shares of Silergy already registered as an emerging stock or during listing on the Taipei Exchange (TPEx) or Taiwan Stock Exchange (TWSE), in addition to provisions of the Company Act and laws governing listed companies, the board of directors shall, when Silergy has a surplus in the final annual settlement, distribute it using the following method and sequence to propose a profit distribution proposal, and submit the proposal to the shareholders' meeting for approval:

- (a) Set aside a sum to make payments as required by law;
- (b) Make provision for accumulated losses from previous years (if losses exist);
- (c) Set aside 10% in accordance with laws governing listed companies as legal reserve. However, if the legal reserve has reached the paid-in capital of the Company, this restriction shall not apply;
- (d) Set aside a special reserve in accordance with laws governing listed companies or requirements of a competent authority; and
- (e) Add the balance of surplus of the year after deducting amounts for items (a) to (d) to the balance from the undistributed earnings from the previous fiscal period to obtain the surplus available for distribution. The Board of Directors may propose a motion for a dividend payout plan using the surplus available for distribution, and submit the motion at the shareholders' meeting for approval according to laws governing listed companies. The dividend shall be paid once the shareholders vote for the motion. The dividend payout may be in the form of cash dividends and/or share dividend. The sum of the dividend payout shall, without violating the statutory regulations of the British Cayman Islands, be at least ten percent (10%) of the balance of the annual surplus less the amounts in items (a) to (d), and the cash dividend may not be less than ten percent (10%) of the total dividend of the shareholders.
- 2. Dividend distribution proposed (or resolved) for this year

The Board meeting convened on March 18, 2020, passed a motion for the 2019 earnings distribution, allocating cash dividends of NT\$ 686,101,305 (NT\$ 7.50 per share) to the shareholders, and authorized the Chairman to set the record date, the payment date, and other related matters.

- 3. Major changes expected in the dividend policy: None
- (VII) The impact on the company's business performance and earnings per share (EPS) for allotment of free shares proposed at the shareholder's meeting: None.

- (VIII) Compensation for employees, directors, and supervisors
 - 1. Quantity or scope of compensation for employees, directors, and supervisors as prescribed under the articles of association

Please refer to the dividend distribution policy stipulated by Article 129 of the Articles of Incorporation. Silergy has not appointed a supervisor.

2. Accounting treatment for the basis of estimating the amount of the employees' compensation and director's remuneration for this fiscal period, the basis of calculating the number of shares to be distributed as employees' compensation, and for any discrepancy between the actual amount distributed and the estimated figures.

The employers' and directors' remuneration for Silergy is calculated as per the figures stipulated by the Articles of Incorporation of Silergy, and is estimated every year as per this principle. If there are any changes in the amounts after approval of the annual consolidated financial report, they will be treated accordingly and recorded in the accounts of the next fiscal year.

- 3. Status of compensation distribution as approved by the board of directors
 - (1) On March 18, 2020, the board of directors resolved to issue 2019 employees' compensation of NT\$ 210,230,002 and director's remuneration of NT\$ 5,700,000. The above mentions compensations are to be paid in cash.
 - (2) Sum of employees' compensation provided in distributed shares and its proportion of the net income after tax (NIAT) provided in the individual or financial report and of the total sum of employees' compensation of this fiscal period: Not applicable.
- 4. Actual distribution of compensation to employees, directors, and supervisors (including the number, sum, and price of shares distributed), and where there were discrepancies with the approved compensation for employees, directors, and supervisors, describe the sum, the cause, and treatment of the discrepancy:

Meeting of the board of director on March 19, 2019 resolved to distribute NT\$4,900,000 as directors' remuneration and NT\$176,371,650 as employees' cash bonus. There is no difference between the actual distribution and the approved sums

(IX) Repurchase by Silergy of its own shares: During the past fiscal year up to the publication date of this annual report, Silergy has not repurchased its own shares.

II. Corporate bonds: None.

III. Preferred shares: None.

IV. Overseas depository receipts: None.

V. Employee share subscription warrants:

(I) Status of employee share subscription warrants of Silergy that have yet to mature

		1 2		-			5j that have yet to mature				March	31, 2020, Unit	: Shares
Categories of employee share subscription warrants	Date of effective registration	Date of issuance (placement)	Subscribable shares issued	Ratio of subscribable shares issued as part of the total issued and outstanding shares	Exercise period	Method for exercising the warrant	Restrictions on the warrant exercise period and exercise ratio (%)	Number of shares already obtained through exercise of warrant rights (Note 2)	Total value of shares obtained by exercising warrant rights	Number of unsubscribed shares (Note 3)	Subscription price per share of the unsubscribed shares	Proportion of the quantity of unsubscribed shares to total issued and outstanding shares	Impact on shareholders' equity
2008 equity motivation plan		2012/12/28	1,706,289	3.07%	10 years	Issuance of new shares	Two types of restrictions are imposed: A. 100% of stock warrant may be exercised on maturity of a 5-year period. B. Stock warrants are exercised according to performance	1,855,362	NT\$18,553,620	139,700	US\$1.56/share in USD	0.15%	No material impact
2015 Rules for		2015/8/24	2,532,500	3.25%				1,311,290	NT\$13,112,900	1,221,210	NT\$262/ share	1.33%	
issuance of employee	2015/5/11	2015/11/12	150,000	0.19%				60,000	NT\$600,000	90,000	NT\$336.5/ share	0.10%	No material impact
stock warrants		2016/4/6	317,500	0.41%				18,200	NT\$182,000	299,300	NT\$415/share	0.33%	impuot
2016 Rules for		2016/12/13	188,000	0.22%			Period granted & Proportion of exercisable warrant:	35,300	NT\$353,000	152,700	NT\$448.5/ share	0.17%	
issuance of employee	2016/7/12	2017/4/17	639,000	74%			After 2 years (from the 3rd year) 40% After 3 years (from the 4th year) 60%	107,300	NT\$1,073,000	531,700	NT\$513/ share	0.58%	No material impact
stock warrants		2017/6/15	173,000	0.20%			After 4 years (from the 5th year) 80% After 5 years (from the 6rd year) 100%	1,300	NT\$13,000	171,700	NT\$548/ share	0.19%	impact
2017 Rules for		2017/8/11	262,000	0.30%			(Total)	14,600	NT\$146,000	247,400	NT\$591/ share	0.27%	
issuance of	2017/6/19	2017/11/23	787,000	0.90%				56,973	NT\$569,730	730,027	NT\$608/ share	0.80%	No material impact
employee stock		2018/2/7	373,000	0.42%	10 years	Issuance of new shares		16,400	NT\$164,000	356,600	NT\$596/ share	0.39%	
warrants		2018/5/11	78,000	0.09%		new shares		0	NT\$0	78,000	NT\$616/ share	0.08%	
2018		2018/9/28	179,000	0.20%				0	NT\$0	179,000	NT\$550/ share	0.19%	
Rules for issuance of	2018/6/22	2018/11/22	705,250	0.78%			Type A: Period granted & Proportion of	0	NT\$0	705,250	NT\$394/ share	0.77%	No material
employee stock	2018/6/22	2019/3/27	86,250	0.10%			exercisable warrant:	0	NT\$0	86,250	NT\$444/ share	0.09%	impact
warrants		2019/5/20	379,500	0.42%			After 3 years (from the 4th year) 60%	0	NT\$0	379,500	NT\$394/ share	0.41%	
2019		2019/8/12	166,000	0.18%			After 4 years (from the 5th year) 80% After 5 years (from the 6rd year) 100%	0	NT\$0	166,000	NT\$641/ share	0.18%	
Rules for issuance of	2019/6/27	2019/11/29	92,500	0.10%			(Total)	0	NT\$0	92,500	NT\$888/ share	0.10%	No material
employee stock	2019/0/27	2019/12/20	25,000	0.03%			Type B:May exercise 100% after 3 years of allotment	0	NT\$0	25,000	NT\$932/ share	0.03%	impact
warrants		2020/3/18	2,187,000	2.39%				0	NT\$0	2,187,000	NT\$712/ share	2.38%	

Note 1: On December 12, 2012, the Company converted its US share capital to NT\$ share capital. The shares are then shown as NT\$ shares on November 20, 2013.

Note 2: Includes the recapitalization of retained earnings on July 28, 2014; the share capital increased the exercising of subscribable shares by about 19.835%.

Note 3: Unsubscribed shares refer to the issued subscribable shares and the recapitalization of retained earnings on July 28, 2014, and increased share capital by about 19.835%. The quantity also excludes shares that have been exercised or rendered ineffective and terminated.

- 54

(II) Names, acquisition, and subscription of managerial officers who have obtained employee share subscription warrants as well as employees who rank among the top ten in terms of the number of shares obtained via employee stock warrants

March 31	, 2020,	Unit:	Shares;	NT\$;	%
----------	---------	-------	---------	-------	---

ſ					Proportion of		Exercise	d (Note 2)			Not exerci	sed (Note 2)	
		Title	Name	Stock subscriptions obtained (Note 2)	subscribed shares acquired to the total issued and outstanding shares	Subscription quantity	Subscription price	Subscription amount	Number of subscribed shares and proportion thereof as part of issued shares	Subscription quantity	Subscription price	Subscription amount	Number of subscribed shares and proportion thereof as part of issued shares
		General Manager	Wei Chen										
		Co-CEO and General Manager	Budong You				11001 56				US\$1.56		
	vianageriai	General Manager	Michael Grimm	2,045,251	2.23	1,836,795	US\$1.56 US\$0.69	NT\$	2.00	208,456	NT\$262 NT\$513	NT\$	0.23
		Fellow	Jaime Tseng				NT\$262	18,367,950			NT\$394	2,084,560	
	H	VP of Asia Sales	Chih-chung Lu				1110202				NT\$712		
		Chief Financial Officer	Kuan-cheng Pan								IN 1 \$712		
			Xiaolung Yuan								US\$1.56		
			CHAO,CHEN										
			HSIEH,PO-I								NT\$262		
			HSU,HSIAO-JU	-			US\$1.56				NT\$336.5		
	Employee (Note 1)	Employee	SUN,LIANG-WEI	2,054,333	2.23	980,975	NT\$262	NT\$	1.07	1,064,358	NT\$415	NT\$	1.16
	(Note I)		FAN,HUNG-FENG	1	2.23		NT\$336.5	9,809,750			NT\$513	10,643,580	
			Moon, Byongin								NT\$548		
			Chi-tien Li								NT\$394		
			Xiaoming Duan	1							NT\$443.5		
			Chia-wei Liao								1.101010		

Note 1: Refers to non-managerial employees in the top 10 list in terms of the quantity of stock warrants subscribed.

Note: Includes the recapitalization of retained earnings on July 28, 2014 and subscribable shares that increased the share capital by about 19.835%.

VI. New restricted employee shares:

- 56 -

(I) Implementation state of new restricted employee shares

March 31, 2020, Unit: Shares; NT\$; %

Categories of new restricted employee shares	2	018 Issuance of New Re	stricted Employee Shar	es	2019 Issuance of New Restricted Employee Shares					
Date of effective registration		June 22	2, 2018		June 27, 2019					
Date of issuance	September 28, 2018	November 22, 2018	March 27, 2019	May 20, 2019	August 12, 2019	November 29, 2019	December 20, 2019	March 18, 2020		
Number of new restricted employee shares issued	61,550	112,980	75,000	50,470	97,230	35,820	47,331	104,619		
Issued price		Issued a	at NT\$0			Issued	at NT\$0			
Proportion of new restricted employee shares issued as part of total equities that have been issued at the time of issuance (%)	0.07	0.13	0.08	0.06	0.11	0.04	0.05	0.11		
	since grant date, and new restricted employ 100% of the new rest 2. 50,000 shares will be since grant date, and new restricted employ 100% new restricted The Company's operation the year before the vesti- industry, namely Media Corp., in the same year.	ricted employee shares. issued for Type B. Emp is still employed by the G yee shares, and the Comp employee shares. onal goals refer to the Co ing date, not lower than to Tek Inc., Novatek Micro	Company on the vesting pany has met its operation loyees who have been e Company on the vesting pany has met its operation ompany's gross margin a he average standard of electronics Corp. and R	g date after allotment of onal goals, will be given employed for three years g date after allotment of onal goals, will be given and operating margin for companies in the same tealtek Semiconductor	 since grant date, and is still employed by the Company on the vesting date after allotment of new restricted employee shares, and the Company has met its operational goals, will be give 100% of the new restricted employee shares. 2. 70,000 shares will be issued for Type B. Employees who have been employed for three years since grant date, and is still employed by the Company on the vesting date after allotment of new restricted employee shares, and the Company has met its operational goals, will be give 100% new restricted employee shares. or The Company's operational goals refer to the Company's gross margin and operating margin for 					
Restrictions and privileges for receiving new restricted	create, or dispose of t 2. New restricted emplo for share allotment in increase, nor has voti 3. After issuing new res to a trustee or custodi		yee shares in any way. o meet the vesting condi- eligible for dividend pa allotted to the employee e contractual terms; pri-	itions may be eligible yout or cash capital e, it should be submitted or to fulfilling the	create, or dispose of 2. New restricted emplo for share allotment in increase, nor has vot 3. After issuing new res to a trustee or custod	the new restricted employ oyee shares that are yet the n Silergy, but may not be ing power in Silergy. stricted employee shares lian in accordance with the	mployee may not sell, plo oyee shares in any way. o meet the vesting condit e eligible for dividend pay allotted to the employee. he contractual terms; prior r any reason or using any	tions may be eligible yout or cash capital , it should be submitted or to fulfilling the		
satekeeping of new restricted	After issuance of the ne trustee or custodian in a employee may not, for a	w restricted employee shas per the contractual terr any reason or using any r	ns; prior to fulfilling the nethod, seek their return	e vesting conditions, the n.	After issuance of the new restricted employee shares, the employee shall submit them to a					
Action for handling allotments or subscription to new shares by employees who are yet to meet the prerequisite conditions	without pay, Silergy s meet the vesting cond 2. New restricted emplo	as voluntarily resigned, l shall recover, at no cost t litions. oyee shares that are yet to sliergy, but may not be	o it, any shares issued to meet the vesting condi	o him/her that are yet to itions may be eligible	ave 1. When an employee has voluntarily resigned, been dismissed, or severed, or applied for without pay, Silergy shall recover, at no cost to it, any shares issued to him/her that are meet the vesting conditions.					

Categories of new restricted employee shares	2	018 Issuance of New Re	estricted Employee Share	es	2	019 Issuance of New Re	estricted Employee Share	es
	 the shares without any 4. Silergy will repossess shares that are yet to n of issuance. 5. Shares free from restr of shares or dividend prior to the temporary issuance of bonus sha date for cash capital in equities, and during a 	es, prior to meeting the ermination of proxy auth y compensation. and terminate without a meet the vesting condition rictions will not have void despite an employee sat y share transfer suspensi- res, book closure date for ncrease to one business period of capital reduct	norization of Silergy, the any compensation any monspursuant to the cond ting power or privileges isfying vesting condition on in accordance with la	company will repossess ew restricted employee litions in the regulations related to distribution ns 15 business days w, book closure date for vidend, or book closure late for issuance of	 on the expiration or termination of proxy authorization of Silergy, the company will reposse the shares without any compensation. Silergy will repossess and terminate without any compensation any new restricted employed shares that are yet to meet the vesting conditions pursuant to the conditions in the regulation of issuance. Shares free from restrictions will not have voting power or privileges related to distribution of shares or dividend despite an employee satisfying vesting conditions 15 business days prior to the temporary share transfer suspension in accordance with law, book closure date for issuance of bonus shares, book closure date for distribution of cash dividend, or book closure date for cash capital increase to one business day prior to the record date for issuance of equities, and during a period of capital reduction to one day prior to the first trading day of 			
Quantity of new restricted employee shares that have been recovered or repurchased	1,000	te of capital reduction.	-	-	-	ate of capital reduction.	-	-
Quantum of new restricted shares extinguished	60,550	112,980	75,000	-	-	-	-	-
Quantum of new restricted shares not yet extinguished	-	-	-	50,470	97,230	35,820	47,331	104,619
Proportion of new restricted shares remaining restricted as part of total equities issued	-	-	-	0.05	0.11	0.04	0.05	0.11
Impact on shareholders' equity	Calculated according to of issuance. The impact has limited effect on the	of dilution on the earnin			ne Calculated according to the stipulated vesting periods of circulating shares of Silergy at the tin of issuance. The impact of dilution on the earnings per share (EPS) of Silergy is limited, and has limited effect on the shareholders' rights.			

(III) Name of managerial staff and top 10 employees who have acquired new restricted employee shares, and the state of acquisition

March 31, 2020, Unit: Shares; NT\$; %

		New	Proportion of new		Restri	ctions lif	ted		Restrictio	ons not li	fted		
Title	Name	restricted employee shares acquired	restricted employee shares issued as part		Issue price	Issue amount	Proportion of shares no longer restricted as part of total equities issued	Quantum of shares still restricted	Issue price	Issue amount	Proportion of shares remaining restricted as part of total equities issued		
Managerial VP of Asia officer Sales	Chih-chung Lu												
	Yung-chiang Chen												
	Wei-Kuei Chi												
	Pang-pen Hsieh												
	Ai-chun Hsi	731,950	0.80	693,150	NA		0.75	38,800	NA		0.04		
Employee (Note) Employee	Tsui-man Liang	/51,950	0.80	095,150	INA	-	0.75	30,000	INA	-	0.04		
(Note)	David Timm	-											
	Chia-wei Liao												
	Mei-chun Ko												
	HK Lee	1											
	Tsaiyu Chen												

Note: Refers to non-managerial employees in the top 10 list in terms of new restricted employee shares issued.

85 н

- VII. Status of mergers and acquisitions or issuance of new shares for the purpose of acquiring the shares of another company: None.
- VIII. Implementation of capital allocation plans: Up to the quarter preceding the date of printing of the annual report, Silergy has no uncompleted public issue or private placement of securities or where the benefits of the plan have yet to be realized.

Chapter V Business operations

I. Business description

- (I) Business scope
 - 1. Major details of business operations

The Company is primarily engaged in research, development, design, and sales of power management IC. Its products have a wide range of applications and are mainly find application in the field of consumer electronics and industry, including LED lighting, tablet computers, notebook computers, solid-state drives, video surveillance systems, servers, digital set-top boxes, smart phones, televisions, LED backlight modules, routers, mobile power sources, and smart meters.

2. Business proportion of major products

End-user application of products from the Company can be divided into four main categories: consumer products, industrial products, computer products, and communication products.

							1	Unit:	NT\$ thousar	nd; %
Major maduata	2015		2016		2017		2018		2019	
Major products	Amount	%	Amount	%	Amount	%	Amount	%	Amount	%
Consumer product	1,924,850	41	3,033,630	42	3,885,624	45	4,199,016	45	4,634,446	43
Industrial product	1,752,037	37	2,836,982	40	3,307,172	38	3,695,146	39	4,095,557	38
Computer product	817,452	18	916,040	13	1,036,848	12	1,162,125	12	1,508,889	14
Communication product	206,642	4	352,252	5	369,592	4	357,873	4	538,889	5
Total	4,700,981	100	7,138,903	100	8,599,237	100	9,414,159	100	10,777,781	100

3. Current products (services) offered by the Company

Power management IC is the main product currently offered by the Company. The product is widely used in consumer electronics, industrial, computer, and communication products Silergy provides different kinds of chips for the power structure of end-user products. For example, Silergy provides battery charge management chips, DC to DC conversion chips, overcurrent protection chips, LED backlight driver chips, and PMUs for tablets. Silergy provides LED lighting driver chip for LED lighting. For set-top box, Silergy provides AC to DC conversion chip, DC to DC converter chip, over-current protection chip, etc. For smart meters, Silergy provides System on Chip (SOC) with Energy measurement IC.

4. Development projects for new products (services)

Silergy will continue to invest in developing new generation of products and technologies, including new generation of semiconductor manufacturing processes, new generation of digital control solutions, wireless charging, related applications of the Internet of Things, automotive supplies and related applications of major home appliances. Silergy will update process technologies of its existing products and develop new patents to create power IC products with higher efficiency, smaller size, and fewer peripherals. These new products can then be used in applications with higher performance requirements while attaining competitive advantage over other businesses within the same industry.

- (II) State of the industry
 - 1. Current state and development of the industry
 - (1) Summary of the current state of semiconductor market and IC design industry

The semiconductor industry is a key sector for industrial equipment, computers, network communications, and consumer electronics, and is currently a basic industry that supports developments in other related fields. In response to active developments in computer, communication and consumer (3C) products as well as demands for smart, low-power industrial solutions, shorter product life cycles, and faster performances, the Company has diversified its operations and increased product development to expand the product portfolio. Release of new products, replacement of older models, and market growth will increase the requirements for the semiconductor industry and contribute to the growth of the market.

The semiconductor supply chain in Taiwan is maturing rapidly with specialization in up, mid and downstream operations of the industry that provide an excellent environment for developing the IC design sector and allow IC design houses to focus on design of IC fabrication to be subcontracted to wafer foundries to create IC wafers. After front-end testing, the tested wafers can be transferred to a packaging company for singulation and packaging. The packaged IC then undergoes back-end testing at a professional testing plant to complete the final product.

IC components can be divided into two major categories: digital logic IC and analog IC. A digital IC uses a non-continuous method for signal transmission (0 and 1) and is often used for processing digital information such as computation, control, and storage. Digital IC has advantages in dimension, speed, and power consumption (and thus is processdriven). An analog IC, on the other hand, is often in charge of processing continuous analog signals collected from the natural environment, including light, heat, electricity, speed, and pressure. It serves as a bridge between various sets of physical information and a digital electronic system, and requires collaboration in process, circuit design, and physical specifications of the semiconductor component. Equilibrium must be attained between chip performance and cost, and the resulting balance will determine the final quality that can be achieved by the digital product. Therefore, component characteristics will be considered more important for analog IC (and thus is design-driven). Key properties include reliability, stability, power consumption, power conversion performance, and voltage, and current control abilities.

(2) Power-management IC

Due to growing concern for environmental protection and energy saving, interest has spurred in energy-saving technologies currently making it a major area of development for the Company. Analog IC is indispensable and has a critical role in power-management ICs (PMIC) used during system operations to control current and voltage supply to ensure that both are within ideal ranges. Power-supply device quality will directly affect the service life of an electronic product. Recent development in power-supply devices has focused on smaller size, power efficiency, and durability. The key to achieve these targets for the products lie on how to achieve high efficiency (high performance), high voltage stability, and low noise interference in the power supply. All of these ICs that participate in control functions are called "power control and management analog ICs." The market maintained a moderate growth every year. Consumer electronics, network communications, mobile internet are the most important markets these days.

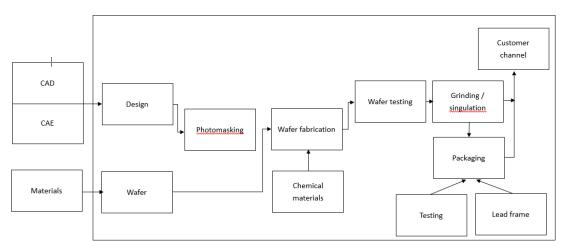
The power-management unit (PMU) is a highly integrated power management solution designed for portable and mobile applications. Multiple power management devices that are traditionally separate from each other can be integrated within a single package to enhance power-conversion performance, reduce power consumption, and the number of components in a single product to adapt to smaller board spaces. PMU integrates as many power channels as possible within a limited volume. Based on the requirements of each subunit, it provides highly efficient power supply, clean power with low noise, or power-on sequence control required for the system, making it the preferred choice for system power supply.

Rapid developments have been made in recent years in smart phones, tablets, and smart TVs. Overall, the end market for smart products will continue to grow rapidly. The market demand of PMU has a chance to achieve a high developing trend than what the market previously expected.

Development trends in smart terminals and products include larger screens, thinner sizes and light weights, as well as smaller battery sizes. There is also a demand for longer battery life while maintaining current battery capacities. To meet these demands, smart power management will become indispensable in addition to improvements to IC power consumption. The PMU market is therefore expected to have excellent developments in the future.

2. Correlation with up, mid, and downstream industries

The Company is a fabless IC design house and is positioned at the very upstream section of the IC industry as well as the industrial value chain. To obtain the final product, additional IC production processes such as masking, fabrication, packaging, and testing as well as final product assembly are necessary. Major overseas companies are often integrated device manufacturers (IDM) that integrate up and downstream processes of design, fabrication,



packaging, testing, and assembly of product systems. The Company has a size comparable to the average IC design house in Taiwan, where the industrial supply chain is segmented into up and

downstream processes, with individual companies specializing in each of the processes to derive benefit from the division of labor. The tested final product is then sold to a product system assembly company to create the desired product system. Unlike other IC design houses that are completely reliant on the technologies of the wafer foundry or packaging company and therefore limited to the production techniques of other companies, the Company has developed its own semiconductor fabrication, packaging, and independent testing technologies that are then outsourced to other companies. The Company therefore has a virtual IDM business model. Its proprietary processes offer both long-term technical and cost advantages, and help delay infringement by competitors to protect the profitability of its new products.

3. Trends in the development of various products

Power management IC (PMIC) is the most fundamental and critical analog IC product. Power management has always been one of the most popular markets in the semiconductor industry. A PMIC is considered a key component for every electronic product and relates to the technical field of high power analog circuits. PMIC is primarily used to provide an electronic product with stable and suitable voltage and current and directly affects the usage life of the electronic product. Constant integration of consumer electronic products, emergence of smart industrial products, and demand for low power consumption resulted in gradual development of shorter product life cycles, lower power consumption, lightweight, smaller sizes, and integration of more and more functions in terminal devices. To meet these demands, key issues that must be addressed by a PMIC include capability for improving power-system efficiency and reduction in IC component packaging size to minimize the area occupied on the printed circuit board (PCB). As CPU performance continues to improve, power stability and voltage precision become increasingly important. Additionally, higher levels of integration not only reduce the number of components, but also provide other benefits that include reduced system level power consumption, improved system reliability and quality, enhanced production yield, and lower production cycle time that translates into reduced cost.

Due to growing concerns for environmental protection and energy conservation issues, energy-saving technologies have currently become an important area of development. PMIC therefore plays a critical and indispensable role in this field. In addition to demand for low power consumption and ultra-low passive power consumption, energy-efficient and lead-free packaging processes became key requirements for environmental protection, low energy, and other green concepts. PMIC manufacturers must therefore consider restrictions imposed by statutory regulations for environmental protection. Compliance with environmental protection laws and green energy requirements will therefore be a major direction of development in PMIC designs.

4. Competition

The Company focuses on PMIC design and development. The following is an analysis of competing product series offered by PMIC design companies in other countries and Taiwan that are similar to those offered by it:

Competitors	Major competitors				
Product project	Overseas	Taiwan			
PMIC	TI、Maxim、ON semi、ADI	On-Bright Electronics, Global Mixed-mode Technology Inc., and Leadtrend Technology			

In comparison with fellow competitors in the same industry from Taiwan, who tend to offer analog products to computer markets dominated by European and American suppliers, Silergy has been offering proprietary products featuring high efficiency, high levels of integration, and small sizes designed for emerging consumer products and industrial products instead, since its establishment. Examples include low-energy consumption set-top boxes and notebook computers that require long battery life and smaller, thinner dimensions, as well as LED lighting markets that demand high performance and long service life. After gaining the customer's confidence in product quality and service for these 10 years since established, the Company then expanded research and development efforts to other products and technical fields. Clear product positioning policy and its rapid and effective decision-making processes allow the Company to create an adequate product portfolio. No competitor from Taiwan in the same field of analog IC is able to match the scope of the product portfolio offered by the Company. In terms of product performance, most analog IC design houses are subject to process and technical restrictions as they outsource wafer fabrication and IC packaging to other companies. As a result, such companies offer product features with low levels of differentiation. Silergy has its own wafer process, packaging process, as well as testing and development technologies. The patents that we currently own involve processes, electronic components, packaging, control strategies, current configuration, system framework, etc., and have successfully moved into mass production. Exclusive patents and technologies owned by the Company relate to: ability to reduce the IC chip area and number of external components, and helping to improve the precision for voltage/current control and enhance the reliability and stability of circuit performance; reduce the switching resistance to help lower power loss, alleviate heat dissipating requirement, improve conversion ratio, and extend battery life; increase switching frequency to help reduce the circuit volume and mass, and accelerate response speed, allowing a product to achieve lower circuit costs, faster design processes, and enhanced performance. Products of the Company are therefore more competitive

The main business team of Silergy comes from the Silicon Valley in the United States, and has many years of experience working with global leaders in the same field, providing a strong foundation in technical innovation. Silergy has established business centers in Korea, Taiwan, and China, and therefore enjoys cultural and ethnic advantage when pursuing business expansion in the Asia-Pacific region, and is also able to offer local technical support and product development projects. As Silergy expands, new business units will be established in the US, Japan, and India. The Company has adopted a fabless IC design house business model. As it has developed a large number of key technologies independently, it is able to shorten new product

development cycle times. Continuous production process improvements also effectively reduced costs enabling it to earn higher profit margins.

(III) Technologies and recent R&D efforts

1. R&D investments made in the most recent fiscal year up to the publication of this report

				Unit: N7	۲\$ thousand; %
Item	2015	2016	2017	2018	2019
R&D expenses	614,684	1,009,598	1,167,951	1,398,259	1,609,810
Consolidated net revenue	4,700,981	7,138,903	8,599,237	9,414,159	10,777,781
As a proportion of consolidated net revenue	13.08	14.14	13.58	14.85	14.94

2. Successfully developed technologies or products

Year	R&D results	Description
2009	 First in the industry to realize 6V/2A high-performance and high-power- density synchronous step-down modulator in an SOT23 package. First in the industry to realize 6V/3.5A high-performance high- power-density synchronous step- down modulator in a DFN 3x3 	The product is provided with an SOT23 package, making it the smallest 2A DC/DC product in the industry. It is often used in settop boxes, notebook computers, LCD television, switchboards, and other electronic products. The product is provided with a DFN 3x3 package, making it the smallest 3.5A DC/DC product in the industry. It is used in notebook computers, switchboards, smart TV, and other electronic products.
	 ackage 1. First in the industry to realize 16V/2A high-performance high-power-density synchronous step- down modulator in an SSOT23 package. 	The product is a 16V/2A high-performance high-power-density synchronous step-down conversion in an ultra-small SSOT23 package, and is used in set-top boxes, notebook computers, LCD television, switchboards, and other electronic products.
	 Smallest dual-channel 6A smart current-limit switch package (DFN 2x2) in the industry 	The product is the smallest dual-channel 6A smart current-limit switch (DFN 2x2) in the industry, and is used in servers, notebook computers, and other electronic products.
2010	3. First in the industry to realize 30V/1.2A high-performance high- power-density synchronous step- down modulator in an SOT23 package.	The product achieves 30V/1.2A high-performance high-power- density synchronous step-down conversion in an ultra-small SOT23 package, and can be used in set-top boxes, switchboards, mobile televisions, and other electronic products.
	4. Smallest 6V/6A high-performance high-power-density synchronous	The product is the smallest 6V/6A high-performance high-power- density synchronous step-down modulator package (DFN 3X3) and is used in smart LCD TV, notebook computers, and other electronic products.
	5. First in the industry to realize a 30V/2A buck-boost MR16-LED driver in an SOT23 package	The product is the first 30V/2A buck-boost MR16-LED driver in an SOT23 package, and is used for display-case LED lighting and in other similar settings.
	performance isolated single-stage	The product is the first high-performance isolated single-stage PFC primary quasi-resonant control LED driver released in the industry, and is used in various types of LED lighting like LED light bulbs and T-type lighting.
2011	 First in the industry to provide a non- isolated PFC quasi-resonant control buck-boost LED driver Smallest 6V/6A high-performance 	The product is a high-performance non-isolated PFC quasi- resonant buck-boost LED controller and can be used in various types of LED lighting like LED light bulbs and T-type lighting. The product is the smallest 6V/6A high-performance high-power-
	high-power density synchronous step-down modulator package (DFN 2x2) in the industry	density synchronous step-down modulator package (DFN 2X2) and is used in high-definition set-top boxes, LCD TV, notebook computers, switchboards, and other electronic products.

Year	R&D results	Description
	4. High-performance non-isolated PFC	The product is a high-product non-isolated PFC quasi-resonant
	quasi-resonant control step-down	step-down LED driver and is used in various types of LED
	LED driver	lighting like LED light bulbs and T-type lighting.
	5. First in the industry to realize $\frac{18}{2}$	The product is an 18V/2A high-performance high-power-density
	18V/2A synchronous step-down modulator in an SOT23-6 package	synchronous step-down modulator in an ultra-small package (SOT23-6), and is used in LCD TV, switchboards, and other
	modulator in an 50125-0 package	electronic products.
	6. First in the industry to realize	The product is a 30V/6A high-performance high-power-density
	30V/6A synchronous step-down	synchronous step-down modulator in an ultra-small package
	modulator in a DFN 4x3 package	(DFN 4x3), and is used in LCD TV, smart displays, and other
		electronic products.
	7. First in the industry to provide a	The product is the first single-stage isolated PFC primary quasi-
	single-stage isolated PFC primary	resonant LED driver realized in the ultra-small SOT23 package released in the industry, and is used in various types of LED
	an SOT23 package	lighting like light bulbs and T-shaped lighting.
	1. First in the industry to realize a non-	The product is the first high-performance non-isolated PFC quasi-
	isolated PFC quasi-resonant control	resonant step-down LED controller realized in the ultra-small
	step-down LED driver in an SOT23	SOT23 package and is used in various types of LED lighting like
	package	LED light bulbs and T-type lighting.
		The product is an ultra-high-performance high-power-density
	step-up modulator in an SC70 package	synchronous step-up modulator realized in an SC70 package and
	package	can be used in a battery power supply system for applications like portable healthcare systems.
	3. Smallest 6V/3A synchronous step-	The product is the smallest 6V/3A high-performance high-power-
	down modulator package (DFN 2x2)	density synchronous step-down modulator package (DFN 2X2)
	in the industry	that can be used in notebook computers, switchboards, and other
		electronic products.
	4. First in the industry to realize a non-	The product is the first high-performance non-isolated PFC quasi-
2012	isolated PFC quasi-resonant control buck-boost LED driver in an SOT23	resonant buck-boost LED controller realized in the ultra-small
	package	SOT23 package that can be used in various types of LED lighting, including LED light bulbs and T-type lighting.
	5. First in the industry to provide a	The product is the first high-performance primary control quasi-
	high-performance primary quasi-	resonant operation flyback constant voltage output controller
	resonant operation flyback constant	released in the industry, and can be used in an AC/DC adapter
	voltage output controller	power source, battery charger power source, and other products.
	6. High-performance smart	The product is a high-performance smart synchronous $A = A = A = A = A$
	synchronous rectification driver	rectification driver that can be used in AC/DC adapter power source, etc.
	7. Smallest 5-channel 12C control	The product is the smallest 5-channel 12C control high-
	synchronous step-down modulator	performance high-power-density power management IC (PMIC)
	module package in the industry	in QFN 4x4 package, and can be used in a solid-state drive and
		other electronic products.
	1. Smallest high- performance 6A	The product is provided in the DFN 2x2 package, the smallest
	input/6V output synchronous step-up IC package (DFN 2x2) in the	package in the industry, and offers an efficiency of at least 95%. It can be used in large-capacity mobile power supply, tablet
	industry	computers, etc.
	2. First synchronous step-up smart-	The product is the first synchronous step-up charging IC released
2013	charging IC in the industry	in the industry, offering a maximum output current of 6A. It can
2015		be used to charge a 2-cell Li-ion battery and has an area that can
		be packaged within DFN 3x3. Can be used for high-end DSC and
	3. First in the industry to realize a high-	mobile power supply. The product is the smallest built-in high-voltage MOS LED driver
	voltage MOS LED driver IC in an	IC in the industry, and can be used in low-power LED light bulbs.
	SOT23 package	
	1. Industry's first silicon-controlled	The product is the first compatible silicon-controlled light-
	light-modulating MR16 driver IC in	modulating MR16 LED driver IC (in QFN 4x4 package) released
2014	the industry	in the industry.
	2. Released industry's first 30V, 15A	The product is the first completely integrated large current
	synchronous step-up IC in DFN 4x4 package	synchronous step-up IC in the industry, and allows a maximum input current of 15A and a maximum output voltage of 30V. It
	package	imput current of 15A and a maximum output voltage of 50V. It

Year	R&D results	Description
		can be used in high-capacity mobile power supplies and high-end
		portable consumer electronic products.
2015		The product is the smallest motor driver IC in the industry, and
	IC in an SOT23 package	can be used to drive small motors in Internet of Things (IoT) applications.
	2. Released industry's first-high performance MOS built-in 6.78 MHz wireless charging emitter IC in the industry.	The product is the first high-performance MOS built-in 6.78 MHz wireless charging emitter IC of the industry.
2016	 Released industry's smallest SOT23 package embedded with 500V MOS, equipped with PFC dimmable LED driver IC. Released industry's first dual-output 	The product is the smallest Triac light-modulating LED driver IC in the industry, and is provided with high performance and high PF. Applicable for various LED light bulbs compatible with a Triac light modulator. The product is the smallest dual-channel DC/DC IC package in
	DCDC IC in SOT23 package.	the industry, and can be used in electronic products requiring a small size, such as SSD and USB Dongles.
2017	 Released industry's first non- inductive, high-efficiency Triac dimmable driver IC. 	This product is the first non-inductive high-efficiency Triac dimmable driver chip in the industry. It is applied to LED lighting products.
	buck converter IC in QFN4x4 package.	Industry's smallest 28V/10A four-switch fully integrated buck converter chip in an QFN4x4 package in the industry. It is applied to high end USB PD products.
	3. Industry's smallest 3.2x3.2 high- efficiency SSD PMIC.	This product is the smallest packaged and high efficiency product and mainly applied to SSD in the industry.
	4. Industry's smallest QFN4x4 20W power bank PMIC.	This product is the smallest 20W fully integrated PMIC in the industry. It is used in power bank for cellphone and has chips with fast charging.
	5. Industry's smallest 5A switch IC with reverse insertion, over-voltage and over-current protection in QFN2x2 package.	The product is industry's smallest switch protection component, which can prevent reverse insertion and equipped with over- voltage and over-current protection. The product can be used in a wide range of applications such as computers, SSD, etc.
2018	1. Released industry's smallest single IC, single-inductor, 5-output smart dimmable LED driver IC in QFN5X5 package.	Released industry's smallest single IC, single-inductor, 5-output smart dimmable LED driver IC in QFN5X5 package.
	 Industry's first non-inductive, non- MLCC, high-efficiency Triac dimmable driver IC. 	Industry's first non-inductive, non-MLCC, high-efficiency Triac dimmable driver IC.
	 IOT buck DCDC IC with ultra-low static power dissipation, 0.5A current in DFN2x2 package. 	IOT buck DCDC IC with ultra-low static power dissipation, 0.5A current in DFN2x2 package.
	4. Industry's first single IC 60W PD buck-boost DCDC IC in QFN5X5 package	Industry's first single IC 60W PD buck-boost DCDC IC in QFN5X5 package.
2019	1. Industry first high efficiency 30W isolated charge pump fast charger IC.	The world's first 30W isolated charge pump IC uses Silergy's isolated charge pump circuit and Gen3 technology platform, providing smartphones with reliable, highly efficient, and fast charging.
	2. Industry leading miniLED driver IC for high quality display applications.	Industry-leading Mini-LED driver IC uses Silergy's proprietary Gen3 technology platform to integrate 8x72 mini-LED driver circuit, obtaining high precision driving current and providing high-quality visual displays for notebook, tablet PC, and VR applications.

- (IV) Long and short-term business development plans
 - 1. Short-term development strategy and plan
 - (1) R&D strategies and plans
 - A. Improve voltage and current capacities and continue to revise design processes; monitor market trends and customer requirements to further expand market share of product applications.
 - B. Leverage power management related technologies and knowledge acquired and continue to develop PMIC related products; upgrade products to improve market position.
 - (2) Marketing strategies
 - A. Continue to expand markets in China, Taiwan, and Korea, and continue to develop markets in Japan, India, Europe, and the US.
 - B. Combine R&D technologies of the Company and customer requirements to provide comprehensive technical support; make use of distributor marketing network to improve the market share of the products.
 - (3) Production strategies
 - A. Leverage the unique specializations of the semiconductor sector in China and Taiwan and provide flexible and customizable processes to meet special customer requirements and improve customer satisfaction.
 - B. Continue to pursue healthy relationship with wafer fabs and packaging and testing companies to maintain proper understanding of outsourcing arrangements, ensure access to production capacities, and monitor product delivery to meet customer requirements and offer related services.
 - (4) Operations and financial strategies
 - A. Enhance employee training, inspire competence and potential, and improve management performance.
 - B. Prioritize employee welfare policy, and implement bonus sharing and performance bonus schemes to raise employee morale and strengthen corporate identity.
 - 2. Long-term development strategy and plan
 - (1) R&D strategies and plans
 - A. Include market applications and requirements to provide a comprehensive product portfolio; use IC design experience, integration technologies and capabilities to expand the scope and depth of various product series; develop other high-end products to diversify products and satisfy the customer's need for total solutions.
 - B. Continue to develop key technologies and patents, and develop next generation products that correspond to industrial trends and developments to secure leading position for the products.

- C. Actively develop other analog products and production technologies to provide customers with more one-stop services.
- (2) Marketing strategies
 - A. Actively engage in new product platform R&D, expand overseas locations, and improve local services. Seek strategic partnership and opportunities with system companies to expand into different fields to improve sales.
 - B. Pursue continuous product upgrades to elevate the products as leading solutions in the PMIC market and build a brand image of a global technology leader.
- (3) Production strategies
 - A. Form long-term partnerships with upstream wafer fabs and packaging and testing companies to acquire strategic partners, jointly develop production processes with specialized functions, reduce production costs, and develop quality, multifunctional, and competitive products.
 - B. Continue to enhance planning and control over production sites, production capacities, and quality with key customers to improve customer services.
- (4) Operations and financial strategies
 - A. Promote globalization concepts and build global business management competencies; actively train and develop global business professionals to become a multi-national corporation.
 - B. Strengthen risk control and management, and enforce a stable, highly effective, and flexible business policy.

II. Market, production, and sales

- Market analysis (I)
 - 1. Areas of sales (provision) of primary products (services)

								U	nit: N	NT\$ thousan	ıd; %
	Year	2015		2016		2017		2018		2019	
Area of sales		Amount	%	Amount	%	Amount	%	Amount	%	Amount	%
Domestic sales		-	-	-	-	-	-	-	-	-	-
Export (Asia)		4,700,981	100	7,138,903	100	8,599,237	100	9,414,159	100	10,777,781	100
Total		4,700,981	100	7,138,903	100	8,599,237	100	9,414,159	100	10,777,781	100

2. Market share

> The Company is primarily focused on the design, R&D, testing, and sales of PMIC for various types of electronic products, and is therefore a specialized analog IC design house. It is also one of the few IC design houses in the world that is able to provide highvoltage, large-current IC in small packaging. Its products find application in power-supply products for consumer electronics, computers, communication, and industrial applications for devices that include: tablet computers, LED TV, LED lighting, set-top boxes, digital cameras, notebook computers, solid-state drives, smart phones, smart TV, video surveillance systems, smart meters, and other power-supply products for various fields. It

has R&D teams for IC design technology and systems technology as well as design capabilities for wafer fabrication and packaging technology that are well ahead of competitors in the same industry. It is able to customize customer specifications to resolve compatibility issues, providing products that offer three advantages—low power consumption, excellent heat dissipation, and small size.

- 3. State and growth of market supply and demand
 - (1) LED lighting

LED products have advantages that include reduced power consumption, lower heat dissipation, small size, long service life, and fast reaction rate. When compared to traditional lighting, LED lighting products provide significant advantages in terms of efficiency and generate significant energy saving benefits.

As traditional lighting companies accelerate their expansion into the LED lighting segment, leading multinational companies are able to secure cost and product advantages via OEM and ODM while leveraging their own advantages in channels and branding. The market structure of LED light bulbs/light tubes is likely to assume a centralized position in the future. Since the Company has acquired the LED lighting business of NXP in 2016, it was able to improve LED lighting technologies, provide a more comprehensive LED product range, and accelerate integration of LED lighting technologies, its customers, and the relevant sales channels.

(2) SSD

Traditional hard-disk drives (HDD) have a long history of development. In terms of storage space, transmission speed, and cost considerations, most corporations often prioritize HDD as their option for information storage. The working principle of traditional HDD is to induce magnetic changes to a disc platter electro-magnetically to store information digitally on the latter. However, traditional HDD are mechanical structures and its operations are often subject to metal fatigue, collision, wear, and other similar issues, and are thus more prone to damage and are difficult to repair. HDD also tends to be larger and heavier as well. Solid-state drives (SSD), on the other hand, are able to address most of the issues faced by HDD. The structure of an SSD is similar to that of memory cards and flash drives, and is internally provided with NAND Flash and control chips for operations. The simple structure and absence of mechanical components or operating principles meant SSD often achieves better speed and power consumption compared to a traditional HDD. Storage devices developed using NAND Flash components tend to be thinner, smaller, vibration resistant, and easy to carry about, and are thus able to replace HDD as the latter is difficult to miniaturize. As prices of primary components fall, and as the number of companies investing in the R&D of SSD main controller IC continues to grow, SSD controller performance is expected to increase, thereby helping to improve SSD's market penetration.

The global NAND Flash market benefits from the increasing number of product applications and demands for higher storage volumes. This allows the NAND Flash market to attain better growth compared to the entire memory market. Since its use in DSC, smartphones, and tablets, the market for SSD in notebooks (NB) has increased providing great potential for the global NAND Flash market. Storage devices that use NAND Flash components are able to satisfy 3C product requirements that include small size, vibration resistance, and portability. Production processes are becoming increasingly streamlined, helping to reduce NAND Flash costs, allowing such devices to enter the PC SSD market that offers great potential as well as high levels of price sensitivity. The biggest beneficiaries of this trend are global firms capable of controlling the sources of NAND Flash, the critical component of SSD.

In addition to increased demand for SSD from Ultrabooks, the demand from cloud computing is also increasing significantly, especially since it offers faster speeds and lower power consumption compared to traditional HDD.

(3) Tablet computers

Tablet computers feature touch control, rapid power-on, and extended usage times, and offer other advantages by providing a reading mode that is similar to traditional reading. Since it was released, tablet computers proved to be extremely popular amongst consumers. More and more consumers are thus expected to use tablet computers to meet their gaming, internet browsing, and social networking needs.

(4) Smart TV

Smart TV integrates computer functions into a TV set, allowing it to connect to the Internet and combine a family TV set with the worldwide web. A user can easily acquire Internet content from the TV or browse for Internet entertainment channels or a wide variety of Internet media resources. Upon release, smart TVs have proved to be extremely popular amongst consumers. Next generation tablet computers use higher resolution TFT screens, more powerful CPUs, and additional communication functions, all of which have increased the demand for large current and multifunctional powersource ICs.

(5) Smart meters

The Company has acquired the smart watch and power efficiency and monitoring business unit of Maxim in 2016. The product portfolio offered mainly involves power performance and management applications for smart meters and Internet of Things (IoT). Smart meters play a key role in smart power grids and provide important functions in energy conservation. Such devices are widely used in North America and China, and substantial opportunities for growth are offered in Europe, India, and South American markets. Power performance monitoring IC also offers a great potential for development in performance management in a future IoT network. This acquisition of smart meters and power-monitoring ICs from Maxim included 70 patents and licenses of pioneering technologies in the industry and all of the technologies and licenses related to smart meters. The large number of customers from North America, Europe, and Asia will provide opportunities for growth of business revenue, enhance scale of corporate operations, and improve technological performance and product revenue for F-Silergy. These developments will help diversify the product catalog, sources of revenue, market spread, and customer base for the Company.

The Company will integrate the leading technologies of the product portfolio, products, and customer relationships with advantages it has in the field of PMIC market as well as provide highly effective solutions in the smart meters and power monitoring IC market. These efforts will continue to provide excellent solutions for the smart meter products market, pursue various types of market developments in various regions, and enhance the overall efficiency of the power-management supply chain in the regional market.

- 4. Competitive niche
 - (1) Strong R&D team and excellent R&D and creative capacities

Analog IC receives and sends continuous wave forms and thus is prone to noise interference. Continuous wave signals can be easily distorted by noise introduced by the external or internal circuits, negatively affecting the integrity of the output signal. Designs and technologies that preserve signal integrity must utilize circuit design techniques, special processing steps, and have full understanding and leveraging of the nature of transistors. However, to cultivate an analog IC design engineer, it requires technological experience accumulated over time, which could take more than 10 years. The level of professionalism is extremely high.

The core team of the Company comes from the Silicon Valley in U.S., and members have up to 15 years of work experience with leading multinational companies in the industry. Since the establishment of the Company in February 2008, the key technologies used in our products are developed by our research and development team. To date, we have acquired 1,227 patents and 357 are currently under review. Our design capabilities have gained recognition in the industry, and we also research and develop new technologies, integrate various product functionalities, and optimize our products, so as to gain competitive advantages in the market.

(2) Integrated IC design capabilities

The Company is a professional IC design house and thus must own key technologies to achieve product ownership and secure market competitive advantages. It has developed its own technologies in semiconductor fabrication and components, package designs and manufacturing, and independent testing, which can then be transferred to a partner for production. Standard IC design houses, on the other hand, are completely reliant on the technologies of wafer fabs and packaging companies and are therefore subject to technical restrictions in production. The Company is therefore able to develop ICs capable of dealing with higher voltages and currents compared to its competitors while reducing IC package size and preventing duplication of its products.

Products of the Company feature high technical barriers, high added-value, high levels of integration, high efficiency, small size, ease of use, and energy conservation. When compared to solutions offered by leading global firms, the products offer equal performance and technologies and can help reduce a user's overall cost, making it difficult to other competitors in the Greater China Region to surpass the Company. Due to these advantages, the Company was able to rapidly expand its market share, secure contracts with leading companies within a few years after its founding, provide substantial support to Silergy business expansion, and provide substantial competitive advantages and secure market position in the industry.

(3) Sufficient product catalog range and depth

The Company has R&D teams in IC design and systems technology, wafer fabrication and packaging technology design capabilities that are way ahead of competitors in the same industry, and is thus able to modify customer specifications to resolve compatibility issues, providing products that offer three advantages: low power consumption, excellent heat dissipation, and small size. It is able to provide different IC chips that match the power framework of various terminal products, including battery charging management IC, DC/DC-converter IC, overcurrent protection IC, LED backlight driver IC, and power management unit (PMU) for tablet computers; LED-lighting driver IC for LED lighting; and AC/DC-converter IC, DC/DC-converter IC, and overcurrent protection IC for set-top boxes. The Company also offers AC/DC-converter IC for cellphone chargers. Its products feature reliable quality and excellent performance. It also provides a comprehensive product catalog and a niche advantage of providing a customer with total solutions, allowing it to successfully enter the market for tablet computers, LED lighting, solid-state drive (SSD), LED TV, notebook computers, security and surveillance equipment, smart phones, and smart meters for the supply chain of branded companies or ODM/OEM subcontractors, laying a foundation for a broad market.

(4) Customer-oriented market strategy and building of healthy partnerships with the customer

Most electronic companies are clustered in areas around Taipei (Taiwan), Seoul (Korea), the Pearl River Delta and Yangtze River Delta. The Company has deployed field application engineer (FAE) teams at these locations and in areas where other key customers operate to provide comprehensive product development services. The Company also owns proprietary production process and system architecture IC design capabilities facilitating ease of use, reducing design cycle time for the user, lowering developmental costs, and providing prompt service and support. The Company is also capable of meeting customer requirements in product quality, delivery (with effective inventory and sales management), yield, and post-sales service. It also independently provides validation services for specific customers regarding laboratory instruments and equipment used by it to improve the timeliness of validation processes. It is thus capable of maintaining beneficial partnerships with its customers to benefit future business developments pursued by it.

- 5. Positive and negative factors affecting long-term development
 - (1) Positive factors

China is the world's largest market for semiconductors, and the market for this region exhibits a growth rate higher than that of the global average. Most semiconductors in China are imported. Given the drive for local production, local IC design houses in China have plenty of room for development. Silergy is one of the largest suppliers of analog ICs in China. As the leading of analog IC in China, Silergy has been establishing sales and R&D center in major cities each year through long term work. Silergy has also been expanding to overseas. Silergy has years of foundation in Taiwan and Korea and has been expanding its operating locations in U.S., India, and Japan. Therefore, the Company's growth in China, Asia and international markets can be expected. After years of technical innovation, Silergy has released a number of product series that feature pioneering technologies in the industry, and has established a positive brand image within the industry, specifically in the fields of LED lighting, solid-state drives (SSD), and other emerging applications.

- (2) Negative factors and response measures
 - A. Lack of professionals in analog IC design and sensitivity to HR changes

Analog IC designers need thorough knowledge in physics, and skills in production processes, and circuit design of semiconductor components. This field

therefore poses a significant technical barrier of entry. Despite rapid improvements in computer-aided design and electronic design automation (EDA) that allow digital IC circuits to be simulated and designed using software programs, EDA is only of limited use in analog IC designing. Analog IC design therefore requires additional experience and designers must undergo longer periods of training compared to those involved in digital IC technologies. Currently, digital IC design industries provide substantially better resources and remuneration, and thus many skilled professionals are more likely to seek employment in it. The number of analog IC design professionals trained at various colleges, universities, and research institutions is limited. When coupled with increasingly rapid changes in market products, professional training is unable to keep pace with the demands of the industry.

Response measures:

In addition to providing an excellent work environment and channels of promotion, the Company also offers comprehensive training for a diverse selection of R&D professionals. It has continued to provide for employee welfare, share profits, and stock subscription schemes to attract first-rate designers. It also endeavors to build on employer–employee relationships and establish excellent communication channels to strengthen the identity and cohesion among employees and to reduce the turnover rate. The Company relies on its experienced leadership to create an effective training and management system, allowing inexperienced newly hired employees to quickly achieve personal growth and imbibe professionalism.

B. Over-reliance on wafer fabs and exclusion effects

The defining feature of IC design house is subcontracting of product fabrication and manufacturing to other companies. When the semiconductor industry does poorly, subcontracted fabs and manufacturers are often able to meet the needs of IC design houses, but it is not so when it is doing well, and they may not be able to cater to every demand. Securing enough production capacity of downstream subcontractors is therefore a key factor for achieving growth in corporate revenue and profitability for IC design houses.

Response measures:

Since its founding, the Company has established a close relationship with downstream subcontractors to secure production capacities and product delivery. The Company has yet to experience supply shortage or insufficient production capacity from a subcontractor. In addition to building long-term partnerships with various subcontractors, the Company also maintains constant and close monitoring of product fabrication and manufacturing status. As business scale expands and as the number of wafers per fabrication order increases, the Company is able to consolidate partnerships with subcontractors and overcome risk of production constraints. The Company also actively seeks partnerships with other subcontractors to meet expanded production needs and reduce the risk of over reliance on a few.

C. Infringement of intellectual property and potential legal litigations or indemnity risks

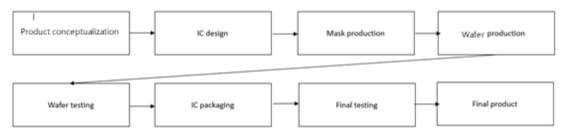
As the Company continues to grow, the number of competitors in the market will also increase, leading to an increased risk of infringement. Currently, patents and other intellectual property (IP) held by the Company are key factors to secure a leading position in the market. Any litigation will potentially have adverse effects on the reputation, sales, financial position, and business performance of the Company. Furthermore, the Company may have to spend extremely high amounts as litigation costs, or divert resources to respond to relevant litigations.

Response measures:

- * Continue to invest substantial resources in product R&D and brand positioning and construct a comprehensive IP protection network system, and improve user awareness of the brand reputation related to products, services, and IP of the Company.
- * Continue to comply with relevant statutory regulations such as copyright, patent, and copyright laws to reduce the possibility of relevant litigation or accusations.
- * Use technical licensing and other methods to legally utilize the IP of partnering firms.
- * Comply with the restrictions imposed by non-disclosure agreements.
- (II) Major uses and production process of the primary products
 - 1. Key applications of the primary products

Power management IC (PMIC) is the primary product offered by the Company. The main function and purpose of PMIC is to convert an electrical signal from an input power source to an electrical signal required by terminal equipment and supply the equipment with power. The Company seeks to provide products with higher performance and smaller volumes.

2. Production processes of the primary products



(III) Supply of primary raw materials

Primary raw materials	Main suppliers	State of supply
Wafer	Companies R, S, and U	Excellent

(IV) A list of any suppliers accounting for 10% or more of the company's total procurement in either of the two most recent fiscal years, the percentage of total procurement, and an explanation of the reason for change in these figures:

Unit: NT\$ thousand, %

	2018				2019			
Item	Name	Amount	Proportion of total net procurement value for the entire year	Relationship with issuer	Name	Amount	Proportion of total net procurement value for the entire year	Relationship with issuer
1	Company R	2,037,598	71.14	None	Company R	2,526,756	75.92	None
2	Others	826,425	28.86	None	Others	801,329	24.08	None
		2,864,023	100	None		3,328,085	100.00	None

Note: The Company has signed a non-disclosure agreement with the suppliers.

The Company directly procures wafers from a wafer fab. As wafer fabrication is a capitalintensive industry, there are only a limited number of companies offering relevant services. The Company therefore maintains a long-term partnership with its suppliers, and has not changed its primary suppliers.

(V) A list of any customers accounting for 10% or more of the company's total sales in either of the two most recent fiscal years, the percentage of total sales, and an explanation of the reasons for changes in these figures:

							Unit: NT	T\$ thousand; %
	2018					2	2019	
Item	Name	Amount	Proportion of total net sales value for the entire year	Relationship with issuer	Name	Amount	Proportion of total net sales value for the entire year	Relationship with issuer
1	Company J	1,264,774	13.43	None	Company J	1,596,376	14.81	None
2	-	-	-	-	Company R	1,090,125	10.11	None
3	Others	7,194,488	86.57	None	Others	8,091,280	75.08	None

Note 1: The Company has signed a non-disclosure agreement with the customers.

Note 2: Financial information is prepared in accordance with the International Financial Reporting Standards (IFRS).

To develop and support more customers, the Company has adopted a channel distributor sales model for its main business strategy. However, it may also adopt direct sales model according to the business needs of the customer. In the two most recent fiscal years, changes to the sales to the aforementioned customers are primarily due to the customer's business expansion capacities and changes to the sales of the customer's downstream clients.

(VI) Production volume over the past two fiscal years

Unit: NT\$ thousand; thousand

Year		2018			2019	
Production volume						
Primary products	Production capacity	Production volume	Production value	Production capacity	Production volume	Production value
PMIC	-	3,224,657	5,022,442	-	3,878,492	5,583,280

Note: The Company is a professional IC design house. Wafer fabrication, packaging, and testing processes are outsourced to other companies. Production capacities will not be relevant for the Company.

(VII) Sales volume over the past two years

Unit: NT\$ thousand; thousand

								/	
Year		2018				2019			
Sales volume	Domestic sales		Export		Domestic sales		Export		
Primary products	Volume	Value	Volume	Value	Volume	Value	Volume	Value	
PMIC	-	-	3,088,143	9,414,159	-	-	3,840,684	10,777,781	

Note: Export refers to sales to areas outside Taiwan.

Due to rising demands for PMIC, the Company has continued to release new products while providing customers with comprehensive product development services. The Company is also able to meet customer requirements in product quality, delivery (with effective inventory and sales management), yield, and post-sales services, achieving gradual growth for product sales volumes and production volumes.

III. Employees Information

Number, average tenure, average age, and the academic background of employees for the past two recent years up to the date of the publication of this report

-	-	_	-	Unit: Persons; %
	Year		2019	2020 till March 31
	Management	6	6	6
Number of employees	General employees	209	238	245
	R&D personnel	559	620	623
	Total	774	864	874
Ave	erage age	32.39	33.88	34.16
Average	e work tenure	3.45	3.79	3.99
	PhDs	3.49	3.17	3.28
Academic qualification	Master's	40.83	39.15	38.96
distribution Distribution	Bachelor's	47.55	48.05	47.69
	College and below (include)	8.13	9.63	10.07

IV. Disbursements for environmental protection

(I) Total losses (including damage awards) and losses (including fines) for environmental pollution during the most recent fiscal year up to the date of printing of the annual report, and an explanation of the measures (including corrective measures) and possible disbursements to be made in the future (including an estimate of losses, fines, and compensation resulting from any failure to adopt responsive measures, or if it is not possible to provide such an estimate, an explanation of the reason why it is not possible):

The Company is an IC design company and generates no specific pollution as wafer fabrication, packaging, and testing processes are subcontracted to other companies. The Company requires no facilities, equipment, or emission permits.

V. Labor relations

- List various employee benefit plans, continuing education, training, retirement systems, and the state of implementation as well as various employee–employer agreements and measures for protecting employee rights and also the interests of the company:
 - 1. Employee benefit plans

To fulfill the vision of the Company in achieving creative technologies, total quality control, customer-oriented services, and sharing of profits, it has extended customer-related concepts to its employees, treating them as internal customers of the Company. This principle is used to plan the following welfare measures. Details are provided in the following:

- (1) End-of-year bonus and employee profit-sharing schemes to share corporate profit.
- (2) Quarterly events for employee recreation and to enrich their lifestyle and to strengthen inter-personnel relationships.
- (3) Regular employee health examinations and provision of group insurance to the employees.
- (4) Organize end-of-year events for the employees (annual dinner) to express gratitude for their hard work.
- (5) Organize various cultural and athletic activities at the organization level to build a corporate culture.
- (6) Organize anniversary tours of the Company to enhance corporate image amongst the employees.
- (7) Employees who have reached five years of service are given an additional 15 days of special leaves.
- (8) For employees with newborns, female employees are entitled maternity leave while male employees are given paternity leave. Every employee is entitled to family leave based on the number of children.
- (9) Employees or their immediate family members who encounter major illness or injury, the Company will according to the actual circumstance, provide financial assistance or leave.
- (10) The Company will give gift vouchers to employees for festivals or public holidays.

- (11) The facilities of the Company's new building are complete, which comprises a staff canteen, fitness center, shower room, nursery room, refreshment, and lunch break bed for every employee, so as to create a better working environment.
- 2. Status of employee training and education

The Company has organized various training programs to enhance professional competence and work performance of its employees.

- (1) Internal training: The Company organizes courses enrolling both internal and external instructors. On-site training and demonstration may also be arranged by supervisors.
- (2) External training: External training may be provided according to departmental or individual requirements of the employees. After external training, similar training will be imparted, according to actual requirements, to other employees in the Company.
- (3) Encourage on-the-job training, and provide course fee subsidies based on the subject of study and degree of relevance to the job.
- 3. Retirement system and state of implementation

The Company has set up sales offices or subsidiaries in China, US, Taiwan, Korea, Japan, India, etc. In accordance with the Labor Pension Act and relevant regulations, Taiwan subsidiary contributes 6% to every employee's retirement account every month; the employee may also voluntarily set aside an additional amount of not more than 6% of their salary to their retirement account every month. The rest of the companies shall abide by their respective local labor laws.

4. Employee-employer agreements and measures taken to safeguard the employee interests

The Company lays great emphasis on employer–employee relationships. In addition to enhancing communication between supervisors and subordinates in various departments, the Company also often holds internal meetings to improve corporate image. No serious employee– employer dispute has arisen due to the harmonious relationship that exists in the Company.

(II) Any loss suffered due to employee–employer disputes, and estimated loss and response measures for current or future incidents that may occur in the most recent fiscal year up to the date of printing of the annual report; where an estimate could not be provided, explain the reasons why a reasonable estimate could not be made: The Company has no employee–employer dispute in the most recent fiscal year up to the date of printing of the annual report.

VI. Important contracts

Nature of contract	Party	Contract Starting and ending dates	Main content	Terms and conditions
Patent license agreement	Monolithic Power Systems, Inc.	2016/10/1 - 2021/9/30	The Company to make quarterly payment of US\$150,000 for a duration of 5 years	-

Chapter VI Financial summary

I. Condensed balance sheet and statement of comprehensive income over the past five fiscal years

(I) Condensed balance sheet and statement of comprehensive income over the past five fiscal years

			Condensed ba	lance sheet	Unit:	NT\$ thousand
Item	Year	2015	2016	2017	2018	2019
Current asse	ets	3,814,438	5,331,410	6,505,061	7,101,603	9,606,901
Property, pla equipment (109,488	387,356	698,094	1,176,605	1,586,043
Intangible a	ssets	406,739	4,144,375	3,699,367	3,588,913	3,128,065
Other assets		996,605	964,934	1,188,936	2,010,324	2,317,938
Total assets		5,327,270	10,828,075	12,091,458	13,877,445	16,638,947
Current	Before allotment	719,355	792,934	800,645	900,862	1,333,775
liability	After allotment	875,865	1,213,050	1,327,041	1,487,530	2,019,876 (Note)
Non-current	liability	63	1,840,381	720,407	39,122	100,387
Total	Before allotment	719,418	2,633,315	1,521,052	939,984	1,434,162
liabilities	After allotment	875,928	3,053,431	2,047,448	1,526,652	2,120,263 (Note)
Equity attrib owner of the company	putable to the e parent	4,607,852	8,194,760	10,570,406	12,937,461	14,848,089
Capital stoc	k	782,206	840,232	877,326	902,566	914,802
Capital rese	rve	1,356,490	3,763,742	5,140,803	6,061,816	6,752,006
Retained	Before allotment	2,272,381	3,585,510	4,973,915	6,281,894	8,020,951
earnings	After allotment	2,115,871	3,165,394	4,447,519	5,695,226	7,334,850 (Note)
Other equity	7	196,775	5,276	(421,638)	(308,815)	(839,670)
Treasury stock		-	-	-	-	-
Non-controlling interest		-	-	-	-	356,696
Total	Before allotment	4,607,852	8,194,760	10,570,406	12,937,461	15,204,785
equity	After allotment	4,451,342	7,774,644	10,044,010	12,350,793	14,518,684 (Note)

Condensed balance sheet

Note: The Company's board meeting convened on March 18, 2020, passed a resolution to declare a cash dividend of NT\$7.5 per share to shareholders.

			·I · · · · · · · · · · · · · · · · · ·		T\$ thousand
Item	2015	2016	2017	2018	2019
Operating revenue	4,700,981	7,138,903	8,599,237	9,414,159	10,777,781
Gross profit	2,180,703	3,400,610	4,104,605	4,397,855	5,115,295
Operating profit (loss)	1,175,177	1,440,826	1,871,241	1,913,422	2,333,169
Non-operating revenue (expenses)	86,460	57,416	(8,854)	17,176	78,448
Earnings before tax (EBT)	1,261,637	1,498,242	1,862,387	1,930,598	2,411,617
Net income of continuing operations during this period	1,201,241	1,469,656	1,808,017	1,829,851	2,325,882
Loss of discontinued operations	-	-	-	-	-
Net profit (loss) in this period	1,201,241	1,469,656	1,808,017	1,829,851	2,325,882
Other comprehensive income (loss) in this period (net value after tax)	64,712	(196,086)	(454,814)	125,894	(466,433)
Total comprehensive income (loss) during this period	1,265,953	1,273,570	1,353,203	1,955,745	1,859,449
Net income attributable to owners of the parent company	1,201,247	1,469,656	1,808,017	1,829,851	2,325,882
Net income attributable to non-controlling interest	(6)	-	-	-	-
Comprehensive income (loss) attributable to the owner of the parent company	1,265,959	1,273,570	1,353,203	1,955,745	1,859,449
Total comprehensive income (loss) attributable to non- controlling interest	(6)	-	-	-	-
Earnings per share (EPS)	15.66	18.72	21.20	20.78	25.83

Condensed statement of comprehensive income

(II) Names of certified public accountants and audit opinions over the past five years

		4 4	2
Year	Certified public accountant	Company name	Audit opinion
2015	CPA Ming Yen Chien CPA Liang Fa Wei	Deloitte Taiwan	Unqualified opinion
2016	CPA Ming Yen Chien CPA Liang Fa Wei	Deloitte Taiwan	Unqualified opinion
2017	CPA Ming Yen Chien CPA Cheng-Chun Chiu	Deloitte Taiwan	Unqualified opinion
2018	CPA Tzu-Jung Kuo CPA Cheng-Chun Chiu	Deloitte Taiwan	Unqualified opinion
2019	CPA Tzu-Jung Kuo CPA Cheng-Chun Chiu	Deloitte Taiwan	Unqualified opinion

II. Financial analysis over the past five fiscal years

(I) Financial analysis of the consolidated financial report for the most recent five years

	5	I			Unit: NT	\$ thousan
Items for an	Fiscal Year	2015	2016	2017	2018	2019
Financial	Debt to asset ratio (%)	13.50	24.32	12.58	6.77	8.62
structure (%)	Proportion of long-term capital to property, plant and equipment (%)	4,208.55	2,115.56	1,514.18	1,099.56	936.17
	Current ratio	530.26	672.36	812.48	788.31	720.28
Solvency	Quick ratio	383.04	500.14	599.15	592.88	566.15
(%)	Interest coverage ratio (multiples)	Note 2	25.26	91.60	190.01	2,952.80
	Receivables turnover rate (times)	16.40	15.68	14.75	16.16	14.16
	Average collection days	22	23	25	23	26
Omeration	Inventory turnover rate (times)	3.27	3.20	3.04	3.01	3.13
Operating ability	Payables turnover rate (times)	8.70	9.16	10.25	11.25	9.73
aomty	Average days for sale	112	114	120	121	117
	Property, plant and equipment turnover rate (times)	45.39	28.74	15.84	10.04	7.80
	Total asset turnover rate (times)	1.02	0.88	0.75	0.73	0.71
	Return on assets (%)	26.00	18.19	15.91	14.15	15.25
	Return on equity (%)	29.59	22.96	19.27	15.57	16.74
Profitability	Ratio of income before tax to paid-in capital (%)	161.29	178.31	212.28	213.90	263.62
	Profit margin before tax (%)	25.55	20.59	21.03	19.44	21.58
	Earnings per share (NT\$)	15.66	18.72	21.20	20.78	25.83
	Cash flow ratio (%)	118.81	209.63	264.11	275.09	210.17
Cash flow	Cash flow adequacy ratio (%)	77.01	50.39	65.33	72.27	85.40
	Cash re-investment ratio (%)	11.39	14.91	14.76	14.87	14.30
Leveraging	Operating leverage	0.87	1.16	1.12	1.11	1.12
	Financial leverage	1.00	1.04	1.01	1.01	1.00

Description of causes for changes to various financial ratios during the past two fiscal years:

1. Financial structure: The increase in debt to asset ratio is mainly driven by the expansion of operation scale; the decrease in proportion of long-term capital in PP&E is mainly driven by acquisition of properties and equipment.

- 2. Debt-paying ability: The increase in interest coverage ratio is mainly driven by the lack of interest payment for convertible corporate bonds during this period.
- 3. Operational ability: The decrease in PP&E turnover ratio is mainly driven by acquisition of properties and equipment.
- 4. Profitability: The increases in various profitability ratios are mainly driven by the increase in after-tax margin.
- 5. Cash flow: The decrease in cash flow ratio is mainly driven by the expansion of operation scale; the increase in cash flow adequacy ratio is mainly driven by the increase in net operating cash inflow and the lack of investing cash outflow for major acquisitions in this period.
- 6. Operating leverage: No significant changes with previous fiscal year.

Note: The following lists the calculation formulas used:

1. Financial structure

- (1) Debt to asset ratio = Total liabilities/Total assets.
- (2) Long-term capital as a proportion of PP&E = (Total equities + Non-current liabilities)/ Net value of PP&E.
- 2. Solvency
 - (1) Current ratio = Current assets/Current liabilities
 - (2) Quick ratio = (Current assets Inventory Prepaid expenses)/Current liabilities.
 - (3) Interest coverage ratio = income before income tax and interest expenses / current interest expenses
- 3. Operating ability
 - (1) Receivables (including accounts receivable and notes receivable arising from business operations) turnover rate = net sales / average receivables (including accounts receivable and notes receivable arising from business operations) for each period.
 - (2) Average collection days = 365/Receivables turnover rate.
 - (3) Inventory turnover rate = cost of sales / average inventory
 - Payables (including accounts payable and notes payable arising from business operations) turnover rate = cost of sale / average payables (including accounts payable and notes payable arising from business operations) for each period
 - (5) Average sales days = 365/Inventory turnover ratio.
 - (6) PP&E turnover rate = Net sale/Average PP&E value.
 - (7) Total asset turnover rate = Net sales/Average total assets.
- 4. Profitability
 - Return on assets = [net income (loss) after tax + interest expenses x (1- tax rate)] / average total assets
 - (2) Return on shareholders' equity = Net gain (loss) after tax / average shareholder's equity
 - (3) Profit margin before tax = Net gain (loss) after tax/Net sales.
 - (4) Earnings per share (EPS) = (Gain (loss) attributable to the owners of the parent company - dividends on preferred shares) / weighted average number of issued shares (Note 4)
- 5. Cash flow
 - (1) Cash flow ratio = Net cash from operating activities /Current liabilities.
 - (2) Net cash flow adequacy ratio = Net cash flow from operating activities for the most recent five years / (capital expenditures + inventory increase + cash dividend)
 - (3) Cash flow reinvestment ratio = (Net cash flow from operating activities cash dividend) / gross property, plant and equipment value + long-term investment + other non-current assets + working capital)
- 6. Leveraging:
 - (1) Operating leverage = (net operating revenue variable operating costs and expenses) / operating income
 - (2) Financial leverage = operating income / (operating income interest expenses)
- (II) Financial analysis of the individual financial report of the past five fiscal years: Not Applicable

III. Audit Report of the Audit Committee

Audit Committee's Review Report

The Board of Directors has prepared the Company's Business Report, Consolidated Financial Statements, and Earnings Distribution Proposal for the year of 2019. Tzu-Jung Kuo and Cheng-Chun Chiu, Certified Public Accountants of Deloitte & Touche, have audited the Financial Statements. The 2018 Business Report, Consolidated Financial Statements, and Earnings Distribution Proposal have been reviewed and determined to be correct and accurate by the Audit Committee of Silergy Corp. We hereby submit this report according to Article 14-4 of the Securities and Exchange Act and Article 219 of the Company Act.

Silergy Corp. Chair of the Audit Committee: Shun-hsiung Ko March 18, 2020

- IV. Latest annual consolidated financial statement and auditor's report: please refer to Appendix (Pages 101 175).
- V. The Company's individual financial report audited and attested by a CPA from the most recent fiscal year: Not applicable.
- VI. Any financial difficulties experienced by Silergy and its affiliates as well as the impact of the said difficulties on the financial condition of Silergy: Silergy and its affiliates have not experienced any financial difficulty.

Chapter VII Review, analysis, and risks of financial position and performance

I. Financial Status

1. Tinancial Status			Ur	it: NT\$ thousand
Year	2018	2019	Differ	ence
Item	2018	2019	Amount	%
Current assets	7,101,603	9,606,901	2,505,298	35.28
Fixed assets	1,176,605	1,586,043	409,438	34.80
Intangible assets	3,588,913	3,128,065	(460,848)	(12.84)
Other assets	2,010,324	2,317,938	307,614	15.30
Total assets	13,877,445	16,638,947	2,761,502	19.90
Current liabilities	900,862	1,333,775	432,913	48.06
Other liabilities	39,122	100,387	61,265	156.60
Total liabilities	939,984	1,434,162	494,178	52.57
Capital stock	902,566	914,802	12,236	1.36
Capital reserve	6,061,816	6,752,006	690,190	11.39
Retained earnings	6,281,894	8,020,951	1,739,057	27.68
Total shareholder equity	12,937,461	15,204,785	2,267,324	17.53

Description of items with material changes: (where the difference from the previous fiscal period is 20% or more, and where the amount of change exceeds NT\$10 million)

1. Current assets: Mainly driven by the expansion of operation scale.

2. Fixed assets: Mainly driven by the acquisition of properties.

3.Current liabilities: Mainly driven by the expansion of operation scale.

4. Other liabilities: Mainly driven by the increase in non-current lease liability.

5. Retained earnings: Mainly driven by the increase in net profit.

II. Financial performance

			Unit: NT	\$ thousand; %
Year			Char	iges
Item	2018	2019	Amount	Proportion of
				change
Total operating revenue	9,414,159	10,777,781	1,363,622	14.48
Net operating revenue	9,414,159	10,777,781	1,363,622	14.48
Operating cost	5,016,304	5,662,486	646,182	12.88
Gross profit	4,397,855	5,115,295	717,440	16.31
Operating expense	2,501,927	2,799,118	297,191	11.88
Net operating profit	1,913,422	2,333,169	419,747	21.94
Non-operating income and benefits	157,934	395,628	237,694	150.50
Non-operating expenses and losses	140,758	317,180	176,422	125.34
Net income before tax	1,930,598	2,411,617	481,019	24.92
Net income after tax	1,829,851	2,325,882	496,031	27.11

(I) Analysis of changes to business outcomes over the past two fiscal years

Description of items with material changes: (where the difference from the previous fiscal period is 20% or more, and where the amount of change exceeds NT\$10 million)

1 • Net operating profit, net income before tax, and net income after tax: Mainly driven by the expansion of operation scale while reasonably control the operating expense.

2 Non-operating income and benefits: Mainly driven by the interest gain on financial instruments at fair value through profit or loss.

3 Non-operating expenses and losses: Mainly driven by goodwill impairment loss.

(II) Sales forecast for the future year and basis thereof: Silergy will take the forecasts of customers' considerations into account for planning production capacity and past business performance to set annual delivery goals.

(III) Possible impact on the company's financial operations and response plans:

The business sector of Silergy is still in a growing phase. Meanwhile, Silergy shall also constantly monitor changes to market requirements, expand its market share, develop new customers, improve corporate profitability, and continue to have a stable and healthy financial condition.

III. Cash flow

			Unit: NT	\$ thousand; %		
T.	2010	2010	Increase (decre	Increase (decrease) change		
Item	2018	2019	Amount	%		
Business activities	2,478,185	2,803,216	325,031	13.12		
Investment activities	(2,267,423)	(549,532)	1,717,891	(75.76)		
Financing activities	(585,707)	(100,164)	485,543	(82.90)		
Net cash inflow (outflow)	(295,752)	1,889,233	2,184,985	(738.79)		

(I) Analysis of changes to cash flow over the past fiscal year

Analysis of the proportion of change:

 Business activities: Net cash inflow increased by NT\$ 325,031 thousand mainly attributed to business profits.

2 Investment activities: Net cash outflow decreased by NT\$ 1,717,891 thousand mainly attributed to disposal of financial instruments at fair value through profit or loss.

3 • Financing activities: Net cash outflow decreased by NT\$ 485,543 thousand mainly attributed to no redemption of convertible corporate bonds and increase in non-controlling interests.

(II) Improvement plan for inadequate liquidity: Silergy expects to maintain profitability for 2020 as business activity will maintain net cash inflow and respond to required cash outflow from investment and financing activities. There should be no concern of inadequate liquidity.

(III) Cash liquidity analysis for the following year

Unit: NT\$ thousand

I	Initial cash balance	Cash inflow resulting from business	Cash outflow for the entire	Cash surplus (inadequacy)	Remedial measur inadequa	
	(1)	activities for the entire year (2)	year (3)	(1)+(2)-(3)	Investment plan	Financial plan
	4,507,653	2,803,216	787,000	6,523,869	-	-

Analysis of cash flow for the future year:

Business activities: Net cash inflow of NT\$ 2,803,216 thousand mainly attributed to the expansion of operation scale.

Investment activities: Cash outflow of NT\$ 100,000 thousand mainly attributed to acquisition of PP&E.

Financing activities: Cash outflow of NT\$ 687,000 thousand mainly attributed to dividend payout.

IV. Material expenditure over the past year and its impact on the company's finances and operations: None.

V. Policy on investment in other companies, main reasons for profit/losses resulting therefrom, improvement plan, and investment plans for the upcoming fiscal year

(I) Policy on investment in other companies:

Silergy focuses on its primary business sector and its policy on investments in other companies is based on investment related to the businesses. The responsible department shall comply with the internal control system (ICS) Investment Cycle, Procedures for Handling Acquisition and Disposal of Assets and other relevant regulations to implement relevant policies; the relevant regulations and procedures have been discussed and approved by the board of directors or at a shareholders' meeting.

(II) Main causes for profits or losses

Unit: NT\$ thousand; % Shareholding Realized investment The main causes of Improvement Investee profit or loss percentages gain (loss) in 2019 plan Silergy Technology Not applicable 100 9.833 Business growth Silergy Semiconductor Technology (Hangzhou) Not applicable 100 1,132,244 Business growth Co., Ltd Nanjing Silergy Not applicable 66.67 61,898 Business growth Semiconductor Technology Realized Silergy Semiconductor 100 Not applicable 18,023 (Samoa) Limited investment gain Silergy Technology Not applicable 100 21,504 Business growth (Taiwan) Inc. Continuous R&D Xian Silergy expansion and 100 (13,517)R&D investment Semiconductor Technology new business development Continue to monitor and Realized Silergy Semiconductor optimize the 100 (35,284)(Hong Kong) Limited performance investment loss of the invested company Continuous Shanghai Pengxi R&D Semiconductor Technology expansion and 66.67 (80,785)R&D investment Limited new business development Silergy Technologies Not applicable 100 3,703 Business growth Private Limited Continuous R&D Chengdu Silergy expansion and 100 (34, 784)R&D investment Semiconductor Technology new business development Silergy Korea Limited Not applicable 100 12,838 Business growth Continuous R&D R&D investment HF SMAT Microtech expansion and 35.12 (82,608)and pilot run new business development

- (III) Improvement plan: Establish an effective business management constitution, coordinate group policy development, and strengthen measures for marketing and receiving orders.
- (IV) Investment plan for the future year: Refer to corporate operations and market requirements to evaluate opportunities for continuing investments.

VI. Risks: Please refer to pages 5 to 10.

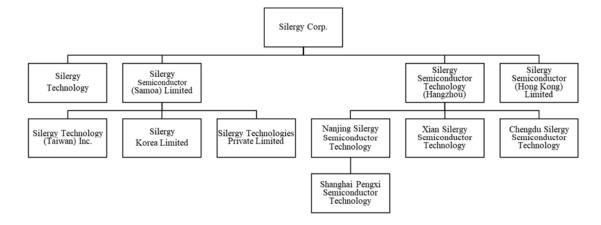
VII. Other important matters: None.

Chapter VIII Special Items to be Included

I. Information of affiliates

(I) Organizational chart of the affiliates

December 31, 2019



(II) Industries covered by the business operated by the affiliates

The main business items of the Company's affiliates include: research and development, design, and sales of power management IC (PMIC), and provision of relevant technical services and professional investments.

(III) Basic information of affiliates

December 31, 2019, Unit: dollar Date of Company name Address Paid-in capital Main business items incorporation Silergy Semiconductor R&D, design, and sales of Mainland USD 58,520,270 2008/5 Technology electronic parts, and provision of China (Hangzhou) Co., Ltd related technical services. Development and design services Silergy Technology 2008/5US USD 3,122,140 for power management integrated circuits technologies Nanjing Silergy Mainland R&D, design, and sales of Semiconductor 2012/8 RMB 46,500,000 China electronic components Technology Silergy Semiconductor 2012/12 Professional investment company Samoa USD 24,300,000 (Samoa) Limited Silergy Technology R&D, design, and sales of 2000/3Taiwan NTD 317,000,000 (Taiwan) Inc. electronic parts R&D, design, and sales of Xian Silergy Mainland electronic components, integrated Semiconductor 2015/4 RMB 91,000,000 China circuits, semiconductors and Technology electronic products Silergy Semiconductor Hong 2015/10 USD 11,375,000 Professional investment company (Hong Kong) Limited Kong R&D, design, and sales of Shanghai Pengxi Mainland electronic components, integrated Semiconductor 2016/4 RMB 53,000,000 China circuits, semiconductors and **Technology** Limited electronic products

Company name	Date of incorporation	Address	Paid-in capital	Main business items
Silergy Technologies Private Limited	2016/5	India	USD 1,700	R&D, design, and sales of electronic components
Chengdu Silergy Semiconductor Technology	2016/11	China	RMB 34,000,000	R&D and design of electronic components, integrated circuits, semiconductors and electronic products
Silergy Korea Limited	2017/11	Korea	KRW 340,000,000	R&D, design, and sales of electronic components

- (IV) Information of shareholders in common, presumed to have a relationship of control and subordination: None
- (V) Directors, supervisors, and general managers of affiliated companies

· · · · ·	, 6	C	December 31	, 2019, Unit	t: Shares; %
Company name	Title	Name or representative	Company owned	Number of shares held	Shares held
Silergy Semiconductor Technology (Hangzhou) Co., Ltd	Executive director General Manager Supervisor	Wei Chen Budong You Snow Lee	Silergy Corp.	-	100%
Silergy Technology	Director and General Manager General Manager	Silergy Corp. (Representative: Michael Grimm)	Silergy Corp.	-	100%
Silergy Semiconductor (Samoa) Limited	Director	Silergy Corp. (Representative: Wei Chen)	Silergy Corp.	-	100%
Silergy Semiconductor (Hong Kong) Limited	Director	Kuan-cheng Pan	Silergy Corp.	-	100%
Nanjing Silergy Semiconductor Technology	Executive director Director Director Manager General Supervisor	Wei Chen Kuan-cheng Pan Budong You Wei Chen Snow Lee	Silergy Semiconductor Technology (Hangzhou) Co., Ltd	-	67%
Xian Silergy Semiconductor Technology	Executive director General Manager Supervisor	Wei Chen Budong You Snow Lee	Silergy Semiconductor Technology (Hangzhou) Co., Ltd	-	100%
Shanghai Pengxi Semiconductor Technology Limited	Executive director Supervisor	Wei Chen Budong You	Nanjing Silergy Semiconductor Technology	-	100%

Company name	Title	Name or representative	Company owned	Number of shares held	Shares held
Chengdu Silergy Semiconductor Technology	Executive director General Manager Supervisor	Wei Chen Budong You Snow Lee	Silergy Semiconductor Technology (Hangzhou) Co., Ltd	-	100%
Silergy Technology (Taiwan) Inc.	Chairman	Silergy Semiconductor (Samoa) Limited (Representative: Wei Chen)	Silergy Semiconductor (Samoa) Limited	31,700,000	100%
Silergy Technologies Private Limited	Director	Silergy Semiconductor (Samoa) Limited (Representative: Wei Chen)	Silergy Semiconductor (Samoa) Limited	-	100%
Silergy Korea Limited	Director	Silergy Semiconductor (Samoa) Limited (Representative: Wei Chen)	Silergy Semiconductor (Samoa) Limited	-	100%

(VI) Business operations of the affiliates

December 31, 2019; Unit: NT\$ thousand

Company name	Actual paid-in capital	Total assets Total Value	Total liabilities	Net value	Operating revenue	Operating profit (loss)	Current profit (loss)	Earnings per share (NT\$)
Silergy Semiconductor Technology (Hangzhou) Co., Ltd	1,754,438	6,800,206	655,195	6,145,011	4,582,142	895,370	1,132,244	NA
Silergy Technology	93,602	354,929	21,172	333,757	442,994	51,238	9,833	NA
Nanjing Silergy Semiconductor Technology	199,833	1,448,472	378,384	1,070,088	807,437	34,078	61,898	NA
Silergy Semiconductor (Samoa) Limited	728,514	587,339	152,821	434,518	335,981	24,418	18,023	NA
Silergy Technology (Taiwan) Inc.	317,000	293,505	131,877	161,628	54,631	26,158	23,267	NA
Xian Silergy Semiconductor Technology	391,071	302,564	28,825	273,739	171,012	(25,367)	(13,517)	NA
Silergy Semiconductor (Hong Kong) Limited	341,023	259,014	52	258,962	0	(183)	(35,284)	NA
Shanghai Pengxi Semiconductor Technology Limited	227,767	54,353	17,053	37,300	10,148	(80,585)	(80,785)	NA
Silergy Technologies Private Limited	51	11,697	1,550	10,147	0	4,074	3,703	NA
Chengdu Silergy Semiconductor Technology	146,114	81,019	8,756	72,263	0	(34,856)	(34,784)	NA
Silergy Korea Limited	8,899	56,364	15,738	40,626	0	12,942	12,838	NA

Note: Capital sum, total assets, total liabilities, and net worth are calculated using the exchange rates at the end of 2019. Operating revenue, operating profit (loss), profit (loss) for the current fiscal period, and earnings per share (EPS) are based on the average annual exchange rate of 2019.

- (VII) Consolidated financial statement of affiliates: Similar to the consolidated financial reports of Silergy and its affiliates. Refer to pages 101 175.
- (VIII) Affiliation Report: Not applicable.
- II. Private placement of securities in the past fiscal year up to the publication date of this report: None.

III. Holding or disposal of shares in the Company by the Company's subsidiaries in the past fiscal year up to the date of publication of the annual report: None.

IV. Other supplementary information:

The following are the key differences between the Articles of Incorporation of Silergy and regulations of the Republic of China governing the shareholders' rights:

Key matters related to the protection of shareholders' rights Important matters	Provisions in the Articles of Incorporation and description thereof and description thereof	Laws of the Cayman Islands and description thereof	Differences
Where the company buys its own shares and transfers them to an employee, the company may restrain the shares from being transferred or assigned to others within a specific period of time which shall be no longer than two (2) years. which shall be no longer than two (2) years.	According to Article 1 of the Articles of Incorporation, treasury shares shall refer to shares that have been issued in accordance with the Articles of Incorporation, laws of the Cayman Islands or laws governing listed companies but have been repurchased, redeemed, or acquired using other means but not terminated. Regulations governing this item are provided in Article 40C of the Articles of Incorporation.	The board of directors may decide the terms and conditions related to treasury shares. There are no laws in the Cayman Islands governing matters related to the employees' bonus plans.	Attorneys from the Cayman Islands advise that the restrictions agreed between the transferor and transferee is a contractual matter between themselves.
 5. The essential contents of the following matters shall be explained in the notice to convene a meeting of shareholders, and shall not be brought up as extemporary motions; the essential contents may be posted on the website designated by the competent authority in charge of securities affairs or the Company, and such website shall be indicated in the above notice. (1) election or discharge of directors and supervisors, (2) amendment of Articles of Incorporation; (3) reduction of capital; (4) application for the approval of ceasing its status as a public company; (5) dissolution, merger, transfer of shares, and demerger; (6) enter into, amend or terminate any contract for lease of the company's business in whole, or for entrusted business, or for regular joint operation with others; 	Cayman Islands Companies Law provides no special regulations governing extraordinary motions. Provisions from Paragraph 5 are therefore included in Article 50 of the Articles of Incorporation.	Cayman Islands Companies Law provides no special regulations governing extraordinary motions.	According to attorneys from Cayman Islands, for matters related to extraordinary motions, the shareholders' meeting must clearly state the content to be discussed at the meeting and provide relevant information to facilitate the shareholders' understanding. However, a shareholders' meeting notice often includes the item, "any other motions" which are usually for informal or unimportant items. The meeting chairperson may not place a key matter into this motion. Any key matter shall be discussed and resolved by convening another meeting in accordance with relevant procedures. However, for urgent matters that must be discussed at the shareholders' meeting, additional details will be raised during the next meeting for ratification. Hence, even though the Cayman Islands laws do not clearly prohibit extraordinary motions, attorneys from the Cayman Islands recommend that it will not be proper to raise extraordinary motions at the shareholders' meeting.

Key matters related to the		Laws of the Cayman	
protection of shareholders		Islands and description	Differences
rights	description thereof		Differences
Important matters	and description thereof	thereof	
(7) transfer the whole or	•		
any essential part of i	ts		
business or assets;			
(8) accept the transfer of			
the entirety of a			
business or asset from			
another party, in whi			
the transfer has a grea			
bearing on the busine	55		
operation of the			
company;			
(9) private issuance of			
securities with equity			
characteristics.			
(10) permission for			
directors in			
participating in			
restrictive competitiv	,		
business;			
(11) distribute dividend at	đ		
bonus, in whole or in	~		
part, by issuing new			
shares;			
(12) distribute legal reserv			
and the capital reserv			
from income derived			
from the issuance of			
new shares at a			
premium or from			
endowments received			
by the company, in			
whole or in part, by			
issuing new shares or			
by cash to its original			
shareholders.			
3. Where the company	Cayman Islands Companies	Cayman Islands	As per legal opinion from the
exercises voting rights b		Companies Law has no	Cayman Islands, a shareholder
correspondence or	special regulations	special regulations	voting by correspondence is
electronic means, the	governing the matters	governing the matters	regarded as having granted the
method of exercising the	stated in Paragraph 3. The	stated in Paragraph 3.	chairman with the power of
rights shall be clearly	regulations in the first	statea in Faragraph 5.	attorney on his/her behalf.
stated in the shareholder	s' section of Paragraph 3 are		Hence, the opinion of the
meeting notice. A	therefore provided in		Cayman Islands lawyer on the
	Article 68 of the Articles of		second section of the matters
shareholder exercising			
voting rights by	Incorporation.		stated in Paragraph 3 is placed
correspondence or	.		in the provisions of Article 68
electronic means shall b			of the Articles of Incorporation
regarded as having			(in other words, a shareholder
personally attended the			exercising voting rights by
meeting. However, the			correspondence or electronic
shareholder shall be			means shall be regarded as
regarded as having			having granted the chairman of
forfeited the voting righ			the shareholders' with the
for extraordinary motion			power of attorney to act, on the
or amendments to the			basis of the correspondence or
original motion.			electronic file, on the
Ŭ			shareholder's behalf; however,
			the shareholder is regarded to
			have forfeited his/her voting
			rights for extraordinary motions
			or amendments to an original
			motion; however, the
			aforementioned granting of the
1			power of attorney shall not be
1			regarded as the granting of the
1			power of attorney as specified
			by laws governing listed
L		l	companies.)

Key matters related to the	Provisions in the Articles of	Laws of the Cayman	
protection of shareholders'	Incorporation and	Islands and description	Differences
rights	description thereof	thereof	Billerenees
Important matters	and description thereof		
4. If a shareholder who	Cayman Islands Companies	Cayman Islands	As per the legal opinion from
exercised voting rights by	Law does not provide	Companies Law	the Cayman Islands, under the
correspondence or by	special regulations	provides no special	Common Law system of the UK
electronic means intends	governing the matters	regulations governing	and the US, a person may
to personally attend the	stated in Paragraph 5. The	the matters stated in	revoke its proxy by attending
shareholders' meeting,	regulations of Paragraph 5	Paragraph 5.	the meeting in person. Hence, a
he/she shall revoke the	are therefore provided in		shareholder exercising voting
power of attorney, two	Article 70 of the Articles of		rights by correspondence or
days prior to the	Incorporation.		electronic means shall be
convening of the			regarded as granting the power
shareholders' meeting,			of attorney to the chairperson of
and by using the same			the shareholders' meeting to act,
method for exercising the			on the basis of the instructions
voting rights, his or her			provided in the correspondence
expressed intent to			or electronic file, on the
exercise voting rights by			shareholder's behalf. Hence, the
correspondence or electronic means. If the	'		provisions of Paragraph 5 may be considered not enforceable.
shareholder failed to	'		oc considered not enforceable.
revoke his or her	'		
expressed intent within the	'		
time limit, the			
shareholders' voting rights			
as exercised by			
correspondence or			
electronic means will			
prevail.			
5. After the power of	Cayman Islands Companies	Cayman Islands	Legal opinion from the Cayman
attorney form is delivered	Law provides no special	Companies Law	Islands states that under
to the company, if a	regulations governing	provides no special	Common Law, a person may
shareholder intends to	power of attorney forms or	regulations governing	revoke his/her proxy by
personally attend the	collection of power of	power of attorney	attending the meeting in person.
shareholders' meeting or	attorney forms. Provisions	forms or collection of	The provisions of Paragraph 5
intends to exercise voting	from Paragraph 5 are	power of attorney	may not be enforceable.
rights by correspondence	therefore included in	forms.	
or electronic means, the	Article 62A of the Articles		
shareholder shall provide,	of Incorporation.		
two days prior to the			
convening of the			
shareholders' meeting, a			
written notice to the			
company to revoke the			
power of attorney. Where the shareholder fails to			
revoke the power of			
attorney after the specified			
period, the voting rights			
exercised by an attending			
proxy shall prevail.			
For the following motions	(I) Cayman Islands	Cayman Islands	Article 24 of the Cayman
that relate to key rights of	Companies Law has	Companies Law has no	Islands Companies Law
the shareholders, the motion	neither special	special requirements	specifies that any amendment of
may be adopted by a	requirements nor	nor restrictions	the Articles of Incorporation
majority vote at a	prohibitions regarding	regarding items 1, 4, 5	can only be adopted through a
shareholders' meeting,	matters provided in	(the part regarding	special resolution at a
wherein the meeting is	Subparagraph 1,	demerger) and 6.	shareholders' meeting. The
attended by shareholders	Subparagraph 4, part	According to items 2	provisions of Paragraph 2 are
representing two-thirds or	of Subparagraph 5	and 3, Article 24 of the	thus provided in Article 157 of
more of the total number of	regarding demergers,	Cayman Islands	the Articles of Incorporation,
its outstanding shares. In the	and Subparagraph 6.	Companies Law, any	stating that the company may
event the total number of	Hence, matters	amendment to the	adopt an amendment to the
shares represented by the	provided in	Articles of	memorandum and/or Articles of
shareholders present at a	Subparagraph 1,	Incorporation requires	Association through a special
shareholders' meeting of a	Subparagraph 4, part	passing of special	resolution. Matters regarding
company is less than the percentage of the total	of Subparagraph 5 regarding demergers,	resolution. For item 5 (the part	the number of attendants at the shareholders' meeting are
shareholdings required in the		regarding demerger)	specified in the provisions of
preceding Paragraph, the	are respectively	Article 116 of the	Article 51 (stating that the
procound rangiaph, me	ucrospectively		rindere or (starting that the

		1	
Key matters related to the	Provisions in the Articles of	Laws of the Cayman	
protection of shareholders'	Incorporation and	Islands and description	Differences
rights	description thereof	thereof	Differences
Important matters	and description thereof	thereof	
resolution may be adopted	provided in Articles 32	Cayman Islands	motion may be adopted by a
by at least two-third of the	(a), (b), (c), (d), (e),	Companies Law	shareholders' meeting where the
voting rights exercised by	and (h). Such matters	provides that a	shareholders attending in person
the shareholders present at	can only be approved	company can undergo	or by proxy represent a majority
the shareholders' meeting	through a	voluntary dissolution	of the outstanding shares of the
who represent a majority of	supermajority	only after a special	company).
the outstanding shares of the	resolution at a	resolution;	Hence, provisions of
company.	shareholders' meeting.	additionally, if the	Subparagraph 3 are provided in
1.Enter into, amend or	_	company motions to	Article 18 of the Articles of
terminate any contract for		undergo voluntary	Incorporation, stating that for a
lease of the company's		dissolution as a result	motion relating to an
business in whole, or for		of being unable to	amendment of the Articles of
entrusted business, for		settle its debts, the	Incorporation that damages the
regular joint operation		motion must be passed	rights of a shareholder holding
with another party,		through a shareholders'	preferred shares, the motion can
transfer the whole or any		meeting. Attorneys	only be adopted by a special
essential part of its		from the Cayman	resolution in a general
business or assets, and		Islands believe that the	shareholders' meeting, and a
accept the transfer of the		matter may only be	special resolution in a preferred
entirety of a business or		implemented with an	shareholders' meeting. Matters
asset from another party,		ordinary resolution or	regarding the number of
in which the transfer has a		special resolution	attendants at the shareholders'
great bearing on the		adopted in the	meeting are specified in the
business operation of the		aforementioned	provisions of Article 51 (stating
company.		shareholders' meeting,	that the motion may be adopted
2.Amendment to the Articles		or through a higher-	by a shareholders' meeting
of Incorporation		level resolution	where the shareholders
3.Where amendments to the		specified in the Articles	attending in person or by proxy
Articles of Incorporation		of Incorporation.	represent a majority of the
will damage the rights of		Additionally, for a	outstanding shares of the
shareholders holding		matter related to item 5	
			company).
preferred shares, a		(the part regarding	For the part in Subparagraph 5
resolution of the preferred		merger), they express	related to dissolution, Article
shareholders' meeting		that Article 233(6) of	116 of the Cayman Islands
must be convened		the Cayman Islands	Companies Law provides that a
4.Distribute the whole or		Companies Law	company can undergo voluntary
part of dividend or bonus		provides that the matter	dissolution only after a special
by issuing new shares		can be approved only	resolution; additionally, if the
5.Resolutions for		through a special	company motions to undergo
dissolution, merger, or		resolution. Where the	voluntary dissolution as a result
demerger		Articles of	of inability to settle its debts,
6.Private placement of		Incorporation have	the motion must be passed at a
securities		other regulations	shareholders' meeting.
		governing the	Attorneys from the Cayman
		resolution, it shall	Islands believe that the matter
		follow the relevant	may only be implemented with
		provisions of the	an ordinary resolution or special
		Articles of	resolution adopted at the
		Incorporation.	aforementioned shareholders'
			meeting, or through a higher-
			level resolution specified in the
			Articles of Incorporation.
			Hence, the part of Subparagraph
			5 related to corporate
			dissolution is provided in
			Article 33 of the Articles of
			Incorporation, stating that if the
			company motions to undergo
			voluntary dissolution as a result
			of being unable to settle its
			debts, the motion shall be
			resolved through a
			supermajority resolution at a
			shareholders' meeting (Article
			33(a)); if the company motions
			to undergo voluntary dissolution
			for other reasons, then the
			motion shall be resolved
B			

TT 1 . 1 1			
Key matters related to the protection of shareholders' rights Important matters	Provisions in the Articles of Incorporation and description thereof and description thereof	Laws of the Cayman Islands and description thereof	Differences
			through a special resolution (Article 33(b)). Matters regarding the number of attendants at the shareholders' meeting are specified in the provisions of Article 51 (stating that the motion may be adopted by a shareholders' meeting where the shareholders attending in person or by proxy represent a majority of the outstanding shares of the company). Additionally, for a matter related to the part of Subparagraph 5 regarding mergers, legal opinion from the Cayman Islands is that Article 233(6) of the Cayman Islands Companies Law provides that the matter can only be approved through a special resolution. Where the Articles of Incorporation have other regulations governing the resolution, it shall follow the relevant provisions of the Articles of Incorporation. Hence, the part of Subparagraph 5 related to mergers is included Article 31(c) of the Articles of Incorporation. Matters regarding the number of attendants at the shareholders' meeting are specified in the provisions of Article 51 (stating that the motion may be adopted by a shareholders' meeting where the shareholders attending in person or by proxy represent a majority of the outstanding shares of the company).
Regulations related to supervisors.	As the Company has not appointed a supervisor, there is no amendment to the Articles of Incorporation regarding this matter.	Cayman Islands Companies Law provides no special regulations governing supervisors.	As the Company has not appointed a supervisor, there is no amendment to the Articles of Incorporation regarding this matter.
5. After the power of attorney form is delivered to the company, if a shareholder intends to personally attend the shareholders' meeting or intends to exercise voting rights by correspondence or electronic means, the shareholder shall provide, two days prior to the convening of the shareholders' meeting, a written notice to the company to revoke the power of attorney. Where the shareholder fails to revoke the power of attorney after the specified	Cayman Islands Companies Law provides no special regulations governing power of attorney forms or collection of power of attorney forms. Provisions from Paragraph 5 are therefore included in Article 62A of the Articles of Incorporation.	Cayman Islands Companies Law provides no special regulations governing power of attorney forms or collection of power of attorney forms.	Legal opinion from the Cayman Islands states that under Common Law, a person may revoke his/her proxy by attending the meeting in person. The provisions of Paragraph 5 may not be enforceable.

projection of shareholders' Important matters Incorporation and description thereof and description thereof and description thereof and description thereof Laws of inc Cayman hashare been prover sin methoding prevail. Differences 1. Shareholder(s) who hashare been continuously holding if shares of the Company request in writing the supervisors of the Company to institute, for the Company, an action against a director of the Company to institute, for the Company, an action against a director of the Sorke Exchange (TWBE) Company, and Tawan Tapel District Coart against the Company, shall replace at shareholder rules of the Gompany, and the Articles of the Company to institute, for the Company to institute, for the Company to institute, for the Company to institute. The Company and the Articles of the Company to institute, for the Company to institute, for the Company to institute. The Company shall replace at shareholder rules of the Gompany. The the shareholder makes the company to harden the company with the following company to institute. The Company to initiate a lingation with a period of 30 days has passed after the shareholder rules of the Company. The the company to harden the company shall replace at the company to institute. The court of first instance at lingation with the traces of Incorporation the Cayman blands state shareholder may initiate lingation the company. When receiving a a request, the shareholder may initiate lingation shareholder rules the company. When receiving a a request the shareholder may initiate lingation shareholder rules the company. When receiving a a lingation agains the company. Shareholders, a lingation agains a director believes that the lingation does not benefit the company director shall at difficutory regulations of the company. The company, or has reepassed the aution receives and lingation gains the company. The holde company. The left count for the company. T				
Protection Differences Differences important matters and description thereof thereof Differences exercised by an attending proxy shall prevail. The Articles of Incorporation of the Carpman Islands does not near any special request or requirements nor requirements nore	Key matters related to the	Provisions in the Articles of	Laws of the Cavman	
Important nates: and description intereor thereof period, the voting rights grows yshall prevail. and description thereor thereof 1. Shuebolder(s) who continuously holding 1% or more of the total number of the company, over six nonthe may equest in writing the Company, an action against a director of the frequest, the varies of the first instance. Cayman Islands does not probabitons on this matter. Legal opinion from Cayman Islands stars that a thickugh the provides neither specify restrictions regarding abars of the total appoint any supervisor, but institute a point of law appoint any supervisor, but institute a point of law appoint any supervisor, but institute a point of law appoint any supervisor, but appoint any supervisor, but an addescription of the Tawan but be court of jurnsdiction not initiate lingation of the first instance. Legal opinion from Cayman based by the appoint any supervisor what appoint any supervisor what appoint any supervisor what supervisor what apprive any supervisor what and be court of jurnsdiction not initiate lingation with the following company, and campart and description. A court with apprive and the Articles of Incorporation. A court start but court first instance. Legal opinion from Cayman and the articles of the actic court. I A company. The court of first instance a difficut on write shall be faive and the company. And count apprive the supervisor dus the cayman Islands, a director is not obligad to apprive the supervisor dus the cayman Islands and the company. And count apprive to supervisor with any apprive to supervisor with the cayman Island supaprive to supervisor with the cayman Islands and the				Differences
period, the voting rights exercised by an attending proxy shall prevail. The Articles of Incorporation of the Companies Law Companies Law Legal Daw Companies Law Companies Law Companies Law Law Law Companies Law Law Law Law Law Law Law Law Law Law				
 Exercised by an attending proxibility provides provid		and description thereof		
proxy shall prevail.The Articles of Incorporation of the Company to holding 1% continuously holding 1% continuously holding 1% containuosly holding 1% containuosly holding 1% containuosly holding 1% containuosly holding 1% containuosly holding 1% containuosly holding 1% company to institute, for the Company to institute, for the Articles of pragraphs 1 and 2 relation on included in Article 123 of the Articles of Incorporation. A court with the Articles of Incorporation a shareholder, a director is not obliged to the Company. The Company director shall be arowice is not obliged to the Company the aroy is a director is not obliged to the Company. The Company director shall a ditigation against anders the Company the aro				
1. Shareholder(s) who has/have been continuously holding 1% or more of the total number of the outstanding shares of the Company over six months may expersion writing the supervisors of the company, an action against a director of the for Company, an action against a director of the for the first instance. The Articles of Incorporation appoint any supervisor, did not appoint any supervisor, the Taiwan states that have any special appoint any supervisor, the Taiwan supervisors of the supervisors of the for the first instance. Legal opinion from Cayman Islands states that although the Articles of Incorporation space in the states of the Taiwan supervisor with an independent director of the addit committee. In a sortal supervisor with an independent director of the addit committee. In a sortal supervisor with an independent director of the addit committee. In a sortal supervisor with an independent director of the addit committee. In a sortal supervisor with an independent director of the addit committee. In a committee. It supervisors are replace of the addit committee. In a committee. It supervisors are replace of the addit committee. It supervisors are replace of the company. Tai supervisor with independent directors of the company ball starbolder is a plaintiff who will not aproved firaud and the vorking supervisor with supervisor with an independent director of the addit committee. It supervisors are replaces of the Company ball starbolders is a plaintiff who will not aproved firaud and the vorking supervisor with supervisors of the company. In the supervisor with supervisors of the company. In the complate the supervisors of the company and the comp ap				
 hashave beri continuously holding 1% hase statishised as and inversity more of the total shares of the Company request in writing the apportions of the Company to institute, for the Company, an action against a director of the Company, and Taiwan Tape District Court. Where the supervisor does are proid of 30 days has pussed after the shareholder makes the against the Company. The thigation patient the supervisors of the Company to institute, for the Company to institute, for the the shareholder apprised after the shareholder makes the shareholder or (B) to supervisors are replaced with independent director included in Article 123 of the Articles of Incorporation. A court with the Articles of Incorporation as hareholder, included in Article 123 of the Articles of Incorporation as hareholder, and the cayman Islands states that Article 123 of the Articles of Incorporation as hareholder, and the cayman Islands states that Article 123 of the Articles of Incorporation mass fail intitate, where cay and is a director is an the linguistion will the Cayman Islands states that Article 123 of the Articles of Incorporation mass fail the Cayman Islands states that Article 123 of the Articles of Incorporation mass fail the Cayman Islands states that Article 123 of the Articles of Incorporation mass fail the Cayman Islands is inclined to the Cayman Islands free for the Cayman Islands (refer to swith the cayman Islands (refer to can still be ratified by the for the fails on act diligent bus instructor and the reportion as accord the company. The be associated the company. If he shareholders a linguisticator in for the cay and Islands (refer to swith the cayman Islands (refer to swith the cayman Islands (refer to swith the au				
 communously holding 1½ Cayman Islands does not his matter of the company, and faivan rape of the company director of the company, and faivan rape of the company director of the company, and faivan rape of the company director of the company. The company fair and there of the company director is not obliged to the company that and the rape of the company that and the rape of the company the rape of the company. The competent court of the structes of the company to the darticles of the company to the darticle 123 of the Articles of the company to the company to the darticle of the company to the darticle of the company the company to the darticle of the company to the failed by the company to the darticle of the company to the darticle of the company to the failed by the company to the company to the company to the failed by the company to the failed by the company to the company to the company to the company to the failed by the company to the com				
or more of the totalhave any special request or irequirements nor requirements or restrictions requirements or restrictions requirements or restrictions requirements or issuftion of the company, an action against a director of the Company to institute, for the first instance. Company to institute, for the first instance. Company to institute, for the first instance. The first instance. 2. Where the supervisors of the company to infitute instance. 2. Where the supervisor of the company to infitute instance. 2. Where the supervisor of supervisors of the company shall replace at a period of jurisdiction of the first instance. 2. Where the supervisor of a large at to supervisors at replace of the audit committee. Hence, parts of the Article 123 of the Article 123 of the Articles of Incorporation. A court with instands stands the artified by the stareholders in allogain or stareholders in other shareholder is a further with independent directors of the audit committee. Teace, parts of the Articles 123 of the Articles 123 of the Articles of Incorporation. A court with instands state fulfigation and instands state fulfigation singent stands state fulfigation shareholder is a fue company to large the lingation shareholder is a fue company to large the lingation shareholder is a fue company to large the sanderolation the day mas hall the faight on a lingent in advirt the sanderolation with a a lingent in sander and the cayman lalands. the cayman lalands of the cayman lalands of the cayman lalands of the cayman lalands of the cayman lalands of the cayman<				
 number of the outstanding shares of the Company for the Company vant any supervisor, but has established an audit committee. In accordance this item. According to the Company, and Taiwan gainst a director of the Company, and Taiwan Taiper District Court may with TaiJace District Court may in the Company the additer to a supervisor with an included in Article 123 of the Articles of the audit commuter and the additer of the company, and taiwan shareholder makes the shareholder makes the shareholder makes the shareholder is a supervisor with an included in Article 123 of the Articles of the Articles of the Company that addite the audit commuter for the Cayman Islands. According to the lawan shareholder, a director is not oblight of the addite company to addite the addite commuter. Legal opinion from the Cayman Islands and the raiging the lawan shareholder, a director is not oblight of the addite company to addite the addite commuter the addite of the addite commuter the addite of the addite company. The company the allows that Article 123 of the Articles of the Articles of the Articles of the Cayman Islands state Articles of the Cayman Islands state addite to a shareholder is a greatest from a shareholder is a greater from a shareholder is a trice tor is not oblight of the Cayman Islands and the addite company the addite the Cayman Islands (refer to believes that the litigation adjust is initiated of the Cayman Islands (refer to believes that the litigation adjust is initiated for the company. The company and the addite the addite to the company and the addite the addite to the company and the addite to the company and the addite to the company and the addite to the company. The company and the addite to the company and the the addite to the company. The company and the the addite to the company and the the cayman Islands (refer to the Cayman Islands (refer to the Cayman Islands (refer to the company. The company. The company. The company. The company. The company. The company and the the said directo				
 shares of the Company to institute, for the Company, an action the Company to institute, for the first instance. Where the supervisor does the company shall replace a supervisor with an independent director an acti sa legal violation or trespasses an authorized scope of a scope and cannot be fulfield by the shareholder (or (B) where an act is a legal violation or trespasses an authorized scope of a scope and cannot be fulfield by the shareholder (or (B) where an act is a legal violation or trespasses an authorized scope of a scope and cannot be fulfield by the shareholder (or (B) where an act is a legal violation or trespasses an authorized scope of a scope and cannot be fulfield by the shareholder (or (B) where an act is a fraud against a microporation. A court with indicating the subtroit of the Articles of the Articles				
 over six months may request no writing the sectablished an audit committee. In accordance with Tai-Zheng-Shang No. 1011702189 of the Tawan gainst a director of luw in thir 20189 of the Tawan Taipei District Court may company, and Taiwan Taipei District Court may independent director serving in an audit committee. And and there the shareholder makes the request, the shareholder is a fraud against a minority of the Articles of Incorporation. A court with shareholder is a fraud against a minority of the Articles of Incorporation. A court with shareholder is a plaintiff who will not allow the company the target state and there are shareholder is a plaintiff who will not allow the company the target state and there are shareholder is a plaintiff who will not allow the company the state of the company the target state and there are shareholder is a plaintiff who will not allow the company the state state and the state of the company the state and the state states and the state states and the states of the company the state and the states of the company the states and thend the states and the states and the states and the states and				
request in writing the supervisors of the Company to institute, for the Company, an action gainst a director of the Company, and Taiwan Taipei District Court may be the court of jurisdiction for the first instance. 2. Where the supervisor does supervisors are replaced with natependent director a period of 30 days has passed after the shareholder makes the request, the shareholder may initiate lifugation of the Acticles of nout of first instance shareholder in the company. The court of first instance shall be Taiwan Taipei District Court. Shareholder of the company. District Court. Shareholder is a lengel with independent director of the audit committee. Hence, parts of paragraphs I and 2 relating to supervisors are replaced with independent director of the audit committee, and included in Article 123 of the Articles of the Articles of the Articles of the Company to shareholder, and included in Article 123 of the Articles of the Cayman Islands, a director in the laws of the Cayman Islands, a director in the lift stoin does not benefit the company. The conducting the bis provision. A court of the Cayman Islands is mitted for the company as a dilegating and the laws of the left column for details). A court of the company, a director in the said director islatified by the shareholders and provided. A court of the company, and where the said and where the				
supervisors of the company, and raiwan rate includes a supervisor with a matchinger Sharg No. Stocks Exchange (TWSE) on July 27, 2012, a company, and raiwan rate litigation with a supervisor with an actival segal with the following company, and raiwan rate litigation with a supervisor are replaced by the shareholder makes the rate shareholder makes the radius of the company initiate a litigation with a supervisor are replaced with independent director serving in an audit or supervisors are replaced with independent directors of the addit committee. And include and nuclei 213 of the Articles of Incorporation. A court with a stareholder, and the major Jurisdiction (including Taiwan Taipei District Court. Court, Supervisor as shareholder, and the major Jurisdiction (including Taiwan Taipei District Court. Court) shall be the competent court. Legal option from the Cayman Islands, a director is the save of the cayman Islands, a director is to bleget to initiate, when receiving a request, then ashareholder is a plaintiff who will not allow the company to adopt non-interference with is Subparaigner, the director is not obliged to initiate, when receiving a request from a shareholder, a supervisor of the savid firector is not obliged to initiate, when receiving a request from a shareholder is a plaintiff who will not allow the company to be fire company to a shareholder is a supervisor of the cayman Islands, a director is the savid fire cort is not obliged to initiate, when receiving a request from a shareholder. Is and the receives a company, where the altigation will be statustory regulations of the Cayman Islands (refer to remany company there the act is with the save core of the company as goor of the company to the left of count for the litigation will be the save of the company as a may, in response, request the save the litigation supervisor of the company. The company. The company. The company. The company for the company the remains from the company. The company the company in the company the company. The comp		appoint any supervisor, but		
Company to institute, for the Company, an action Taipei District Court may be the court of jurisdiction for the first instance. 2. Where the supervisor does sorving in an audit a period of 30 days has passed after the shareholder makes the parsaged abs 1 and 2 relation shareholder, or (B) parsagrabs 1 and 2 relation to the audit committee, and included in Article 123 of the Articles of Incorporation. A court with iprisdiction (including Taiwan Taipei District Court of First instance shall be Taiwan Taipei District Court. Soft the Company the shall be Taiwan Taipei District Court. Soft the Company as a company director shall at diligation gainst and be the company there the ling ation of the active soft incorporation and soft soft the company to the Cayman Islands, a di director in a shareholder at diligently and taked holding 3% or more shares, a ling director if the said director believes that the ling intervent the ling ation does not benefit the company director shall at diligation y as a controlling addirector believes that the ling intervent the ling ation does not benefit the company to the shareholder is a plaintiff who will not and the major shareholder is a plaintiff who will not advent on interference vita state the ling intervent the li				directly initiate a point of law
 the Company, an action against a director of her court of jurisdiction independent director in the shareholder makes the request, the shareholder makes the request, the shareholder makes the court of jurisdiction (including Taivan Taipei District Court. District Court. Taking Tipe District Court and the company shareholder is a director is not obliged to infinite. When receiving a net is a finue director is not obliged to the caryman Islands. According to the laws of the caryman Islands. According to the caryman Islands are of the caryman Islands. According to the caryman Islands. According to the caryman Islands are of the caryman Islands. According to the caryman Islands are of the caryman Islands. According to the caryman Islands are of the caryman Islands. According to the caryman Islands are altigation against another the cardinaction against another the cardinaction of the carymany. The caryman Islands are of the carymany as a good administrator in containstruction of the tegal opinions from the lead opinions from the lead opinions from the lead opinions from the lead opinions from the laws at the laws of the lead opinions from the caryman Islands are of the company. The company may and the				against a director.
against a director of the Company, and Taiwan Taipei District Court may be the court of jurisdiction of the director is of the director stareholder makes the request, the shareholder may initiate litigation against the Company. Sha request, the shareholder makes the request, the shareholder for the Articles of Incorporation. A court with parisdiction (including Taiwan Taipei District Court, shall be the competent court. Legal option from the Cayman Islands states that Article 123 of the Articles of Incorporation must fulfill the statictory regulations of the Cayman Islands, a director is not obliged to initiate, when receiving a request from a shareholder holding 3% or more shares, a litigation against a mother the orticle believes that the litigation does not benefit the company.Neorening to the laws of the cayman Islands, rad the statification the company, or the statification the statification the statification the statification <b< td=""><td></td><td></td><td></td><td></td></b<>				
Company, and Taiwan Taipei District Court may be the court of jurisdiction for the first instance. 2. Where the supervisor des- shareholder makes the request, the shareholder may initiate litigation against the Company. The court of first instance shall be Taiwan Taipei District Court. 1. A company director shall act diligation yate corr for easily the statutory regulations of the Cayman Islands. According to the last statutory initiate, when receiving a request the nere first or supervisor with an of the statutory regulations of the Cayman Islands. According to the last statutory initiate, when receiving a request from a shareholder, a director is not obliged to initiate, when receiving a request from a shareholder, a differer with initiate when receiving a request from a shareholder, a differer with company. T. A company director shall act diligently and takedua care of the company as a good administrator in conducting the business operation of the company sta good administrator in conducting the business operation of the company state act diligently and takedua care of the company as a good administrator in conducting the business operation of the company state act diligently and takedua care of the company as a good administrator in conducting the business operation of the company state.				
Tarjei District Court may company shall replace a an act is a legal violation or trespasses an authorized scope of a period of 30 days has passed after the shareholder makes the paragraphs 1 and 2 relation request, the shareholder fm audit committee, eners of may mitiate lingation paragraphs 1 and 2 relation against the Company. fm audit committee, and may mitiate lingation fm audit committee, and paragraphs and 2 relation fm audit committee, and paragraphs and 2 relation fm audit committee, and paragraphs and and fm audit committee, and paragraphs and and the fm audit an Article of paragraphs and and fm artipe of the articles of paragraphs and and the fm artipe of the articles of				
be the court of jurisdiction supervisor with an independent director a period of 30 days has passed after the shareholder makes the shareholder makes the shareholder makes the visit independent directors of the addit committee, ence, parts of against the Company. The the Articles of Incorporation. A court with jurisdiction (including Taiwan Taipei District Court. Court) shall be the component court. Legal opinion from the Cayman Islands. According to the Iavs of the Cayman Islands, a director is not obliged to initiate, when receiving a litigation seeking legal referes a litigation or implementing such act exerts a company. The organy such act exerts a litigation against and bin or interference with interactor in the supervisor against and such				
1 A courd of the company. an audio an audio supervisor of serving in an audio supervisor serving in an audio supervisor. an authorized scope of a company, and cannot be ratified by the beratified by the beratiked beration of the audio committee. Hence, parts of the articles of against the shareholder makes the request the shareholder in the company in the aution (including against the company time to request the shareholder. an authorized scope of a company, and cannot be ratified by the berating against the company in the company in the company in the aution (including against the company in the company is a shareholder is a provided in a shareholder is a shareholder is a ling attor may is the company is a shareholder is a ling attor may is a shareholder is a ling attor may is a shareholder is a ling attor more shares, a ling attor may is a shareholder is a since is a ling attor may is a shareholder is a ling attor may is included within Artrice is a since is a sinclined to a proof fraud and t				
 2. Where the supervisor does a period of 30 days has passed after the shareholder makes the request, the shareholder makes the committee. Hence, parts of shareholder, and tis a finud against a minority of shareholder makes the included in Article 123 of the Articles of Incorporation. A court with jurisdiction (including Taiwan Taipei District Court) shall be the competent court. Legal opinion from the Cayman Islands. According to the laws of the Cayman Islands, a director is not obliged to initiate, when receiving a litigation is mitated for the Sameholder is included within against and diverses and director is a spareholder. It is not obliged to initiate, when receiving a litigation is initiated for the Sameholder is included within against and the violation is included to initiate, when receiving a litigation is initiated for the company. The company with the legal optimon form the cayman Islands shareholder. Sameholder, a litigation against and the violation is initiated for the sameholder is included violation against and the company to the laws of the Cayman Islands, a director is not obliged to initiate, when receiving a litigation is initiated for the sameholder is included violation deces not benefit the company. The company where the act is within the authorized scope but can still be ratified by the shareholders. 1. A company director shall a taking into consideration deces not benefit the growisons of the columny of the target or violates the provided area to the legal optimis from the legal optimis from the request of the company. If the provisions of party duries of a company. If the provisions of the legal optimis from the director violates the articles of the rompany is a good administrator in conducting the business operation of the company is 1, 2, and 3 are included within Article of aragemany sa goog operation of the company is 1, 2, and 3 are included within Article of a company. If the provisions of the aragemany is 1, 2, and 3 are included within Article of the ar				
not initiate litigation when pargeraphs I and 2 relating shareholder makes the request, the shareholder may initiate litigation against the Company. The court of first instance shareholder District Court.be ratified by the where an act is a fraud against the Company. The the Article 123 of the Article s of Incorporation. A court with jurisdiction (includies of Town Taiven Taipei District Court. Legal opinion from the Cayman Islands. States that Article 123 of the Articles of Incorporation must fulfill the statutory regulations of the Cayman Islands. According to the laws of the cayman Islands states that another director is not obliged to initiate when receiving a director is not obliged to biding 3% or more shares, a litigation against another director if the said director believes that the litigation does not benefit the company.be the Cayman tand the violator implementing such exceed the company, must be a litigation against another director if the said director believes that the litigation does not benefit the company.According to the Cayman that Article the Cayman funds.1. A company director shall at caymany director shall ere of the company so good administrator in conducing the business operation of the company; it he/she has acted contrary to this provision.Taking into consideration the legal opinions from the Cayman Islands, fore to the legal opinions form the Cayman Islands are of the company; or has trespassed the authorized scope but can still be ratified by the shareholders.According to the Cayman thate the indication the legal opinions from the Cayman Islands (refer the company. The company may, in response, request the or the company sof the sprokisos of Paragraphs 1,				
 a period of 30 days has passed after the shareholder makes the request, the shareholder makes the company. The court of first instance shall be Taiwan Taipei District Court. District Court. District Court. District Court. Court of first instance in the Articles of competent court. Legal opinion from the Cayman Islands states that Article 123 of the Articles of Incorporation A court with the state of the Articles of Incorporation must fulfill the statutory regulations for the Cayman Islands, a director is not obliged to initiate, when receiving a request from a shareholder, a litigation against another director if the said director is not obliged to believes that the litigation against another director if the said director is not obliged to believes that the litigation against another director if the said director is not obliged to believes that the litigation against another director if the said director is not obliged to bolig to company. A company director shall act for the company must be a fligation against another director if the said director is not obliged to bolig against another director if the said director is the elgal opinions from the Cayman Islands (refer the company, so rast respassed the authorized scope of the company, or has trespossed the company, if he/she has acted contrary to this provision. A company director shall act for the legal opinions for the legal opinions for the legal opinions for the company. The company, if he/she has acted contrary to this provision. 				
 passed after the 'shareholder makes the request, the shareholder may initiate litigation against the Company. The court of first instance shall be the Company. The court of first instance shall be the Company. The court of first instance shall be the Company the Court. Legal opinion from the Cayman Islands states that Article 123 of the Articles of Incorporation must fulfill the statutory regulations of the Cayman Islands, a director is not obliged to initiate, when receiving a request from a shareholder is a litigation is not obliged to initiate, when receiving a litigation against another a litigation is not obliged to initiate, when receiving a litigation against another a litigation is not benefit the company. 1. A company director shall act de company. if he/she has acted contary to this provision. 1. A company director shall act dilgently and take dua good administrator in conducing the business operation of the company; if he/she has acted contary to this provision. 1. A company director shall act dual take dua good administrator in conducing the business operation of the company; if he/she has acted contary to this provision. 1. A company director shall act dual take dua good administrator in conducing the business operation of the company; if he/she has acted contary to this provision. 1. A company director shall act dual take dua good administrator in conducing the business operation of the company; if he/she has acted contary to this provision. 1. A company director shall act dual take dua good administrator in conducing the business operation of the company; if he/she has acted contary to this provision. 1. A company director shall act dillegently and take dua good administrator in conducing the business operation of the company; if he/she has acted contary to this provision. 1. A company director shall act dillegently and take dua good administrator in conducing the business operation of the condumy; if he/she has acte				
Shareholder makes the request, the shareholder may initiate litigation against the Company. The court of first instance shall be Taiwan Taipei District Court. with independent directors of the audit committee, and the Articles of Incorporation. A court with Taiwan Taipei District Court) shall be the competent court. Legal opinon from the Cayman Islands states that Article 123 of the Articles of Incorporation must fulfill the statutory regulations of the Cayman Islands. According to the laws of the Cayman Islands, according to the laws of the Cayman Islands, according to the laws of the Cayman Islands, a director is not obliged to initiate, when receiving a request from a shareholder interference believes that the litigation does not benefit the company. initiate, of the articles of Incorporation must fulfill the statutory regulations of the Cayman Islands, a director is not obliged to initiate, when receiving a request from a shareholder interfere with interfere with inthe company. Fe to cayman Islands ferer included within				
request, the shareholder may initiate litigation against the Company. The court of first instance shall be Traiwan Taipei District Court. District Court. Dist			against a minority of	
 against the Company. The court of first instance shall be Taiwan Taipei District Court. District Court. Court shall be the Articles of Incorporation Ac court with jurisdiction (including Taiwan Taipei District Court. Court shall be the Articles of Incorporation must blands states that Article 123 of the Articles of Incorporation must Huffill the statutory regulations of the Cayman Islands. A director is not obliged to initiate, when receiving a request from a shareholder is an director is not obliged to initiate, when receiving a ligation against another director if the said director believes that he litigation against another director if the said director believes that he litigation does not benefit the company. A company director shall act dilgently and take due care of the company Is ago ad administrator in company. A company director shall act dilgently and take due care of the company Is ago ad administrator in company. A company director shall act dilgently and take due care of the company Is ago ad administrator in company. A company director shall act dilgently and take due care of the company Is ago ad administrator in conducting the business operation of the company, if he/she has acted contray to this provision. A company to this provision. 	request, the shareholder		shareholders (in other	
court of first instance shall be Taiwan TaipeiIncorporation. A court with jurisdiction (including Taiwan Taipei District Court) shall be the competent court. Legal opinion from the Cayman Islands states that Article 123 of the Articles of Incorporation must fulfill the statutory regulations of the Cayman Islands, a director is not obliged to initiate, when receiving a request from a shareholder, a litigation against another director if the said director believes that the litigation does not benefit the company director shall at diligently and take due care of the company, if he'she has acted contraty to this provision,Incorporation. A court with instance and the major shareholder is a plaintiff who will not allow the company to allow the company must be provided A court of the Cayman Islands is inclined to not interfare with internal activities of a company director shall at diligently and take due care of the company, if he'she has acted contraty to this provision,Taking into consideration the legal opinions from the tegal opinions from the tegal opinions from the tegal opinions from the the left column for details), fueled within Articles ofAs per the Cayman talaws the company. As per the Cayman talads law, adrector has fiduciary duties to the amapring the said fiduciary duties to the sid fiduciary duties to the left column for details), for the Articles ofAccording to the Cayman the company. The company. The company. The company the company. The company. 		included in Article 123 of	words, the target	
 shall be Taiwan Taipei District Court. jurisdiction (including Taiwan Taipei District Court) shall be the competent court. Legal opinion from the Cayman Islands states that Article 123 of the Articles of Incorporation must fulfill the statutory regulations of the Cayman Islands. According to the laws of the Cayman Islands idrector believes that the litigation does not benefit the company. A company director shall act diligently and take due care of the company as a good administrator in conducting the business operation of the company if he/she has acted contray to this provision, A company to this provision. A company if the staresholder, and where the said 	against the Company. The			
District Court.Taiwan Taipei District Court) shall be the competent court. Legal opinion from the Cayman Islands states that Article 123 of the Articles of Incorporation must fulfill the statutory regulations of the Cayman Islands. According to the laws of the Cayman Islands, a director is not obliged to initiate, when receiving a request from a shareholder holding 3% or more shares, a litigation against another director if the said director believes that the litigation does not benefit the company.and the major shareholder the Subparagraph, then a proof of fraud and the violator implementing such act exerts a controlling right over the company where the act is within the authorized scope of the company, or has trespassed the authorized scope but care of the company as a good administrator in conducting the buiness operation of the company; if he/she has acted contrary to this provision,Taking into consideration the legal opinions from the legal opinions from the legal opinions from the compary. If the said (ifticary duties to the company. If the margraphs 1, 2, and 3 are included within Articles ofand the major alto the said fiduciary duties to the company. The company margraphs 1, 2, and 3 are included within Articles ofand the major alto the said fiduciary duties to the company. The company margraphs 1, 2, and 3 are included within Articles of				
 Court) shall be the competent court. Legal opinion from the Cayman Islands states that Articles of Incorporation must fulfill the statutory regulations of the Cayman Islands. According to the laws of the Cayman Islands, a director is not obliged to initiate, when receiving a request from a shareholder is an aproof of fraud and the violator implementing such act exerts a litigation against another director if the said director believes that the litigation does not benefit the company. A company director shall at the legal opinions from the cayman Islands (refer to the company, or has trespassed the authorized scope of the company, or has trespassed the authorized scope of the company, or has trespassed the authorized scope of the company, or has trespassed the authorized scope of the company, or has trespassed the authorized scope of the company, or has trespassed the authorized scope of the company, or has trespassed the authorized scope of the company. If the first here included within Article of area of the company if he/she has acted company; of the first of the fi		jurisdiction (including		
 competent court. Legal opinion from the Cayman Islands states that Article 123 of the Articles of Incorporation must fulfill the statutory regulations of the Cayman Islands, a director is not obliged to initiate, when receiving a request from a shareholder holding 3% or more shares, a litigation against another director if the said director believes that the litigation does not benefit the company where the act is within the authorized scope of the company, or has trespassed the authorized scope of the company, or has trespassed the authorized scope but can still be ratified by the shareholders and guidentiated for the left column for details), if he/she has acted contrary to this provision, 97 A of the Articles of 	District Court.			
 opinion from the Cayman Islands states that Article 123 of the Articles of Incorporation must fulfill the statutory regulations of the Cayman Islands. According to the laws of the Cayman Islands, a director is not obliged to initiate, when receiving a request from a shareholder holding 3% or more shares, a litigation against another director if the sid director believes that the litigation does not benefit the company. A company director shall at diligently and take due care of the company; if he/she has acted contarty to this provision, A company director shall at diligently and take due care of the company; if he/she has acted A company director shall at diligently and take due contarty to this provision, A company director shall at diligently and take due contarty to this provision, A company director shall at company if he/she has acted A company. A company director shall at diligently and take due care of the company; if he/she has acted A company for the company; if he/she has acted A the provisions of paragraphs 1, 2, and 3 are included within Articles A the company for the company; if he/she has acted A the provisions of A the provisions of A the company. A the company for the company; if he/she has acted A the company if he/she has acted				
Islands states that Article 123 of the Articles of Incorporation must fulfill the statutory regulations of the Cayman Islands. According to the laws of the Cayman Islands, a director is not obliged to initiate, when receiving a request from a shareholder holding 3% or more shares, a litigation against another director if the said director believes that the litigation does not benefit the company.director is not obliged to violator implementing such act exerts a controlling right over the Cayman Islands is inclined to not interfere with internal act diligently and take due care of the company as a good administrator in conducting the business operation of the company; if he/she has acted contary to this provision,Islands states that Article a litigation satures of the cayman Islands, a director site to the left column for detailshy for he/she has acted contary to this provision,dipter that the cayman islands are the company.1. A company director shall act diligently and take due care of the company as a good administrator in conducting the business operation of the company; if he/she has actedTaking into consideration the left column for detailshy fuely and take due to the for the rowspany. Or the Artricles of Paragraphs 1, 2, and 3 are included within Artricle or the tricles ofAccording to the Cayman Islands companies Law, a director has fiduciary duties to the company. If the director violates the said fluciary duties to the company. If the company. The company may, in response, request the				
123 of the Articles of Incorporation must fulfill the statutory regulations of the Cayman Islands, According to the laws of the Cayman Islands, a director is not obliged to initiate, when receiving a request from a shareholder a litigation against another director if the said director believes that the litigation does not benefit the company.with respect to the litigation senting autor of fraud and the violator implementing such act exerts a controlling right over the company must be provided1. A company director shall act diligently and take due care of the company as a good administrator in conducting the business operation of the company;Taking into consideration the legal opinions from the Cayman Islands (refer to the left column for details), the provisions of Paragraphs 1, 2, and 3 are inconducting the business operation of the company;According to the Cayman Islands Companies Law, a director has fluciary duties to the company. If the director viol the arcuices of a director viol the arcuices of paragraphs 1, 2, and 3 are inconducting the business operation of the company; if he/she has actedAckcording to the Cayman Islands Companies Law, a director has fluciary duties to the company. If the director viol thes provision, 97A of the Articles of A of the Articles of A of the Articles of A of the Articles of A of the Articles of and where the saidAccording to the Cayman Islands company. If the company. If the company, in response, request the				
Incorporation must fulfill the statutory regulations of the Cayman Islands. According to the laws of the Cayman Islands, a director is not obliged to initiate, when receiving a request from a shareholder holding 3% or more share- a litigation against another director if the said director believes that the litigation does not benefit the company.litigation is initiated for this Subparagraph, then a proof of fraud and the violator implementing such act exerts a controlling right over the company must be provided1. A company director shall act diligently and take due care of the company as a good administrator in conducting the business operation of the company;Taking into consideration the legal opinions from the Legal opinions from the Legal opinions of Paragraphs 1, 2, and 3 ar included within Article 97A of the Articles ofAs per the Cayman Islands (refer to the left column for details), the provision, and where the saidAccording to the Cayman Islands (refer to the left column for details), the provisions of1. A company director shall act diligently and take due care of the company; if he/she has actedTaking into consideration the legal opinions from the Cayman Islands (refer to the provisions of Paragraphs 1, 2, and 3 ar included within ArticleAs per the Cayman sin fulle and where the saidAccording to the Cayman Islands such the third party may request damage payments from the company. If the director violates the and where the saidAccording to the Cayman the attributed to the shareholders.				
 the statutory regulations of the Cayman Islands. According to the laws of the Cayman Islands, a director is not obliged to initiate, when receiving a litigation against another director if the said director believes that the litigation does not benefit the company. A company director shall at dilgently and take due care of the company as a good administrator in conducting the business operation of the company; if he/she has acted contrary to this provision, A company director shall at dilgently and take due contrary to this provision, A company director shall at dilgently and take due contrary to this provision, A company director shall at dilgently and take due contrary to this provision, A company director shall at dilgently and take due contrary to this provision, A company director shall at dilgently and take due contary to this provision, A company director shall at dilgently and take due contary to this provision, A company director shall at dilgently and take due contary to this provision, A company director shall at dilgently and take due contary to this provision, A company director shall at dilgently and take due contary to this provision, A company director shall at dilgently and take due contary to this provision, A company director shall at a dilgently and take due contary to this provision, A company director shall at dilde within Article A company director shall at dilde within Articles of A company director and and where the said A company director and and where the said A company director and and where the said A company director and and where the said				
the Cayman Islands. According to the laws of the Cayman Islands, a director is not obliged to initiate, when receiving a request from a shareholder a litigation against another director if the said director believes that the litigation does not benefit the company.litigation is initiated for this Subparagraph, then a up of of fraud and the violator implementing such act exerts a company must be provided1. A company director shall act diligently and take due care of the company as a good administrator in conducting the business operation of the company; if he/she has acted contrary to this provision,Taking into consideration the left column for details), the provisions of 97A of the Articles ofAccording to the Cayman Islands. I the Articles of are and where the said difuciary duties to the company.1. A company director shall act diligently and take due care of the company as a good administrator in conducting the business operation of the company; if he/she has acted contrary to this provision,Taking into consideration the left column for details), the provisions of 97A of the Articles ofAccording to the Cayman Islands (refer to the provisions of Paragraphs 1, 2, and 3 are included within Article 97A of the Articles ofAccording to the Cayman the articles of are and the violator in the provision of portion of the company; or has acted contary to this provision,According to the Cayman the articles of are and the company in response, request the and where the as aid and where the said and where the said				
 According to the laws of the Cayman Islands, a director is not obliged to initiate, when receiving a request from a shareholder holding 3% or more shares, a litigation against another director if the said director believes that the litigation does not benefit the company. A company director shall act diligently and take due care of the company as a good administrator in conducting the business operation of the company; if he/she has acted contrary to this provision, A company director shall act diligently and take due care of the company; if he/she has acted contrary to this provision, A company director shall act diligently and take due care of the company; if he/she has acted contrary to this provision, A company director shall act diligently and take due care of the company; if he/she has acted contrary to this provision, A company director shall act diligently and take due contrary to this provision, A company director shall act diligently and take due contrary to this provision, A company director shall act diligently and take due contrary to this provision, A company director shall at dilugently and take due contrary to this provision, A company director shall act diligently and take due contrary to this provision, A company director shall at dilugently and take due contrary to this provision, A company director shall at dilugently and take due contrary to this provision, A company director shall at dilugently and take due contrary to this provision, A company director shall at dilugently and take due contrary to this provision, A company director shall at dilugently and take due contrary to this provision, A company director shall at dilugently and take due contrary to this provision, A company director shall A company director shall A company director shall<td></td><td></td><td></td><td></td>				
 the Cayman Islands, a director is not obliged to initiate, when receiving a request from a shareholder, holding 3% or more shares, a litigation against another director if the said director believes that the litigation does not benefit the company. a Court of the Cayman Islands, is used have a controlling right over the company must be provided A court of the Cayman Islands is inclined to not interfere with internal activities of a company, where the act is within the authorized scope of the company, or has trespassed the authorized scope but can still be ratified by the shareholders and fulfills the intent of a majority of shareholders. A company director shall act diligently and take due care of the company as a good administrator in conducting the business operation of the company; if he/she has acted contrary to this provision, of the Articles of 97A of the Articles of 97A of the Articles of 1000 and where the said 				
 A company director shall act diligently and take due care of the company y a diligently and take due care of the company y a good administrator in conducting the business operation of the company; A company director shall act diligently and take due care of the company y a good administrator in conducting the business operation of the company; A company director shall act diligently and take due care of the company y a good administrator in conducting the business operation of the company; A company director shall act diligently and take due care of the company y a good administrator in conducting the business operation of the company; A company to this provision, A company to the provision, A company to				
 initiate, when receiving a request from a shareholder holding 3% or more shares, a litigation against another director if the said director believes that the litigation does not benefit the company. a court of the Cayman Islands is inclined to not interfere with internal activities of a company where the act is within the authorized scope of the company, or has trespassed the authorized scope but can still be ratified by the shareholders. A company director shall act diligently and take due care of the company as a good administrator in conducting the business operation of the company; if he/she has acted contrary to this provision, A company to this provision, 				
 request from a shareholder holding 3% or more shares, a litigation against another director if the said director believes that the litigation does not benefit the company. A court of the Cayman Islands is inclined to not interfere with internal activities of a company where the act is within the authorized scope of the company, or has trespassed the authorized scope but can still be ratified by the shareholders and fulfills the intent of a majority of shareholders. A company director shall act diligently and take due care of the company as a good administrator in conducting the business operation of the company; if he/she has acted contrary to this provision, A company furce to shall care of the company; of the Articles of 				
 holding 3% or more shares, a litigation against another director if the said director believes that the litigation does not benefit the company. holding 3% or more shares, a litigation against another director if the said director believes that the litigation does not benefit the company. holding 3% or more shares, a litigation against another director if the said director believes that the litigation does not benefit the company. holding 3% or more shares, a litigation against another director if the said director believes that the litigation does not benefit the company. holding 3% or more shares, a litigation against another director if the shareholders and fulfills the intent of a majority of shareholders. A company director shall act diligently and take due care of the company as a good administrator in conducting the business operation of the company; if he/she has acted contrary to this provision, A company tor the sponse, request the articles of 				
 a litigation against another director if the said director believes that the litigation does not benefit the company. believes that the litigation does not benefit the company. company director shall act diligently and take due care of the company as a good administrator in conducting the business operation of the company, if he/she has acted contrary to this provision, A company director shall act diligently and take due care of the company, and the legal opinions from the legal opinions for the care of the company, and the legal opinions from the left column for details), the provisions, of Paragraphs 1, 2, and 3 are included within Articles of 				
director if the said director believes that the litigation does not benefit the company.A court of the Cayman Islands is inclined to not interfere with internal activities of a company where the act is within the authorized scope of the company, or has trespassed the authorized scope but can still be ratified by the shareholders and fulfills the intent of a majority of shareholders.A court of the Cayman Islands is inclined to not interfere with internal activities of a company where the act is within the authorized scope of the company, or has trespassed the authorized scope but can still be ratified by the shareholders and fulfills the intent of a majority of shareholders.A court of the Cayman Islands is inclined to not interfere with internal activities of a company, or has trespassed the authorized scope but can still be ratified by the shareholders and fulfills the intent of a majority of shareholders.1. A company director shall act diligently and take due care of the company as a good administrator in conducting the business operation of the company; if he/she has acted contrary to this provision,Taking into consideration the left column for details), Paragraphs 1, 2, and 3 are included within Article 97A of the Articles ofAs per the Cayman Islands Companies Law, a director has fiduciary duties to the company. If the said fiduciary duties and where the saidAccording to the Cayman Islands laws, where a director, in the course of performing business operations, damages a third party, the third party may may, in response, request the			provided	
believes that the litigation does not benefit the company. Islands is inclined to not interfere with internal activities of a company where the act is within the authorized scope of the company, or has trespassed the authorized scope but can still be ratified by the shareholders and fulfills the intent of a majority of shareholders. As per the Cayman Islands Companies Law, a director has good administrator in conducting the business operation of the company; if he/she has acted contrary to this provision,				
company.internal activities of a company where the act is within the authorized scope of the company, or has trespassed the authorized scope but can still be ratified by the shareholders and fulfills the intent of a majority of shareholders.1. A company director shall act diligently and take due care of the company as a good administrator in conducting the business operation of the company; if he/she has acted contrary to this provision,Taking into consideration the left column for details), the provisions of Paragraphs 1, 2, and 3 are included within Article 97A of the Articles ofAs per the Cayman Islands (refer to the left column for details), tiduciary duties to the company. If the director violates the said fiduciary duties and where the saidAccording to the Cayman Islands laws, where a director, in the course of performing business operations, damages a third party, the third party may request damage payments from may, in response, request the			Islands is inclined to	
1. A company director shall act diligently and take due care of the company as a good administrator in conducting the business operation of the company; if he/she has acted contrary to this provision,Taking into consideration the legal opinions from the care of the company; praargraphs 1, 2, and 3 are included within Article 97A of the Articles ofCompany where the act is within the authorized scope of the company, or has trespassed the authorized scope but can still be ratified by the shareholders.According to the Cayman Islands Companies Law, a director has fiduciary duties to the company. If the director violates the said fiduciary dutiesAccording to the Cayman Islands laws, where a director, in the course of performing business operations, damages a the included within Article 97A of the Articles ofAs per the Cayman Islands Companies Law, a director has fiduciary duties to the director violates the said fiduciary duties and where the saidAccording to the Cayman Islands laws, where a director, in the course of performing business operations, damages a the included within Article said fiduciary duties and where the saidAccording to the Cayman Islands laws, where a director, in the course of performing business operations, damages a the included within Article said fiduciary duties and where the saidAccording to the Cayman Islands laws, where a director, in the company. The company may, in response, request the				
 is within the authorized scope of the company, or has trespassed the authorized scope but can still be ratified by the shareholders and fulfills the intent of a majority of shareholders. A company director shall act diligently and take due care of the company as a good administrator in conducting the business operation of the company; if he/she has acted contrary to this provision, A company director shall act diligently and take due care of the company as a good administrator in conducting the business operation of the company; if he/she has acted contrary to this provision, A company director shall act diligently and take due care of the company as a good administrator in conducting the business operation of the company; if he/she has acted contrary to this provision, A company director shall act diligently and take due care of the company as a good administrator in conducting the business operation of the company; if he/she has acted contrary to this provision, A company director has acted contrary to this provision, A company director has acted contrary to this provision, A company director has acted contrary to this provision, A company director has acted contrary to this provision, A company director has acted contrary to this provision, A company director has acted contrary to this provision, A company director has acted contrary to this provision, A company director has acted contrary to this provision, A company director has acted contrary to this provision, A company director has acted contrary to this provision, A company director has acted contrary to this provision, A company director has and the provision director has and the pr		company.		
1. A company director shall act diligently and take due care of the company as a good administrator in conducting the business operation of the company; if he/she has acted contrary to this provision,Taking into consideration the legal opinions from the Cayman Islands (refer to the left column for details), the provisions of Paragraphs 1, 2, and 3 are included within ArticleAs per the Cayman Islands Companies Law, a director has fiduciary duties to the company. If the director violates the said fiduciary duties and where the saidAccording to the Cayman Islands laws, where a director, in the course of performing business operations, damages a third party may request damage payments from the company may, in response, request the				
 or has trespassed the authorized scope but can still be ratified by the shareholders and fulfills the intent of a majority of shareholders. A company director shall act diligently and take due care of the company as a good administrator in conducting the business operation of the company; if he/she has acted contrary to this provision, A company director shall act diligently and take due care of the company as a good administrator in conducting the business operation of the company; if he/she has acted contrary to this provision, 				
authorized scope but can still be ratified by the shareholders and fulfills the intent of a majority of shareholders.authorized scope but can still be ratified by the shareholders and fulfills the intent of a majority of shareholders.1. A company director shall act diligently and take due care of the company as a good administrator in conducting the business operation of the company; if he/she has acted contrary to this provision,Taking into consideration the legal opinions from the Cayman Islands (refer to the left column for details), the provisions of Paragraphs 1, 2, and 3 are included within ArticleAs per the Cayman Islands Companies Law, a director has fiduciary duties to the company. If the director violates the said fiduciary duties and where the saidAccording to the Cayman Islands laws, where a director, in the course of performing business operations, damages a third party, the third party may request damage payments from the company may, in response, request the				
can still be ratified by the shareholders and fulfills the intent of a majority of shareholders.can still be ratified by the shareholders and fulfills the intent of a majority of shareholders.1. A company director shall act diligently and take due care of the company as a good administrator in conducting the business operation of the company; if he/she has acted contrary to this provision,Taking into consideration the legal opinions from the Cayman Islands (refer to the left column for details), the provisions of Paragraphs 1, 2, and 3 are included within ArticleAs per the Cayman Islands Companies Law, a director has fiduciary duties to the company. If the director violates the said fiduciary duties and where the saidAccording to the Cayman Islands laws, where a director, in the course of performing business operations, damages a third party, the third party may request damage payments from the company may, in response, request the				
the shareholders and fulfills the intent of a majority of shareholders.According to the Cayman Islands laws, where a director, in the legal opinions from the Cayman Islands (refer to the left column for details), the provisions of Paragraphs 1, 2, and 3 are included within ArticleAs per the Cayman Islands Companies Law, a director has fiduciary duties to the company. If the director violates the said fiduciary duties and where the saidAccording to the Cayman Islands laws, where a director, in the course of performing business operations, damages a third party, the third party may request damage payments from the company may, in response, request the				
fulfills the intent of a majority of shareholders.fulfills the intent of a majority of shareholders.1. A company director shall act diligently and take due care of the company as a good administrator in conducting the business operation of the company; if he/she has acted contrary to this provision,Taking into consideration the legal opinions from the Cayman Islands (refer to the left column for details), the provisions of Paragraphs 1, 2, and 3 are included within ArticleAs per the Cayman Islands Companies Law, a director has fiduciary duties to the company. If the director violates the said fiduciary duties and where the saidAccording to the Cayman Islands laws, where a director, in the course of performing business operations, damages a third party, the third party may request damage payments from the company may, in response, request the				
majority of shareholders.majority of shareholders.1. A company director shall act diligently and take due care of the company as a good administrator in conducting the business operation of the company; if he/she has acted contrary to this provision,Taking into consideration the legal opinions from the Cayman Islands (refer to the left column for details), the provisions of Paragraphs 1, 2, and 3 are included within ArticleAs per the Cayman Islands Companies Law, a director has fiduciary duties to the company. If the director violates the said fiduciary duties and where the saidAccording to the Cayman Islands laws, where a director, in the course of performing business operations, damages a third party, the third party may request damage payments from the company may, in response, request the				
shareholders.1. A company director shall act diligently and take due care of the company as a good administrator in conducting the business operation of the company; if he/she has acted contrary to this provision,Taking into consideration the legal opinions from the Cayman Islands (refer to the left column for details), the provisions of Paragraphs 1, 2, and 3 are included within ArticleAs per the Cayman Islands Companies Law, a director has fiduciary duties to the company. If the director violates the said fiduciary duties and where the saidAccording to the Cayman Islands laws, where a director, in the course of performing business operations, damages a third party, the third party may request damage payments from the company may, in response, request the				
1. A company director shall act diligently and take due care of the company as a good administrator in conducting the business if he/she has acted contrary to this provision,Taking into consideration the legal opinions from the Cayman Islands (refer to the left column for details), the provisions of Paragraphs 1, 2, and 3 are included within ArticleAs per the Cayman Islands Companies Law, a director has fiduciary duties to the company. If the director violates the said fiduciary duties and where the saidAccording to the Cayman Islands laws, where a director, in the course of performing business operations, damages a third party, the third party may request damage payments from the company may, in response, request the				
act diligently and take due care of the company as a good administrator in conducting the business if he/she has acted contrary to this provision,the legal opinions from the Cayman Islands (refer to the left column for details), the provisions of Paragraphs 1, 2, and 3 are included within ArticleIslands Companies Law, a director has fiduciary duties to the company. If the director violates the said fiduciary duties and where the saidIslands laws, where a director, in the course of performing business operations, damages a third party, the third party may request damage payments from the company may, in response, request the	1. A company director shall	Taking into consideration		According to the Cayman
care of the company as a good administrator in conducting the business operation of the company; if he/she has acted contrary to this provision, 97A of the Articles of contrary to this provision, 97A of the Articles of contrary to this provision, 97A of the Articles of contrary to this provision, 97A of the Articles of contrary to this provision, 97A of the Articles of contrary to this provision, 97A of the Articles of contrary to this provision, 97A of the Articles of contrary to this provision, 97A of the Articles of contrary to this provision, 97A of the Articles of contrary to this provision, 97A of the Articles of contrary to this provision, 97A of the Articles of contrary to this provision, 97A of the Articles of contrary to this provision, 97A of the Articles of contrary to this provision, 97A of the Articles of contrary to this provision, 97A of the Articles of contrary to this provision, 97A of the Articles of contrary to this provision, 97A of the Articles of contrary to this provision, 97A of the Articles of contrary to this provision, 97A of the Articles of contrary to this provision, 97A of the Articles of contrary to this provision, 97A of the Articles of contrary to this provision, 97A of the Articles of contrary to this provision, 97A of the Articles of contrary to this provision, 97A of the Articles of contrary to the contrary to this provision, 97A of the Articles of contrary to the contrary to th				Islands laws, where a director
good administrator in conducting the business operation of the company;the left column for details), the provisions of Paragraphs 1, 2, and 3 are included within Article 97A of the Articles offiduciary duties to the company. If the director violates the said fiduciary duties and where the saidbusiness operations, damages a third party, the third party may request damage payments from the company. If the director violates the said fiduciary duties and where the said				
conducting the business operation of the company;the provisions of Paragraphs 1, 2, and 3 are included within Article 97A of the Articles ofcompany. If the director violates the said fiduciary duties and where the saidthird party, the third party may request damage payments from the company. The company may, in response, request the				
operation of the company; Paragraphs 1, 2, and 3 are included within Article ontrary to this provision, 97A of the Articles of 97A of the				
if he/she has acted included within Article said fiduciary duties and where the said may, in response, request the				
contrary to this provision, 97A of the Articles of and where the said may, in response, request the				
	contrary to this provision,	97A of the Articles of	and where the said	
restance for the restance in t	shall be liable for the	Association.	violation damages the	director to compensate the loss

Key matters related to the protection of shareholders' rights Important matters	Provisions in the Articles of Incorporation and description thereof and description thereof	Laws of the Cayman Islands and description thereof	Differences
 damages sustained by the company there-from. If the said act is implemented by the director himself or herself, or another party, the board of shareholders may resolve and consider an earning received from the said act as an earning of the company. Where a director has, in the course of conducting business operations, violated any provision of the applicable laws and thus caused damage to another party, he/she shall be liable for the damages to be sustained by the company there-from. A managerial officer and supervisor when acting within the scope of their duties, shall bear the same liabilities as a company director. 		company, the court may rule the director to bear liabilities for compensating the damage.	incurred by the company. Although the Articles of Incorporation specify that the directors and company bear joint and several liabilities, the legal perspective of the Cayman Islands is that a third party still cannot directly initiate a point of law against a director.

Chapter IX Any event which has a material impact on the shareholders' equity or on prices of securities as specified in Article 36, Paragraph 2, Subparagraph 2 of the Securities and Exchange Act that have occurred in the past year up to the publication date of this report:

None.

Silergy Corp. (Incorporated in the Cayman Islands) and Subsidiaries

Consolidated Financial Statements for the Years Ended December 31, 2019 and 2018 and Independent Auditors' Report

INDEPENDENT AUDITORS' REPORT

The Board of Directors and Shareholders Silergy Corp.

Opinion

We have audited the accompanying consolidated financial statements of Silergy Corp. and its subsidiaries (collectively referred to as the "Company"), which comprise the consolidated balance sheets as of December 31, 2019 and 2018, and the consolidated statements of comprehensive income, changes in equity and cash flows for the years then ended, and the notes to the consolidated financial statements, including a summary of significant accounting policies.

In our opinion, the accompanying consolidated financial statements present fairly, in all material respects, the consolidated financial position of the Company as of December 31, 2019 and 2018, and its consolidated financial performance and its consolidated cash flows for the years then ended in accordance with the Regulations Governing the Preparation of Financial Reports by Securities Issuers, and International Financial Reporting Standards (IFRS), International Accounting Standards (IAS), IFRIC Interpretations (IFRIC), and SIC Interpretations (SIC) endorsed and issued into effect by the Financial Supervisory Commission of the Republic of China.

Basis for Opinion

We conducted our audits in accordance with the Regulations Governing Auditing and Attestation of Financial Statements by Certified Public Accountants and auditing standards generally accepted in the Republic of China. Our responsibilities under those standards are further described in the Auditors' Responsibilities for the Audit of the Consolidated Financial Statements section of our report. We are independent of the Company in accordance with The Norm of Professional Ethics for Certified Public Accountant of the Republic of China, and we have fulfilled our other ethical responsibilities in accordance with these requirements. We believe that the audit evidence we have obtained is sufficient and appropriate to provide a basis for our opinion.

Key Audit Matters

Key audit matters are those matters that, in our professional judgment, were of most significance in our audit of the consolidated financial statements for the year ended December 31, 2019. These matters were addressed in the context of our audit of the consolidated financial statements as a whole, and in forming our opinion thereon, and we do not provide a separate opinion on these matters.

Key audit matters for the Company's consolidated financial statements for the year ended December 31, 2019 are stated as follows:

Evaluation of Provisions Held Against Inventory

As of December 31, 2019, the Company held inventory of NT\$1,923,495 thousand, comprising 11% of its total assets. The amount is significant, the measurement involves a great amount of judgment and inventory management, and the amount of provision is affected by market competition, thus the provisions held against inventory was identified as one of the key audit matters.

Information of accounting policies, estimates and assumption of uncertainty and disclosures related to the evaluation of provisions held against inventory are indicated in Notes 4, 5 and 10 of the Notes to Consolidated Financial Statements.

The audit procedures developed for this key audit matter were as follows:

- 1. Understood operating procedure and internal control related to inventory valuation. Evaluate the design and implementation of the control.
- 2. Observe annual inventory take. Understood the conditions of the actual inventory then confirm if the corresponding write-down of inventory is recognized.
- 3. Test the inventory net realizable value forms and inventory aging forms used for inventory valuation. Including verification of the integrity, logic, and realizable value of the forms. Then sample and recalculate to verify the correctness of the forms.

Goodwill Impairment Loss

As of December 31, 2019, the Company held Goodwill of NT\$2,128,436 thousand, comprising 13% of its total assets. According to IAS 36 "Impairment of Assets", the assessment of impairment to related assets has to be made on the balance sheet date. Management takes into consideration the recoverable amount of the allocation of cash-generating unit when making assumptions of impairment loss. Because the amount is significant and the measurement involves a great amount of judgment from management, and could also be influenced by future market condition or economy, thus as such was identified as one of the key audit matters.

Information of accounting policies, estimates and assumption of uncertainty and disclosures related to goodwill impairment loss are indicated in Notes 4, 5 and 16 of the Notes to Consolidated Financial Statements.

The audit procedures developed for this key audit matter were as follows:

- 1. Understood and evaluated the reasonability of management's estimates of assets impairment.
- 2. Evaluated the professional qualifications, competence and independence of independent evaluators that management hired.
- 3. Understood management's estimation process and basis of forecasted future financials of the cash-generating unit.
- 4. Evaluate the reasonability of the assumption and assessment method used in the goodwill impairment loss report provided by independent evaluators and consult with specialist within our firm.

Responsibilities of Management and Those Charged with Governance for the Consolidated Financial Statements

Management is responsible for the preparation and fair presentation of the consolidated financial statements in accordance with the Regulations Governing the Preparation of Financial Reports by Securities Issuers, and International Financial Reporting Standards (IFRS), International Accounting Standards (IAS), IFRIC Interpretations (IFRIC), and SIC Interpretations (SIC) endorsed and issued into effect by the Financial Supervisory Commission of the Republic of China, and for such internal control as management determines is necessary to enable the preparation of consolidated financial statements that are free from material misstatement, whether due to fraud or error.

In preparing the consolidated financial statements, management is responsible for assessing the Company's ability to continue as a going concern, disclosing, as applicable, matters related to going concern and using the going concern basis of accounting unless management either intends to liquidate the Company or to cease operations, or has no realistic alternative but to do so.

Those charged with governance, (including members of the Audit Committee) are responsible for overseeing the Company's financial reporting process.

Auditors' Responsibilities for the Audit of the Consolidated Financial Statements

Our objectives are to obtain reasonable assurance about whether the consolidated financial statements as a whole are free from material misstatement, whether due to fraud or error, and to issue an auditors' report that includes our opinion. Reasonable assurance is a high level of assurance, but is not a guarantee that an audit conducted in accordance with the auditing standards generally accepted in the Republic of China will always detect a material misstatement when it exists. Misstatements can arise from fraud or error and are considered material if, individually or in the aggregate, they could reasonably be expected to influence the economic decisions of users taken on the basis of these consolidated financial statements.

As part of an audit in accordance with the auditing standards generally accepted in the Republic of China, we exercise professional judgment and maintain professional skepticism throughout the audit. We also:

- 1. Identify and assess the risks of material misstatement of the consolidated financial statements, whether due to fraud or error, design and perform audit procedures responsive to those risks, and obtain audit evidence that is sufficient and appropriate to provide a basis for our opinion. The risk of not detecting a material misstatement resulting from fraud is higher than for one resulting from error, as fraud may involve collusion, forgery, intentional omissions, misrepresentations, or the override of internal control.
- 2. Obtain an understanding of internal control relevant to the audit in order to design audit procedures that are appropriate in the circumstances, but not for the purpose of expressing an opinion on the effectiveness of the Company's internal control.
- 3. Evaluate the appropriateness of accounting policies used and the reasonableness of accounting estimates and related disclosures made by management.
- 4. Conclude on the appropriateness of management's use of the going concern basis of accounting and, based on the audit evidence obtained, whether a material uncertainty exists related to events or conditions that may cast significant doubt on the Company's ability to continue as a going concern. If we conclude that a material uncertainty exists, we are required to draw attention in our auditors' report to the related disclosures in the consolidated financial statements or, if such disclosures are inadequate, to modify our opinion. Our conclusions are based on the audit evidence obtained up to the date of our auditors' report. However, future events or conditions may cause the Company to cease to continue as a going concern.

- 5. Evaluate the overall presentation, structure and content of the consolidated financial statements, including the disclosures, and whether the consolidated financial statements represent the underlying transactions and events in a manner that achieves fair presentation.
- 6. Obtain sufficient and appropriate audit evidence regarding the financial information of entities or business activities within the Company to express an opinion on the consolidated financial statements. We are responsible for the direction, supervision, and performance of the Company audit. We remain solely responsible for our audit opinion.

We communicate with those charged with governance regarding, among other matters, the planned scope and timing of the audit and significant audit findings, including any significant deficiencies in internal control that we identify during our audit.

We also provide those charged with governance with a statement that we have complied with relevant ethical requirements regarding independence, and to communicate with them all relationships and other matters that may reasonably be thought to bear on our independence, and where applicable, related safeguards.

From the matters communicated with those charged with governance, we determine those matters that were of most significance in the audit of the consolidated financial statements for the year ended December 31, 2019 and are therefore the key audit matters. We describe these matters in our auditors' report unless law or regulation precludes public disclosure about the matter or when, in extremely rare circumstances, we determine that a matter should not be communicated in our report because the adverse consequences of doing so would reasonably be expected to outweigh the public interest benefits of such communication.

The engagement partners on the audit resulting in this independent auditors' report are Tzu-Jung Kuo and Cheng-Chun Chiu.

Deloitte & Touche Taipei, Taiwan Republic of China

March 18, 2020

Notice to Readers

The accompanying consolidated financial statements are intended only to present the consolidated financial position, financial performance and cash flows in accordance with accounting principles and practices generally accepted in the Republic of China and not those of any other jurisdictions. The standards, procedures and practices to audit such consolidated financial statements are those generally applied in the Republic of China.

For the convenience of readers, the independent auditors' report and the accompanying consolidated financial statements have been translated into English from the original Chinese version prepared and used in the Republic of China. If there is any conflict between the English version and the original Chinese version or any difference in the interpretation of the two versions, the Chinese-language independent auditors' report and consolidated financial statements shall prevail.

CONSOLIDATED BALANCE SHEETS DECEMBER 31, 2019 AND 2018 (In Thousands of New Taiwan Dollars)

	2010		2010	
ASSETS	2019 Amount	%	2018 Amount	%
	Amount	70	Tinount	/0
CURRENT ASSETS	• • • • • • • • • • • • • • • • • • •	27	¢ 0.010.400	10
Cash and cash equivalents (Notes 4 and 6) Financial assets at amortized cost - current (Notes 4 and 8)	\$ 4,507,653	27 11	\$ 2,618,420	19 15
Accounts receivable, net (Notes 4, 9 and 24)	1,811,075 940,390	6	2,022,896 581,860	4
Other receivables (Notes 4 and 9)	292,060	2	117,814	1
Inventories (Notes 4, 5, 10 and 29)	1,923,495	11	1,690,972	12
Prepayments (Note 18)	132,228	1	69,641	
Total current assets	9,606,901	58	7,101,603	51
NON-CURRENT ASSETS				
Financial assets at fair value through profit or loss - non-current (Notes 4 and 7)	1.608,505	9	1,289,447	9
Investments accounted for using the equity method (Notes 4 and 12)	509,379	3	595,650	4
Property, plant and equipment (Notes 4 and 13)	1,122,619	7	1,176,605	9
Right-of-use assets (Notes 3, 4 and 14)	119,275	1	-	-
Investment properties (Notes 3, 4 and 15)	463,424	3 13	2,397,800	- 17
Goodwill (Notes 4, 5, 16 and 29) Other intangible assets (Notes 4 and 17)	2,128,436 999,629	6	1,191,113	9
Deferred tax assets (Notes 4 and 26)	29,427	-	34,632	-
Refundable deposits	43,035	-	39,853	-
Net defined benefit assets - non-current (Notes 4 and 22)	1,160	-	1,309	-
Long-term prepayments (Note 18)	7,157		49,433	1
Total non-current assets	7,032,046	42	6,775,842	49
TOTAL	<u>\$ 16,638,947</u>	_100	<u>\$ 13,877,445</u>	_100
LIABILITIES AND EQUITY				
CURRENT LIABILITIES				
Short-term borrowings (Note 19)	\$ 100,000	1	\$ -	-
Accounts payable (Note 20)	689,094	4	475,293	4
Accounts payable - related parties (Note 32)	1,104	-	584	-
Other payables (Note 21)	469,351	3	390,873	3
Current tax liabilities (Note 26) Lease liabilities - current (Notes 3, 4 and 14)	10,458 34,937	-	8,527	-
Other current liabilities (Note 21)	28,831	-	25,585	-
Total current liabilities	1,333,775	8	900,862	7
		0		/
NON-CURRENT LIABILITIES				
Deferred tax liabilities (Notes 4 and 26)	19,173	-	141	-
Lease liabilities - non-current (Notes 3, 4 and 14) Guarantee deposits	61,135 6,588	1	6,730	-
Other payables - non-current (Note 21)	13,491	-	32,251	-
Total non-current liabilities	100,387	1	39,122	
Total liabilities	1,434,162	9	939,984	7
EQUITY ATTRIBUTABLE TO OWNERS OF THE COMPANY (Notes 4, 23 and 28)				
Share capital Common shares	914,802	5	902,566	6
Capital surplus	6,752,006	41	6,061,816	44
Retained earnings			0,001,010	
Legal reserve	763,980	5	580,995	4
Special reserve	237,236	1	363,370	3
Unappropriated earnings	7,019,735	42	5,337,529	38
Total retained earnings Other equity	8,020,951	48	6,281,894	45
Exchange differences on translating foreign operations	(703,512)	(4)	(237,236)	(2)
Unearned employee benefits	(136,158)	<u>(4)</u>	(71,579)	(2)
Total other equity	(839,670)	(5)	(308,815)	(2)
Total equity attributable to owners of the Company	14,848,089	89	12,937,461	93
NON-CONTROLLING INTERESTS (Notes 11 and 23)	356,696	2		
Total equity	15,204,785	91	12,937,461	93
TOTAL	<u>\$ 16,638,947</u>	_100	<u>\$ 13,877,445</u>	_100

The accompanying notes are an integral part of the consolidated financial statements.

CONSOLIDATED STATEMENTS OF COMPREHENSIVE INCOME FOR THE YEARS ENDED DECEMBER 31, 2019 AND 2018 (In Thousands of New Taiwan Dollars, Except Earnings Per Share)

	2019		2018	
	Amount	%	Amount	%
OPERATING REVENUE, NET (Note 24)	\$ 10,777,781	100	\$ 9,414,159	100
OPERATING COSTS (Notes 10, 25, 28 and 32)	5,662,486	53	5,016,304	53
GROSS PROFIT	5,115,295	47	4,397,855	47
OPERATING EXPENSES (Notes 4, 9, 22, 25, 28 and 32)				
Selling and marketing expenses	633,898	6	626,006	7
General and administrative expenses	554,972	5	478,975	5
Research and development expenses	1,609,810	15	1,398,259	15
Expected credit loss (gain)	438		(1,313)	
Total operating expenses	2,799,118	26	2,501,927	27
OTHER OPERATING INCOME AND EXPENSES,				
NET (Notes 12 and 25)	16,992		17,494	
PROFIT FROM OPERATIONS	2,333,169	21	1,913,422	20
NON-OPERATING INCOME AND EXPENSES				
Interest income	77,984	1	54,129	-
Other income (Note 25)	90,961	1	75,174	1
Foreign exchange gain, net (Notes 4 and 33)	18,200	-	27,786	-
Interest expenses (Note 25)	(817)	-	(10,214)	-
Miscellaneous expenses	(5,794)	-	(3,192)	-
Impairment loss (Note 16)	(227,961)	(2)	(60,673)	(1)
Gain on disposal of associates (Note 12)	-	-	845	-
Gain (loss) on financial instruments at fair value				
through profit or loss (Note 31)	208,483	2	(27,238)	-
Share of loss of associates (Note 12)	(82,608)		(39,441)	
Total non-operating income and expenses	78,448	2	17,176	<u> </u>
PROFIT BEFORE INCOME TAX	2,411,617	23	1,930,598	20
INCOME TAX EXPENSE (Notes 4 and 26)	(85,735)	<u>(1</u>)	(100,747)	(1)
NET PROFIT FOR THE YEAR	2,325,882	22	<u>1,829,851</u>	<u>19</u> ntinued)
				iiiiiucu)

CONSOLIDATED STATEMENTS OF COMPREHENSIVE INCOME FOR THE YEARS ENDED DECEMBER 31, 2019 AND 2018 (In Thousands of New Taiwan Dollars, Except Earnings Per Share)

	2019		2018	
	Amount	%	Amount	%
OTHER COMPREHENSIVE (LOSS) INCOME (Notes 4, 22, 23 and 26) Items that will not be reclassified subsequently to profit or loss: Exchange differences arising on translation to the presentation currency Remeasurement of defined benefit plans Items that may be reclassified subsequently to profit or loss:	\$ (374,064) (157)	(4)	\$ 369,416 (240)	4
Exchange differences on translating foreign operations Share of the other comprehensive loss of associates accounted for using the equity	(8,966)	-	(213,592)	(2)
method	(83,246)	<u>(1</u>)	(29,690)	<u>(1</u>)
Other comprehensive (loss) income for the year, net of income tax	(466,433)	<u>(5</u>)	125,894	1
TOTAL COMPREHENSIVE INCOME FOR THE YEAR	<u>\$ 1,859,449</u>	17	<u>\$ 1,955,745</u>	20
NET PROFIT ATTRIBUTABLE TO: Owners of the Company Non-controlling interests	\$ 2,325,882	22	\$ 1,829,851 	19
	<u>\$ 2,325,882</u>	22	<u>\$ 1,829,851</u>	19
TOTAL COMPREHENSIVE INCOME ATTRIBUTABLE TO: Owners of the Company Non-controlling interests	\$ 1,859,449 <u>\$ 1,859,449</u>	17 	\$ 1,955,745 <u>\$ 1,955,745</u>	20
EARNINGS PER SHARE (Note 27) Basic Diluted	<u>\$25.83</u> <u>\$25.07</u>		<u>\$20.78</u> <u>\$19.93</u>	

The accompanying notes are an integral part of the consolidated financial statements. (C

(Concluded)

SILERGY CORP.

CONSOLIDATED STATEMENTS OF CHANGES IN EQUITY YEARS ENDED DECEMBER 31, 2019 AND 2018 (In Thousands of New Taiwan Dollars)

					Equity Attrib	Equity Attributable to Owners of the Company	Company						
					Retained Earnings (Note 23)	ngs (Note 23)		Other Exchange Differences on	Other Equity (Notes 23 and 28) 1	(82		Non-controlling	
	Share Capital (Note 23) Number of Shares Amo	al (Note 23) Amount	Capital Surplus (Notes 23 and 28)	Legal Reserve	Special Reserve	Unappropriated Earnings	Total	Translating Foreign Operations	Unearned Employee Benefits	Total	Total	Interests (Notes 11 and 23)	Total Equity
BALANCE AT JANUARY 1, 2018	87,733	\$ 877,326	\$ 5,140,803	\$ 400,194	- S	\$ 4,578,890	\$ 4,979,084	\$ (363,370)	\$ (58,268)	\$ (421,638)	<u>\$ 10,575,575</u>	- 5	\$ 10,575,575
Appropriation of the 2017 earnings Legatusence Special reserve Cash dividends distributed by Silergy Corp.				180,801 -	363,370 -	(180,801) (363,370) (526,396)	- - (526,396)				- - (526,396)		- - (526,396)
				180,801	363.370	(1.070,567)	(526,396)				(526.396)		(526,396)
Changes in capital surplus from investments in associates accounted for using the equity method			3,025		1	"			"		3,025	1	3,025
Recognition of employee share options by Silergy Corp.			204,969			1			1	1	204,969	1	204,969
Convertible bonds converted to common shares	1,433	14,328	524,727	1		1]	1	"	1	539,055	1	539,055
Redemption of equity component of convertible bonds			(13,678)			(405)	(405)]			(14,083)		(14,083)
Net profit for the year ended December 31, 2018			,			1,829,851	1,829,851	I			1,829,851		1,829,851
Other comprehensive income (loss) for the year ended December 31, 2018, net of income tax	1			1	ľ	(240)	(240)	126,134	"	126,134	125,894	1	125,894
Total comprehensive income for the year ended December 31, 2018						1.829,611	1,829,611	126,134		126,134	1,955,745	1	1,955,745
Issue of common shares under employee share options	874	8,742	98,121]			1	106,863	1	106,863
Recognition of restricted employee shares issued by Silergy Corp.	220	2,200	104,120	1		1			(13,351)	(13,351)	92,969	1	92,969
Recognition of restricted employee shares forfeited	(3)	(30)	(271)]		40	40	(261)	1	(261)
BALANCE AT DECEMBER 31, 2018	90,257	902,566	6,061,816	580,995	363,370	5,337,529	6,281,894	(237, 236)	(71,579)	(308,815)	12,937,461	1	12,937,461
Appropriation of the 2018 earnings Legal reserve Special reserve Cash dividends distributed by Silergy Corp.				182,985	(126,134)	(182,985) 126,134 (586,668)	- - (586,668)				- - (586,668)		- - (586,668)
				182,985	(126,134)	(643,519)	(586,668)	1	1	1	(586,668)	1	(586,668)
Changes in percentage of ownership interests in subsidiaries			73,923]			1	73,923	1	73,923
Recognition of employee share options by Silergy Corp.			218,562		1	1	1		"	"	218,562	1	218,562
Net profit for the year ended December 31, 2019						2,325,882	2,325,882	•	,	·	2,325,882		2,325,882
Other comprehensive loss for the year ended December 31, 2019, net of income tax	1					(157)	(157)	(466,276)]	(466.276)	(466,433)	1	(466,433)
Total comprehensive income (loss) for the year ended December 31, 2019	1					2,325,725	2,325,725	(466,276)]	(466.276)	1,859,449	1	1,859,449
Issue of common shares under employee share options	616	9,188	207,375	1	1	1		1	"	1	216,563	1	216,563
Recognition of restricted employee shares issued by Silergy Corp.	306	3,058	190,870	ľ			1		(64,579)	(64,579)	129,349		129,349
Recognition of restricted employee shares forfeited	(1)	(10)	(540)		1]	1]		1	(550)	1	(550)
Non-controlling interests												356,696	356,696
BALANCE AT DECEMBER 31, 2019	91,481	<u>\$ 914,802</u>	<u>\$ 6,752,006</u>	<u>\$ 763,980</u>	<u>\$ 237,236</u>	<u>\$ 7,019,735</u>	<u>\$ 8,020,951</u>	<u>\$ (703,512)</u>	<u>\$ (136,158</u>)	\$ (839,670)	\$ 14,848,089	\$ 356,696	<u>\$ 15,204,785</u>

The accompanying notes are an integral part of the financial statements.

CONSOLIDATED STATEMENTS OF CASH FLOWS FOR THE YEARS ENDED DECEMBER 31, 2019 AND 2018 (In Thousands of New Taiwan Dollars)

	2019	2018
CASH FLOWS FROM OPERATING ACTIVITIES		
Income before income tax	\$ 2,411,617	\$ 1,930,598
Adjustments for:	+))	+))
Expected credit loss recognized/(reversed) on trade receivables	438	(1,313)
Net (gain) loss on financial instruments at fair value through profit		
or loss	(208,483)	27,238
Depreciation expenses	114,025	47,421
Amortization expenses	184,060	183,305
Interest income	(77,984)	(54,129)
Interest expenses	817	10,214
Compensation cost of employee share options	218,562	204,969
Compensation cost of restricted employee shares	128,799	92,708
Share of loss of associates	82,608	39,441
Loss on disposal of property, plant and equipment	337	125
Property, plant and equipment transferred to expenses	5	-
Gains on disposal of intangible assets	(17,319)	(17,619)
Gains on disposal of right-of-use assets	(10)	-
Write-down of inventories	22,657	119,152
Unrealized loss on foreign currency exchange	1,605	2,159
Gain on redemption of bonds payable	-	(2,903)
Impairment loss of goodwill	227,961	60,673
Changes in operating assets and liabilities		
(Increase) decrease in accounts receivable	(360,722)	632
Decrease (increase) in other receivables	73,709	(39,794)
Increase in inventories	(226,277)	(168,988)
Increase in prepayments	(62,604)	(5,313)
Increase in defined benefit assets - non-current	(47)	(91)
Increase in accounts payable	214,058	58,622
Increase in accounts payable - related parties	520	584
Increase in other payables	77,473	37,526
Increase in other current liabilities	3,246	13,608
Cash generated from operations	2,809,051	2,538,825
Interest received	66,060	45,242
Income tax paid	(71,895)	(105,882)
Net cash generated from operating activities	2,803,216	2,478,185
CASH FLOWS FROM INVESTING ACTIVITIES		
Purchase of financial assets at amortized cost	-	(788,691)
Proceeds from sale of financial assets at amortized cost	211,821	-
Purchase of financial assets at fair value through profit or loss	(189,094)	(1,040,104) (Continued)

CONSOLIDATED STATEMENTS OF CASH FLOWS FOR THE YEARS ENDED DECEMBER 31, 2019 AND 2018 (In Thousands of New Taiwan Dollars)

	2019	2018
Proceeds from sale of financial assets at fair value through profit or		
loss	\$ 30,715	\$ -
Net cash outflow on business combinations	(30,980)	-
Acquisition of property, plant and equipment	(530,539)	(445,450)
Proceeds from disposal of property, plant and equipment	26	1
Increase in long-term prepayments	(2,841)	(3,575)
Payments for intangible assets	(35,458)	(42,046)
(Increase) decrease in refundable deposits	(3,182)	52,442
Net cash used in investing activities	(549,532)	(2,267,423)
CASH FLOWS FROM FINANCING ACTIVITIES		
Increase in short-term borrowing	100,000	-
Redemption of bonds payable	-	(172,169)
(Decrease) increase in guarantee deposits	(142)	5,995
Repayment of the principal portion of lease liabilities	(37,658)	-
Cash dividends paid	(585,261)	(526,396)
Proceeds from exercise of employee share options	216,563	106,863
Changes in non-controlling interest	206,334	
Net cash used in financing activities	(100,164)	(585,707)
EFFECTS OF EXCHANGE RATE CHANGES ON THE BALANCE		
OF CASH HELD IN FOREIGN CURRENCIES	(264,287)	79,193
NET INCREASE (DECREASE) IN CASH AND CASH EQUIVALENTS	1,889,233	(295,752)
	, ,	
CASH AND CASH EQUIVALENTS AT THE BEGINNING OF THE		
YEAR	2,618,420	2,914,172
CASH AND CASH EQUIVALENTS AT THE END OF THE YEAR	<u>\$ 4,507,653</u>	\$ 2,618,420

The accompanying notes are an integral part of the consolidated financial statements. (Concluded)

NOTES TO CONSOLIDATED FINANCIAL STATEMENTS FOR THE YEARS ENDED DECEMBER 31, 2019 AND 2018 (In Thousands of New Taiwan Dollars, Unless Stated Otherwise)

1. GENERAL INFORMATION

Silergy Corp. ("Silergy") was incorporated as a limited company under the Company Law of the Cayman Islands on February 7, 2008. Silergy Corp. and its subsidiaries (collectively, the "Company") mainly design, develop, and sell various integrated circuit products and provide related technical services.

Silergy's shares have been listed on the Taiwan Stock Exchange of the Republic of China (ROC) since December 2013.

The functional currency of Silergy is the U.S. dollar. However, for greater comparability and consistency of financial reporting, the consolidated financial statements are presented in New Taiwan dollars, since Silergy's shares are listed on the Taiwan Stock Exchange.

2. APPROVAL OF FINANCIAL STATEMENTS

The consolidated financial statements were approved by the board of directors on March 18, 2020.

3. APPLICATION OF NEW AND REVISED STANDARDS, AMENDMENTS AND INTERPRETATIONS

a. Initial application of the amendments to the Regulations Governing the Preparation of Financial Reports by Securities Issuers and the International Financial Reporting Standards (IFRS), International Accounting Standards (IAS), Interpretations of IFRS (IFRIC), and Interpretations of IAS (SIC) (collectively, the "IFRSs") endorsed and issued into effect by the Financial Supervisory Commission (FSC)

Except for the following, whenever applied, the initial application of the amendments to the Regulations Governing the Preparation of Financial Reports by Securities Issuers and the IFRSs endorsed and issued into effect by the FSC would not have any material impact on the Company's accounting policies:

• IFRS 16 "Leases"

IFRS 16 sets out the accounting standards for leases that will supersede IAS 17, IFRIC 4 and a number of related interpretations. Refer to Note 4 for information relating to the relevant accounting policies.

Definition of a lease

The Company elects to apply the guidance of IFRS 16 in determining whether contracts are, or contain, a lease only to contracts entered into (or changed) on or after January 1, 2019. Contracts identified as containing a lease under IAS 17 and IFRIC 4 are reassessed and will be accounted for in accordance with the transitional provisions under IFRS 16.

The Company as lessor

The Company does not make any adjustments for leases in which it is a lessor and it accounts for those leases with the application of IFRS 16 starting from January 1, 2019.

The Company as lessee

The Company recognizes right-of-use assets or investment properties if the right-of-use assets meet the definition of investment properties, and lease liabilities for all leases on the consolidated balance sheets except for those whose payments under low-value asset and short-term leases are recognized as expenses on a straight-line basis. On the consolidated statements of comprehensive income, the Company presents the depreciation expense charged on right-of-use assets separately from the interest expense accrued on lease liabilities; interest is computed using the effective interest method. On the consolidated statements of cash flows, cash payments for the principal portion of lease liabilities are classified within financing activities; cash payments for the interest portion are classified within operating activities. Currently, payments under operating lease contracts are recognized as expenses on a straight-line basis. Prepaid lease payments for land use rights of land located in mainland China are recognized as prepayments for leases. Cash flows for operating leases are classified within operating activities on the consolidated statements of cash flows.

The Company elects to apply IFRS 16 retrospectively with the cumulative effect of the initial application of this standard recognized on January 1, 2019. Comparative information is not restated.

Lease liabilities were recognized on January 1, 2019 for leases currently classified as operating leases with the application of IAS 17. Lease liabilities were measured at the present value of the remaining lease payments, discounted using the lessee's incremental borrowing rate on January 1, 2019. Right-of-use assets were measured at an amount equal to the lease liabilities. The Company applies IAS 36 to all right-of-use assets.

The Company expects to apply the following practical expedients:

- a) The Company applies a single discount rate to a portfolio of leases with reasonably similar characteristics to measure lease liabilities.
- b) The Company accounts for those leases for which the lease term ends on or before December 31, 2019 as short-term leases.
- c) The Company excludes initial direct costs from the measurement of right-of-use assets on January 1, 2019.
- d) The Company uses hindsight, such as in determining lease terms, to measure lease liabilities.

The lessee's weighted average incremental borrowing rate applied to lease liabilities recognized on January 1, 2019 is 1.88%-2.88%. The difference between the (i) lease liabilities recognized and (ii) operating lease commitments disclosed under IAS 17 on December 31, 2018 is explained as follows:

The future minimum lease payments of non-cancellable operating lease commitments on December 31, 2018 Less: Recognition exemption for short-term leases	\$ 125,513 (4,407)
Undiscounted amounts on January 1, 2019	<u>\$ 121,106</u>
Discounted amounts using the incremental borrowing rate on January 1, 2019	<u>\$ 118,955</u>

The impact on assets, liabilities and equity as of January 1, 2019 from the initial application of IFRS 16 is set out as follows:

	As Originally Stated on January 1, 2019	Adjustments Arising from Initial Application	Restated on January 1, 2019
Long-term prepayments for leases - non-current Right-of-use assets	\$ 45,117	\$ (45,117) <u>164,072</u>	\$ -
Total effect on assets	<u>\$ 45,117</u>	<u>\$ 118,955</u>	<u>\$ 164,072</u>
Lease liabilities - current Lease liabilities - non-current	\$ - 	\$ 34,270 <u>84,685</u>	\$ 34,270 <u>84,685</u>
Total effect on liabilities	<u>\$</u>	<u>\$ 118,955</u>	<u>\$ 118,955</u>

b. The IFRSs endorsed by the Financial Supervisory Commission (FSC) for application starting from 2020

New, Amended or Revised Standards and Interpretations	Effective Date
(the "New IFRSs")	Announced by IASB (Note 1)
Amendments to IFRS 3 "Definition of a Business"	January 1, 2020 (Note 1)
Amendments to IFRS 9, IAS 39 and IFRS 7 "Interest Rate Benchmark	January 1, 2020 (Note 2)
Reform" Amendments to IAS 1 and IAS 8 "Definition of Material"	January 1, 2020 (Note 3)

- Note 1: The Group shall apply these amendments to business combinations for which the acquisition date is on or after the beginning of the first annual reporting period beginning on or after January 1, 2020 and to asset acquisitions that occur on or after the beginning of that period.
- Note 2: The Group shall apply these amendments retrospectively for annual reporting periods beginning on or after January 1, 2020.
- Note 3: The Group shall apply these amendments prospectively for annual reporting periods beginning on or after January 1, 2020.

As of the date the consolidated financial statements were authorized for issue, the Company is continuously assessing the possible impact that the application of other standards and interpretations will have on the Company's financial position and financial performance and will disclose the relevant impact when the assessment is completed.

c. New IFRSs in issue but not yet endorsed and issued into effect by the FSC

New IFRSs	Effective Date <u>Announced by IASB (Note)</u>
Amendments to IFRS 10 and IAS 28 "Sale or Contribution of Assets between an Investor and its Associate or Joint Venture"	To be determined by IASB
IFRS 17 "Insurance Contracts"	January 1, 2021
Amendments to IAS 1 "Classification of Liabilities as Current or	January 1, 2022
Non-current"	

Note: Unless stated otherwise, the above New IFRSs are effective for annual reporting periods beginning on or after their respective effective dates.

As of the date the consolidated financial statements were authorized for issue, the Company is continuously assessing the possible impact that the application of other standards and interpretations will have on the Company's financial position and financial performance and will disclose the relevant impact when the assessment is completed.

4. SUMMARY OF SIGNIFICANT ACCOUNTING POLICIES

a. Statement of compliance

The consolidated financial statements have been prepared in accordance with the Regulations Governing the Preparation of Financial Reports by Securities Issuers and IFRSs as endorsed and issued into effect by the FSC.

b. Basis of preparation

The consolidated financial statements have been prepared on the historical cost basis except for financial instruments which are measured at fair value and net defined benefit liabilities which are measured at the present value of the defined benefit obligation less the fair value of plan assets.

The fair value measurements are grouped into Levels 1 to 3 based on the degree to which the fair value measurement inputs are observable and the significance of the inputs to the fair value measurement in its entirety, which are described as follows:

- 1) Level 1 inputs are quoted prices (unadjusted) in active markets for identical assets or liabilities;
- 2) Level 2 inputs are inputs other than quoted prices included within Level 1 that are observable for the asset or liability, either directly (i.e. as prices) or indirectly (i.e. derived from prices); and
- 3) Level 3 inputs are unobservable inputs for the asset or liability.
- c. Classification of current and non-current assets and liabilities

Current assets include:

- 1) Assets held primarily for the purpose of trading;
- 2) Assets expected to be realized within 12 months after the reporting period; and
- 3) Cash and cash equivalents unless the asset is restricted from being exchanged or used to settle a liability for at least 12 months after the reporting period.

Current liabilities include:

- 1) Liabilities held primarily for the purpose of trading;
- 2) Liabilities due to be settled within 12 months after the reporting period, even if an agreement to refinance, or to reschedule payments, on a long-term basis is completed after the reporting period and before the consolidated financial statements are authorized for issue; and

3) Liabilities for which the Company does not have an unconditional right to defer settlement for at least 12 months after the reporting period. Terms of a liability that could, at the option of the counterparty, result in its settlement by the issue of equity instruments do not affect its classification.

Assets and liabilities that are not classified as current are classified as non-current.

d. Basis of consolidation

Principles for preparing consolidated financial statements

The consolidated financial statements incorporate the financial statements of Silergy and the entities controlled by Silergy (i.e. its subsidiaries).

Income and expenses of subsidiaries acquired or disposed of during the period are included in the consolidated statements of profit or loss and other comprehensive income from the effective date of acquisition up to the effective date of disposal, as appropriate.

When necessary, adjustments are made to the financial statements of subsidiaries to bring their accounting policies into line with those used by Silergy.

All intra-group transactions, balances, income and expenses are eliminated in full upon consolidation. Total comprehensive income of subsidiaries is attributed to the owners of the Company and to the non-controlling interests even if this results in the non-controlling interests having a deficit balance.

Changes in the Company's ownership interests in subsidiaries that do not result in the Company losing control over the subsidiaries are accounted for as equity transactions. The carrying amounts of the interests of the Company and the non-controlling interests are adjusted to reflect the changes in their relative interests in the subsidiaries. Any difference between the amount by which the non-controlling interests are adjusted and the fair value of the consideration paid or received is recognized directly in equity and attributed to the owners of the Company.

See Note 11 and Tables 5 and 6 for the detailed information of subsidiaries (including the percentage of ownership and main business).

e. Business combinations

Acquisitions of businesses are accounted for using the acquisition method. Acquisition-related costs are generally recognized in profit or loss as they are incurred.

Goodwill is measured as the excess of the sum of the consideration transferred, the amount of any non-controlling interests in the acquiree, and the fair value of the acquirer's previously held equity interest in the acquiree over the net of the acquisition-date amounts of the identifiable assets acquired and the liabilities assumed.

Non-controlling interests that are present ownership interests and entitle their holders to a proportionate share of the entity's net assets in the event of liquidation are initially measured at the non-controlling interests' proportionate share of the recognized amounts of the acquiree's identifiable net assets. Other types of non-controlling interests are measured at fair value.

If the initial accounting for a business combination is incomplete by the end of the reporting period in which the combination occurs, the Company reports provisional amounts for the items for which the accounting is incomplete. Those provisional amounts are adjusted retrospectively during the measurement period, or additional assets or liabilities are recognized, to reflect new information obtained about facts and circumstances that existed as of the acquisition date that, if known, would have affected the amounts recognized as of that date.

f. Foreign currencies

In preparing the financial statements of each individual group entity, transactions in currencies other than the entity's functional currency (i.e. foreign currencies) are recognized at the rates of exchange prevailing at the dates of the transactions.

At the end of each reporting period, monetary items denominated in foreign currencies are retranslated at the rates prevailing at that date. Exchange differences on monetary items arising from settlement or translation are recognized in profit or loss in the period in which they arise.

Non-monetary items measured at fair value that are denominated in foreign currencies are retranslated at the rates prevailing at the date when the fair value was determined. Exchange differences arising on the retranslation of non-monetary items are included in profit or loss for the period except for exchange differences arising from the retranslation of non-monetary items in respect of which gains and losses are recognized directly in other comprehensive income, in which case, the exchange differences are also recognized directly in other comprehensive income.

Non-monetary items that are measured at historical cost in a foreign currency are not retranslated.

For the purposes of presenting the consolidated financial statements, the assets and liabilities of Silergy and its foreign operations (including subsidiaries, associates or branches operating in other countries or those that use currencies that are different from Silergy's currency) are translated into New Taiwan dollars using exchange rates prevailing at the end of each reporting period. Income and expense items are translated at the average exchange rates for the period. Exchange differences arising are recognized in other comprehensive income attributed to the owners of Silergy and non-controlling interests as appropriate. The exchange differences accumulated in equity, which resulted from the translation of the assets and liabilities of the group entities into the presentation currency are not subsequently reclassified to profit or loss.

On the disposal of a foreign operation (i.e. disposal of the Company's entire interest in a foreign operation), all of the exchange differences accumulated in equity in respect of that operation attributable to the owners of Silergy are reclassified to profit or loss.

g. Inventories

Inventories consist of raw materials, supplies, finished goods and work-in-process and are stated at the lower of cost or net realizable value. Inventory write-downs are made by item, except where it may be appropriate to group similar or related items. Net realizable value is the estimated selling price of inventories less all estimated costs of completion and costs necessary to make the sale. Inventories are recorded at weighted-average cost on the balance sheet date.

h. Investments in associates

An associate is an entity over which the Company has significant influence and that is neither a subsidiary nor an interest in a joint venture.

The Company uses the equity method to account for its investments in associates. Under the equity method, an investment in an associate is initially recognized at cost and adjusted thereafter to recognize the Company's share of the profit or loss and other comprehensive income of the associate. The Company also recognizes its share in the changes in the equity of associates attributable to the Company.

Any excess of the cost of acquisition over the Company's share of the net fair value of the identifiable assets and liabilities of an associate recognized at the date of acquisition is recognized as goodwill, which is included within the carrying amount of the investment and is not amortized.

When the Company subscribes for additional new shares of an associate at a percentage different from its existing ownership percentage, the resulting carrying amount of the investment differs from the amount of the Company's proportionate interest in the associate. The Company records such a difference as an adjustment to investments with the corresponding amount charged or credited to capital surplus - changes in capital surplus from investments in associates accounted for using the equity method. If the Company's ownership interest is reduced due to its additional subscription of the new shares of the associate, the proportionate amount of the gains or losses previously recognized in other comprehensive income in relation to that associate and joint venture is reclassified to profit or loss on the same basis as would be required had the investee directly disposed of the related assets or liabilities.

The entire carrying amount of the investment (including goodwill) is tested for impairment as a single asset by comparing its recoverable amount with its carrying amount. Any impairment loss recognized forms part of the carrying amount of the investment. Any reversal of that impairment loss is recognized to the extent that the recoverable amount of the investment subsequently increases.

When a group entity transacts with its associate, profits and losses resulting from the transactions with the associate are recognized in the Company's consolidated financial statements only to the extent of interests in the associate that are not related to the Company.

i. Property, plant and equipment

Property, plant and equipment are stated at cost, less recognized accumulated depreciation.

Property, plant and equipment in the course of construction are carried at cost. Cost includes professional fees. Such assets are depreciated and classified to the appropriate categories of property, plant and equipment when completed and ready for their intended use.

Depreciation is recognized using the straight-line method. Each significant part is depreciated separately. The estimated useful lives, residual values and depreciation method are reviewed at the end of each reporting period, with the effect of any changes in estimate accounted for on a prospective basis.

On derecognition of an item of property, plant and equipment, the difference between the sales proceeds and the carrying amount of the asset is recognized in profit or loss.

j. Investment properties

Investment properties are properties held to earn rental and/or for capital appreciation. Beginning January 1, 2019, investment properties include right-of-use assets if the definition of investment properties is met.

Investment properties are initially measured at cost, including transaction costs. Subsequent to initial recognition, investment properties are measured at cost less accumulated depreciation and accumulated impairment loss.

Beginning January 1, 2019, investment properties acquired through leases were initially measured at cost. These investment properties are subsequently measured at cost less accumulated depreciation and accumulated impairment loss.

Depreciation is recognized using the straight-line method.

For a transfer of classification from property, plant and equipment and right-of-use assets to investment properties, the deemed cost of an item of property for subsequent accounting is its carrying amount.

On derecognition of an investment property, the difference between the net disposal proceeds and the carrying amount of the asset is included in profit or loss.

k. Goodwill

Goodwill arising from the acquisition of a business is carried at cost as established at the date of acquisition of the business less accumulated impairment loss.

For the purposes of impairment testing, goodwill is allocated to each of the Company's cash-generating units or groups of cash-generating units (referred to as cash-generating units) that is expected to benefit from the synergies of the combination.

A cash-generating unit to which goodwill has been allocated is tested for impairment annually, or more frequently when there is an indication that the unit may be impaired, by comparing its carrying amount, including the attributed goodwill, with its recoverable amount. However, if the goodwill allocated to a cash-generating unit was acquired in a business combination during the current annual period, that unit shall be tested for impairment before the end of the current annual period. If the recoverable amount of the cash-generating unit is less than its carrying amount, the impairment loss is allocated first to reduce the carrying amount of any goodwill allocated to the unit and then to the other assets of the unit pro rata based on the carrying amount of each asset in the unit. Any impairment loss is recognized directly in profit or loss. An impairment loss recognized on goodwill is not reversed in subsequent periods.

If goodwill has been allocated to a cash-generating unit and the entity disposes of an operation within that unit, the goodwill associated with the operation which is disposed of is included in the carrying amount of the operation when determining the gain or loss on disposal, and is measured on the basis of the relative values of the operation disposed of and the portion of the cash-generating unit retained.

- 1. Intangible assets
 - 1) Intangible assets acquired separately

Intangible assets with finite useful lives that are acquired separately are initially measured at cost and subsequently measured at cost less accumulated amortization. Amortization is recognized on a straight-line basis. The estimated useful life, residual value, and amortization method are reviewed at the end of each reporting period, with the effect of any changes in estimate accounted for on a prospective basis.

2) Intangible assets acquired in a business combination

Intangible assets acquired in a business combination and recognized separately from goodwill are initially recognized at their fair value at the acquisition date (which is regarded as their cost). Subsequent to initial recognition, they are measured on the same basis as intangible assets that are acquired separately.

3) Derecognition of intangible assets

On derecognition of an intangible asset, the difference between the net disposal proceeds and the carrying amount of the asset is recognized in profit or loss.

m. Impairment of tangible and intangible assets other than goodwill and assets related to contract costs

At the end of each reporting period, the Company reviews the carrying amounts of its tangible and intangible assets, excluding goodwill, to determine whether there is any indication that those assets have suffered an impairment loss. If any such indication exists, the recoverable amount of the asset is estimated in order to determine the extent of the impairment loss. When it is not possible to estimate the recoverable amount of an individual asset, the Company estimates the recoverable amount of the cash-generating unit to which the asset belongs. Corporate assets are allocated to the smallest group of cash-generating units on a reasonable and consistent basis of allocation.

The recoverable amount is the higher of fair value less costs to sell and value in use. If the recoverable amount of an asset or cash-generating unit is estimated to be less than its carrying amount, the carrying amount of the asset or cash-generating unit is reduced to its recoverable amount, with the resulting impairment loss recognized in profit or loss.

When an impairment loss is subsequently reversed, the carrying amount of the corresponding asset, cash-generating unit or assets related to contract costs is increased to the revised estimate of its recoverable amount, but only to the extent of the carrying amount that would have been determined had no impairment loss been recognized for the asset, cash-generating unit or assets related to contract costs is prior years. A reversal of an impairment loss is recognized in profit or loss.

n. Financial instruments

Financial assets and financial liabilities are recognized when the Company becomes a party to the contractual provisions of the instruments.

Financial assets and financial liabilities are initially measured at fair value. Transaction costs that are directly attributable to the acquisition or issue of financial assets and financial liabilities (other than financial assets and financial liabilities at FVTPL) are added to or deducted from the fair value of the financial assets or financial liabilities, as appropriate, on initial recognition. Transaction costs directly attributable to the acquisition of financial assets or financial liabilities at FVTPL are recognized immediately in profit or loss.

1) Financial assets

All regular way purchases or sales of financial assets are recognized and derecognized on a trade date basis.

a) Measurement category

Financial assets are classified into the following categories: Financial assets at FVTPL and financial assets at amortized cost.

i. Financial assets at FVTPL

Financial assets are classified as at FVTPL when such financial assets are mandatorily classified as at FVTPL. Financial assets mandatorily classified as at FVTPL include investments in equity instruments which are not designated as at FVTOCI and debt instruments that do not meet the amortized cost criteria or the FVTOCI criteria.

Financial assets at FVTPL are subsequently measured at fair value, and any dividends, interest earned and remeasurement gains or losses on such financial assets are recognized in other gains or losses. Fair value is determined in the manner described in Note 31.

ii. Financial assets at amortized cost

Financial assets that meet the following conditions are subsequently measured at amortized cost:

- i) The financial asset is held within a business model whose objective is to hold financial assets in order to collect contractual cash flows; and
- ii) The contractual terms of the financial asset give rise on specified dates to cash flows that are solely payments of principal and interest on the principal amount outstanding.

Subsequent to initial recognition, financial assets at amortized cost, including cash and cash equivalents, trade receivables at amortized cost, other receivables and refundable deposits, are measured at amortized cost, which equals the gross carrying amount determined using the effective interest method less any impairment loss. Exchange differences are recognized in profit or loss.

Interest income is calculated by applying the effective interest rate to the gross carrying amount of such a financial asset, except for:

- i) Purchased or originated credit-impaired financial assets, for which interest income is calculated by applying the credit-adjusted effective interest rate to the amortized cost of such financial assets; and
- ii) Financial assets that are not credit-impaired on purchase or origination but have subsequently become credit-impaired, for which interest income is calculated by applying the effective interest rate to the amortized cost of such financial assets in subsequent reporting periods.

Cash equivalents include time deposits with original maturities within 3 months from the date of acquisition, which are highly liquid, readily convertible to a known amount of cash and are subject to an insignificant risk of changes in value. These cash equivalents are held for the purpose of meeting short-term cash commitments.

b) Impairment of financial assets and contract assets

The Company recognizes a loss allowance for expected credit losses on financial assets at amortized cost (including trade receivables).

The Company always recognizes lifetime expected credit losses (i.e. ECLs) for trade receivables. For all other financial instruments, the Company recognizes lifetime ECLs when there has been a significant increase in credit risk since initial recognition. If, on the other hand, the credit risk on a financial instrument has not increased significantly since initial recognition, the Company measures the loss allowance for that financial instrument at an amount equal to 12-month ECLs.

Expected credit losses reflect the weighted average of credit losses with the respective risks of default occurring as the weights. Lifetime ECLs represent the expected credit losses that will result from all possible default events over the expected life of a financial instrument. In contrast, 12-month ECLs represent the portion of lifetime ECLs that is expected to result from default events on a financial instrument that are possible within 12 months after the reporting date.

The Company recognizes an impairment gain or loss in profit or loss for all financial instruments with a corresponding adjustment to their carrying amount through a loss allowance account.

c) Derecognition of financial assets

The Company derecognizes a financial asset only when the contractual rights to the cash flows from the asset expire, or when it transfers the financial asset and substantially all the risks and rewards of ownership of the asset to another party.

On derecognition of a financial asset at amortized cost in its entirety, the difference between the asset's carrying amount and the sum of the consideration received and receivable is recognized in profit or loss. On derecognition of an investment in a debt instrument at FVTOCI, the difference between the asset's carrying amount and the sum of the consideration received and receivable and the cumulative gain or loss which had been recognized in other comprehensive income is recognized in profit or loss. However, on derecognition of an investment in an equity instrument at FVTOCI, the difference between the asset's carrying amount and the sum of the consideration received and receivable is recognized in profit or loss. However, on derecognition of an investment in an equity instrument at FVTOCI, the difference between the asset's carrying amount and the sum of the consideration received and receivable is recognized in profit or loss, and the cumulative gain or loss which had been recognized in other comprehensive income is transferred directly to retained earnings, without recycling through profit or loss.

2) Equity instruments

Debt and equity instruments issued by the Company are classified as either financial liabilities or as equity in accordance with the substance of the contractual arrangements and the definitions of a financial liability and an equity instrument.

Equity instruments issued by the Company are recognized at the proceeds received, net of direct issue costs.

The repurchase of the Company's own equity instruments is recognized in and deducted directly from equity. No gain or loss is recognized in profit or loss on the purchase, sale, issue or cancellation of Silergy's own equity instruments.

- 3) Financial liabilities
 - a) Subsequent measurement

All financial liabilities are measured at amortized cost using the effective interest method:

b) Derecognition of financial liabilities

The difference between the carrying amount of the financial liability derecognized and the consideration paid, including any non-cash assets transferred or liabilities assumed, is recognized in profit or loss.

o. Revenue recognition

The Company identifies contracts with customers, allocates the transaction price to the performance obligations and recognizes revenue when performance obligations are satisfied.

• Revenue from the sale of goods

Revenue from the sale of goods comes from sales of integrated circuit products. Sales of products are recognized as revenue at the time of delivery because it is the time when the customer has full discretion over the manner of distribution and price to sell the goods, has the primary responsibility for sales to future customers and bears the risks of obsolescence. Trade receivables are recognized concurrently.

The Company does not recognize revenue on materials delivered to subcontractors because this delivery does not involve a transfer of control.

p. Leasing

<u>2019</u>

At the inception of a contract, the Company assesses whether the contract is, or contains, a lease.

1) The Company as lessor

Leases are classified as finance leases whenever the terms of a lease transfer substantially all the risks and rewards of ownership to the lessee. All other leases are classified as operating leases.

Lease payments (less any lease incentives payable) from operating leases are recognized as income on a straight-line basis over the terms of the relevant leases.

2) The Company as lessee

The Company recognizes right-of-use assets and lease liabilities for all leases at the commencement date of a lease, except for short-term leases and low-value asset leases accounted for applying a recognition exemption where lease payments are recognized as expenses on a straight-line basis over the lease terms.

Right-of-use assets are initially measured at cost, which comprises the initial measurement of lease liabilities adjusted for lease payments made at or before the commencement date, plus any initial direct costs incurred and an estimate of costs needed to restore the underlying assets, and less any lease incentives received. Right-of-use assets are subsequently measured at cost less accumulated depreciation and impairment losses and adjusted for any remeasurement of the lease liabilities. Right-of-use assets are presented on a separate line in the consolidated balance sheets, except for those that meet the definition of investment properties. With respect to the recognition and measurement of right-of-use assets that meet the definition of investment properties, refer to Note j for the accounting policies for investment properties.

Right-of-use assets are depreciated using the straight-line method from the commencement dates to the earlier of the end of the useful lives of the right-of-use assets or the end of the lease terms.

Lease liabilities are initially measured at the present value of the lease payments, which comprise fixed payments, in-substance fixed payments, and variable lease payments which depend on an index or a rate, less any lease incentives receivable. The lease payments are discounted using the interest rate implicit in a lease, if that rate can be readily determined. If that rate cannot be readily determined, the Company uses the lessee's incremental borrowing rate.

Subsequently, lease liabilities are measured at amortized cost using the effective interest method, with interest expense recognized over the lease terms. When there is a change in a lease term, the Company remeasures the lease liabilities with a corresponding adjustment to the right-of-use-assets. However, if the carrying amount of the right-of-use assets is reduced to zero, any remaining amount of the remeasurement is recognized in profit or loss. Lease liabilities are presented on a separate line in the consolidated balance sheets.

2018

Leases are classified as finance leases whenever the terms of the lease transfer substantially all the risks and rewards of ownership to the lessee. All other leases are classified as operating leases.

Operating lease payments are recognized as an expense on a straight-line basis over the lease term.

q. Government grants

Government grants are not recognized until there is reasonable assurance that the Company will comply with the conditions attached to the grants and that the grants will be received.

Government grants are recognized in profit or loss on a systematic basis over the periods in which the Company recognizes as expenses the related costs for which the grants are intended to compensate. Specifically, government grants whose primary condition is that the Company should purchase, construct or otherwise acquire non-current assets are recognized as profit or loss on a systematic and rational basis over the useful lives of the related assets.

Government grants that are receivable as compensation for expenses or losses already incurred or for the purpose of giving immediate financial support to the Company with no future related costs are recognized in profit or loss in the period in which they become receivable.

r. Employee benefits

1) Short-term employee benefits

Liabilities recognized in respect of short-term employee benefits are measured at the undiscounted amount of the benefits expected to be paid in exchange for the related services.

2) Retirement benefits

Payments to defined contribution retirement benefit plans are recognized as an expense when employees have rendered services entitling them to the contributions.

Defined benefit costs (including service cost, net interest and remeasurement) under the defined benefit retirement benefit plans are determined using the projected unit credit method. Service cost and net interest on the net defined benefit liabilities (assets) are recognized as employee benefits expense in the period in which they occur. Remeasurement, comprising actuarial gains and losses, and the return on plan assets (excluding interest), is recognized in other comprehensive income in the period in which they occur. Remeasurement recognized in other comprehensive income is reflected immediately in retained earnings and will not be reclassified to profit or loss.

Net defined benefit liabilities (assets) represent the actual deficit (surplus) in the Company's defined benefit plan. Any surplus resulting from this calculation is limited to the present value of any refunds from the plan or reductions in future contributions to the plan.

s. Share-based payment arrangements

The fair value at the grant date of the employee share options or restricted shares for employees is expensed on a straight-line basis over the vesting period, based on the Company's estimate of employee share options that are expected to ultimately vest, with a corresponding increase in capital surplus - employee share options or other equity - unearned employee benefits. It is recognized as an expense in full at the grant date if vested immediately.

When restricted shares for employees are issued, other equity - unearned employee benefits are recognized on the grant date, with a corresponding increase in capital surplus - restricted shares for employees.

At the end of each reporting period, the Company revises its estimate of the number of equity instruments expected to vest. The impact of the revision of the original estimates is recognized in profit or loss such that the cumulative expense reflects the revised estimate, with a corresponding adjustment to capital surplus - employee share options or capital surplus - restricted shares for employees.

t. Taxation

Income tax expense represents the sum of the tax currently payable and deferred tax.

1) Current tax

Adjustments of prior years' tax liabilities are added to or deducted from the current year's tax provision.

2) Deferred tax

Deferred tax is recognized on temporary differences between the carrying amounts of assets and liabilities and the corresponding tax bases used in the computation of taxable profit. A deferred tax liability is not recognized on taxable temporary differences arising from the initial recognition of goodwill. Deferred tax liabilities are generally recognized for all taxable temporary differences. Deferred tax assets are generally recognized for all deductible temporary differences and unused loss carryforwards to the extent that it is probable that taxable profits will be available against which those deductible temporary differences can be utilized.

Deferred tax liabilities are recognized for taxable temporary differences associated with investments in subsidiaries and associates, except where the Company is able to control the reversal of the temporary difference and it is probable that the temporary difference will not reverse in the foreseeable future. Deferred tax assets arising from deductible temporary differences associated with such investments and interests are recognized only to the extent that it is probable that there will be sufficient taxable profits against which to utilize the benefits of the temporary differences and they are expected to reverse in the foreseeable future.

The carrying amount of deferred tax assets is reviewed at the end of each reporting period and reduced to the extent that it is no longer probable that sufficient taxable profits will be available to allow all or part of the asset to be recovered. A previously unrecognized deferred tax asset is also reviewed at the end of each reporting period and recognized to the extent that it has become probable that future taxable profit will allow the deferred tax asset to be recovered.

Deferred tax liabilities and assets are measured at the tax rates that are expected to apply in the period in which the liabilities are settled or the assets are realized, based on tax rates that have been enacted or substantively enacted by the end of the reporting period. The measurement of deferred tax liabilities and assets reflects the tax consequences that would follow from the manner in which the Company expects, at the end of the reporting period, to recover or settle the carrying amount of its assets and liabilities.

3) Current and deferred tax

Current and deferred tax are recognized in profit or loss, except when they relate to items that are recognized in other comprehensive income, in which case, the current and deferred tax are also recognized in other comprehensive income.

5. CRITICAL ACCOUNTING JUDGMENTS AND KEY SOURCES OF ESTIMATION UNCERTAINTY

In the application of the Company's accounting policies, management is required to make judgments, estimates and assumptions about the carrying amounts of assets and liabilities that are not readily apparent from other sources. The estimates and associated assumptions are based on historical experience and other factors that are considered relevant. Actual results may differ from these estimates.

The estimates and underlying assumptions are reviewed on an ongoing basis. Revisions to accounting estimates are recognized in the period in which the estimates are revised if the revision affects only that period or in the period of the revision and future periods if the revision affects both current and future periods.

a. Impairment of goodwill

Determining whether goodwill is impaired requires an estimation of the value in use of the cash-generating units to which goodwill has been allocated. The value in use calculation requires management to estimate the future cash flows expected to arise from a cash-generating unit and a suitable discount rate in order to calculate the present value. Where the actual future cash flows are less than expected, a material impairment loss may arise.

b. Write-down of inventory

Net realizable value of inventory is the estimated selling price in the ordinary course of business less the estimated costs of completion and the estimated costs necessary to make the sale. The estimation of net realizable value is based on current market conditions and the historical experience of selling products of a similar nature. Changes in market conditions may have a material impact on the estimation of net realizable value.

6. CASH AND CASH EQUIVALENTS

	December 31			
	2	019		2018
Cash on hand Checking accounts and demand deposits Cash equivalents (investments with original maturities of less than 3	\$ 3,4	780 412,603	\$	675 2,279,880
months) Time deposits	1,	094,270		337,865
	<u>\$ 4, :</u>	<u>507,653</u>	\$	2,618,420

Interest rate ranges for bank deposits on the balance sheet date were as follows:

	Decem	ber 31
	2019	2018
Deposits	0.00%-2.38%	0.00%-3.35%

7. FINANCIAL INSTRUMENTS AT FAIR VALUE THROUGH PROFIT OR LOSS

	December 31			
	2019		2018	
Financial assets - non-current				
Non-derivative financial assets				
Overseas unlisted common shares				
Silicon Micro Technology L.P. ("SMT") (a)	\$	877,185	\$	921,450
Hangzhou Hualan Microelectronique Co., Ltd. ("Hualan")		45,726		32,216
Calterah Semiconductor Technology (Shanghai) CO., Ltd.				
("Calterah")		197,381		30,403
Jiangsu CAS-IGBT Technology Co., Ltd. ("Jiangsu")		24,121		30,766
Shenzhen Anchuang Technology Equity Investment Partnership		,		,
(Limited Partnership) ("Anchuang") (b)		25,785		26,852
Powerland Technology Inc. ("Powerland")		100,860		82,768
Ningbo Meishan Bonded Port Area Anchuang Growth Equity		,		0_,, 00
Investment Partnership L.P. ("Ningbo Anchuang") (c)		75,206		78,318
Zhenjiang Puhe Equity Investment Fund Partnership (Limited		, , , , , , , , , , , , , , , , , , , ,		, ,,,,,,,,,,,,,,,,,,,,,,,,,,,,,,,,,,,,,
Partnership) ("Puhe") (d)		42,975		22,377
Shanghai Geometrical Perception and Learning Co., Ltd.		12,975		22,377
("Geometrical") (e)		34,380		_
Hefei Kangtong Equity Investment Partnership (Limited		51,500		
Partnership) ("Kangtong") (f)		128,924		_
Overseas unlisted preferred shares		120,924		-
Vango Technologies, Inc. ("Vango")		55,962		33,582
Hybrid financial assets		55,902		55,582
Convertible bonds				
				20 715
Vango Technologies, Inc. ("Vango")		<u> </u>		30,715
	\$	1,608,505	\$	1,289,447

a. In August 2018, the Company signed an investment agreement with SMT to subscribe capital for US\$30,000 thousand. As of December 31, 2019, the subscribed capital contribution accounted for 24.67% of the paid-in capital. The Company does not have power over the relevant activities of SMT. Thus, the Company does not have significant influence over SMT.

- b. In January 2017, Hangzhou Silergy signed an investment agreement with Anchuang to subscribe capital for RMB6,000 thousand. Hangzhou Silergy paid RMB3,000 thousand each in January 2017 and April 2018. As of December 31, 2019, the subscribed capital contribution accounted for 6.78% of the paid-in capital.
- c. In March 2018, Hangzhou Silergy signed an investment agreement with Ningbo Anchuang to subscribe capital for RMB17,500 thousand. As of December 31, 2019, the subscribed capital contribution accounted for 1.186% of the paid-in capital.
- d. In August 2018, Nanjing Silergy Semiconductor Technology ("Nanjing Silergy") signed an investment agreement with Puhe to subscribe capital for RMB10,000 thousand. Nanjing Silergy paid RMB5,000 thousand each in August 2018 and April 2019. As of December 31, 2019, the subscribed capital contribution accounted for 4.975% of the paid-in capital.
- e. In January 2019, Hangzhou Silergy signed an investment agreement with Geometrical to subscribe capital for RMB8,000 thousand. As of December 31, 2019, the subscribed capital contribution accounted for 3.365% of the paid-in capital.

- f. In October 2019, Hangzhou Silergy signed an investment agreement with Kangtong to subscribe capital for RMB30,000 thousand. As of December 31, 2019, the subscribed capital contribution accounted for 59.994% of the paid-in capital. Hangzhou Silergy does not have power over the relevant activities of Kangtong. Thus, Hangzhou Silergy does not have significant influence over Kangtong.
- g. On November 12, 2019, the board of directors of Silergy resolved to invest in Alphatecture Venture Fund, and injected capital of US\$4,349 thousand in January 2020.

8. FINANCIAL ASSETS MEASURED AT COST - NON-CURRENT

	December 31		
	2019	2018	
Current			
Time deposits with original maturities of more than 3 months	<u>\$ 1,811,075</u>	<u>\$_2,022,896</u>	
Interest rate range	1.55%-2.84%	1.62%-3.23%	

9. ACCOUNTS RECEIVABLE AND OTHER RECEIVABLES

	December 31		
	2019	2018	
Accounts receivable			
At amortized cost			
Gross carrying amount	\$ 942,796	\$ 583,978	
Less: Allowance for impairment loss	(2,406)	(2,118)	
	<u>\$_940,390</u>	<u>\$ 581,860</u>	
Other receivables			
Capital receivables	\$ 224,285	\$ -	
Interest receivables	30,990	19,066	
Tax refund receivables - income tax	16,736	4,990	
Building payment refund receivables	-	53,030	
Tax refund receivables - value added tax	-	27,205	
Others	20,049	13,523	
	<u>\$ 292,060</u>	<u>\$ 117,814</u>	

Accounts Receivable

The average credit period of sales of goods was 45 days. Due to the short average credit period of sales of goods, no interest was charged on trade receivables.

In order to minimize credit risk, the management of the Company has delegated a team responsible for determining credit limits, credit approvals and other monitoring procedures to ensure that follow-up action is taken to recover overdue debts. In addition, the Company reviews the recoverable amount of each individual trade debt at the end of the reporting period to ensure that adequate allowance is made for possible irrecoverable amounts. In this regard, the management believes the Company's credit risk was significantly reduced.

The Company applies the simplified approach to providing for expected credit losses prescribed by IFRS 9, which permits the use of lifetime expected loss provision for all accounts receivable. The expected credit losses on accounts receivable are estimated with reference to the past default experience of the debtor and an analysis of the debtor's current financial position and general economic conditions of the industry in which the debtors operate. As the Company's historical credit loss experience does not show significantly different loss patterns for different customer segments, the provision for loss allowance based on past due status is not further distinguished according to the Company's different customer base.

The following table details the loss allowance of accounts receivable.

December 31, 2019

	Not Past Due	1 to 60 Days	61 to 90 Days	91 to 180 Days	Over 180 Days	Total
Gross carrying amount Loss allowance (Lifetime	\$ 883,999	\$ 56,857	\$ 1,126	\$ 790	\$ 24	\$ 942,796
ECLs)	<u> </u>	(1,871)	(116)	(395)	(24)	(2,406)
Amortized cost	<u>\$ 883,999</u>	<u>\$ 54,986</u>	<u>\$ 1,010</u>	<u>\$ 395</u>	<u>\$</u>	<u>\$ 940,390</u>
December 31, 2018						
	Not Past Due	1 to 60 Days	61 to 90 Days	91 to 180 Days	Over 180 Days	Total
Gross carrying amount Loss allowance (Lifetime	\$ 535,932	\$ 47,965	\$ -	\$ -	\$ 81	\$ 583,978
ECLs)	<u> </u>	(2,037)	<u> </u>	<u> </u>	(81)	(2,118)
Amortized cost	<u>\$ 535,932</u>	<u>\$ 45,928</u>	<u>\$</u>	<u>\$</u>	<u>\$ </u>	<u>\$ 581,860</u>

The movements of the loss allowance of accounts receivable were as follows:

	2019	2018
Balance at January 1	\$ 2,118	\$ 3,900
Net remeasurement of loss allowance	438	(1,313)
Amounts written off	(81)	(507)
Foreign exchange gains and losses	(69)	38
Balance at December 31	<u>\$ 2,406</u>	<u>\$ 2,118</u>

10. INVENTORIES

	December 31		
	2019	2018	
Finished goods Work in progress Raw materials	\$ 564,939 1,000,904 <u>357,652</u>	\$ 725,886 481,581 <u>483,505</u>	
	<u>\$ 1,923,495</u>	<u>\$ 1,690,972</u>	

The cost of goods sold for the years ended December 31, 2019 and 2018 was \$5,662,486 thousand and \$5,016,304 thousand, respectively. The cost of goods sold included inventory write-downs of \$22,657 thousand and \$119,152 thousand for the years ended December 31, 2019 and 2018, respectively.

11. SUBSIDIARIES

a. Subsidiaries included in the consolidated financial statements:

			Proportion of	Ownership	
			Decem	per 31	
Investor	Investee	Nature of Activities	2019	2018	Remark
Silergy Corp. ("Silergy")	Silergy Technology ("TECH")	Development, design and sales of power management ICs	100.00%	100.00%	1
	Silergy Semiconductor Technology (Hangzhou) ("Hangzhou Silergy")	Development, design and sales of electronic components, and related technical services	100.00%	100.00%	2
	Silergy Semiconductor (Samoa) Limited ("Silergy Samoa")	Holding company	100.00%	100.00%	3
	Silergy Semiconductor (Hong Kong) Limited ("HK Silergy")	Holding company	100.00%	100.00%	4
Hangzhou Silergy	Nanjing Silergy Semiconductor Technology ("Nanjing Silergy")	Development, design and sales of electronic components	66.67%	100.00%	5
	Xian Silergy Semiconductor Technology ("Xian Silergy")	Development, design and sales of electronic components	100.00%	100.00%	6
	Shanghai Pengxi Semiconductor Technology ("Shanghai Pengxi")	Development and design of electronic components	-	100.00%	7
	Chengdu Silergy Semiconductor Technology ("Chengdu Silergy")	Development and design of electronic components	100.00%	100.00%	8
Silergy Samoa	Silergy Technology (Taiwan) Inc. (Originally named Integrated Crystal Technology Inc.) ("Crystal")	Development, design and sales of electronic components	100.00%	100.00%	9
	Silergy Technologies Private Limited	Development, design and sales of electronic components	100.00%	100.00%	10
	Silergy Korea Limited	Development, design and sales of electronic components	100.00%	100.00%	11
Nahjing Silergy	Shanghai Pengxi Semiconductor Technology ("Shanghai Pengxi")	Development and design of electronic components	100.00%	-	7

Remarks:

- 1) In May 2008, Silergy set up TECH, which mainly develops and designs power management integrated circuits (ICs). As of December 31, 2019, the paid-in capital of TECH was US\$3,112 thousand.
- 2) In May 2008, Silergy set up Hangzhou Silergy, which develops, designs, and sells electronic components (e.g., ICs), electronic products, communications products and computer software and provides related technical services. As of December 31, 2019, the capital of Hangzhou Silergy was US\$58,520 thousand.
- 3) In December 2012, Silergy set up Silergy Samoa, a holding company. The board of directors of Silergy agreed to inject capital at US\$2,000 thousand in December 2018. As of December 31, 2019, the capital of Silergy Samoa was US\$24,300 thousand. Silergy Samoa set up a Japan branch in April 2016. As of December 31, 2019, a total capital of US\$2,419 thousand had been injected into the Japan branch.
- 4) In October 2015, Silergy set up HK Silergy, a holding company. The board of directors of Silergy agreed to inject capital of US\$10 thousand into the holding company in December 2018. As of December 31, 2019, the capital of HK Silergy was US\$11,375 thousand.
- 5) In August 2012, Hangzhou Silergy set up Nanjing Silergy, which mainly develops, designs, and sells electronic components (e.g., ICs), electronic products, communications products and computer software. On December 31, 2019, due to consideration of the overall operation plan, the Company's board of directors decided to bring in external investors and implemented a capital increase by issuing common shares at a premium in the amount of RMB100,203 thousand, and RMB15,500 thousand of capital increase was fully subscribed by the external investors. After the capital increase, the paid-in capital of Nanjing Silergy was RMB46,500 thousand and Hangzhou Silergy's proportion of ownership decreased from 100% to 66.67%.

- 6) In April 2015, Hangzhou Silergy set up Xian Silergy, which develops, designs, and sells electronic components (e.g., ICs), semiconductors and other electronic products. Hangzhou Silergy injected capital into Xian Silergy at RMB20,000 thousand in January 2018. As of December 31, 2019, the capital of Xian Silergy was RMB91,000 thousand.
- 7) In April 2016, Hangzhou Silergy set up Shanghai Pengxi, which develops and designs electronic components (e.g., ICs), semiconductors and other electronic products. Hangzhou Silergy injected capital amounting to RMB16,000 thousand and RMB6,000 thousand into Shanghai Pengxi in April 2018 and May 2019, respectively. In June 2019, in consideration of the overall operation plan, the Company's board of directors resolved to adjust the organizational structure, by transferring all of its shares owned of Shanghai Pengxi to Nanjing Silergy. In November 2019, Nanjing Silergy injected capital in the amount of RMB10,000 thousand into Shanghai Pengxi. As of December 31, 2019, the paid-in capital of Shanghai Pengxi was RMB53,000 thousand.
- 8) In November 2016, Hangzhou Silergy set up Chengdu Silergy, which develops and designs electronic components (e.g., ICs), semiconductors and other electronic products. Hangzhou Silergy injected capital into Chengdu Silergy at RMB6,000 thousand and RMB8,000 thousand in May 2018 and April 2019, respectively. As of December 31, 2019, the capital of Chengdu Silergy was RMB34,000 thousand.
- 9) In September 2014, Silergy Samoa acquired a 42.59% equity interest in Crystal, consisting of 7,028 thousand common shares, at \$71,685 thousand. Crystal mainly develops, designs, and sells electronic components. In January 2015, Silergy Samoa bought 9,472 thousand common shares of Crystal at \$99,579 thousand and thus acquired a 100% equity interest in Crystal. Crystal changed its registration name to Silergy Technology (Taiwan) Inc. in March 2017. As of December 31, 2019, Crystal's capital was \$317,000 thousand.
- 10) In May 2016, Silergy Samoa set up Silergy Technologies Private Limited in India, which develops, designs and sells electronic components. As of December 31, 2019, the capital of Silergy Technologies Private Limited was US\$2 thousand.
- 11) In November 2017, Silergy Samoa set up Silergy Korea Limited in Korea, which develops, designs and sells electronic components. As of December 31, 2019, the capital of Silergy Korea Limited was US\$311 thousand.
- 12) In December 2019, Hangzhou Silergy set up Shanghai Silergy Semiconductor Technology ("Shanghai Silergy") in Shanghai, which mainly develops and designs electronic components (e.g., ICs), semiconductors and other electronic products. As of December 31, 2019, Hangzhou Silergy has not injected capital into Shanghai Silergy.
- 13) In December 2019, Nanjing Silergy set up Nanjing Silergy Semiconductor (Hong Kong) Limited ("Nanjing Hong Kong Silergy") in Hong Kong, which mainly develops, designs, and sells electronic components (e.g., ICs), semiconductors and other electronic products. As of December 31, 2019, Nanjing Silergy has not injected into capital Nanjing Hong Kong Silergy.

b. Details of subsidiaries that have material non-controlling interests (for the year ended December 31, 2018: None)

Name of Subsidiary	Proportion of Ownership and Voting Rights Held by Non-controlling Interests December 31, 2019
Nanjing Silergy	33.33%

See Table 6 for information on the places of incorporation and principal places of business.

	Profit (Loss) Allocated to Non-controlling	
	Interests	Accumulated
	For the Year	Non-controlling
	Ended	Interests
	December 31,	December 31,
Name of Subsidiary	2019	2019
Nanjing Silergy	<u>\$</u>	<u>\$ 356,696</u>

The summarized financial information below represents amounts before intragroup eliminations.

Nanjing Silergy

	December 31, 2019
Current assets	\$ 1,040,224
Non-current assets	408,247
Current liabilities	(378,384)
Equity	<u>\$ 1,070,087</u>
Equity attributable to:	\$ 713,391
Owners of Nanjing Silergy	<u>356,696</u>
Non-controlling interests of Nanjing Silergy	<u>\$ 1,070,087</u>

	For the Year Ended December 31, 2019
Revenue	<u>\$ 807,437</u>
Total comprehensive income for the year	<u>\$ 61,898</u>
Profit/total comprehensive income attributable to: Owners of Nanjing Silergy Non-controlling interests of Nanjing Silergy	\$ 61,898 <u>\$ 61,898</u>
Net cash inflow/(outflow) from: Operating activities Investing activities Financing activities	\$ (89,625) 64,135 <u>215,201</u>
Net cash inflow	<u>\$ 189,711</u>

12. INVESTMENTS ACCOUNTED FOR USING THE EQUITY METHOD

	December 31		
	2019	2018	
Investments in associates			
Material associate Hefei SMAT Technology Co., Ltd. ("SMAT")	<u>\$_509,379</u>	<u>\$ 595,650</u>	

Material Associates

In December 2015, SMAT was set up by Hangzhou Silergy, HK Silergy and unrelated third parties. The Company acquired, through Hangzhou Silergy, a 22.22% equity interest in SMAT using a patent worth RMB100,000 thousand, and, through HK Silergy, a 16.42% equity interest for RMB73,876 thousand. The fair value of the patent was determined by an independent third party. Accordingly, a gain of RMB61,361 thousand resulting from the patent-related transaction with SMAT was recognized only to the extent of the interests in this associate that were not related to the Company. To the extent of the investment related to the Company, Hangzhou Silergy recognized an unrealized gain of RMB38,639 thousand, which would be amortized over the economic life of the patent. As of the end of 2019 and 2018, the total realized gain was \$17,319 thousand and \$17,619 thousand, respectively.

The board of directors of SMAT agreed to increase capital and complete the related procedures by the first half of 2018. The Company did not subscribe to the capital increase in shares in accordance to the original shareholding ratio. Thus, the shareholding ratio of Hangzhou Silergy and HK Silergy dropped from 22.22% and 16.42% to 20.20% and 14.92%, respectively. The Company made adjustments to increase the share of changes in capital surplus of associates accounted for using the equity method by \$3,025 thousand and recognized a gain of \$845 thousand from the disposal of associates.

Refer to Table 6 "Information on Investments in Mainland China" for the nature of activities, principal place of business and country of incorporation of the associates.

The summarized financial information below represents amounts shown in the associates' financial statements prepared in accordance with IFRSs adjusted by the Company for equity accounting purposes.

<u>SMAT</u>

	December 31	
	2019	2018
Current assets Non-current assets	\$ 431,516 <u>1,682,170</u>	\$ 812,840 <u>1,529,621</u>
Total assets	<u>\$ 2,113,686</u>	<u>\$ 2,342,461</u>
Current liabilities Non-current liabilities	\$ 322,152 <u>57,772</u>	\$ 242,946 59,186
Total liabilities	<u>\$ 379,924</u>	<u>\$ 302,132</u>
Equity	<u>\$ 1,733,762</u>	<u>\$ 2,040,329</u>
Proportion of the Company's ownership	35.12%	35.12%

	December 31		
	2019	2018	
Equity attributable to the Company Unrealized gain on disposal of intangible assets	\$ 609,009 (99,630)	\$ 716,696 (121,046)	
Carrying amount	<u>\$ 509,379</u>	<u>\$ 595,650</u>	
	For the Year End	ed December 31	
	2019	2018	
Operating revenue Net loss for the year	<u>\$59,943</u> <u>\$(235,174</u>)	<u>\$ 10,302</u> <u>\$ (110,318</u>)	

Investments accounted for using the equity method and the share of profit or loss and other comprehensive income of those investments were calculated based on the associates' audited financial statements for the same period as the Company.

13. PROPERTY, PLANT AND EQUIPMENT

	For the Year Ended December 31, 2019					
	Buildings	Machinery and Equipment	Office Equipment	Leasehold Improvements	Construction in Progress	Total
<u>Cost</u>						
Balance, beginning of year Additions	\$ 310,231 25,978	\$ 172,499 82,457	\$ 49,712 53,247	\$ 24,104 26,934	\$ 771,799 341,923	\$ 1,328,345 530,539
Disposals Reclassification	523,146	(831) (3,870)	(6,516) 1,397	(1,864) 5,218	(529,476)	(9,211) (3,585)
Transfers to investment	525,140	(3,870)	1,397	3,218	(529,470)	(3,383)
properties Effect of foreign currency	(65,209)	-	-	-	(406,744)	(471,953)
exchange differences	(31,403)	(8,370)	(3,428)	(1,702)	(6,185)	(51,088)
Balance, end of year	762,743	241,885	94,412	52,690	171,317	1,323,047
Accumulated depreciation						
Balance, beginning of year	14,700	92,828	32,986	11,226	-	151,740
Depreciation expense	12,033	38,816	11,185	6,952	-	68,986
Disposals	-	(789)	(6,195)	(1,864)	-	(8,848)
Reclassification Transfers to investment	-	(3,535)	(45)	-	-	(3,580)
properties	(1,394)	-	-	-	-	(1,394)
Effect of foreign currency exchange differences	(969)	(4,129)	(1,012)	(366)	_	(6,476)
Balance, end of year	24,370	123,191	36,919	15,948		200,428
Net book value, end of year	<u>\$ 738,373</u>	<u>\$ 118,694</u>	<u>\$ 57,493</u>	<u>\$ 36,742</u>	<u>\$ 171,317</u>	<u>\$ 1,122,619</u>

	For the Year Ended December 31, 2018					
		Machinery and	Office	Leasehold	Construction in	
Cost	Buildings	Equipment	Equipment	Improvements	Progress	Total
Balance, beginning of year Additions Disposals Reclassification Effect of foreign currency	\$ 158,242 57,626 99,652	\$ 118,867 55,348 (425)	\$ 46,533 5,766 (2,281) (79)	\$ 17,583 9,532 (3,038)	\$ 468,650 317,178 -	\$ 809,875 445,450 (5,744) 99,573
exchange differences Balance, end of year <u>Accumulated depreciation</u>	<u>(5,289)</u> <u>310,231</u>	(1,291) 172,499	<u>(227)</u> <u>49,712</u>	<u> </u>	<u>(14,029)</u> <u>771,799</u>	$\frac{(20,809)}{1,328,345}$
Balance, beginning of year Depreciation expense Disposals Reclassification Effect of foreign currency	7,169 7,784 -	65,089 28,627 (424)	28,912 7,399 (2,225) (956)	10,611 3,611 (2,969)	- - -	111,781 47,421 (5,618) (956)
exchange differences Balance, end of year	(253) 14,700	<u>(464)</u> <u>92,828</u>	<u>(144)</u> <u>32,986</u>	<u>(27)</u> <u>11,226</u>		<u>(888)</u> <u>151,740</u>
Net book value, end of year	<u>\$ 295,531</u>	<u>\$ 79,671</u>	<u>\$ 16,726</u>	<u>\$ 12,878</u>	<u>\$ 771,799</u>	<u>\$ 1,176,605</u>

The Company built their headquarters in Hangzhou. The total estimated amount to complete the construction of their headquarter buildings is RMB350 million, and the buildings have been used since June 2019.

No impairment assessment was performed for the years ended December 31, 2019 and 2018 as there was no indication of impairment.

The above items of property, plant and equipment are depreciated on a straight-line basis over their estimated useful lives as follows:

Buildings	35-50 years
Machinery and equipment	3-7 years
Office equipment	3-10 years
Leasehold improvements	3-5 years

14. LEASE ARRANGEMENTS

a. Right-of-use assets - 2019

December 31, 2019
\$ 24,509 <u>94,766</u> \$ <u>119,275</u>
<u>5 119,275</u> For the Year Ended December 31, 2019
<u>\$ 16,294</u>
\$ 765 <u>38,195</u> \$ 38,960

The Company built their headquarters on leasehold land located in Hangzhou and plans to sublease part of the office space under operating leases. The related land use rights are presented as investment properties as set out in Note 15. The amounts disclosed above related to the right-of-use assets do not include right-of-use assets that meet the definition of investment properties.

b. Lease liabilities - 2019

	December 31, 2019
Carrying amounts	
Current Non-current	<u>\$ 34,937</u> <u>\$ 61,135</u>
Range of discount rate for lease liabilities was as follows:	
	December 31, 2019
Buildings	1.88%-2.88%

c. Material lease activities and terms (the Company is lessee)

The Company also leases land and buildings for the use of plants and offices with lease terms of 1 to 50 years. The Company does not have bargain purchase options to acquire the leasehold land and buildings at the end of the lease terms. In addition, the Company is prohibited from subleasing or transferring all or any portion of the underlying assets without the lessor's consent.

d. Other lease information

For the investment properties leased out under operating leases, refer to Note 15.

<u>2019</u>

	For the Year Ended December 31, 2019
Expenses relating to short-term leases	<u>\$_39,779</u>
Total cash outflow for leases	\$ (77,437)

The Company leases certain land and buildings which qualify as low-value asset leases. The Company has elected to apply the recognition exemption and thus, did not recognize right-of-use assets and lease liabilities for these leases.

For the year ended December 31, 2019, expenses relating to short-term leases also include expenses relating to leases for which the lease terms end on or before December 31, 2019 and for which the recognition exemption is applied. The amount of lease commitments for short-term leases for which the recognition exemption is applied was \$1,985 thousand as of December 31, 2019.

<u>2018</u>

The future minimum lease payments of non-cancellable operating lease commitments were as follows:

	December 31, 2018
Not later than 1 year Later than 1 year and not later than 2 years Later than 2 year and not later than 5 years Later than 5 years	\$ 38,934 30,968 55,344 <u>267</u>
	<u>\$ 125,513</u>

15. INVESTMENT PROPERTIES (FOR THE YEAR ENDED DECEMBER 31, 2018: NONE)

	Buildings	Right-of-use Assets	Total
Cost			
Balance at January 1, 2019 Transfers from property, plant and equipment Transfers from right-of-use assets Effects of foreign currency exchange differences Balance at December 31, 2019	\$ - 471,953 - (19,445) 452,508	\$ - 18,858 <u>(777)</u> <u>18,081</u>	\$ - 471,953 18,858 (20,222) 470,589 (Continued)

	Buildings	Right-of-use Assets	Total
Accumulated depreciation and impairment			
Balance at January 1, 2019 Depreciation expense Transfers from property, plant and equipment Effects of foreign currency exchange differences Balance at December 31, 2019	\$ - 5,872 1,394 (300) 6,966	\$ - 207 - (<u>8</u>) <u>199</u>	\$ - 6,079 1,394 (308) 7,165
Carrying amounts at December 31, 2019	<u>\$ 445,542</u>	<u>\$ 17,882</u>	<u>\$ 463,424</u> (Concluded)

Right-of-use assets included in investment properties refer to land located in Hangzhou, which the Company leased to build their headquarters, and planned to sublease part of their office space to others under operating leases.

The investment properties were leased out for 2 to 5 years. The lessees do not have bargain purchase options to acquire the investment properties at the expiry of the lease periods.

The maturity analysis of lease payments receivable of investment properties leased under operating leases as of December 31, 2019 was as follows:

	December 31, 2019
Year 1	\$ 17,172
Year 2	14,105
Year 3	9,211
Year 4	5,351
Year 5	3,388
	\$_49,227

Investment properties are depreciated using the straight-line method over their estimated useful lives as follows:

Main buildings	35-46 years
Right-of-use assets	50 years

Management was unable to reliably measure the fair value of investment properties located in Hangzhou and Xi'an, because the market for comparable properties in those areas is inactive and alternative reliable measurements of fair value are not available; therefore, the Company determined that the fair values of the investment properties are not reliably measurable.

16. GOODWILL

	For the Year Ended December 31			
	2019	2018		
Cost				
Balance at January 1	\$ 2,592,612	\$ 2,517,224		
Additional amounts recognized from business combinations that occurred during the year (Note 29)	14,423	-		
Effect of foreign currency exchange differences	(69,291)	75,388		
Balance at December 31	<u>\$ 2,537,744</u>	<u>\$_2,592,612</u>		
Accumulated impairment losses				
Balance at January 1	\$ (194,812)	\$ (129,957)		
Impairment losses recognized	(227,961)	(60,673)		
Effect of foreign currency exchange differences	13,465	(4,182)		
Balance at December 31	<u>\$ (409,308)</u>	<u>\$ (194,812</u>)		
Net book value at December 31	<u>\$ 2,128,436</u>	<u>\$ 2,397,800</u>		

For the year ended December 31, 2019, the Company evaluated the goodwill generated from the acquisition of power management related businesses and net assets of Maxim Integrated Products, Inc. ("Maxim") and Gazelle Semiconductor Inc. ("Gazelle"), and recognized impairment losses on goodwill of \$185,403 thousand and \$42,558 thousand for Maxim and Gazelle, respectively. The recoverable amount of Maxim of \$87,099 thousand was determined based on the value in use calculation and a discount rate of 12.0%. The main reason for the impairment loss was because the profitability of the related products was lower than expected. In addition, the Company evaluated that Gazelle is no longer economically viable, thus, the full amount of goodwill was recognized as an impairment loss.

For the year ended December 31, 2018, the Company recognized an impairment loss of \$32,223 thousand and \$28,450 thousand for goodwill relating to CitrusCom Corporation (CitrusCom) and Energy Pass Incorporation (EPI), respectively. The recoverable amount of CitrusCom of \$110,085 thousand and EPI of \$5,379 thousand was determined based on a value in use calculation and a discount rate of 15.7% and 16.7%, respectively. The main reason for the impairment loss was because the related products' profitabilities were lower than expected.

17. OTHER INTANGIBLE ASSETS

	ied Deceml	d December 31, 2019								
	Computer Software		Technical Know-how		Customer Relationships		Back Orders		Total	
Cost										
Balance, beginning of year Additions Disposals Effect of foreign currency	\$	84,948 16,911 (96)	\$	453,502	\$ 1	1,205,958 - -	\$	59,403 (59,403)	\$	1,803,811 16,911 (59,499)
exchange differences Balance, end of year		<u>(2,688</u>) 99,075		<u>(12,756</u>) <u>440,746</u>	1	<u>(29,071</u>) 1,176,887		<u> </u>	(<u>(44,515)</u> <u>1,716,708</u> Continued)

		For the Yea	r Ended Decemb	oer 31, 2019	
	Computer Software	Technical Know-how	Customer Relationships	Back Orders	Total
Accumulated amortization					
Balance, beginning of year	67,175	179,640	306,480	59,403	612,698
Amortization expenses	18,684	59,337	106,039	-	184,060
Disposals	(96)	-	-	(59,403)	(59,499)
Effect of foreign currency	. ,				
exchange differences	(2,213)	(7,283)	(10,684)	-	(20, 180)
Balance, end of year	83,550	231,694	401,835		717,079
Net book value, end of year	<u>\$ 15,525</u>	<u>\$ 209,052</u>	<u>\$ 775,052</u>	<u>\$</u>	<u>\$ 999,629</u> (Concluded)

	For the Year Ended December 31, 2018									
		mputer oftware		echnical now-how	-	ustomer ationships	Bac	k Orders		Total
Cost										
Balance, beginning of year Additions Disposals Effect of foreign currency	\$	59,130 23,957 (93)	\$	440,080 - -	\$	1,168,654 - -	\$	57,556 - -	\$	1,725,420 23,957 (93)
exchange differences Balance, end of year		<u>1,954</u> 84,948		<u>13,422</u> 453,502		<u>37,304</u> 1,205,958		<u>1,847</u> 59,403		<u>54,527</u> 1,803,811
Accumulated amortization										
Balance, beginning of year Amortization expenses Disposals Effect of foreign currency	\$	46,231 19,291 (93)	\$	116,473 58,651	\$	193,060 105,363 -	\$	57,556 - -	\$	413,320 183,305 (93)
exchange differences Balance, end of year		<u>1,746</u> 67,175		<u>4,516</u> 179,640		8,057 306,480		<u>1,847</u> 59,403		16,166 612,698
Net book value, end of year	\$	17,773	\$	273,862	\$	899,478	\$		\$	<u>1,191,113</u>

The above items of intangible assets are amortized on a straight-line basis over their estimated useful lives as follows:

Computer software	3-10 years
Technical know-how	6-10 years
Customer relationships	5-12 years
Back orders	1 year

18. PREPAYMENTS

	Decer	nber 31
	2019	2018
Current		
Prepaid expenses Prepayments for investment proceeds Prepayments to suppliers	\$ 87,626 30,000 <u>14,602</u>	\$ 67,418
	<u>\$ 132,228</u>	<u>\$ 69,641</u>
Non-current		
Prepayments for equipment Prepayments for leases	\$ 7,157	\$ 4,316 <u>45,117</u>
	<u>\$ 7,157</u>	<u>\$ 49,433</u>
19. BORROWINGS (DECEMBER 31, 2018: NONE)		
Short-term Borrowings		
		December 31, 2019
Unsecured borrowings		
Line of credit borrowings		<u>\$ 100,000</u>
The weighted average effective interest rate of revolving ban 2019.	k loans was 1.05% per annu	um at December 31,

20. ACCOUNTS PAYABLE

	December 31		
	2019	2018	
Accounts payable - operating	<u>\$ 689,094</u>	<u>\$ 475,293</u>	

The Company has financial risk management policies in place to ensure that all payables are paid within the pre-agreed credit terms.

21. OTHER PAYABLES AND LIABILITIES

	December 31		
	2019	2018	
Current			
Other payables			
Payables for salaries and bonuses	\$ 339,502	\$ 312,928	
Payables for royalties	17,988	18,429	
Payables for mask fees	6,049	4,878	
Payables for remuneration of directors	5,700	4,900	
Payables for property tax	5,450	-	
Payables for dividends	1,407	-	
Payables for business tax	1,192	1,441	
Others	92,063	48,297	
	<u>\$ 469,351</u>	<u>\$ 390,873</u>	
Other liabilities			
Contract liabilities	\$ 17,669	\$ 4,233	
Others	11,162	21,352	
	<u>\$ 28,831</u>	<u>\$ 25,585</u>	
Non-current			
Other payables			
Payables for royalties	<u>\$ 13,491</u>	<u>\$ 32,251</u>	

In December 2016, the Company signed a cross-licensing agreement with Monolithic Power Systems, Inc. regarding particular patents. The agreement stated that the Company has to pay US\$150 thousand each quarter, for 5 years, totaling US\$3,000 thousand. As of December 31, 2019 and 2018, the payables for royalties were US\$1,050 thousand and US\$1,650 thousand, respectively.

22. RETIREMENT BENEFIT PLANS

a. Defined contribution plans

Silergy Technology (Taiwan) Inc. (originally named Integrated Crystal Technology Inc.) have pension plans under the Labor Pension Act in Taiwan (LPA), which is a state-managed defined contribution plan. Under the LPA, an entity makes monthly contributions to employees' individual pension accounts at 6% of monthly salaries and wages.

The employees of Silergy's subsidiaries in China are members of retirement benefit plans operated by their respective governments. The subsidiaries are required to contribute a specified percentage of payroll costs to the retirement benefit scheme to fund the benefits. The only obligation of the Company with respect to the retirement benefit plan is to make the specified contributions.

Silergy's subsidiaries, branches and offices in other areas are required to contribute to the retirement benefit according to the respective policies.

b. Defined benefit plans

Silergy Technology (Taiwan) Inc. (Originally named Integrated Crystal Technology Inc.) adopted the defined benefit plan under the Labor Standards Act of Taiwan (LSA), under which pension benefits are calculated on the basis of the length of service and average monthly salaries of the six months before retirement. Silergy Technology (Taiwan) Inc. (Originally named Integrated Crystal Technology Inc.) contributes amounts equal to 2% of total monthly salaries and wages to a pension fund administered by the pension fund monitoring committee. Pension contributions are deposited in the Bank of Taiwan in the committee's name. Before the end of each year, the Company assesses the balance in the pension fund. If the amount of the balance in the pension fund is inadequate to pay retirement benefits for employees who conform to retirement requirements in the next year, the Company is required to fund the difference in one appropriation that should be made before the end of March of the next year. The pension fund is managed by the Bureau of Labor Funds ("the Bureau") under Taiwan's Ministry of Labor; the Company has no right to influence the Bureau's investment policy and strategy.

The amounts included in the consolidated balance sheets in respect of the Company's defined benefit plans were as follows:

	December 31		
	2019	2018	
Present value of defined benefit obligation Fair value of plan assets	\$ 948 (2,108)	\$ 676 (1,985)	
Net defined benefit assets	<u>\$ (1,160</u>)	<u>\$ (1,309</u>)	

Movements in net defined benefit liabilities (assets) were as follows:

	Present Value of the Defined Benefit Obligation	Fair Value of the Plan Assets	Net Defined Benefit Liabilities (Assets)
Balance at January 1, 2019 Net interest expense (income)	<u>\$676</u> 8	<u>\$ (1,985)</u> (22)	<u>\$ (1,309)</u> (14)
Recognized in profit or loss	8	(22)	(14)
Remeasurement			
Return on plan assets (excluding amounts			
included in net interest)	-	(68)	(68)
Actuarial gain - experience adjustments	160	-	160
Actuarial loss - changes in financial			
assumptions	104	<u> </u>	104
Recognized in other comprehensive income	264	(68)	196
Contributions from the employer		(33)	(33)
Balance at December 31, 2019	<u>\$ 948</u>	<u>\$ (2,108)</u>	<u>\$ (1,160</u>) (Continued)

	Present Value of the Defined Benefit Obligation	Fair Value of the Plan Assets	Net Defined Benefit Liabilities (Assets)
Balance at January 1, 2018	<u>\$ 359</u>	<u>\$ (1,877)</u>	<u>\$ (1,518)</u>
Net interest expense (income) Recognized in profit or loss	5	$\frac{(28)}{(28)}$	(23) (23)
Remeasurement		(20)	<u> (25</u>)
Return on plan assets (excluding amounts included in net interest)	_	(48)	(48)
Actuarial gain - experience adjustments	267	-	267
Actuarial loss - changes in financial assumptions Recognized in other comprehensive income Contributions from the employer	<u>45</u> <u>312</u>	(48) (32)	
Balance at December 31, 2018	<u>\$ 676</u>	<u>\$ (1,985</u>)	<u>\$ (1,309</u>) (Concluded)

Through the defined benefit plans under the Labor Standards Act in Taiwan, the Company is exposed to the following risks:

- 1) Investment risk: The plan assets are invested in domestic and foreign equity and debt securities, bank deposits, etc. The investment is conducted at the discretion of the Bureau or under the mandated management. However, in accordance with relevant regulations, the return generated by plan assets should not be below the interest rate for a 2-year time deposit with local banks.
- 2) Interest risk: A decrease in the government or corporate bond interest rate will increase the present value of the defined benefit obligation; however, this will be partially offset by an increase in the return on the plan's debt investments.
- 3) Salary risk: The present value of the defined benefit obligation is calculated by reference to the future salaries of plan participants. As such, an increase in the salary of the plan participants will increase the present value of the defined benefit obligation.

The actuarial valuations of the present value of the defined benefit obligation were carried out by qualified actuaries. The significant assumptions used for the purposes of the actuarial valuations were as follows:

	December 31		
	2019	2018	
Discount rate Expected rate of salary increase	0.76% 1.50%	1.11% 1.50%	

If possible reasonable change in each of the significant actuarial assumptions will occur and all other assumptions will remain constant, the present value of the defined benefit obligation would decrease/increase as follows:

	December 31		
	2019	2018	
Discount rate			
0.5% increase	<u>\$ (83</u>)	<u>\$ (62)</u>	
0.5% decrease	<u>\$ 93</u>	<u>\$ 69</u>	
Expected rate of salary increase			
0.5% increase	<u>\$ 90</u>	<u>\$ 68</u>	
0.5% decrease	<u>\$ (82</u>)	<u>\$ (61</u>)	

The sensitivity analysis presented above may not be representative of the actual change in the present value of the defined benefit obligation as it is unlikely that the change in assumptions would occur in isolation of one another as some of the assumptions may be correlated.

	December 31		
	2019	2018	
The expected contributions to the plan for the next year	<u>\$ 34</u>	<u>\$ 33</u>	
The average duration of the defined benefit obligation	18.72 years	19.62 years	

23. EQUITY

a. Common shares

	Decer	December 31	
	2019	2018	
Number of shares authorized (in thousands) Shares authorized Number of shares issued and fully paid (in thousands) Shares issued	$ \begin{array}{r} 200,000 \\ $ 2,000,000 \\ 91,481 \\ $ 914,802 \end{array} $	200,000 \$ 2,000,000 90,257 \$ 902,566	

Fully paid common shares, which have a par value of NT\$10, carry one vote per share and a right to dividends.

For the year ended December 31, 2018, Silergy's shares increased by 1,433 thousand because of the bondholders' exercise of their conversion rights to convert their bonds to shares.

For the years ended December 31, 2019 and 2018, Silergy's shares increased by 1,225 thousand and 1,094 thousand because of the employees' exercise of their employee share options and the issuance of restricted shares to employees, respectively. And on November 12, 2019 and November 13, 2018, the board of directors resolved to recall 1 thousand and 3 thousand employee restricted shares that have been issued with no compensation given, respectively. For further explanation refer to Note 28.

b. Capital surplus

	December 31	
	2019	2018
May be used to offset a deficit, distributed as cash dividends, or transferred to share capital (1)		
Issuance of ordinary shares	\$ 5,183,295	\$ 4,975,920
May be used to offset a deficit only		
Employee share options	155,880	83,232
Employee restricted shares	584,540	465,268
Share of changes in capital surplus of associates	3,025	3,025
Change in percentage of ownership interest in subsidiaries (2)	73,923	-
May not be used for any purpose		
Employee share options	560,350	414,436
Employee restricted shares	190,993	119,935
	<u>\$ 6,752,006</u>	<u>\$ 6,061,816</u>

- 1) Such capital surplus may be used to offset a deficit; in addition, when the Company has no deficit, such capital surplus may be distributed as cash dividends or transferred to share capital (limited to a certain percentage of the Company's capital surplus and to once a year).
- 2) Such capital surplus arises from the effects of changes in ownership interests in subsidiaries resulting from equity transactions other than actual disposals.
- c. Retained earnings and dividend policy

Under the Company's dividend policy in the Articles, where the Company made a profit in a fiscal year, the profit shall be first utilized for paying taxes, offsetting losses of previous years, setting aside as legal reserve 10% of the remaining profit, setting aside or reversing a special reserve in accordance with the laws and regulations, and then any remaining profit together with any undistributed retained earnings shall be used by the Company's board of directors as the basis for proposing a distribution plan, which should be resolved in the shareholders' meeting for distribution of dividends and bonus to shareholders. For the policies on distribution of employees' compensation and remuneration of directors and supervisors before and after amendment, refer to Note 25(g) on employee benefits expense.

Appropriation of earnings to legal reserve shall be made until the legal reserve equals Silergy's paid-in capital. Legal reserve may be used to offset deficit. If Silergy has no deficit and the legal reserve has exceeded 25% of Silergy's paid-in capital, the excess may be transferred to capital or distributed in cash.

Items referred to under Rule No. 1010012865 issued by the FSC and the directive titled "Questions and Answers for Special Reserves Appropriated Following Adoption of IFRSs" should be appropriated to or reversed from a special reserve by the Company. Any special reserve appropriated may be reversed to the extent that the net debit balance reverses and, thereafter, distributed.

The appropriations of earnings for 2018 and 2017 approved in the shareholders' meetings on June 13, 2019 and June 8, 2018, respectively, were as follows:

	Appropriation	0		er Share (NT\$)
		For the Year Ended December 31		nded December 31
	2018	2017	2018	2017
Legal reserve	\$ 182,985	\$ 180,801	\$ -	\$ -
Special reserve	(126,134)	363,370	-	-
Cash dividends	586,668	526,396	6.5	6.0

In 2018, since the exercise of employee stock options and employee restricted shares is not entitled to dividend distribution, the actual cash dividends per share distributed was adjusted to NT\$6.52367324.

In 2017, since the conversion rights of employee stock options and convertible bonds were exercised, the actual cash dividends per share distributed was adjusted to NT\$5.97988710.

The appropriations of earnings for 2019, which were approved by the Company's board of directors on March 18, 2020, were as follows:

	Appropriation of Earnings	Dividends Per Share (NT\$)
Legal reserve	\$ 232,588	\$ -
Special reserve	466,276	-
Cash dividends	686,101	7.5

The appropriations of earnings for 2019 is subject to the resolution of the shareholders in the shareholders' meeting to be held on June 11, 2020.

d. Other equity items

1) Exchange differences on translating the financial statements of foreign operations

	For the Year Ended December 31	
	2019	2018
Balance at January 1 Recognized for the year	\$ (237,236)	\$ (363,370)
Exchange differences arising on translation to the presentation currency	(374,064)	369,416
Exchange differences on translating the financial statements of foreign operations	(8,966)	(213,592)
Share of other comprehensive income of associates accounted for using the equity method	(83,246)	(29,690)
Balance at December 31	<u>\$ (703,512</u>)	<u>\$ (237,236)</u>

2) Unearned employee benefits

In the meetings of the shareholders, the shareholders approved a restricted share plan for employees (see Note 28 for the details).

	For the Year Ended December 31	
	2019	2018
Balance at January 1	\$ (71,579)	\$ (58,268)
Shares granted	(193,928)	(106,320)
Share-based payment expenses recognized	129,349	92,969
Share-based payment expenses reversed	(550)	(261)
Employee's restricted shares retired	550	301
Balance at December 31	<u>\$ (136,158</u>)	<u>\$ (71,579</u>)

e. Non-controlling interests (for the year ended December 31, 2018: None)

	For the Year Ended December 31, 2019
Balance at January 1 Change in percentage of ownership interest in subsidiaries	\$ - <u>356,696</u>
Balance at December 31	<u>\$ 356,696</u>

24. REVENUE

	For the Year Ended December 31	
	2019	2018
Revenue from contracts with customers Revenue from the sale of goods	<u>\$ 10,777,781</u>	<u>\$ 9,414,159</u>

a. Contract information

Revenue from the sale of goods

Revenue from the sale of goods comes from sales of integrated circuit products. Sales of products are recognized as revenue at the time of delivery because it is the time when the customer has full discretion over the manner of distribution and price to sell the goods, has the primary responsibility for sales to future customers and bears the risk of obsolescence. Trade receivables are recognized concurrently.

b. Contract balances

	December 31, 2019	December 31, 2018	January 1, 2018
Trade receivables (Note 9)	<u>\$ 940,390</u>	<u>\$ 581,860</u>	<u>\$ 583,440</u>
Contract Liabilities (Note 21) Sale of goods	<u>\$ 17,669</u>	<u>\$ 4,233</u>	<u>\$ 8,015</u>

The changes in the balance of contract assets and contract liabilities primarily result from the timing difference between the Company's satisfaction of performance obligations and the respective customer's payment.

Revenue recognized in the current year that was included in the contract liability balance at the beginning of the year is as follows:

	For the Year Ended December 31	
	2019	2018
From contract liabilities at the beginning of the year Sale of goods	<u>\$ 4,233</u>	<u>\$ 8,015</u>

For information regarding revenue details, see Note 35.

25. NET PROFIT

a. Other operating income and expenses

	For the Year Ended December 31	
	2019	2018
Gain on disposal of intangible assets	\$ 17,319	\$ 17,619
Gain on disposal of right-of-use assets	10	-
Loss on disposal of property, plant and equipment	(337)	(125)
	<u>\$ 16,992</u>	<u>\$ 17,494</u>

b. Other income

	For the Year Ended December 31	
	2019	2018
Government grants Rental income Others	\$ 80,001 3,070 7,890	\$ 50,204 - 24,970
	<u>\$_90,961</u>	<u>\$ 75,174</u>

c. Interest expense

	For the Year Ended December 31		
	2019	2018	
Interest on lease liabilities Interest on conversion of convertible bonds	\$ 817	\$ - 10,214	
	\$ 817	\$ 10,214	

d. Depreciation and amortization

	For the Year Ended December 31		
	2019	2018	
Other intangible assets	\$ 184,060	\$ 183,305	
Property, plant and equipment Right-of-use assets	68,986 38,960	47,421	
Investment properties	6,079		
	<u>\$ 298,085</u>	<u>\$ 230,726</u>	
An analysis of depreciation by function			
Operating cost	\$ 1,780	\$ -	
Operating expenses	112,245	47,421	
	<u>\$ 114,025</u>	<u>\$ 47,421</u>	
An analysis of amortization by function Operating expenses	<u>\$ 184,060</u>	<u>\$ 183,305</u>	

e. Operating expenses directly related to investment properties (for the year ended December 31, 2018: None)

	For the Year Ended December 31, 2019
Direct operating expenses from investment properties generating rental income Direct operating expenses from investment properties not generating rental income	\$ 470
	<u>\$ 8,253</u>

f. Employee benefits expense

	For the Year Ended December 31		
	2019	2018	
Post-employment benefits (Note 22)			
Defined contribution plan	\$ 81,176	\$ 71,592	
Defined benefit plans	(14)	(23)	
	81,162	71,569	
Share-based payments			
Equity-settled	347,361	297,677	
Short-term employee benefits			
Salary	1,231,284	1,059,523	
Labor and health insurance	79,601	73,081	
Others	106,022	95,683	
	1,416,907	1,228,287	
Total employee benefits expense	<u>\$ 1,845,430</u>	<u>\$ 1,597,533</u>	
An analysis of employee benefits expense by function Operating expenses	<u>\$ 1,845,430</u>	<u>\$ 1,597,533</u>	

g. Employees' compensation and remuneration of directors

The Company accrued employees' compensation and remuneration of directors at rates of 8% to 20% and no higher than 2%, respectively, of net profit before income tax, employees' compensation, and remuneration of directors. The employees' compensation and remuneration of directors for the years ended December 31, 2019 and 2018 which have been approved by the Company's board of directors on March 18, 2020 and March 19, 2019, respectively, were as follows:

Accrual rate

	For the Year Ended December 31		
	2019	2018	
Employees' compensation Remuneration of directors	8.00% 0.22%	8.35% 0.23%	

Amount

	For the Year Ended December 31		
	2019	2018	
Employees' compensation Remuneration of directors	\$ 210,230 5,700	\$ 176,372 4,900	

If there is a change in the amounts after the annual consolidated financial statements are authorized for issue, the differences are recorded as a change in the accounting estimate.

There was no difference between the actual amounts of employees' compensation and remuneration of directors paid and the amounts recognized in the consolidated financial statements for the years ended December 31, 2018 and 2017.

Information on the employees' compensation and remuneration of directors resolved by Silergy's board of directors is available on the Market Observation Post System website of the Taiwan Stock Exchange.

26. INCOME TAX

a. Major components of tax expense recognized in profit or loss

	For the Year Ended December 31		
	2019	2018	
Current tax In respect of the current year	\$ 60,234	\$ 89,126	
In respect of prior years Deferred tax In respect of the current year	1,603 23,898	1,700 9,921	
Income tax expense recognized in profit or loss	<u>\$ 85,735</u>	<u>\$ 100,747</u>	

A reconciliation of accounting profit and income tax expense was as follows:

	For the Year Ended December 31		
	2019	2018	
Profit before tax	<u>\$ 2,411,617</u>	<u>\$ 1,930,598</u>	
Income tax expense calculated at the statutory rate Nondeductible expenses in determining taxable income Tax-exempt income Unrecognized loss carryforwards Adjustments for prior year's current tax expense Others	\$ 145,384 1,260 (43,292) (8,657) 1,603 (10,563)	\$ 139,465 6,764 (54,929) (6,414) 1,700 <u>14,161</u>	
Income tax expense recognized in profit or loss	<u>\$ 85,735</u>	<u>\$ 100,747</u>	

Silergy and Silergy Samoa are exempt from business income tax in accordance with local laws and regulations.

In 2017, the applicable corporate tax rate for Silergy Technology (Taiwan) Inc. in the ROC was 17%. However, the Income Tax Act in the ROC was amended in 2018, and the corporate income tax rate was adjusted from 17% to 20%, effective in 2018. In addition, the rate of the corporate surtax applicable to the 2018 unappropriated earnings will be reduced from 10% to 5%.

The applicable tax rate used by Hangzhou Silergy, Nanjing Silergy, Xian Silergy, Shanghai Pengxi and Chengdu Silergy in China is 25%. Nanjing Silergy obtained approval from local tax authorities to have tax credits on its IC design business. Thus, the applicable tax rate for Nanjing Silergy was nil in 2016 and 2017 and will be 12.5% from 2018 to 2020. Hangzhou Silergy applied for an additional tax-deduction and obtained approval from the authorities in 2019; the applicable tax rate decreased to 10%. Tax rates used by other group entities operating in other jurisdictions are based on the tax laws in those jurisdictions.

The tax returns of Silergy Technology (Taiwan) Inc. through 2017 have been assessed by the tax authorities.

b. Income tax recognized in other comprehensive income

	For the Year Ended December 31		
	2019	2018	
Deferred tax			
In respect of the current year Remeasurement on defined benefit plan	<u>\$ 39</u>	<u>\$ 24</u>	

c. Deferred tax assets and liabilities

The movements of deferred tax assets and deferred tax liabilities were as follows:

For the year ended December 31, 2019

	Opening Balance	Recognized in Profit or Loss	Recognized in Other Comprehen- sive Income	Exchange Difference	Closing Balance
Deferred tax assets					
Temporary differences					
Write-downs of inventory	\$ 17,028	\$ (482)	\$ -	\$ (658)	\$ 15,888
Property, plant and equipment	1,662	924	-	(68)	2,518
Intangible assets	(1,024)	1,024	-	-	-
Allowance for uncollectible	1.54	(1.40)			14
amounts	156	(142)	-	-	14
Financial assets at FVTPL	2,273	(2,273)	-	-	-
Unrealized gain on disposal of intangible assets	12,105	(1,732)		(410)	9,963
Others	2,432	(1,732) (1,345)	-	(410)	1,044
oulors	2,752	<u>(1,5+5</u>)		<u> (+5</u>)	
	<u>\$ 34,632</u>	<u>\$ (4,026</u>)	<u>\$</u>	<u>\$ (1,179</u>)	<u>\$ 29,427</u>
Deferred tax liabilities					
Temporary differences					
Financial assets at FVTPL	\$-	\$ 18,475	\$ -	\$ (765)	\$ 17,710
Prepaid pension	139	-	(39)	¢ (, 00) -	100
Property, plant and equipment	2	(2)	-	-	
Intangible		1,399		(36)	1,363
-				·,	
	<u>\$ 141</u>	<u>\$ 19,872</u>	<u>\$ (39</u>)	<u>\$ (801</u>)	<u>\$ 19,173</u>

For the year ended December 31, 2018

			Recognized in Other		
	Opening Balance	Recognized in Profit or Loss	Comprehen- sive Income	Exchange Difference	Closing Balance
Deferred tax assets					
Temporary differences					
Write-downs of inventory	\$ 19,893	\$ (2,567)	\$ -	\$ (298)	\$ 17,028
Property, plant and equipment	746	875	-	41	1,662
Intangible assets	139	(1,147)	-	(16)	(1,024)
Allowance for uncollectible					
amounts	5	154	-	(3)	156
Financial assets at FVTPL	3,170	(857)	-	(40)	2,273
Unrealized gain on disposal of					
intangible assets	21,118	(8,809)	-	(204)	12,105
Others	50	2,432		(50)	2,432
	<u>\$ 45,121</u>	<u>\$ (9,919</u>)	<u>\$</u>	<u>\$ (570</u>)	<u>\$ 34,632</u>
Deferred tax liabilities					
Temporary differences					
Prepaid pension	\$ 163	\$ -	\$ (24)	\$ -	\$ 139
Property, plant and equipment	÷ 105	÷ 2	¢ (21) -	ψ (1)	2
roperty, plant and equipment	1	<u>L</u>		<u>(1</u>)	<u> </u>
	<u>\$ 164</u>	<u>\$2</u>	<u>\$ (24</u>)	<u>\$ (1</u>)	<u>\$ 141</u>

d. Unused loss carryforwards for which no deferred tax assets have been recognized in the consolidated balance sheets

	For the Year Ended December 31		
	2019	2018	
Loss carryforwards			
Expiry in 2020	\$ 9,697	\$ 10,098	
Expiry in 2021	40,284	41,951	
Expiry in 2022	54,389	56,640	
Expiry in 2023	-	14,246	
Expiry in 2024	19,241	31,383	
Expiry in 2025	18,311	18,311	
Expiry in 2026	23,750	23,750	
	<u>\$ 165,672</u>	<u>\$ 196,379</u>	

27. EARNINGS PER SHARE

For the Year Ended December 3120192018Basic earnings per share\$ 25.83\$ 20.78Diluted earnings per share\$ 25.07\$ 19.93

The earnings and weighted average number of common shares outstanding used in the computation of earnings per share were as follows:

Net Profit for the Year

	For the Year Ended December 31		
	2019	2018	
Earnings used in the computation of basic earnings per share Effect of potentially dilutive common shares:	\$ 2,325,882	\$ 1,829,851	
Interest on convertible bonds		10,214	
Earnings used in the computation of diluted earnings per share	<u>\$ 2,325,882</u>	<u>\$ 1,840,065</u>	

Common Shares Outstanding

(In Thousands of Shares)

Unit: Dollars Per Share

	For the Year Ended December 31	
	2019	2018
Weighted average number of common shares used in the computation of basic earnings per share	90,029	88,072
Effect of potentially dilutive common shares: Employee share options Restricted shares for employees	1,823 620	1,814 657
1 5		(Continued)

	For the Year Ended December 31		
	2019	2018	
Employees' compensation Convertible bonds		442 	
Weighted average number of common shares used in the computation of diluted earnings per share	92,769	<u>92,339</u> (Concluded)	

If the Company offered to settle compensation paid to employees in cash or shares, the Company assumed the entire amount of the compensation will be settled in shares and the resulting potential shares were included in the weighted average number of shares outstanding used in the computation of diluted earnings per share, as the effect is dilutive. Such dilutive effect of the potential shares is included in the computation of diluted earnings per share until the number of shares to be distributed to employees is resolved in shareholders' meeting in the following year.

28. SHARE-BASED PAYMENT ARRANGEMENTS

a. Employee share option plan of the Company

The outstanding options granted in 2019 and 2018 are valid for 10 years and exercisable at certain percentages after a certain anniversary from the grant date. Except for options currently outstanding but granted before the IPO whose exercise price needs to be separately agreed on, other options were granted at an exercise price equal to the closing price of the Company's common shares listed on the Taiwan Stock Exchange on the grant dates.

The board of directors of Silergy agreed to issue 1,500,000 options on March 15, 2017. Upon completion of registration with the FSC, qualified employees of the Company were granted an additional 373,000 options and 78,000 options in February 2018 and May 2018, respectively. Each option entitles the holder to subscribe for one common share of Silergy.

The board of directors of Silergy agreed to issue 1,350,000 options on March 20, 2018. Upon completion of registration with the FSC, Silergy issued 179,000 options and 705,250 options in September 2018 and November 2018, respectively. Furthermore, Silergy issued 86,250 options and 379,500 options in March 2019 and May 2019, respectively. Each option entitles the holder to subscribe for one common share of Silergy.

The board of directors of Silergy agreed to issue 2,500,000 options on March 19, 2019. Upon completion of registration with the FSC, Silergy issued 166,000 options, 92,500 options and 25,000 options in August 2019, November 2019 and December 2019, respectively. Each option entitles the holder to subscribe for one common share of Silergy.

Information about employee share options was as follows:

	For the Year Ended December 31						
	20	19	20	2018			
Employee Share Options	Units of Options	Weighted- average Exercise Price	Units of Options	Weighted- average Exercise Price			
Balance, beginning of year Options granted Options exercised	6,059,094 749,250 <u>(918,755</u>)	\$ 404 558 238	5,598,024 1,335,250 <u>(874,180</u>)	\$ 341 484 122			
Balance, end of year	5,889,589	450	6,059,094	404			
Options exercisable, end of year	1,904,431	370	1,441,186	223			
Weighted-average fair value of options granted (\$)	<u>\$ 178</u>		<u>\$ 151</u>				

For any subsequent changes in Silergy's capital surplus, the exercise price or the number of shares corresponding to each option unit is adjusted in accordance with the rules for each plan.

For the years ended December 31, 2019 and 2018, the weighted-average share prices at the date of exercise were NT\$707 and NT\$652, respectively.

Information about outstanding options as of December 31, 2019 and 2018 was as follows:

	December 31		
	2019	2018	
Range of exercise price Weighted-average remaining contractual life (years)	\$47-\$932 2.99-9.97	\$48-\$616 3.99-9.89	

Options granted from 2018 to 2019 were priced using the binomial option pricing model and the inputs to the model were as follows:

Issue Date	Fair Value Per Option - Grant Date	Exerc	ise Price	Expected Volatility	Expected Life	Expected Dividend Yield	Risk-free Interest
February 7, 2018	183	\$	596	41.32%	6.0 years- 7.5 years	-	0.750%- 0.855%
May 11, 2018	191		616	40.87%	6.0 years- 7.5 years	-	0.802%- 0.880%
September 28, 2018	170		550	40.62%	6.0 years- 7.5 years	-	0.790%- 0.828%
November 22, 2018	124		394	41.95%	6.0 years- 7.5 years	-	0.824%-0.860%
March 27, 2019	143		444	43.07%	6.0 years- 7.5 years	-	0.676%- 0.715%
May 20, 2019	140-142		444	43.40%	6.0 years- 7.5 years	-	0.602%- 0.620%
August 12, 2019	209-212		641	43.52%	6.0 years- 7.5 years	-	1.516%- 1.563% (Continued)

Issue Date	Fair Value Per Option - Grant Date	Exercise Price	Expected Volatility	Expected Life	Expected Dividend Yield	
November 29, 2019	271	888	43.65%	6.0 years-	-	0.616%-
				7.5 years		0.648%
December 20, 2019	284	932	43.41%-	6.0 years-	-	0.608%-
			43.58%	7.5 years		0.635%
						(Concluded)

Compensation cost recognized was \$218,562 thousand and \$204,969 thousand for the years ended December 31, 2019 and 2018, respectively.

b. Restricted shares for employees

The restrictions on the rights of the outstanding restricted shares in 2018 and 2017 that have not met the vesting conditions are as follows:

- 1) The employees should not sell, pledge, transfer, donate or in any other way dispose of these shares.
- 2) The employees holding these shares are entitled for receive stock dividends but not cash dividends, but are not entitled to subscribe for new common shares issued for cash.
- 3) The employees holding these shares have no voting rights.

In the shareholders' meeting on June 2, 2017, the shareholders approved the issuance of 300,000 shares under a restricted share plan. Upon the completion of the registration of this issuance with the Financial Supervisory Commission (FSC), Silergy issued to employees 237,530 shares, 17,000 shares, 2,800 shares, and 42,670 shares in August 2017, November 2017, February 2018 and May 2018, respectively.

In the shareholders' meeting on June 8, 2018, the shareholders approved the issuance of 300,000 shares under a restricted share plan. Upon the completion of the registration of this issuance with the FSC, Silergy issued to employees 61,550 shares, 112,980 shares, 75,000 shares and 50,470 shares in September 2018, November 2018, March 2019 and May 2019, respectively.

In the shareholders' meeting on June 13, 2019, the shareholders approved the issuance of 350,000 shares under a restricted share plan. Upon the completion of the registration of this issuance with the FSC, Silergy issued to employees 97,230 shares, 35,820 shares and 47,331 shares in August 2019, November 2019 and December 2019, respectively.

If an employee fails to meet the vesting conditions, Silergy will recall and cancel the restricted shares without any reimbursement. The board of directors of Silergy on November 12, 2019 and November 13, 2018 resolved to recall and retire 1,000 shares and 3,000 shares of the restricted shares with no compensation given, respectively.

Information on the restricted shares for employees is as follows:

	For the Year Ended December 31			
Restricted Shares for Employees	2019	2018		
Balance, beginning of year	633,030	874,530		
Shares issued	305,851	220,000		
Shares vested	(632,030)	(458,500)		
Shares forfeited	(1,000)	(3,000)		
Balance, end of year	305,851	633,030		

As of December 31, 2019 and 2018, information on the outstanding restricted employee shares is as follows:

Grant Date	Share	alue Per - Grant ate	Shares Granted (In Thousands of Shares)	Vesting Period
February 7, 2018	\$	596	3	0.5 year
May 11, 2018		616	43	0.5 year
September 28, 2018		550	62	1 year
November 22, 2018		394	113	1 year
March 27, 2019		444	75	1 year
May 20, 2019		444	50	1 year-3 years
August 12, 2019		641	97	1 year
November 29, 2019		888	36	1 year
December 20, 2019		932	47	1 year-3 years

Compensation cost recognized was \$128,799 thousand and \$92,708 thousand for the years ended December 31, 2019 and 2018, respectively.

29. BUSINESS COMBINATIONS

a. Acquisition of assets and operations

	Principal Activity	Date of Acquisition	Proportion of Voting Equity Interests Acquired (%)	Consideration Transferred
Business unit of NewEdge Technologies, Inc.	Development, design and sale of wireless ICs.	July 1, 2019	100.00	<u>\$ 30,980</u>

The business unit of NewEdge Technologies, Inc. ("NewEdge") was acquired in August 2019 to increase product lines.

b. Considerations transferred

Acquisitions of NewEdge were made under cash consideration arrangements in the amount of 30,980 thousand. Acquisition-related costs were excluded from the consideration transferred and recognized as an expense in the year of acquisition.

NorrEdge

c. Assets acquired and liabilities assumed at the date of acquisition

	newEuge
Current assets Inventories	<u>\$ 16,557</u>

d. Goodwill arising on acquisition

	NewEdge
Consideration transferred Less: Fair value of identifiable net assets acquired	\$ 30,980 (16,557)
Goodwill arising on acquisition	\$ 14,423
Net cash outflow on acquisition of subsidiaries, assets and operations	
	NewEdge
Consideration paid in cash	<u>\$ 30,980</u>

f. Impact of acquisition on the results of the Company

The extrapolated results of operations from the acquisition of NewEdge had the acquisition been in effect for the whole year could not be reliably estimated; thus, the Company's pro-forma financial information related to such acquisitions is unable to be disclosed.

30. CAPITAL MANAGEMENT

e.

The Company manages its capital to ensure that entities in the Company will be able to continue as going concerns while maximizing the return to stakeholders through the optimization of the debt and equity balance.

The Company's capital structure management strategy is based on (a) its scale of operations and expected growth and product development - an appropriate market share target is determined, and the capital expenditures required to meet this target are estimated; (b) industry developments - the Company calculates the required working capital under an overall plan for long-term asset development; and (c) the Company's competitiveness - estimates are made of marginal contribution, operating profit rate and cash flows of possible products, taking into consideration the risk factors of industrial cyclical fluctuations and product life cycles to determine the Company's appropriate capital structure.

Management regularly reviews the Company's capital structure and considers the costs and risks of different capital structures, and balances the Company's capital structure by raising debt and issuing convertible bonds. In general, the Company has a prudent risk management strategy.

31. FINANCIAL INSTRUMENTS

a. Fair value of financial instruments that are not measured at fair value

Management believed the carrying amounts of financial assets and financial liabilities recognized in the consolidated financial statements approximate their fair values.

- b. Fair value of financial instruments that are measured at fair value on a recurring basis
 - 1) Fair value hierarchy

December 31, 2019

	Level 1	Level 2	Level 3	Total
Financial assets at FVTPL Equity instruments	<u>\$</u>	<u>\$</u>	<u>\$ 1,608,505</u>	<u>\$_1,608,505</u>
December 31, 2018				
	Level 1	Level 2	Level 3	Total
Financial assets at FVTPL Equity instruments Convertible bonds	\$ - - \$ -	\$ - 	\$ 1,258,732 30,715 \$ 1,289,447	\$ 1,258,732 30,715 \$ 1,289,447

2) Reconciliation of Level 3 fair value measurements of financial instruments

For the year ended December 31, 2019

	Financial Ass	ets at FVTPL	
	Equity	Convertible	
Financial Assets	Instruments	Bonds	Total
Balance at January 1, 2019	\$ 1,258,732	\$ 30,715	\$ 1,289,447
Recognized in profit or loss	208,483	-	208,483
Current year additions	189,094	-	189,094
Current year redemptions	-	(30,715)	(30,715)
Translation adjustments	(47,804)		(47,804)
Balance at December 31, 2019	<u>\$_1,608,505</u>	\$	<u>\$ 1,608,505</u>

For the year ended December 31, 2018

		Finan	cial	Assets at FV	/TPI	L		
Financial Assets	Der	ivatives		Equity struments		nvertible Bonds		Total
Balance at January 1, 2018	\$	1,076	\$	253,063	\$	29,760	\$	283,899
Recognized in profit or loss		690		(27,928)		-		(27,238)
Current year additions		-		1,040,104		-		1,040,104
Current year conversions		(1,392)		-		-		(1,392)
Current year redemptions		(426)		-		-		(426)
Translation adjustments		52		(6,507)		955		(5,500)
Balance at December 31, 2018	\$		<u>\$</u>	1,258,732	<u>\$</u>	30,715	<u>\$</u>	1,289,447

- 3) Valuation techniques and inputs applied for Level 3 fair value measurement
 - a) Equity instrument investments

Equity instrument investments are unlisted company stock with no active market. Fair values are estimated using the asset and market approach.

In the asset approach, fair value is estimated with reference to the Company's net asset value.

In the market approach, fair value is estimated with reference to the Company's recent financing activities, valuation of similar companies, market conditions and other economic indicators, etc.

b) Convertible bond investments

Future cash flows are estimated based on the equity value of the invested company on the balance sheet date and the exercise price stated in the contract, discounted at a rate that reflects the credit risk of various counterparties.

c. Categories of financial instruments

	December 31		
	2019	2018	
Financial assets			
Financial assets at FVTPL Equity instruments Convertible bonds Assets measured at amortized cost (1)	\$ 1,608,505 - 7,577,477	\$ 1,258,732 30,715 5,348,648	
Financial liabilities			
Measured at amortized cost (2)	1,279,628	905,731	

- 1) The balances included financial assets measured at amortized cost, which comprise cash and cash equivalents, financial assets measured at amortized cost, accounts receivable, other receivables (excluding tax receivable), and refundable deposits.
- 2) The balances included financial liabilities measured at amortized cost, which comprise short-term borrowings, accounts payable, accounts payable related parties, other payables, guarantee deposits and other long-term liabilities.
- d. Financial risk management objectives and policies

The Company's major financial instruments included equity and debt investments, accounts receivable, other receivables, refundable deposits, short-term borrowings, accounts payable, other payables, lease liabilities, guarantee deposits and other long-term liabilities. The Company's Corporate Treasury function provides services to the business departments, coordinates access to domestic and international financial markets, monitors and manages the financial risks relating to the operations of the Company through internal risk reports. These risks include market risk (including currency risk and interest rate risk), credit risk and liquidity risk.

1) Market risk

The Company's activities exposed it primarily to the financial risks of changes in foreign currency exchange rates (see (a) below), interest rates (see (b) below) and other prices (see (c) below).

a) Foreign currency risk

The Company had foreign currency-denominated sales and purchases, which exposed the Company to foreign currency risk. The carrying amounts of the Company's foreign currency-denominated monetary assets and monetary liabilities at the end of the reporting period are set out in Note 33.

Sensitivity analysis

The Company was mainly exposed to the U.S. dollar.

The following table details the Company's sensitivity to a 5% increase and decrease in the functional currency against the relevant foreign currencies. The sensitivity analysis included only outstanding foreign currency-denominated monetary items and adjusts their translation at the end of the reporting period for a 5% change in foreign currency rates. A positive number below indicates an increase in pre-tax profit associated with the U.S. dollar strengthening 5% against the relevant currency. For a 5% weakening of the U.S. dollar against the relevant currency, there would be an equal and opposite impact on pre-tax profit and the balances below would be negative.

	U.S. Dolla	ar Impact
	For the Year End	ded December 31
	2019	2018
Profit or loss and equity*	\$ 15,531	\$ 21,791

- * This was mainly attributable to the exposure on outstanding U.S. dollar-denominated deposits, receivables and payables, which were not hedged at the end of the reporting period.
- b) Interest rate risk

The carrying amounts of the Company's financial assets and financial liabilities with exposure to interest rates at the end of the reporting period were as follows:

	December 31		
	2019	2018	
Fair value interest rate risk			
Financial assets	\$ 2,905,345	\$ 2,360,761	
Financial liabilities	196,072	-	
Cash flow interest rate risk			
Financial assets	3,261,217	2,087,866	

Sensitivity analysis

The sensitivity analysis below was determined based on the Company's floating-rate financial assets and financial liabilities at the end of the reporting period.

Had interest rates been 50 basis points higher and all other variables held constant, the Company's pretax profit for the years ended December 31, 2019 and 2018 would have increased by \$16,306 thousand and \$10,439 thousand, respectively, which was mainly attributable to the Company's exposure to interest rate changes on its variable-rate bank deposits.

c) Other price risk

The Company's price risk of equity instrument investments in 2019 and 2018 are primarily from the investments of financial assets at FVTPL.

If the price of the equity instrument increased (decreased) by 5% at the end of the reporting period, the Company's profit before tax will increase (decrease) by \$80,425 thousand and \$62,937 thousand in 2019 and 2018, respectively.

2) Credit risk

Credit risk refers to the risk that a counterparty will default on its contractual obligations resulting in a financial loss to the Company. As at the end of the reporting period, the Company's maximum exposure to credit risk which will cause a financial loss to the Company due to failure of counterparties to discharge an obligation approximates the carrying amount of the respective recognized financial assets as stated in the consolidated balance sheets.

The Company adopted a policy of only dealing with creditworthy counterparties and obtaining sufficient collateral, where appropriate, as a means of mitigating the risk of financial loss from defaults. The Company uses publicly or non-publicly available financial information and its own trading records to rate its major customers. The Company's exposure and the credit ratings of its counterparties are continuously monitored and the aggregate value of transactions concluded is spread amongst approved counterparties.

The accounts receivable balances of individual customers that each accounted for more than 10% of the total balance as of December 31, 2019 and 2018, were as follows:

	December 31, 2019
Customer A	<u>\$ 298,303</u>
	December 31, 2018
Customer A Customer B Customer C	\$ 178,557 67,729 60,939
	<u>\$ 307,225</u>

3) Liquidity risk

The Company manages liquidity risk by monitoring and maintaining a level of cash and cash equivalents deemed adequate to finance the Company's operations and mitigate the effects of fluctuations in cash flows.

As of December 31, 2019, the Company's working capital was sufficient and there was no liquidity risk due to lack of funds needed to meet contractual obligations.

32. TRANSACTIONS WITH RELATED PARTIES

Balances and transactions between Silergy and its subsidiaries which are related parties of Silergy, had been eliminated on consolidation and are not disclosed in this note. Details of transactions between the Company and its related parties are disclosed below.

a. Related party name and category

	Related Party Name	Related Party Ca	tegory
	SMAT	Associate	
b.	Purchases of goods		
	Related Party Category/Name	For the Year E 2019	nded December 31 2018
	Associates SMAT	<u>\$ 2,296</u>	<u>\$ 38</u>

Terms and conditions for purchases of goods from related parties are the same as that of general transactions.

c. Payables to related parties

d.

		Decem	ber 31
Line Item	Related Party Category/Name	2019	2018
Accounts payable - related parties	Associates SMAT	<u>\$ 1,104</u>	<u>\$ 584</u>
Others			

		For the Year End	led December 31
Line Item	Related Party Category/Name	2019	2018
Research and development expense	Associates SMAT	<u>\$ 3,643</u>	<u>\$ 3,617</u>

e. Compensation of key management personnel

	For the Year Ended December 3		
	2019	2018	
Salaries Share-based payments	\$ 45,729 	\$ 40,793 <u>8,346</u>	
	<u>\$ 48,540</u>	<u>\$ 49,139</u>	

33. SIGNIFICANT ASSETS AND LIABILITIES DENOMINATED IN FOREIGN CURRENCIES

The following information was aggregated by the foreign currencies other than functional currencies of the Company and the exchange rates between the foreign currencies and the respective functional currencies were disclosed. The significant assets and liabilities denominated in foreign currencies were as follows:

(In Thousands of Dollars, Except for Exchange Rate which is in Dollars)

December 31, 2019

	Foreign Currency	Exchange Rate	NT\$
Financial assets			
Monetary items USD USD USD	\$ 2,172 7,335 995	29.98 (USD:NTD) 6.9762 (USD:RMB) 1.145.58 (USD:KRW)	\$ 65,114 219,891 29,817 <u>\$ 314,822</u>
Financial liabilities			
Monetary items USD USD NTD	91 50 6,206	29.98 (USD:NTD) 6.9762 (USD:RMB) 0.0334 (NTD:USD)	\$ 2,721 1,487 <u>6,206</u> <u>\$ 10,414</u>
December 31, 2018			
<u>December 51, 2010</u>			
<u>December 51, 2010</u>	Foreign Currency	Exchange Rate	NT\$
Financial assets		Exchange Rate	NT\$
		Exchange Rate 30.715 (USD:NTD) 6.8632 (USD:RMB) 1,106.85 (USD:KRW)	NT\$ \$ 73,622 343,801 23,992 <u>\$ 441,415</u>
<u>Financial assets</u> Monetary items USD USD	Currency \$ 2,397 11,193	30.715 (USD:NTD) 6.8632 (USD:RMB)	\$ 73,622 343,801 23,992

For the years ended December 31, 2019 and 2018, realized and unrealized net foreign exchange gains (losses) were NT\$18,200 thousand and NT\$27,786 thousand, respectively. It is impractical to disclose net foreign exchange gains (losses) by each significant foreign currency due to the variety of the foreign currency transactions and functional currencies of the group entities.

34. SEPARATELY DISCLOSED ITEMS

- a. Information about significant transactions and investees:
 - 1) Financing provided to others (None)
 - 2) Endorsements/guarantees provided (Table 1)
 - 3) Marketable securities held (excluding investments in subsidiaries and associates) (Table 2)
 - 4) Marketable securities acquired or disposed of at costs or prices of at least NT\$300 million or 20% of the paid-in capital (None)
 - 5) Acquisition of individual real estate at costs of at least NT\$300 million or 20% of the paid-in capital (None)
 - 6) Disposal of individual real estate at prices of at least NT\$300 million or 20% of the paid-in capital (None)
 - 7) Total purchases from or sales to related parties amounting to at least NT\$100 million or 20% of the paid-in capital (Table 3)
 - 8) Receivables from related parties amounting to at least NT\$100 million or 20% of the paid-in capital (None)
 - 9) Trading in derivative instruments (None)
 - 10) Intercompany relationships and significant intercompany transactions (Table 4)
 - 11) Information on investees (Table 5)
- b. Information on investments in mainland China
 - 1) Information on any investee company in mainland China, showing the name, principal business activities, paid-in capital, method of investment, inward and outward remittance of funds, ownership percentage, net income of investees, investment income or loss, carrying amount of the investment at the end of the period, repatriations of investment income, and limit on the amount of investment in the mainland China area: (Table 6)
 - 2) Any of the following significant transactions with investee companies in mainland China, either directly or indirectly through a third party, and their prices, payment terms, and unrealized gains or losses:
 - a) The amount and percentage of purchases and the balance and percentage of the related payables at the end of the period. (Note 32 and Table 4)
 - b) The amount and percentage of sales and the balance and percentage of the related receivables at the end of the period. (Table 4)
 - c) The amount of property transactions and the amount of the resultant gains or losses. (None)

- d) The balance of negotiable instrument endorsements or guarantees or pledges of collateral at the end of the period and the purposes. (None)
- e) The highest balance, the end of period balance, the interest rate range, and total current period interest with respect to financing of funds. (None)
- f) Other transactions that have a material effect on the profit or loss for the period or on the financial position, such as the rendering or receiving of services. (None)

35. SEGMENT INFORMATION

a. Segment information

Information reported to the chief operating decision maker is for the purposes of resource allocation and assessment of segment performance. Under IFRS 8 "Operating Segments," if the operating revenue of an operating segment accounts for up to 90% of the Company's total revenue, the Company is considered as having only one reportable segment.

b. Revenue from major products and services

The Company mainly develops, designs, and sells electronic products, which is the major source of revenue.

c. Geographical information

The Company's revenue from external customers by location of operations and information about its non-current assets by location of assets are detailed below.

	Revenue fro Custo	om External omers		
	For the Y	ear Ended	Non-curr	ent Assets
	Decem	ber 31	Decem	iber 31
	2019	2018	2019	2018
China (including Hong Kong) Others	\$ 5,101,613 5,676,168	\$ 4,370,164 5,043,995	\$ 4,688,181 195,393	\$ 4,556,306 298,498
	<u>\$ 10,777,781</u>	<u>\$ 9,414,159</u>	<u>\$ 4,883,574</u>	<u>\$ 4,854,804</u>

Non-current assets included property, plant and equipment, right-of-use assets, investment properties, goodwill, other intangible assets, refundable deposits and long-term prepayments.

d. Information about major customers

Single customers who contributed 10% or more to the Company's revenue were as follows:

	For the Year Ended December 31, 2019	
	Amount (%)	
Customer X Customer Y	\$ 1,596,376 14.8 1,090,125 10.1	
	<u>\$_2,686,501</u> <u>24.9</u>	2
	For the Year Ended December 31, 2018	
	Percenta of Rever Amount (%)	0
Customer X Customer Y	\$ 1,264,774 13.4 <u>954,897</u> 10.1	
	<u>\$_2,219,671</u> <u>23.5</u>	7

SILERGY CORP. (Incorporated in the Cayman Islands) AND SUBSIDIARIES

ENDORSEMENTS/GUARANTEES PROVIDED FOR THE YEAR ENDED DECEMBER 31, 2019 (In Thousands of New Taiwan Dollars, Unless Stated Otherwise)

		Endorsee/Guarantee		I timite an	Manimum				Ratio of					
No. Note 1)	Endorser/Guarantor	Name	Relationship (Note 2)	Endorsement Endorsement (Note 2) DBchalf of (Note 3) (Note 3)	Maximum Amount Endorsed/ Guaranteed During the Period	Outstanding Endorsement/ Guarantee at the End of the Period	Actual Amount Borrowed	Amount Endorsed/ Guaranteed by Collateral	Accumulated Endorsement/ Guarantee to Net Equity in Latest Financial Statements (%)	Aggregate Endorsement/ Guarantee Limit (Note 3)	Endorsement/ Suarantee Given by Parent on Behalf of Subsidiaries	Endorsement/ Endorsement/ Endorsement/ Guarantee Given Guarantee Given by Parent on by Subsidiaries on Behalf of Behalf of on Behalf of Companies in Subsidiaries Parent Mainland China	Endorsement/ Guarantee Given on Behalf of Companies in Mainland China	Note
Sil	Silergy Corp.	Silergy Technology (Taiwan) Inc.	2	\$ 2,969,618 \$	\$ 299,800	\$ 299,800	\$ 100,000	s	2.02	\$ 7,424,045	Y	z	Z	

Note 1: No. 0 represents the parent company; other numbers represent subsidiaries.

Note 2: The nature of the relationship between the endorser/guarantor and the endorsee/guarantee are represented by the following numerals:

No. 1 - comparies with business transactions.
No. 2 - a subsidiary directly holding over 50% of the common shares.
No. 2 - a subsidiary directly holding over 50% of the common shares of the investee company.
No. 4 - a parent company holding 50% of the commons shares directly or through a subsidiary indirectly.
No. 5 - comparies (based on the contractual project requirements of the sum industry) with contractual mutual guarantees.
No. 6 - companies guaranteed by their respective common shareholdings in accordance with mutual investment relations.
No. 7 - companies engaged in performance guarantees of contracts related to the pre-sale of real estate in accordance with the Consumer Protection Law.

Note 3: The total amount of guarantee shall not exceed 50% of Silergy Corp.'s net value. The total amount of the guarantee provided by Silergy Corp. to any individual entity shall not exceed 20% of Silergy Corp.'s net value.

TABLE 2

Note

(Incorporated in the Cayman Islands) AND SUBSIDIARIES SILERGY CORP.

MARKETABLE SECURITIES HELD DECEMBER 31, 2019 (In Thousands of New Taiwan Dollars, Unless Stated Otherwise)

					December 31, 2019	31, 2019		
Holding Company Name	Holding Company Name Type and Issuer of Marketable Securities	Kelationsnip with the Holding Company	Financial Statement Account	Number of Shares Carrying Amount	Carrying Amount	Percentage of Ownership (%)	Fair Value	
Silergy Corp.	<u>Shares</u> Vango Technologies, Inc.		Financial assets at FVTPL - non-current	2,666,667 \$	\$ 55,962	6.342	\$ 55,962	
	Silicon Mion Technology I D	1	Einancial assats at EV/TDL - non-cumant		(US\$ 1,866,667) 877 185	(Note 1)	(US\$ 1,866,667) 877 185	
				I	(US\$ 29,259,000)	10.17	(US\$ 29,259,000)	
Hangzhou Silergy	Jiangsu		Financial assets at FVTPL - non-current	1	24,121	3.442	24,121	
5)				(RMB 5,612,795)		(RMB 5,612,795)	
	Hualan	1	Financial assets at FVTPL - non-current	1,166,700	45,726	1.123	45,726	
					(RMB 10,640,304)		(RMB 10,640,304)	
	Calterah	I	Financial assets at FVTPL - non-current	•	197,381	11.986	197,381	
					(RMB 45,929,535)		(RMB 45,929,535)	
	Anchuang	1	Financial assets at FVTPL - non-current	•	25,785	6.78	25,785	
	1				(RMB 6,000,000)		(RMB 6,000,000)	
	Powerland	1	Financial assets at FVTPL - non-current	'	100,860	6.912	100,860	
					(RMB 23,469,790)		(RMB 23,469,790)	
	Ningbo Anchuang	1	Financial assets at FVTPL - non-current	•	75,206	1.186	75,206	
					(RMB 17,500,000)		(RMB 17,500,000)	
	Geometrical		Financial assets at FVTPL - non-current		34,380	3.365	34,380	
					(RMB 8,000,000)		(RMB 8,000,000)	
	Kangtong		Financial assets at FVTPL - non-current		128,924	59.994	128,924	
					(RMB 30,000,000)		(RMB 30,000,000)	

Note 1: Percentage of ownership refers to preference shares.

42,975 (RMB 10,000,000)

4.975

42,975 (RMB 10,000,000)

ī

Financial assets at FVTPL - non-current

ï

Puhe

Nanjing Silergy

Note 2: Refer to Tables 5 and 6 for information about subsidiaries and associates.

TABLE 3

SILERGY CORP. (Incorporated in the Cayman Islands) AND SUBSIDIARIES

TOTAL PURCHASES FROM OR SALES TO RELATED PARTIES AMOUNTING TO AT LEAST NT\$100 MILLION OR 20% OF THE PAID-IN CAPITAL FOR THE YEAR ENDED DECEMBER 31, 2019 (In Thousands of New Taiwan Dollars, Unless Stated Otherwise)

Ē	Dalated Dante.	Dolotionshin		Tran	Fransaction Details	etails	Abno	Abnormal Transaction	Notes/Accounts Receivable (Payable	unts yable)	N oto
Buyer	Kelated Farty	Kelauonsmp	Purchase/ Sale	Amount	% of Total	Payment Terms	Unit Price	Payment Terms	Ending Balance	% of Total	alov
Hangzhou Silergy	Silergy Corp.	Parent company	Sale	\$ 183,911	1.71 C	1.71 Open account 30 days	۰ \$		\$ 5,143	0.55	Note 2

Note 1: Transaction terms and prices between the Company and its subsidiaries are similar to regular transactions.

Note 2: Intercompany balances and transactions were eliminated upon consolidation.

TABLE 4

SILERGY CORP. (Incorporated in the Cayman Islands) AND SUBSIDIARIES

INTERCOMPANY RELATIONSHIPS AND SIGNIFICANT INTERCOMPANY TRANSACTIONS FOR THE YEAR ENDED DECEMBER 31, 2019 (In Thousands of New Taiwan Dollars)

Dollars)	
Taiwan	
of New	
Thousands	
In	

				Transaction Details		
No. (Note 1) Company Name	Counterparty	Flow of Transactions (Note 2)	Financial Statement Account	Amount (Note 4)	Terms (Note 5)	Percentage to Consolidated Total Gross Sales or Total Assets (Note 3)
0 Silergy Corp.	Hangzhou Silergy		Accounts receivable - related parties	\$ 319	ı	
	Hangzhou Sılergy Hangzhou Silergy		Accounts payable - related parties Other pavables - related parties	5,143 27,450	1 1	0.03 0.16
	Hangzhou Silergy		Sales	520		
	Nanjin Silergy		Accounts receivable - related parties	26,425	·	0.16
	Nanjin Silergy		Sales	59,228	ı	0.55
	Xian Silergy Silerov Technology		Accounts payable - related parties Other navables - related parties	55 0 200		-0.06
	Silergy Technology		Sales	66,315		0.62
	Silergy Technology	1	Operating expenses	326,697		3.03
	Silergy Semiconductor (Samoa) Limited	1	Other payables - related parties	20,013		0.12
	Silergy Technology (Taiwan) Inc.	1	Accounts payable - related parties	15,743	·	0.09
	Silergy Technology (Taiwan) Inc.	1	Other payables - related parties	11,611	ı	0.07
	Silergy Technology (Taiwan) Inc.	1	Operating expenses	166,104		1.54
	Silergy Korea Limited	-	Other payables - related parties	20,976		0.13
	Silergy Korea Limited	-	Operating expenses	72,304		0.67
	Silergy Technology Private Limited	-	Other payables - related parties	8,989		0.05
	Silergy Technology Private Limited	1	Operating expenses	20,545	·	0.19
	HK Silergy	-	Other receivable - related parties	52	I	•
1 Hangzhou Silergy	Silergy Corp.		Sales	183,911		1.71
	Nanjin Silergy		Accounts receivable - related parties	60,181		0.36
	Nanjin Silergy		Accounts payable - related parties	38,961		0.23
	Nanjin Silergy		Other receivable - related parties	17,813		0.11
	Nanjin Silergy	3	Other payables - related parties	2,530		0.02
	Nanjin Silergy		Sales	55,634	ı	0.52
	Xian Silergy		Sales	176		1
	Silergy Technology		Sales	2,889	·	0.03
						(Continued)

No. (Note 1)Company NameConterparty (Note 2)Flow of (Note 2)Flow of (Note 3)Mount (Note 4)2Nanjin SilergySilergy Technology (Taivan) Inc.3Accounts receivable - related parties57193Nanjin SilergySilergy Corp.3Accounts poyable - related parties6.8857,7163Nain SilergySilergy Corp.3Accounts poyable - related parties6.8857,7163Xian SilergySilergy Technology (Taivan) Inc.3Sales57,71627,7163Xian SilergySilergy Technology (Taivan) Inc.3Sales57,71627,7163Xian SilergySilergy Technology (Taivan) Inc.3Sales57,71627,7164Silergy Technology (Taivan) Inc.3Sales52,721627,7164Silergy Technology (Taivan) Inc.3Sales22,2227,7164Silergy Technology (Taivan) Inc.3Sales22,2222,225Silergy Technology (Taivan) Inc.3Sales22,2222,226Silergy Technology (Taivan) Inc.3Sales22,2222,226Silergy Technology (Taivan) Inc.3Sales22,2222,226Silergy Technology3Sales22,2222,227Silergy Technology3Sales22,2222,226Silergy Technology3Sales22,2222,226Silergy Technology						Transaction Details		
Nanjin SilergySilergy Technology (Taiwan) Inc.3Accounts receivable - related parties\$Silergy Technology (Taiwan) Inc.3Accounts payables - related parties\$Silergy Technology (Taiwan) Inc.3Other payables - related parties\$Silergy Technology (Taiwan) Inc.3SalesSales\$Silergy Technology (Taiwan) Inc.3SalesSales\$Silergy Technology (Taiwan) Inc.3SalesSales\$Silergy Technology (Taiwan) Inc.3SalesSales\$Silergy Technology (Taiwan) Inc.3Sales\$\$Silergy Technology (Taiwan) Inc.3Sales\$\$Silergy Technology (Taiwan) Inc.3Sales\$\$Silergy Technology (Taiwan) Inc.3Sales\$\$Silergy Technology3Sales\$\$\$Silergy Technology5Sales\$\$\$Silergy Technology5Sales\$\$\$Silergy Technology5Sales\$\$\$Silergy Technology5Sales\$\$\$Silergy Technology5Sales\$\$\$Silergy Technology5Sales\$\$\$Silergy Technology5Sales\$\$\$Silergy Technology5Sales\$\$\$Silergy Technology5Sales\$\$\$ <t< th=""><th>No. (Note 1)</th><th></th><th>Counterparty</th><th>Flow of Transactions (Note 2)</th><th>Financial Statement Account</th><th>Amount (Note 4)</th><th>Terms (Note 5)</th><th>Percentage to Consolidated Total Gross Sales or Total Assets (Note 3)</th></t<>	No. (Note 1)		Counterparty	Flow of Transactions (Note 2)	Financial Statement Account	Amount (Note 4)	Terms (Note 5)	Percentage to Consolidated Total Gross Sales or Total Assets (Note 3)
Silergy Technology (Taiwan) Inc. 3 Other payables - related parties Silergy Corp. Sales Sales Silergy Technology (Taiwan) Inc. 3 Sales Silergy Technology 3 Sales Silergy Technology 3 Sales Silergy Technology 3 Sales Silergy Technology 3 Other receivable - related parties Silergy Technology 3 Other receivable - related parties Silergy Technology (Taiwan) Inc. Silergy Corp. 2 Silergy Technology 3 Other receivable - related parties Silergy Corp. 3 Sales	7	Nanjin Silergy	Silergy Technology (Taiwan) Inc. Silergy Technology (Taiwan) Inc.	<i>ლ</i> თ	Accounts receivable - related parties Accounts payable - related parties	\$ 719 2	1 1	
Hanghou Silergy Hanghou Silergy Sales			Silergy Technology (Taiwan) Inc. Silergy Corp.	ω 0	Other payables - related parties Sales	4,518 688		0.03 0.01
Xian SilergySilergy Corp.Kian SilergySilergy Corp.Hangzhou Silergy3Silergy Technology3Silergy Technology3Silergy Technology2Silergy Technology3Silergy Technology3Silergy Technology3Silergy Technology3Silergy Technology3Silergy Technology3Silergy Technology3Silergy Corp.2Silergy Corp.3Silergy Corp.3Sales3Silergy Corp.3Silergy Corp.3Sales3Sales3Sales5			Hangzhou Silergy Silergy Technology (Taiwan) Inc. Silergy Technology (Taiwan) Inc.		Sales Sales Operating expenses	57,716 741 22,082		0.54 0.01 0.20
Silergy Technology Silergy Corp. 2 Sales Sales Silergy Technology (Taiwan) Inc. Silergy Semiconductor (Samoa) Limited 3 Other receivable - related parties Silergy Corp. Sales Sales Sales 5	б	Xian Silergy	Silergy Corp. Hangzhou Silergy Silergy Technology	0 m m	Sales Sales Sales	357 422 22		
Silergy Technology (Taiwan) Inc. Silergy Semiconductor (Samoa) Limited 3 Other receivable - related parties 5 Silergy Corp. 2 Sales 3 Sales 5 Nanjin Silergy 3 Sales 3 Sales 5	4	Silergy Technology	Silergy Corp.		Sales	069	1	0.01
	5		Silergy Semiconductor (Samoa) Limited Silergy Corp. Nanjin Silergy	m 7 m	Other receivable - related parties Sales Sales	1,565 54,533 2		0.01 15.0 -

Note 1: No. 0 represents the parent company; other numbers represent subsidiaries.

Note 2: The directional flow of the transactions are represented by the following numerals:

No. 1 - from parent company to subsidiary.No. 2 - from subsidiary to parent company.No. 3 - between subsidiaries.

Note 3: The accounts in the consolidated balance sheets and those in the consolidated statements of comprehensive income were based on the Company's consolidated total assets and total gross sales, respectively.

Note 4: Intercompany balances and transactions were eliminated upon consolidation.

Note 5: The selling prices and payment terms for intercompany sales and purchases were not significantly different from those for unrelated parties. For other intercompany transactions, prices and terms were based on mutual agreements.

(Concluded)

INFORMATION ON INVESTEES FOR THE YEAR ENDED DECEMBER 31, 2019 (In Thousands of New Taiwan Dollars, Unless Stated Otherwise)

				Investment Amount	t Amount	As 0	As of December 31, 2019		Net Income (Loss)	Share of Profit	
Investor Company	Investee Company	Location	Main Businesses and Products	December 31, 2019	December 31, 2019 December 31, 2018 Number of Shares		Percentage of Ownership (%)	Percentage of Ownership (%) Carrying Amount (Notes 1 and 2) of the Investee (Notes 1, 3 and 4) (Loss)	of the Investee (Notes 3 and 4)	(Loss) (Notes 1, 3 and 4	Note
Silergy Corp.	Silergy Technology	Suite 100, 1307 S. Mary Ave. Sumyvale City, Development, design Santa Clara County California State 11 S A manaooment IC	Development, design and sales of power management IC	US\$ 7,378,454 US\$	US\$ 7,378,454	1	100.00	\$ 333,757	\$ 9,833 (IIS\$ 318.091)	\$ 1IS\$ 31	9,833 Subsidiary 8 091)
	Silergy Semiconductor (Samoa) Limited	Silergy Semiconductor (Samoa) Limited Portcullis TrustNet chambers, P.O. Box 1225, Holding Company Aria Samoa	Holding Company	US\$ 24,300,000	US\$ 24,300,000		100.00	434,518		Ŷ	18,023 Subsidiary
	HK Silergy	15/F., BOC Group Life Assurance Tower, 136 Holding Company Des Voeux Road Central, Hong Kong	Holding Company	US\$ 11,375,000 US\$ 11,375,000	US\$ 11,375,000	ı	100.00	258,962	(US\$ -1,141,440) (US\$, ,	(35,284) (35,284) (41,440)
Silergy Semiconductor	Silergy Technology (Taiwan) Inc.	7E8, No. 38, Taiyuan St., Zhubei City, Unitrodu County 202 Trivion	Development, design and sales of electronic	314,831 Moto 6)	314,831	31,700,000	100.00	161,628	23,267	21,504	Subsidiary
	Siletgy Technologies Private Limited	1. A stational county of the provingence and states of electronic End Circle, Bassangudi, Bangalore, Components	Development, design and sales of electronic components	US\$ 38,200	US\$ 38,200	'	100.00	10,147	US\$ 3,703 (US\$ (US\$	Ξ	3,703 Subsidiary 9,779)
	Silergy Korea Limited	cjungang-ro, eonggi-do, Korea	lesign and sales of electronic	US\$ 600,000 (KRW 655,800,000)	US\$ 600,000 (KRW655,800,000)		100.00	40,626	(US\$ 12,838 (US\$ 415,294)		12,838 Subsidiary 415,294)

Note 1: The carrying amount of the investments and the share of profit or loss were eliminated upon consolidation.

Note 2: Translation was based on the exchange rate at December 31, 2019.

Note 3: Translation was based on the average exchange rate for the year ended December 31, 2019.

Note 4: Information was based on the investee's current year's audited financial statements.

Note 5: Refer to Table 6 for information on investments in mainland China.

Sleegs Samoa acquired 9.472 thousand shares of Silergy Technology (Taiwan) Inc. at NT\$99,579 thousand in January 2015, resulting in Silergy Technology (Taiwan) hc. becoming a wholly owned subsidiary of Silergy Samoa. The fair value of the equity interest held previously was NT\$63,252 thousand. Silergy Samoa injected a total of NT\$152,000 thousand in Silergy Technology (Taiwan) Inc. interested to NT\$314,331 thousand. The fair value of the equity interest held previously was NT\$63,252 thousand. Silergy Samoa injected a total of NT\$152,000 thousand in Silergy Technology (Taiwan) Inc. interested to NT\$314,331 thousand. Note 6:

SILERGY CORP. (Incorporated in the Cayman Islands) AND SUBSIDIARIES

INFORMATION ON INVESTMENTS IN MAINLAND CHINA FOR THE YEAR ENDED DECEMBER 31, 2019 (In Thousands of New Taiwan Dollars, Unless Stated Otherwise)

				Accumulated		Remittance of Funds	Accumulated				Commission	Accumulated
Investee Company	y Main Businesses and Products	Paid-in Capital (Note 1)	Method of Investment	Outward Remittance for Investment from Taiwan as of January 1, 2019	Outward	Inward	Outward Remittance for Investment from Taiwan as of December 31, 2019	Outward Remittance Net Income (Loss) of for Investment from the Investee Taiwan as of (Note 2) December 31, 2019		Percentage of Investment Income Ownership (%) (Notes 2, 3 and 4)	Carryung Amount as of December 31, 2019 (Note 4)	Repatriation of Investment Income as of December 31, 2019
Hangzhou Silergy	Development, design and sale of electronic components and related technical services	US\$ 58,520,270 (RMB 381,687,917)	Through Silergy	se Se	•	S	\$	\$ 1,132,244 (RMB 252,612,279)	100.00	\$ 1,132,244 (RMB 252,612,279)	\$ 5,788,315	•
Nanjing Silergy	Development, design and sale of electronic components	RMB 46,500,000	RMB 46,500,000 Through Hangzhou Silergy		ı	·		61,898 (RMB 13,809,982)	66.67	61,898 (RMB 13,809,982)	713,391 (Note 8)	ı
Xian Silergy	Development, design, and sale of electronic components	RMB 91,000,000	91,000,000 Through Hangzhou Silergy	1	ı			(13,517) (RMB -3,015,815)	100.00	(13,517) (RMB -3,015,815)	273,739	ı
Shanghai Pengxi	Development and design of electronic components	RMB 53,000,000	Through Hangzhou Silergy		ı	·		(RMB -18,023,738)	100.00	(80,785) (RMB -18,023,738)	37,300 (Note 7)	ı
Chengdu Silergy	Development and design of electronic components	RMB 34,000,000	Through Hangzhou Silergy	ı		·		(34,784) (RMB -7,760,489)	100.00	(34,784) (RMB -7,760,489)	72,263	
SMAT	Development and manufacturing of vehicles and IOT Development and manufacturing of vehicles and IOT	RMB 495,000,000 Through Hangzhou S RMB 495,000,000 Through HK Silergy	RMB 495,000,000 Through Hangzhou Silergy RMB 495,000,000 Through HK Silergy		1 1		1 1	(RMB -52,469,144) (RMB -52,469,144) (US\$ -7,607,862)	20.20	(RMB -10,599,820) (IS\$ -10,599,820) (US\$ -1,135,431)	250,625 (Note 6) 258,754	
	-											

\$ (Note 5)
\$ (Note 5)
\$ (Note 5)

Note 1: Translation was based on the exchange rate at December 31, 2019.

Note 2: Translation was based on the average exchange rate for the year ended December 31, 2019.

Note 3: Information was based on the investee's audited financial statements for the current year.

Note 4: Except for SMAT, the carrying amount of the investments and the share of profit or loss were eliminated upon consolidation.

Foreign security issues are not subject to the investment limitation set out in the "Guidelines on Investment and Technical Cooperation in Mainland China" issued by the Ministry of Economic Affairs on August 29, 2008, whereby the limit is 60% of an investment entity's most recent net value. Note 5:

Note 6: Refers to the net amount after deducting the unrealized gain on disposal of intangible assets.

In consideration of the overall operation plan, the Company adjusted its organizational structure in June 2019, and transferred all of the shares of Shanghai Pengxi owned by Hangzhou Silegy, to Nanjing Silegy. See Note 11 for the deails. Note 7: In consideration of the overall operation plan, the Company's board of directors resolved to bring in strategic investors and implemented a capital increase in cash by issuing common shares in December 2019, which was fully subscribed by the strategic investors. After the capital increase, Hangzhou Silergy's proportion of ownership decreased from 100% to 66.67%. Refer to Note 11 for the details. Note 8:

TABLE 6

Silergy Corp. Chairman: WEI CHEN