Stock Code: 6415



# 2022 Annual Report

Printed on March 31, 2023

Taiwan Stock Exchange Market Observation Post System: http://mops.twse.com.tw The annual report is available at http://www.silergy.com

#### **Disclaimer:**

This English version is a translation of an original annual report in Mandarin Chinese language. The English version is provided for information purposes only. In the event of any discrepancy between this translation and the original annual report, the original annual report shall prevail.

Spokesperson, Deputy spokesperson and Litigation and non-litigated agent: Name: Tsui-man Liang, Title: IR Manager; Name: Jacqueline Zhou, Title: HR Manager Name: Shao-wei Chen, Title: CFO Tel: 886 2 2221 5266 Email: IR@silergycorp.com **Company Information:** Head office: Silergy Corp. Tel: 86 571 8775 9971 Address: Oleander Way, 802 West Bay Road, P.O. Box 32052, Grand Cayman KY1-1208, Cayman Islands Subsidiary: Silergy Semiconductor Technology (Hangzhou) Tel: 86 571 8775 9971 Address: No.6, Lianhui Rd., Binjiang District, Hangzhou, Zhejiang Province, China. Tel: 1 408 746 5696 Silergy Technology Address: 1307 S. Mary Ave Sunnyvale, Ca 94087 Nanjing Silergy Micro Technology Co., Ltd. Tel: 86 25 6677 7620 Address: Room 301, Zone B, Building F, Xuzhuang Software Park, Xuanwu District, Nanjing, Jiangsu, China, 210042 Shanghai Silergy Semiconductor Technology Tel: 86-21-61510950 Address: Room 408, 4F, Hongmao Center, No. 2138, Wanyuan Road, Minxing District, Shanghai Silergy Korea Limited Tel: 82-70-8667-8128 Address: #1203~3, 120, Heungdeok Jungang-Ro, Giheung-Gu, Yongin-Si, Gyeonggi-Do, Korea (UTOWER) Silergy Technology (Taiwan) Inc. Tel: 886 3 5600123 Address: 7F-8, No. 38, Taiyuan Street, Zhubei City, Hsinchu, Republic of China Nanjing Silergy Micro (HK) Co., Limited Tel: 86-25-83680290 Address: Unit 701, 7/F Citicorp CTR 18 Whitfield Rd, Causeway Bay, Hong Kong Tel: 86 29 8113 1899-8050 Xian Silergy Semiconductor Technology Address: 9F, Building A, China Investment International Plaza, No.10 Jinye First Road, District Gaoxin, Xi'an, China, 710075 Silergy Technologies Private Limited Tel: 44 121 449 1010 Address: Unit# 501, 5th Floor, Prestige Towers, Residency Road, Bangalore 560025, Karnataka,, India Shanghai Silergy Microelectronics Technology Co., Ltd. Tel: 86-21-61649398 Address: Room A208, Shuzi Industries Park, No. 1018, Dongsanliqiao Road, Pudongxin District, Shanghai Tel: 86-28-62695596 Chengdu Silergy Semiconductor Technology Address: RM901, Building4, Zone G, No. 1800, YiZhou Road, GaoXin District, ChengDu, China, 610000

#### **Directors:**

Title	Name	Nation	Major experience /academic background
Chairman	Mr. Wei Chen	USA	
Director	Mr. Budong You	USA	
Director	Mr. Jiun-huei Shih	ROC	Please refer to pages 13-14 for the information on the directors.
Director	Mrs. Sophia Tong	ROC	information on the directors
Independent Director	Mr. Yong-Song Tsai	ROC	information on the directors.
Independent Director	Mr. Henry King	ROC	
Independent Director	Mr. Jet Tsai	ROC	

#### **Stock Transfer Agent:**

Name: Yuanta Securities Common Stock Transfer Agent

Address: B1, No.210, Sec. 3, Chongqing S. Rd., Zhongzheng Dist., Taipei City 10083, Taiwan (R.O.C.) Website: http://www.yuanta.com.tw/ Tel: 886 2 2586 5859

#### **Auditors:**

Ming-Yen Chien and Chun-Hung Chen of Deloitte & Touche Address: 20F, No. 100, Songren Rd., Xinyi Dist., Taipei, 11073, Taiwan (R.O.C.) Website: <u>http://www.deloitte.com.tw/</u> Tel: 886 2 2725 9988

#### Name of overseas securities dealers and methods to inquire into overseas securities: NA

Company Website: <a href="http://www.silergy.com">http://www.silergy.com</a>

# **Table of Contents**

Chapter I	Letter	to Shareholders	. 1
Chapter II	Compa	any Introduction	.3
	I.	Date of Founding and Summary	.3
	II.	Corporate Structure	. 3
	III.	Company History	.4
	IV.	Risks	. 5
Chapter III	Corpo	rate Governance Report	1
	I.	Organization	11
	II.	Information on the directors and main managerial officers	3
	III.	Remuneration paid out to directors, general manager, and vice president in the most recent fiscal year	8
	IV.	State of implementation of Corporate Governance	21
	V.	Audit fee information	17
	VI.	Replacement of certified public accountant	18
	VII.	Company's chairman, general manager, or any managerial officer in charge of finance or accounting matters who has, during the past year, held a position at the accounting firm of its certified public accountant or at an affiliated enterprise of such accounting firm	19
	VIII.	Equity transfer or changes to equity pledge of a director, supervisor, managerial officer, or shareholder holding more than 10% of company shares during the most recent fiscal year and up to the date of publication of the annual report	19
	IX.	Relationship information, if among the 10 largest shareholders any one is a related party of another	50
	X.	The total number of shares held in any single enterprise by the Company, its directors and key managerial officers, and any companies controlled either directly or indirectly by the Company	50
Chapter IV	Capita	l raising activities	51
	I.	Capital and shares	51
	II.	Corporate bonds	56
	III.	Preferred shares	50
	IV.	Overseas depository receipts	50
	V.	Employee share subscription warrants	50
	VI.	New restricted employee shares	51

	VII.	Status of mergers and acquisitions or issuance of new shares for the purpose of acquiring the shares of another company	64
	VIII.	Implementation of capital allocation plans	66
Chapter V	Busine	ess operations	67
	I.	Business description	67
	II.	Market, and production and marketing overview	77
	III.	Employee information	85
	IV.	Disbursements for environmental protection	86
	V.	Labor relations	86
	VI.	Information security management	87
	VII.	Important contracts	91
Chapter VI	Financ	cial status	92
	I.	Condensed balance sheets and statements of comprehensive income for the past 5 fiscal years	92
	II.	Financial analyses for the past 5 fiscal years	94
	III.	Audit committee's report	96
	IV.	Consolidated financial statement and auditor's report of the most recent years	97
	V.	The Company's individual financial statement of the most recent fiscal year, certified by a CPA	97
	VI.	Effect of financial difficulties experienced by the Company or its affiliates in the most recent fiscal year or up to the date of publication of the annual report, on the Company's financial situation	
Chapter VII		w, analysis and risk assessment of financial position and financial mance	98
	I.	Financial position	98
	II.	Financial performance	99
	III.	Cash flow	. 100
	IV.	Material expenditure over the past year and its impact on the company's finances and operations	. 101
	V.	Policy on investment in other companies, main reasons for profit/losses resulting therefrom, improvement plan, and investment plans for the upcoming fiscal year	. 102
	VI.	Analysis and assessment of risks during the most recent fiscal year and as they stood on the date of publication of the annual report	. 102
	VII.	Other important matters	. 102

Chapter VII	[Specia	l items to be included
	I.	Information of affiliates
	II.	Private placement of securities carried out by the Company during the most recent fiscal year up to the date of publication of the annual report
	III.	Holding or disposal of shares in the Company by the Company's subsidiaries during the most recent fiscal year up to the date of publication of the annual report
	IV.	Other supplementary information
Chapter IX	Exchar securit	ons listed in Article 36, paragraph 3, subparagraph 2 of the Securities and nge Act, which might materially affect shareholders' equity or the price of ies, occurred during the most recent fiscal year up to the date of publication annual report
Appendix. C	Consolid	ated financial Report and CPA audit report of the most recent year

# Chapter I Letter to Shareholders

Looking back to the year of 2022, the ups and downs of the severity of COVID-19 pandemic and lockdowns since the end of 2019 continued to affect the global supply chain and economic development. The sudden outbreak of Russo-Ukrainian War not only triggered regional tensions, but also further aggravated the shortage of raw materials and growing inflation, and even rapid interest rate hikes by central banks, leaving the world's financial, economic and industrial sectors in a complex and volatile situation in 2022. For IC design companies, which is located in the upstream of the semiconductor industry, it was even more challenging. From the first half of the year, which continued the severe shortage of wafer fab production capacity in 2021, to the second half of the year, when the Company continued to invest in R&D and maintain our resilience in the face of the drastic and rapid market changes. Silergy's net operating revenue in 2022 was NT\$5,945,460 thousand, representing an annual growth rate of 9%; net operating income was NT\$5,945,460 thousand, and net profit was NT\$6,038,731 thousand, with a net profit margin of 26%. The Company's basic earnings per share in 2022 reached NT\$15.95.

In terminal applications, the more mature product lines in the consumer electronics, industrial, information and network communications categories maintained steady growth, and gradually moved toward high-power, high-voltage density products in each category, while the share of in-vehicle application products grew significantly, with them accounting for 4% of revenue in the fourth quarter. In addition to increasing the research and development of new products, the Company is also actively getting new clients, and the overall growth is gradually reaching the target. The Company's main products include DCDC, ACDC, PMU, LED lighting, LED backlight drivers, solid-state drive, solid-state drive protection switch, smart meter IC, 5G, mobile phone application, and network communication equipment, etc. Products with signal chain, sensors and smart functions are also widely used in terminal applications, bringing our product items to more than 5,000. Our major markets include China, Taiwan, and South Korea, and we are gradually expanding to the United States, Europe, and other Asian regions, such as India, Japan, and South East Asia. In 2022, consumer product, industrial products, computer products, communication products and automotive products contributed to approximately 39%, 33%, 13%, 11% and 4%, respectively, of the total revenue.

In terms of R&D and process technology development, our self-owned process technologies have been operating on the G3 platform and the proportion of production has been increased year by year, reaching around 50% by the end of 2022. The pilot production of the G4 process began at the end of 2022 and is expected to be in mass production in 2024 in conjunction with the R&D of higher-end new products to enhance product competitiveness and increase capacity utilization more effectively. Our patents for R&D and process technologies

have also continued to increase. As of the end of 2022, we have obtained 1,615 patents from China, United States, Taiwan, Japan, India, etc., including 120 new patents acquired in 2022.

In terms of the Company's strategy for sustainable development, the core of the Silergy's product technology is energy saving and carbon reduction, and the goals are attaining sustainable development and being friendly to the environment. The ESG/sustainable development task force was established in 2021 specifically for ESG-related tasks, and the first ESG report of the Company was submitted in early 2022. In the future, Silergy will continue to devote resources to the environment, social responsibility, and corporate governance, and implement and improve them. The Company hopes to gradually align the policy objectives and implementation details of sustainable development with international standards, so that its operational growth and environmental protection are able to coexist and demonstrate the results and value of sustainable development.

Looking ahead to 2023, as the global political and economic environment is still full of challenges and uncertainties, Silergy will continue to invest in R&D of products and enhance more advanced process technologies with the constant long-term development goal in mind, and will actively expand its target products and clients based on its solid R&D technological capabilities in this changing environment, so as to move forward towards the medium and long-term goals. Silergy will continue to focus on its core of innovative technologies as well as its mission of reducing energy consumption to maintain a clean planet. The Company will continue to pursue the highest standard of energy-saving analog chips and strive to become one of the leading semiconductor companies in energy-saving technologies. With the business philosophy of sustainable development, Silergy upholds the motto of "integrity, innovation, and sustainable service" and cooperates with international partners to apply technological innovation in various new technologies. The Company also continues to create values and rewards its shareholders by following the ideal of sustainable management to create mutual growth of clients, employees and shareholders in the long run

Chairman, Wei Chen

# **Chapter II** Company Profile

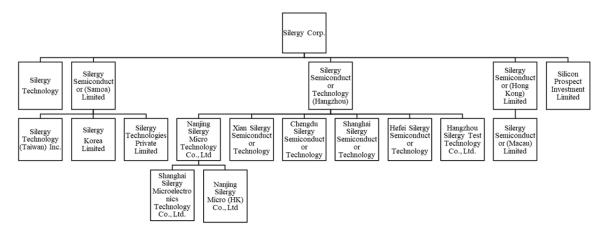
## I. Date of Founding and Summary

Silergy Corp. was founded on February 7, 2008, as a holding company in the British Cayman Islands (hereinafter referred to as "Cayman Islands"), with main businesses in the research and development, design, and sales of power management IC (PMIC). The Company has set up R&D, sales or service locations in China, America, Taiwan, South Korea, Japan and India. Silergy Corp. and its subsidiaries (hereinafter referred to as "Silergy", "the Company", or "the Group") is a professional analog IC design house, and is one of the few IC design houses in the world capable of producing high-voltage, high-current IC in small packages. Silergy has R&D teams specializing in IC design and systems design technologies, and are equipped with industry-leading wafer fabrication and packaging technology design capabilities, enabling Silergy to provide customers with highly integrated products of high performance and quality. Our comprehensive and total solutions enable us to successfully enter the supply chain of companies or ODM/OEM of tablet computers, LED lighting, solid-state drive (SSD), LED TV, notebook, security and surveillance equipment, and smart phones, and expand our customer base for different product applications through IC distributors.

Silergy's management team has years of industrial experience and is well aware of the future directions of the development of products technologies. With our team which specializes in key technologies, Silergy is able to quickly respond to the latest specifications of computer products and provide customers with development platform equipped with comprehensive specifications, designs, and real-time customer service during the product development stage. With the rapid development of information products, Silergy has proven to be a professional IC design house with competitive advantages.

### **II.** Corporate Structure

December 31, 2022



# **III.** Company History

Date	Important event
2008	February: Established Silergy Corp., with primary business in power management IC (PMIC) design. May: Established Silergy Technology, a US subsidiary primarily engaged in collecting advanced technologies from the market. Established Silergy (Hangzhou) on April 22, a subsidiary mainly responsible for receiving orders, design,
2009	operations, and technical support. Released industry's first 6V, 2A, 1 MHz synchronous step-down IC in SOT23 package that went into mass production; developed the industry's first 6V, 3.5A, 1 MHz synchronous step down IC in DEN2v3 package that went into mass production
2010	synchronous step-down IC in DFN3x3 package that went into mass production. Released the world's smallest dual-channel 6A smart-load switch IC in DFN2x2 package. Also released industry's first 30V/2A, 1 MHz buck-boost MR16 LED driver IC in SOT23 package. Passed ISO9001 certification and recognized as a high-tech enterprise and integrated circuit (IC) design enterprise in China.
2011	Released the world's smallest 6V/6A, 1 MHz synchronous step-down IC in DFN2x2 package; released industry's first PFC/QRC/PSR isolated LED driver IC in SOT23 package.
2012	Established Nanjing Silergy Semiconductor Technology. Released industry's first built-in MOS PFC/QRC/PSR isolated LED driver IC in SO8 package. Also released industry's smallest 18V/5A synchronous step-down IC in an SOT23-6 package.
2013	Released industry's first MOS built-in LED driver IC in SOT23 package; and released industry's first input current 6A step-up smart charging IC in QFN3x3 package.
2014	Established Hangzhou Innvolt Technology. Released industry's first SCR dimmable MR16 driver IC. Released industry's first 30V/15A synchronous step-up IC in DFN4x4 package.
2015	Released industry's first motor-driver IC in SOT23 package. Released industry's first high-performance MOS built-in 6.78 MHz wireless charging emitter IC.
2016	Acquired smart-meter and energy-monitoring business units of Maxim Integrated and LED lighting business unit of NXP Semiconductors. Released industry's smallest 500V MOS with PFC silicon-controlled light-modulating LED driver IC in SOT23 package. Released industry's first dual-output DC/DC IC.
2017	Released the industry's first non-inductive high-efficiency Triac dimmable driver IC. Released the industry's smallest 28V/10A four-switch fully integrated buck converter IC in QFN4x4 package. Released the industry's smallest 3.2x3.2 high-efficiency SSD PMIC. Released the industry's smallest QFN4x4 20W power bank PMIC that supports fast charging of mobile phone. Released the industry's smallest 5A switch IC with reverse insertion, over-voltage and over-current protection in QFN2x2 package.
2018	Industry's first single IC, single-inductor, 5-output smart LED dimmable driver IC in QFN5X5 package. Industry's first non-inductive, non-MLCC, high-efficiency Triac dimmable driver IC. IOT buck DCDC IC with ultra-low static power dissipation, 0.5A current in DFN2x2 package. Industry's first single IC 60W PD buck-boost DCDC IC in QFN5X5 package.
2019	Industry first high efficiency 30W isolated charge pump fast charger IC. Industry leading miniLED driver IC for high quality display applications.

Date	Important event
2020	Silergy's first signal chain product has officially entered mass production and
	successfully applied to monitors. Large batches of products have also been delivered.
	Industry's first 100W USB PD fully integrated buck IC in QFN3X3 package.
	Industry's highest sensitivity environmental light sensor, which has successfully entered
	the medical application fields of heart rate and blood oxygen detection.
2021	First Triac Dimmable MR16 LED driver
	First DFN4x4 30V/15A Sync Boost Regulator
2022	First 10MHz/20A Sync Buck in QFN3x4
	First 18V/45A Sync Buck in QFN4x5

## IV. Risks

## (I) Risk factors

- 1. The impact of changes in interest rates, exchange rate fluctuations, and inflation, on the Company's gain or loss, and the Company's future response measures:
  - (1) Interest rate changes

Silergy incurred an interest expense of NT\$1,319,000 in 2022, mainly from interest expense generated from lease liability using the effective interest method, and will be amortized during the lease period. It amounts to 0.005% of the year's net operating revenue, showing limited impact on the Company's gain and loss.

As the Company increases its scale of operations and profitability, we have adequate equity fund and less reliance on loans from financial institutions. Hence, even if China's interest rates increase in the future, Silergy will not be exposed to risks from significant increase in interest expenses owing to increased interest rates. There will be no material impact on the Company due to interest rate changes.

(2) Exchange rate fluctuations

Majority of Silergy's sales and purchases are transacted in US dollars. As such, receivables and payables from the sales and purchases will offset each other, resulting in a natural hedging effect. The Company's 2022 exchange gain was NT\$245,289,000, amounting to 1% of the year's net operating revenue, showing limited impact on the Company's gain and loss.

The main functional currency of Silergy is US dollar, and there is no major risk of exchange rate fluctuation to date. To reduce the impact on the Company's gain or loss as a result of fluctuation in exchange rate, Silergy constantly collects currency exchange information, relies on real-time online exchange rate system, and strengthens communication with financial institutions, to determine the trend in exchange fluctuations and use it as basis for exchange settlements. Silergy strives to balance foreign currency assets and liabilities to achieve natural hedging and lower the impact from exchange rate fluctuations. In the future, Silergy will base on the exchange rate fluctuations and foreign currency funding needs, employ financial derivatives for hedging to avoid foreign exchange risks.

(3) Inflation

Silergy continues to monitor market price fluctuations and maintain positive interactions with both suppliers and customers. There has been no significant impact caused by inflation in recent years.

2. Policies on high-risk, highly leveraged investments, loans to other parties, endorsements, guarantees, and derivatives trading, main reasons for profits or losses generated thereby, and future response measures to be undertaken:

Silergy has formulated regulations that include Procedure for Acquisition and Disposition of Assets, Procedure for Loaning Capital to Other Parties, and Procedure for Endorsements and Guarantees. These regulations are used by Silergy and its subsidiaries as the basis for compliance when pursuing relevant activities. Up to the publication date of the annual report, Silergy has not made high-risk or highly leveraged investments, nor provided any capital loan to other parties, made no engagement in derivatives trading. Silergy practices a steady and conservative business strategy and focuses on our primary business. As we do not branch into high-risk industries, adopt a steady and conservative financial policy, and do not engage in highly leveraged investments, the risk is limited.

- 3. Future research and development plans and expected expenditure
  - (1) Future research and development plans
    - A. Develop high-efficiency and highly reliable high-voltage IC manufacturing processes to create control units, driver units, and highly integrated single-chip.
    - B. Develop novel digital-analog mixed control technologies, optimize system architecture, and promote smart PMIC developments.
    - C. Digitally controlled PMIC.
    - D. Develop sensor and detector IC for future Internet of Things (IoT) applications.
  - (2) Expected research and development expenditures

R&D investments by Silergy will be based on the progress achieved in the development of new products and technologies. With the growth of revenue in the future, Silergy will gradually increase its annual R&D expenses, and is expected to invest at least NT\$4.5 billion by 2023 to support the R&D projects of new product development in the future, and upgrading the performance of existing products, increasing the market competitiveness of the Company.

4. Major changes to local and overseas policies and laws that impact the Company's financial operations, and response measures:

Silergy's daily operations are compliant with both local and overseas laws and regulations, and our financial operations have not been affected by major changes in local or overseas policies and laws. Silergy is also constantly monitoring the trends and development in local and overseas policies to collect relevant information as reference for the management to develop suitable response strategies.

5. Developments in science and technology (including cyber security risks) as well as industrial change that impact the company's financial operations, and response measures:

Silergy has a strong foundation in research and development which has been recognized by our customers. Our management team constantly monitors the market development and technological trends, and assesses the impact of the risk on the Company's product positioning, so as to reduce all risk factors and generate maximum benefits for our shareholders. Silergy will also continue to invest in the research and development of new products, monitor product development cycles, formulate relevant response measures, and maintain stable financial structure and flexibility in capital allocation, to cater for future market development. In the last fiscal year up to the date of printing of the annual report, changes in technologies and the industry did not have any material impact on the financial operations of Silergy.

6. Changes to corporate image that impact the Company's crisis management, and response measures

Silergy upholds the spirit of integrity management and stability, and is committed in improving quality, efficiency, and internal management, thereby establishing good reputation and corporate image in the industry. There were no changes to corporate image which led to business crisis. Silergy will continue to maintain corporate governance and operational transparency, as well as protect the shareholders' rights to strengthen the image of the Company.

7. Expected benefits and possible risks of mergers and acquisitions, and response measures

Silergy did not engage in any mergers or acquisitions in the past fiscal year and up to the publication date of the annual report. If there are any mergers and acquisition plan in the future, it will be handled in accordance with relevant laws and regulations and relevant regulations formulated by the Company, to protect the interests of the Company and shareholders.

8. Expected benefits and possible risks of plant expansion, and response measures

Silergy is an IC design house and adopts a fabless business model. There is no plan to expand the plant.

- 9. Risks resulting from consolidation of purchasing or sales operations, and response measures
  - (1) Risks resulting from consolidation of purchasing operations and response measures

Semiconductor industry is a vertical specialization business model. After Silergy completes a design, the rest of the manufacturing process, including photomask production, wafer fabrication, singulation, packaging, and backend testing are outsourced to other specialized companies. Wafer is the primary material in this production process. The key factors of consideration for IC design houses include process technology, quality yield, capacity, and delivery date. One or two fabrication plants are selected as suppliers, and Silergy selected Company R and Company S as ours. To avoid risks of supply shortage or interruptions, Silergy has also established a backup supply, maintains a constant supply proportion, and has built a positive relationship with its suppliers. Product technical specifications are also used to adjust supply proportions. Although consolidation of supply operations is common in the industry, Silergy will continue to monitor the state of production and maintain close contact to avoid risks of over consolidation of production.

(2) Risks resulting from consolidation of sales and response measures

In 2022, sales to the Company's top one customer is approximately 16% and, while that to most of other customers was lower than 10%. In general, there is no risk of over-consolidation of sales. Silergy also constantly monitors the customer's financial status, makes credit assessments, and sets aside an allowance for doubtful accounts according to the collection and aging of delinquent accounts. Besides establishing a positive and stable partnership with its customers, Silergy continues to expand its customer base.

10. Impact and risk to the Company due to major quantity of shares belonging to a director, supervisor, or shareholder holding greater than a 10% stake in the Company has been transferred or changed hands, and response measures:

Election for the fourth board of directors of Silergy was held at the 2022 annual shareholders' meeting. A total of seven directors were elected, including three independent directors. The term of the new directors is three years, starting from the date of election.

For information of the fourth board of directors, please refer to the inner cover of the annual report. For the past fiscal year up to the publication date of this report, changes to members of the board of directors, directors, and major shareholders holding at least ten percent (10%) of the shares did not result in operation risks or material impact to the finances and operations of Silergy.

11. Impact and risk due to any change in governance rights in the company, and response measures

Over the past fiscal year up to the publication date of this report, there has been no change in governance rights in Silergy. Silergy has enhanced various corporate governance measures and introduced independent directors to safeguard the rights and interests of its shareholders. Silergy's professional managerial officers manage our day-to-day operations, and our strong management team has made significant contributions to the performances of the Company, and is expected to continue to gain support from the shareholders. Hence, any change in management power in the future will not have material negative impact on the Company's management and operational advantages.

- 12. Any litigious or non-litigious matters or administrative disputes up to the publication date of this report where the company and company directors, supervisors, general managers, and persons with actual responsibility in the company, and major shareholders holding more than 10% of the company's shares and affiliated companies who have been concluded through final judgment or still under litigation, to be a party thereof, and where the results thereof could materially affect the shareholders' equity or prices of the company's securities, as well as the facts of the dispute, amount of money at stake, date of litigation commencement, and main parties to the litigation: No such incident.
- 13. Other material risks and response measures
  - (1) Safeguarding shareholder rights and interests

There are a number of differences in the provisions of the Cayman Islands Companies Law and the Company Act of the Republic of China (ROC). Although Silergy has revised its Articles of Incorporation according to the Checklist for the Protection of Shareholder Rights and Interests in the Registration Site of a Foreign Issuer, there are still a number of differences related to corporate operations in the laws of both countries. An investor is unable to adopt the concept of legal rights protection for investments in Taiwanese companies when investing in a Cayman Islands company. Investors should have proper understanding and acquire professional advice to ensure that investments made in a company incorporated in the Cayman Islands are subject to shareholders' rights protection.

(2) Overall risks of economy, political environment, foreign exchange, and laws

Silergy is registered in the Cayman Islands while the major business operations are conducted in China. The overall economy, changes in political environment and foreign exchange fluctuations of the country of incorporation and countries where its main operations are conducted will affect the operations of Silergy.

(3) Cash dividend distribution and tax liabilities

According to the relevant laws of China, when a subsidiary in China distributes profit, at least 10% of net income after taxes (NIAT) every year must be first set aside as the legal surplus (regarded as a legal reserve that cannot be distributed as dividend on shares until it reaches 50% of the registered capital of the company). A tax on any share dividend, bonus, interest, and other income earned in and from China by a non-resident company of a country or territory that has signed a tax agreement with China shall be, according to the provisions of the relevant tax agreement, less than 10%. After the company's applications are reviewed and approved by a competent tax authority, the company may be eligible to the agreed tax rate. With the exception of the aforementioned scenarios, and when the China subsidiary remits the share dividends to places outside China, an income tax of 10% shall be deducted on behalf of the shareholder. These provisions may potentially reduce the ability of Silergy to distribute share dividends to its shareholders. A subsidiary in China must comply with local laws for overseas remittance of shares dividend. If China changes laws related to the aforementioned activities and to dividend remittance so that a subsidiary of Silergy in China is unable to comply with the relevant laws or must acquire permission or submit files related to the activities, there may be a risk of failure to remit share dividends.

(4) Rapid changes to market scale of the product

The demand for consumer electronics depends on the consumer's taste, preference, and government policies of various countries. End-user product suppliers, which include Silergy's customers and market share, are constantly and rapidly changing. The integration of Silergy's products and manufacturers, and the growth of the Company's product market share, in the past and foreseeable future, depend on the ability in predicting consumer tastes and preference, as well as the Company's ability to provide cost-effective design, production, and sale of product to end consumers who control the market.

Silergy will continue to monitor the market demand and work closely with end product manufacturers, so as to grasp market opportunities. We will research and develop more innovative and advanced products, and beat our competitors in launching new products that meet the customer's tastes and preferences to reduce risks caused by demand changes in consumer electronics.

(5) Risks of reduced average sales prices

ICs developed and sold by Silergy are widely used in various types of consumer electronics. Potential price pressure from customers, and the highly competitive and price sensitivity consumer products, may cause a rapid drop in price in the future, leading to reduced gross earnings for Silergy. With expected price pressure from competitors, Silergy may have to lower its products' average sale price. If Silergy is unable to increase sales volume, reduce manufacturing cost, or quickly develop more innovative and higher value-added products to compensate for the reduction in average sales price, it may affect the Company's gross earnings and financial results.

Silergy will continue to monitor customer demands, research and develop products that are more innovative and with more added value to create new markets. It will also continue to use flexible and low-cost business models to raise profitability, in the aim to reduce the risks of falling average selling prices of consumer electronics.

#### (6) Risks for violating intellectual property laws and patent rights

As commonly seen in semiconductor industry, Silergy or its customers may encounter intellectual property charges from time to time, or may discover that patent rights or IP rights owned by others contain technologies, products or services of Silergy or its end customers. It is a characteristic of the semiconductor industry that many companies own a large number of patents and other IPs, and actively seek, protect and exercise these IP rights.

Silergy is an IC design house, and its core assets are its research and development personnel, and the intangible intellectual properties developed by them. If the Company's intellectual properties are infringed by third parties, besides affecting the Company's products and revenue, significant time and cost may be incurred in legal proceedings to protect the Company's interest, which may have adverse effect on the Company's operations.

Charges of IP infringement are not uncommon in the technology industry. Silergy may also face IP infringement charges in the future. Regardless of whether there is sufficient evidence, the accusation may affect the Company's reputation, finance, business and revenue, and may cause the Company to incur high litigation cost, resulting in adverse impact on the Company's operations.

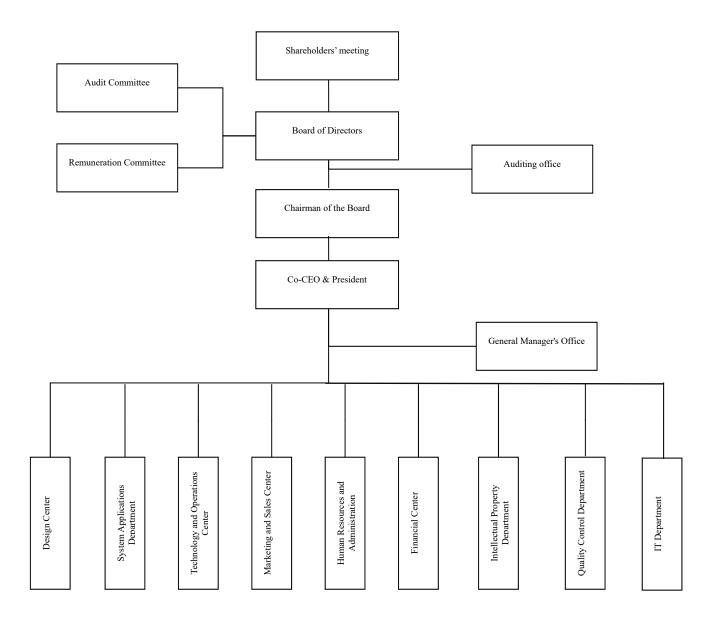
(7) Information security risk

Information security control is an unavoidable issue for companies in the era of industrial control and Internet of Things. In terms of network security planning, Silergy has established security control mechanism in its computer network system to prevent unauthorized system access, conducts periodic review and assessment on various software and hardware security and firewall settings, regularly conveys information security policies and regulations to the employees, conducts tests and network intrusion in a non-periodic manner, and conducts publication and drills for response procedures of possible impacts. The Company has established information security management regulations, where information security and protection and emergency response procedures for information and communication security shall be handled accordingly.

# Chapter III Corporate Governance Report

# I. Organization

(I) Organizational structure



#### Duties and responsibilities Department Establish or revise an internal control system. 1. Evaluate the effectiveness of the internal control system. 2. 3. Establish or amend the handling procedures for financial or operational actions of material significance, such as acquisition or disposal of assets, derivatives trading, extension of monetary loans to others, or endorsements or guarantees for others. 4 Resolve issues related to the personal interest of a director. 5. Approve material asset or derivatives transaction. Audit Committee Review and approve material monetary loan, endorsement, or provision of 6. guarantee. Offering, issuance, or private placement of equity-type securities. 7. 8. Appoint, discharge, or set remuneration for certified public accountants. 9. Appoint or discharge financial, accounting, or internal audit supervisors. 10. Audit annual and semi-annual financial reports. Any other material matter so required by the Company or the competent authority. 11. Formulate and regularly review the policy, system, standards, and structure of the 1. Remuneration performance assessment and remuneration of directors and managerial officers. Committee 2. Regularly review and set remuneration of directors and managerial officers. 1. Establish, amend, evaluate, and approve the ICS of the company. Implement auditing and independent assessment of the activities of central or 2. Auditing Office branch units. 3. Research, improve, and recommend matters related to legal regulations and auditing techniques. Chairman Decides on the major businesses and administrative activities of the Company. Jointly implements the resolution of the shareholders' meeting and the board of Co-CEO & directors, manage all Company's matters and outline the directions and objectives of the President Company's business and operations. Responsible for internal and external coordination for overall operations, and comprises General Manager's Office investor relation and stock affairs personnel. R&D and design of new product technologies, circuit layout and verification of 1. Design Center products. 2. Review, implement, and evaluate research proposals. Manage Company's production and outsourced processes, achieve the annual goals 1. Technology and of production plans and cost control. Responsible for product testing, verification, maintenance, and quality **Operations** Center 2. improvement. Define, research and develop, and verify product architecture and application 1. System systems. Applications 2. Evaluate customer requirements and support customer service activities for field Department application departments. Responsible for product sales, customer service, and sales market expansion. 1. Marketing and Collect overseas and domestic market information, analyze industrial trends, and 2. Sales Center investigate competitors' information. Provide accurate and effective financial accounting information, and make use Financial Center investment or financing activities to generate value for the Company. Responsible for human resources management, administration and general affairs, Human Resources environmental protection public security, and occupational safety and health activities. IT department Responsible for computer and information product purchase, maintenance, and security. Intellectual Property Responsible for product IP writing, application and maintenance. Department Responsible for product quality and reliability planning, implementation, and Quality Control evaluation, establishing quality assurance framework and system, and quality-related Department training.

## (II) Responsibilities and functions of major departments

# **II.** Information on the directors and main managerial officers (I) Directors information (Silergy has not appointed any supervisors):

March 31, 2023, Unit: 1000 shares; %

Title	Nationality or place of registration	Name	Gender Age	Date of election (appointment)	Length of term	Date of first election	Share held w electe Shares	hen ed	Shar currei hel Shares	ntly d	Shares by directo the nan othe perso Shares	rs in ne of er	Main experience and academic background	Positions currently assumed in Silergy and other companies
Chairman	US	Wei Chen	Male 50~55	2022/5/27	3 years	2008/02/07						0.01	PhD, Department of Electrical Engineering, Virginia Polytechnic Institute and State University, USA Technical Manager, Linear Technology Deputy Chief System and Applications Technology Officer, Monolithic Power Systems, Inc.	refer to "Directors, supervisors, and general managers of affiliated companies" under "VIII. Special Items to be Included" (Page 104 - 106) of the Annual Report.
Director	US	Budong You	Male 50~55	2022/5/27	3 years	2008/02/22	14,748	4.08	14,978	3.92	-	-	PhD, Department of Electrical Engineering, Virginia Polytechnic Institute and State University, USA Deputy Technology Manager, Volterra Semiconductor	For information on positions in the Company's affiliates, please refer to "Directors, supervisors, and general managers of affiliated companies" under "VIII. Special Items to be Included" (Page 104 - 106) of the Annual Report.
Director		Jiun-huei Shih	Male 45~50	2022/5/27	3 years	2016/6/2	-	-	-	-	-	-	JD, Stanford University Law school BS, United States Military Academy Managing Director and Partner at JP Morgan/One Equity Partners Industry banker at both Merrill Lynch and Deutsche	Founding Partner, Hudson Highland Partners Advisory Partner, eJnnn Phecda Partners
Director		Sophia Tong	Female 60~70	2022/5/27	3 years	2022/5/27	-	-	-	-	-	-	Languages/National Taiwan University President, Test Rite International Co., Ltd. GM of IBM Taiwan; Department of Foreign	CEO, HonTai Group Chairman, ZHAN TENG Ltd. Independent Director, Acer Cyber Security Inc. Director, Dotmore Media

Title	Nationality or place of registration	Name	Gender Age	Date of election (appointment)	Length of term	election	Sharo held w electo Shares	hen ed	he	ntly ld	Shares by directo the nam othe perso Shares	rs in ne of er ons %	Main experience and academic background	Positions currently assumed in Silergy and other companies
Independent director	ROC	Yong-Song Tsai	Male 65~70	2022/5/27	3 years	2014/6/24	-	-	-	-	_	-	Masters, International Business, National Taiwan University (NTU) Partner, APP Capital Limited Deputy General Manager, Walden International Taiwan Co., Ltd.	Independent director, WAFER WORKS Corporation
Independent director	ROC	Henry King	Male 55~60	2022/5/27	3 years	2019/6/13	-	_	-	_	_	_	University of Chicago, USA BS in Electrical Engineering (minor in BA), National Central University, TAIWAN Managing Director, Co-head of Asia Technology team, Head of Taiwan research, Goldman Sachs Asia Senior analyst, Credit Suisse	Chairman, Kashman Investment Co., Ltd Director, GOLDEN BRIDGE ELECTECH INC. Independent Director, CHIP HOPE CO., LTD Independent Director, PANRAM INTERNATIONAL CORP.
Independent director	ROC	Jet Tsai	Male 55~60	2022/5/27	3 years	2022/5/27	-	-	-	-	-		MBA, National Taipei University Electrophysics / Chiao Tung University CPA, Jianda Lianhe Accounting Firm	CPA, Jianda Lianhe Accounting Firm Independent Director, GLOBAL VIEW CO., LTD Chairman, JIE DENG CO., LTD. Chairman, DA SHU ENERGY CO.,LTD

Silergy shares held by spouse or minor children: None. Any managerial officer, director, or supervisor who is a spouse or relative within the second degree of kinship: None. Where the Chairperson and the general manager or person of an equivalent post (the highest level manager) of the Company are the same person, spouses, or relatives within the first degree of kinship, an explanation shall be given of the reason for, reasonableness, necessity thereof, and the measures adopted in response thereto (such as increase number of independent directors, and more than half of the directors do not concurrently hold position as an employee or managerial officer): none

Professional qualifications and independence of the directors:

The Company has specified in the Regulations Governing the Election of Directors and Independent Directors that the composition of the Board of Directors shall be determined by taking diversity into consideration and formulating an appropriate policy on diversity based on the company's business operations, operating dynamics, and development needs. It is advisable that the policy include, without being limited to, the following two general standards:

1.Basic requirements and values: Gender, age, nationality, and culture.

2.Professional knowledge and skills: A professional background (e.g., law, accounting, industry, finance, marketing, technology), professional skills, and industry experience.

All members of the board shall have the knowledge, skills, and experience necessary to perform their duties. The board of directors shall possess the following abilities: 1. Ability to make operational judgments. 2. Ability to perform accounting and financial analysis. 3. Ability to conduct management administration. 4. Ability to conduct crisis management. 5. Knowledge of the industry. 6. An international market perspective. 7. Ability to lead. 8. Ability to make policy decisions.

The current members of the Board of Directors includes three independent directors, where the independent directors accounted for 43% of the Board. Members of the Board have an age distribution of 45-70 years old. The circumstances described in Article 26-3, Paragraphs 3 and 4 of the Securities and Exchange Act do not exist among the directors. Please refer to the table above for the nationality and industrial experience of each director and refer to the table below for their professional ability and independence:

March 31, 2023

															1011 51, 2025
$\backslash$		al have more than five y		С									eme	ents	
Condition		e and the following qua	lifications?	of independence (Note)											
	Currently serving														
		Currently serving as a	Work experience												Currently
	higher post in a	judge, prosecutor,	necessary for												serving as an
	private or public	lawyer, accountant, or													independent
	college or	other professional	administration,		~	~			_	_	~				director of
	university in the	practice or technician	legal affairs,	1	2	3	4 5	6	7	8	9	10	11	12	other public
	field of business,	that must undergo	finance,												companies
	law, finance,		accounting, or business sector of												-
Name		and specialized license.	the Company.												
$\backslash$	the company	licelise.	the Company.												
W Cl			17		_	-	-	┢	-	<b>x</b> 7	<b>x</b> 7	17	3.7	V	0
Wei Chen	-	-	V	-	-	-		-	-	V	v	V	V	v	0
Budong You	-	-	V	-	-	-	-   -	-	-	V	V	V	V	V	0
Jiun-huei Shih	-	-	V	V	V	V	νv	V	V	V	V	V	V	V	0
Sophia Tong	-	-	V	V	V	V	VΝ	V	V	V	V	V	V	V	1
Yong-Song Tsai	-	-	V	V	V	V	νv	V	V	V	V	V	V	V	1
Henry King	-	-	V	V	V	V	VV	V	V	V	V	V	V	V	2
Jet Tsai	-	V	V	V	V	V	VΝ	V	V	V	V	V	V	V	2

Note: For any director or supervisor who fulfills the relevant condition(s) for two fiscal years before being elected to the office or during the term of office, put a "V" sign in the box for the corresponding conditions.

(1) Not an employee of the Company or any of its affiliates.

(2) Not a director or supervisor of the Company or any of its affiliates. (do not apply to independent directors appointed in accordance with the Act or the laws and regulations of the local country by, and concurrently serving as such at, the Company and its parent or subsidiary or a subsidiary of the same parent).

(3) Not a natural person shareholder who holds more than 1% of issued shares or is ranked top ten in terms of the total quantity of shares held, including the shares held in the name of the person's spouse, minor children, or in the name of others.

(4) Not a spouse, relative within the second degree of kinship, or lineal relative within the third degree of kinship, of a managerial officer under subparagraph (1) or any of the persons in subparagraphs (2) and (3).

(5) Not a director, supervisor, or employee of a corporate shareholder that directly holds 5% or more of the total number of issued shares of the Company, or that ranks among the top five in shareholdings, or that designates its representative to serve as a director or supervisor of the Company under Article 27, paragraph 1 or 2 of the Company Act. (do not apply to independent directors appointed in accordance with the Act or the laws and regulations of the local country by, and concurrently serving as such at, the Company and its parent or subsidiary or a subsidiary of the same parent).

(6) Majority of the Company's director seats or voting shares and those of any other company are not controlled by the same person: a director, supervisor, or employee of that other company. (do not apply to independent directors appointed in

accordance with the Act or the laws and regulations of the local country by, and concurrently serving as such at, the Company and its parent or subsidiary or a subsidiary of the same parent).

- (7) The Company's chairperson, general manager, or person holding an equivalent position of the Company, and a person in any of those positions at another company or institution are not the same person and are not spouses: a director (or governor), supervisor, or employee of that other company or institution. (do not apply to independent directors appointed in accordance with the Act or the laws and regulations of the local country by, and concurrently serving as such at, the Company and its parent or subsidiary or a subsidiary of the same parent).
- (8) Not a director, supervisor, officer, or shareholder holding 5% or more of the shares, of a specified company or institution that has a financial or business relationship with the Company. (do not apply to specified company or institution holds 20% or more and no more than 50% of the total number of issued shares of the Company, and to independent directors appointed in accordance with the Act or the laws and regulations of the local country by, and concurrently serving as such at, the Company and its parent or subsidiary or a subsidiary of the same parent).
- (9) Not a professional individual who, or an owner, partner, director, supervisor, or officer of a sole proprietorship, partnership, company, or institution that, provides auditing services to the Company or any affiliate of the Company, or that provides commercial, legal, financial, accounting or related services to the Company or any affiliate of the Company for which the provider in the past 2 years has received cumulative compensation exceeding NT\$500,000, or a spouse thereof. However, this restriction does not apply to a member of the remuneration committee, public tender offer review committee, or special committee for merger/consolidation and acquisition, who exercises powers pursuant to the Securities and Exchange Act or to the Business Mergers and Acquisitions Act or related laws or regulations.
- (10) Not a spouse or a relative within the second degree of kinship with any director.
- (11) Where none of the circumstances in the subparagraphs of Article 30 of the Company Act applies.
- (12) Where the person is not elected in the capacity of the government, a juristic person, or a representative thereof as provided in Article 27 of the Company Act.

									larch 31, 2023, Unit:	Thousand shares; %
Title	Nationality	Name	Gender	Date of appointment	Shar hel	d	Shar held by manag officer the na of ot perso Shares	by erial rs in ame her ons	Main experience and academic background	Positions currently assumed in other companies affiliated companies
Chairman	US	Wei Chen	Male	2008/02/07				0.01	Linear Technology; Deputy Chief System and Applications Technology Officer, Monolithic Power Systems, Inc.	positions in the Company's affiliates, please refer to "Directors, supervisors, and general managers of affiliated companies" under "VIII. Special Items to be Included" (Page 104 - 106) of the Annual Report.
Co-CEO & President	US	Budong You	Male	2008/02/22	14,978	3.92	-	-	PhD, Department of Electrical Engineering, Virginia Polytechnic Institute and State University, USA; Deputy Technology Manager, Volterra Semiconductor	
Co-CEO & President		Michael Grimm	Male	2008/05/19	7,310	1.91	-		Masters, Electrical Engineering, University of California, Berkeley General Manager, Notebook Computers Business Unit, Maxim Integrated	

#### (II) Information of main managerial officers:

Title	Nationality	Name	Gender	Date of appointment		d	Shar held by manag officer the na of otl perso	by erial rs in ame her ons	Main experience and academic background	Positions currently assumed in other companies affiliated companies
VP of Asia Sales	ROC	Chih-chung Lu	Male	2016/11/14	Shares 48	0.01	Shares -	-	Deputy Marketing Manager, Magnachip Semiconductor Corp; General Manager of Taiwan Region, ON Semiconductor Marketing Manager of Taiwan Region, Fairchild Semiconductor	
Fellow	US	Jaime Tseng	Male	2008/05/28	5,140	1.35	-	-	Electrical Engineering, University of California, Berkeley; Design Manager, Linear Technology	
Chief Financial Officer	ROC	Shao-wei Chen	Male	2020/04/28	1	0.00	-	-	Department of Accounting, Chung Yuan Christian University; Financial manager, BenQ Materials Corp.	

Silergy shares held by spouse or minor children: None.

Managerial officer has, during the above period, held a position at the accounting firm of its certified public accountant or at an affiliated enterprise of such accounting firm: none.

Any managerial officer who is a spouse or relative within the second degree of kinship: none.

Where the Chairperson and the general manager or person of an equivalent post (the highest level manager) of the Company are the same person, spouses, or relatives within the first degree of kinship, an explanation shall be given of the reason for, reasonableness, necessity thereof, and the measures adopted in response thereto (such as increase number of independent directors, and more than half of the directors do not concurrently hold position as an employee or managerial officer): none

# III. Remuneration paid out to directors, general manager, and vice presidents in the last three years

(I) Director's remuneration:

#### Unit: NT\$ thousand; thousand shares; %

					Director's re	emuneratio	n			Proportion	Proportion of sum of Employee remuneration for other activities									Proportio	n of sum of	
		Remune	ration (A)		nt pension 3)	remun	ctor's eration C)	Business execution fees (D)		$\Delta^{+}B \subset and D$ to		Salaries, bonuses and special expenses (E) (Note1)		Retireme	nt pension F)	<sup>1</sup> Employee's compensation (G)				A, B, C, I	D, E, F and NIAT	Whether the person receives
Title	Name	The Company	All companies in the	The Company	All companies in the	The Company	All companies in the	The Company	All companies in the	The Company	All companies in the	The Company	All companies in the	The Company	All companies in the	The	Company		ompanies financial report	Company	All companies in the	non-subsidiary
		company	financial report	company	financial report	Company	financial report	company	financial report	Company	financial report	Company	financial report	company	financial report	Cash	Dividend	Cash	Dividend Sum	Company	financial report	investments
	Wei Chen																					
	Budong You																					
Director	Jiun-huei Shih	-	-	-	-	-	3,720	-	75	-	0.06	-	17,579	-	-	-	-	-	-	-	0.35	None
	Sophia Tong																					
	(Note2)															-						
	Shun-hsiung Ko																					
Independent	(Note2)																					
director	Yong-Song Tsai	-	-	-	-	-	8,280	-	178	-	0.14	-	-	-	-	-	-	-	-	-	0.14	None
	Henry King																					
	Jet Tsai (Note2)																					
Independent	directors' remunera	tion polici	es, system, s	standard an	d structure,	and the rel	lation to the	individual	's responsib	ilities, risk,	, time spent	by the indi	ividual, etc.	Independe	ent directors	remu	neration s	hall be	assessed i	n accordan	ce with the	Company's
"Regulations	for Board Perform	ance Evalu	ation". The	Company'	s remunerat	ion commi	ttee and boa	rd of direc	tors, shall ir	1 accordance	ce with the	Company's	Articles of	Associatio	n, take into a	accour	nt the indi	vidual'	s responsit	oilities, risk	, the time s	pent by the

individual, etc., as well as the reasonable remuneration standard in the industry, both locally and overseas.

Remuneration provided to a director for providing services (such as serving as a non-employed consultant) to any company in the financial report in the most recent fiscal year: None.

Lai-Juh Chen resigned his commission.on August 4, 2021

.

Note1 : Salary expenses recognized under IFRS 2 Share-based Payment, such as employee share subscription warrants, new restricted employee shares, and participation in subscription of stocks in cash capital increase, shall be included in the remuneration.

Note2 : Silergy held re-election of directors during the annual shareholders' meeting on May 27, 2022. After the re-election, director Sophia Tong and independent director Jet Tsai were appointed, and former independent director Shun-hsiung Ko discharged his duties.

Table of remuneration range

	Name of director					
Remuneration range for each Company's director	S	um of first four items (A+B+C+D)	Sur	n of first seven items (A+B+C+D+E+F+G)		
	The Company	All companies in this Financial Report	The Company	All companies in this Financial Report		
Less than NT\$1,000,000	-	Wei Chen, Budong You	-	-		
NT\$1,000,000 (inclusive) to 2,000,000 (not inclusive)	-	Shun-hsiung Ko, Sophia Tong,, Jet Tsai	-	Shun-hsiung Ko, Sophia Tong,, Jet Tsai		
NT\$2,000,000 (inclusive) to 3,500,000 (not inclusive)	-	Jiun-huei Shih, Henry King, Yong-Song Tsai,	-	Jiun-huei Shih, Henry King, Yong-Song Tsai,		
NT\$3,500,000 (inclusive) to 5,000,000 (not inclusive)	-	-	-	-		
NT\$5,000,000 (inclusive) to 10,000,000 (not inclusive)	-	-	-	Wei Chen, Budong You		
NT\$10,000,000 (inclusive) to 15,000,000 (not inclusive)	-	-	-	-		
NT\$15,000,000 (inclusive) to 30,000,000 (not inclusive)	-	-	-	-		
NT\$30,000,000 (inclusive) to 50,000,000 (not inclusive)	-	-	-	-		
NT\$50,000,000 (inclusive) to 100,000,000 (not inclusive)	-	-	-	-		
More than NT\$100,000,000	-	-	-	-		
Total	-	8 people	-	8 people		

(II) Remuneration for general manager and vice presidents:

												Unit: NTS	thousand; tho	usand shares; %
	Salary (A)		ry (A)	Retirement pension (B) Bonuses and special expenses (C) (Note) and special expenses (C) (Note)			Employee's remuneration (D)			Proportion of sum of A, B, C, and D, to NIAT(%)		Whether the person		
Title	Name		All companies		All		All		Company		nies listed in cial Report		All companies	receives remuneration from
		The listed in	The companies Company Financial		The Company	in this Financial Report	Cash	Dividend	Cash	Dividend	The Company	in this	non-subsidiary investments	
Chairman	Wei Chen													
Co-CEO & President	Budong You													
Co-CEO & President	Michael Grimm	-	31,667	-	-	-	4,746	-	-	212	-	-	0.61	None
VP of Asia Sales	Chih-chung Lu													

Note: Salary expenses recognized under IFRS 2 Share-based Payment, such as employee share subscription warrants, new restricted employee shares, and participation in subscription of stocks in cash capital increase, shall be included in the remuneration.

## Table of remuneration range

Domour anotion names for some and manager and vice massidents	Name of the general manager and vice presidents				
Remuneration range for general manager and vice presidents	The Company	All companies in the financial report $(A + B + C + D)$			
Less than NT\$1,000,000	-	-			
NT\$1,000,000 (inclusive) to 2,000,000 (not inclusive)	-	-			
NT\$2,000,000 (inclusive) to 3,500,000 (not inclusive)	-	-			
NT\$3,500,000 (inclusive) to 5,000,000 (not inclusive)	-	-			
NT\$5,000,000 (inclusive) to 10,000,000 (not inclusive)	-	Wei Chen, Budong You, Michael Grimm, Chih-chung Lu			
NT\$10,000,000 (inclusive) to 15,000,000 (not inclusive)	-	-			
NT\$15,000,000 (inclusive) to 30,000,000 (not inclusive)	-	-			
NT\$30,000,000 (inclusive) to 50,000,000 (not inclusive)	-	-			
NT\$50,000,000 (inclusive) to 100,000,000 (not inclusive)	-	-			
More than NT\$100,000,000	-	-			
Total	-	4 people			

- 19 -

(III) Names of managerial officers provided with employee's compensation and state of distribution:

Unit: NT\$	thousand; %
------------	-------------

	Title	Name	Dividend	Cash	Total	Ratio to NIAT	
Pr	Co-CEO & President	Budong You					
	Co-CEO & President	Michael Grimm		488	488	0.01	
nagerial officer	Fellow	Jaime Tseng	-				
ria	VP of Asia Sales	Chih-chung Lu					
	Chief Financial Officer	Shao-wei Chen					

- (IV) Analysis of total remuneration paid to directors, supervisors, general managers, and vice presidents over the past two years by Silergy and all companies listed in the consolidated financial statement as a percentage of NIAT, and descriptions of the policies, standards and packages, procedures for determining remuneration, and relation to operational performance and future risk exposure:
  - 1. Analysis of the total remuneration paid to the Company's directors, supervisors, general managers, and vice presidents by the Company and all companies listed in the consolidated financial statement as a percentage of NIAT:

Unit: NT\$	thousand;	%
------------	-----------	---

				Onit. 1010 thousand, 70	
Item		2021	2022		
Itelli	Amount	As a proportion of NIAT	Amount	As a proportion of NIAT	
NIAT	5,733,776	100.00	6,038,731	100.00	
Total remuneration paid to the Company's directors, supervisors, general managers, and vice presidents by the Company and all companies listed in the consolidated financial statement	55,595	0.97	48,878	0.81	

- 2. Policies, standards and packages, procedures for determining remuneration, and relation to operational performance and future risk exposure:
  - (1) In accordance with Article 129 of the Articles of Association, no more than 2% of the profit before tax shall be set aside as directors' remuneration if there is profit before tax for the year. Directors' remuneration shall be assessed in accordance with the Company's "Regulations for Board Performance Evaluation". The Company's remuneration committee and board of directors, besides referencing the Company's overall operational performance, future risk exposure and development trend in accordance with the Company's Articles of Association, shall also take into account the individual's performance achievement rate and contribution to the Company's performance, as well as the reasonable remuneration standard in the industry, both domestic and overseas. The Company's remuneration committee and board of directors shall review the remuneration system in a timely manner, based on the actual operating conditions and relevant laws and regulations, so as to balance the Company's sustainability and risk control.
  - (2) Remunerations paid to a general manager and vice presidents are determined by the Company's remuneration committee and the board of directors in accordance with the Company's Personnel Charter, based on their position held, contributions to the Company, and their performance.
  - (3) Silergy offers competitive remuneration to attract talents. Performance evaluation indicators for managerial officers include contributions to the Company according the position held. Future business risks and long-term business outcomes are also taken into consideration.

# IV. State of implementation of corporate governance

(I) State of operations of the board of directors

The Company's board of directors has held 8 board meetings in 2022, and the directors' attendance rates are as follows:

Title	Name	Actual attendance	Proxy attendance	Actual attendance rate (%)	Notes
Director	Wei Chen	8	0	100	
Director	Budong You	8	0	100	
Director	Jiun-huei Shih	8	0	100	
Director	Sophia Tong	5	0	100	Elected on May 27, 2022
Independent director	Shun-hsiung Ko	3	0	100	Resigned on May 27, 2022
Independent director	Yong-Song Tsai	8	0	100	
Independent director	Henry King	8	0	100	
Independent director	Jet Tsai	5	0	100	Elected on May 27, 2022

1. Where the proceedings of the board meeting include one of the following circumstances, the date of board meeting, session, topic discussed, opinions of every independent director, and their handling by Silergy, shall be stated:

- (1) Matters included in Article 14-3 of the Securities and Exchange Act: Regulations from Article 14-3 is not applicable since the Company has already established an audit committee. For explanations on matters stipulated in Article 14-5 of the Securities and Exchange Act, please refer to Operations of the Audit Committee (Page 22).
- (2) In addition to the aforementioned motions, other board meeting motions where an independent director expressed a dissenting or qualified opinion that have been recorded or stated in writing: none.
- 2. For recusal of directors due to conflict of interests, the name of the directors, the content of the proposals, reasons for recusal, and participation in voting shall be stated:
  - (1) At the Board meeting held on March 10, 2022, the Company discussed the remuneration of the Directors for 2021. As the amount of Director remuneration involves the amount paid to individual directors, the Chairman consulted the attending directors and agreed to divide them into "Directors" and "Independent Directors" so that they are able to avoid during discussion and voting. The remuneration of "Directors" is approved by the attending "Independent Directors", while the remuneration of "Independent Directors" is approved by the attending "Directors". Other resolutions are approved after the Chairperson consulted all attending directors.
  - (2) In the same meeting, the performance evaluation and bonus for managers in 2021 and the Salary Adjustment in 2022 were discussed. In accordance with Article 13 of the Rules of Procedure of the Board of Directors' Meeting, Directors Wei Chen and Budong You recused themselves from the discussion and resolution of this proposal because they work concurrently as the managers of the Company. The remaining directors elected independent director, Yung-Sung Tsai, to act as proxy of the chairperson. This proposal was approved as presented after consulting the rest of the directors at present by the chairperson.
- 3. Board of directors' self-evaluation (or peer evaluation) cycles and periods, scope, method and content; and how the board performance evaluation has been conducted:

Evaluation cycle	Evaluation period	Evaluation scope	Evaluation methods	Evaluation content
Executed every year.	Evaluate the performance of the board of directors for the period from January 1, 2022	The Company's board evaluation scope covers the evaluation	Methods of evaluations include the internal evaluation of the board, self-evaluation by	(1) Participation in the operation of the company; improvement of the quality of the board of directors' decision making; composition and structure of the board of directors; election and continuing education of

Silergy has established an Audit Committee and a Salary and Remuneration Committee. Refer to Pages 22 and 32 for the activities of the committees.

#### (II) State of operations of audit committee

The Company has set up an audit committee, which is composed of the entire number of independent directors, to assist the board of directors in fulfilling its duties in supervising the Company in accounting, audit, and financial report review, and evaluate the effectiveness of the internal control. The Company's audit committee held 6 meetings in 2022, and the following describes the independence directors' attendance, main job scope and state of operations

Title	Name	Actual attendance	Proxy attendance	Actual attendance rate (%)	Notes
Independent director	Shun-hsiung Ko	3	0	100	Resigned on May 27, 2022
Independent director	Yong-Song Tsai	6	0	100	
Independent director	Henry King	6	0	100	
Independent director	Jet Tsai	3	0	100	Appointed on May 27, 2022

1 Key tasks for Silergy's Audit Committee for the year: (1) review financial report, (2) assess the effectiveness of internal control, (3) appoint certified public account, (4) CPA provides independent assessment on audit and non-audit services, (5) amend handling procedures for financial or operational actions of material significance, such as acquisition or disposal of assets, extension of monetary loans to others, or endorsements or guarantees for others, (6) review material asset, monetary loan, endorsement, or provision of guarantee transactions.

- 2 Vhere the proceedings of the audit committee meeting include one of the following circumstances, the date of meeting, session, and motion of the board meeting, resolutions of the audit committee, and Silergy's handling of the comments shall be stated:
  - Items listed in Article 14-5 of the Securities and Exchange Act: Items listed in Article 14-5 of the Securities and Exchange Act shall be subject to the consent of one-half or more of all audit committee members and be submitted to the board of directors for a resolution. The details are in the Annual Report's III. Corporate Governance Report, Material Resolutions of Shareholders Meeting and Board of Directors Meeting (Pages 44 - 47).
  - (2) In addition to the aforementioned motions, other motions not passed by the audit committee but passed by at least two-thirds of the votes of the entirety of the board of directors: none.
- 3 For the implementation and state of the independent director's recusal on conflict of interest, describe the director's name, contents of the motion, reasons for the required recusal, and participation in the voting process: none.
- 4 Communication between the independent director and the internal audit manager or certified public accountant (shall include material matters, methods, and results of communication on the finances and state of business of Silergy):
  - (1) Silergy convenes regular audit committee meetings every quarter. Where necessary, the certified public

accountant, audit manager, and relevant managers are invited to the meeting.

- (2) The internal audit manager regularly submits audit reports to each independent director for review. During the quarterly audit committee meeting, report on the implementation of internal audits and operations of the internal control system (ICS) for the quarter is presented. The manager may also convene a meeting where there is a major non-conformity.
- (3) Silergy convenes regular audit committee meetings to communicate and discuss with the certified public accountants, the review and assessment results of the quarterly financial statements, and compliance of the laws and regulations.
- (III) The state of the Company's implementation of corporate governance, any departure of such implementation from the Corporate Governance Best-Practice Principles for TSEC/TPEx Listed Companies, and the reason for any such departure.

				State of implementation	Departure of such implementation from the	
	Item		No	Summary	Corporate Governance Best-Practice Principles for TSEC/TPEx Listed Companies, and the reason for any such departure	
1.	Does the company establish and disclose the Corporate Governance Best-Practice Principles" based on "Corporate Governance Best-Practice Principles for TWSE/TPEx Listed Companies"?		V	The Company has not established Corporate Governance Best Practice Principles. However, it upholds key principles such as safeguarding the shareholders' rights, enhancing the functions of the board of directors, establishing the functions of an independent director, respecting the rights of stakeholders, and improving information transparency based on essential elements for corporate governance best practices principles of listed companies, and implemented the following corporate governance rules: Rules of Procedure for Board of Directors Meetings, Remuneration Committee Charter, Management Regulations for Handling Major Internal Information and Prevention of Insider Trading, Responsibilities and Rules for independent directors, and Procedures and Implementation Guidelines for Best Practice Principles for Ethical Corporate Management. Key information of Silergy is disclosed according to relevant rules, while financial information is disclosed regularly. The board of directors also refers to the responsibilities and authorities granted by the shareholders to guide corporate management strategies and supervise the management of the corporate governance organization.	No major gaps.	
	Equity structure and shareholders' rights of the company Did the company establish an internal procedure for handling shareholder proposals, inquiries, disputes, and litigations? Are such matters handled according to the	V		<ol> <li>Silergy has established a spokesperson system and has appointed a spokesperson and a deputy spokesperson to handle shareholder recommendations, doubts, disputes, and litigations to safeguard the</li> </ol>	No major gaps.	
(II)	internal procedure? Did the company maintain a register of major shareholders	V		shareholders' rights. (II) Silergy constantly monitors shareholding conditions of its directors,	No major gaps.	

	State of implementation			Departure of such implementation from the	
Item		Yes No Summary		Corporate Governance Best-Practice Principles for TSEC/TPEx Listed Companies, and the reason for any such departure	
with controlling power as well as a register of persons exercising ultimate control over those major shareholders?			managerial officers, and major shareholders holding more than 10% of the shares.		
(III) Did the company establish and enforce risk control and firewall systems with its affiliates?	v		<ul> <li>(III) Silergy has established relevant control measures in its internal control system (ICS) and Regulations for Financial Transactions with Related Parties,</li> </ul>	No major gaps.	
III. Composition and responsibilities of the board of			,		
directors: (I) Has a policy of diversity been established and implemented for the composition of the board of directors?	V		<ol> <li>The Company stated in the Regulations for Election of Directors and Independent Directors", that composition of Board members shall be diversified. Corresponding diversity policies shall be formulated in accordance with its own operations, type of business, and development requirements, including but not limited to the following two standards:</li> <li>I.Basic requirements and values: Gender, age, nationality, and culture.</li> <li>Professional knowledge and skills: professional background (such as law, accounting, industry, finance, marketing, or technology), professional skills, and industry experience.</li> <li>All members of the board shall have the necessary knowledge, skills, and experience to perform their duties, and the Board of Directors shall possess the following abilities:</li> <li>(1)The ability to make operational judgments.</li> <li>(2)Accounting and financial analysis ability.</li> <li>(3)Management administration ability.</li> <li>(4)Crisis management ability.</li> <li>(5)Knowledge of the industry.</li> <li>(6)An international market perspective.</li> <li>(7)Leadership ability.</li> <li>(8)Decision-making ability.</li> <li>The Board of Directors of the Company shall consider adjusting its composition based on the results of performance evaluation.</li> <li>The Board members currently comprise seven directors, including three independent Directors, aged between 45 and 70. The nationality, industry experience, and profession of the individual directors are set out on page 13-14 of the Annual Report.</li> </ol>		

			State of implementation	Departure of such
Item	Yes	No	Summary	implementation from the Corporate Governance Best-Practice Principles for TSEC/TPEx Listed Companies, and the reason
				for any such departure
<ul> <li>(II) In addition to salary and remuneration committee and audit committee established according to law, has the company voluntarily established other functional committees?</li> <li>(III) Did the company stipulate</li> </ul>	V	V	<ul> <li>(II) Silergy has established a remuneration committee and audit committee in accordance with the relevant laws, and will form other functional committees according to actual requirements and legal regulations.</li> <li>(III) Silergy has established "Regulations for</li> </ul>	No major gaps. No major gaps.
(III) Did the company stipulate regulations for performance evaluation of the board, and its evaluation method, and conduct performance evaluation on a yearly basis; and submit the results of performance assessments to the board of directors and use them as reference in determining compensation for individual directors, their nomination and additional office term?			<ul> <li>(III) Silergy has established "Regulations for Board Performance Evaluation" which was passed on November 14, 2016. Since 2016, self-evaluation questionnaire on performance are given to all directors at the end of every year. In addition to evaluating the overall operations of the board of directors, every director is also required to review their own performance. Evaluations for the entire Board of Directors include the following five dimensions:</li> <li>1.Participation in the operation of the Company.</li> <li>2.Improving Board of Directors' decision-making.</li> <li>3.Composition and structure of the Board of Directors.</li> <li>4.Elections and continuous training of the directors.</li> <li>5.Internal control.</li> <li>Self-evaluation of director performance shall comprise at least the six following dimensions:</li> <li>1.Knowledge of corporate objectives and mission.</li> <li>2.Knowledge of the director's responsibilities.</li> <li>3.Level of participation in corporate operations.</li> <li>4.Internal relationships and communications.</li> <li>5.Director's professionalism and continuous training.</li> <li>6.Internal control.</li> <li>Evaluations for functional committee include the following five dimensions:</li> <li>1.Participation in the operation of the Company.</li> <li>2.Awareness of the duties of the functional committee.</li> <li>3.Improvement of quality of decisions made by the functional committee and election of its members.</li> <li>5.Internal control.</li> </ul>	No major gaps.

			State of implementation	Departure of such implementation from the	
Item		No	Summary	Corporate Governance Best-Practice Principles for TSEC/TPEx Listed Companies, and the reason for any such departure	
(IV)Did the company regularly implement assessments on the independence of the certified public accountants?	V		<ul> <li>unit conducts analysis in accordance with the above methods, submits the results to the board of directors, and proposes recommendations for improvements. The results of performance evaluation can serve as the basis of reference for the election or nomination of directors, and the results of performance evaluation of individual directors can serve as the basis of reference for determining their individual salary and remuneration. The preceding rules and evaluation results are disclosed on the Company's website.</li> <li>The results of 2022 Board of Directors' performance evaluation are as follows:</li> <li>1.Board performance scored 99 points (maximum 100 points).</li> <li>2.Self-evaluation by individual board members scored 4.85 (maximum 5.00 points).</li> <li>3.Self-evaluation by the Audit Committee scored 4.98 (maximum 5.00 points).</li> <li>(IV)The financial department of Silergy implements a self-evaluation results in 2022 were reported to the audit committee and board of directors on March 9, 2023 for review, and were approved. Silergy's finance department evaluated CPA Ming-Yen Chien and CPA Chun-Hung Chen of Deloitte Taiwan, and both conform to the standards of independence established by Silergy and are capable of serving as CPA of Silergy</li> </ul>		
(IV)Did the company stipulate internal rules that prohibit company insiders from trading securities using information not disclosed to the market?	V		<ul> <li>Specific Companies, and Groups according to relevant laws.</li> <li>(IV)Silergy has stipulated Regulations for Handling Major Internal Information and Prevention of Insider Trading, prohibiting company insiders from trading securities using information not disclosed to the market.</li> </ul>	No major gaps.	

				State of impleme	entation	Departur	e of such ion from the
	Item		No	Summary		Corporate Governance Best-Practice Principles for TSEC/TPEx Listed Companies, and the reason for any such departure	
Note 1: Ev	aluation standards for the	indepo	enden	ce of certified public a Silergy Cor			
	2022 Evaluat	ion of	Certi		nt, and Performance Eval	luation Form	
Item	Spec	Specific indicator			Evaluation standard	Score	Notes
1. Inde	ependence indicator:						
1	Whether the CPA has di		r mate	erial indirect	If No, 5 points; if Yes,	0 5	
	financial interest in the o			·	point		
2	Whether the CPA has in client		-		If No, 5 points; if Yes, point	0 5	
3	Whether the CPA has as director, managerial off	icer or	key p	personnel of the	If No, 5 points; if Yes, point	0 5	
4	client, and has left the p Whether the CPA's nam				If No, 5 points; if Yes,	0 5	
5	(declaration) Whether the CPA and all hold shares in the alignt	ll men	nbers	of the audit team	point If No, 5 points; if Yes, point		
6	Whether there is loan of	hold shares in the client Whether there is loan of money between the CPA and				0 5	
7	client Whether there is co-investment or sharing of interest				point If No, 5 points; if Yes,	0 5	
8	between the CPA and client Whether the CPA assumes a regular job with the client,				point If No, 5 points; if Yes, point	0 5	
	and receives a fixed sala Whether the CPA receiv	d salary receives any business related			If No, 5 points; if Yes,	0 _	
9	commission	-			point If No, 5 points; if Yes,	5	
10	more than 7 years	ether the CPA's audit tenure has not been rotated for re than 7 years				5	
	Sul	ototal	(Inde	pendence indicator)		50	
comp numb gover appro appoi gover charg affair to fur requin by din assist super comp relatin share accor minut	the TWSE/TPEx listed any have an adequate er of corporate nance personnel with priate qualifications, and nt a chief corporate nance officer to be in e of corporate governance s (include but not limited nishing information red for business execution rectors and supervisors, ing directors and visors with legal liance, handling matters ng to board meetings and holders meetings ding to laws, producing es of board meetings and holders meetings, etc.)?		V	Silergy has not alloca of corporate governa appropriate qualifica the Company's corpo- matters. However, it such as safeguarding rights, enhancing the of directors, establish independent director of stakeholders, and transparency based of corporate governance principles of listed co- implemented the foll governance rules: Ru Board of Directors M Committee Charter, T Regulations for Hand Information and Prev Trading, Responsibil independent director Implementation Guid Principles for Ethica Management. Key in	ince personnel with tions to be in charge of orate governance upholds key principles the shareholders' functions of the board hing the functions of an respecting the rights improving information on essential elements for e best practices ompanies, and lowing corporate ales of Procedure for Meetings, Remuneration Management dling Major Internal vention of Insider lities and Rules for s, and Procedures and delines for Best Practice	No major ga	ps.

		State of implementation			Departure of such
	Item		No	Summary	implementation from the Corporate Governance Best-Practice Principles for TSEC/TPEx Listed Companies, and the reason for any such departure
s l e s s c c c c c c c c v v v	Has the company established a communication channel with stakeholders (including but not imited to shareholders, employees, customers, and suppliers)? Has a stakeholders' area been established in the company's website? Are major corporate social responsibility (CSR) topics that the stakeholders are concerned with addressed appropriately by the company?	V		The board of directors also refers to the responsibilities and authorities granted by the shareholders to guide corporate management strategies and supervise the management of the corporate governance organization. The personnel or unit will also be in charge of relevant matters as required in the future. Silergy has appointed responsible personnel exclusively to handle matters related to stakeholders, including financial institutions and other creditors, employees, customers, suppliers, and related parties of corporate interest, and to maintain open communication channels. Silergy has also appointed a spokesperson and a deputy spokesperson as a contact window for communicating with external parties and provide appropriate responses to relevant matters.	No major gaps.
VI. H F s r r	Has the company delegated a professional shareholder services agent to handle matters of shareholders' meeting?	V		Silergy has delegated the responsibility of handling matters related to shareholders' meetings to the shareholders affairs department of Yuanta Securities.	No major gaps.
(I) I v c	Information disclosure Did the company establish a website to disclose information on financial operations and corporate governance?	V		(I) Silergy has complied with relevant laws to disclose finance related matters and material information on the Market Observation Post System (MOPS). Silergy has also established a special area for shareholders' interaction on its official Chinese and English website (http://www.silergy.com) to promptly disclose corporate information.	No major gaps.
r a c c i i s s c i i	Did the company adopt other means of information disclosure (such as establishing an English language website, delegating a professional to collect and disclose company nformation, implement a spokesperson system, and disclosing the process of nvestor conferences on the company website)?	V		<ul> <li>(II) Silergy has appointed personnel in charge of collecting corporate information and disclosure of material events (email: IR@silergy.com). It has also appointed a spokesperson and deputy spokesperson system according to law; while holding investors' conference, information related to the conference is uploaded to the corporate website and the Market Observation Post System (MOPS); the relevant material information is readily available on MOPS.</li> </ul>	No major gaps.
r r t	Did the Company publish and report its annual financial report within two months after the end of the accounting year, and publish and report its financial reports for the first,		V	<ul> <li>available on MOPS.</li> <li>(III) Though the Company has not published and reported its annual financial report within two months after the end of the accounting year, it has published and reported its financial reports for the first, second and third</li> </ul>	No major gaps.

			State of implementation	Departure of such
Item	Yes	No	Summary	implementation from the Corporate Governance Best-Practice Principles for TSEC/TPEx Listed Companies, and the reason for any such departure
second and third quarters as well as its operating status for each month before the specified deadline?			quarters as well as its operating status for each month before the specified deadline.	
VIII.Has the company provided important information to enable better understanding of the state of corporate governance (including but not limited to employees' rights, employee care, investor relations, supplier relations, stakeholders' rights, progress of training of directors and supervisors, risk management policy and state of implementing risk impact standards, state of implementing customer policies, and the company's purchase of liability insurance for its directors and supervisors)?	V		<ul> <li>(I) Employees' rights: To safeguard the employees' rights, Silergy has established an employees' manual and corporate welfare policy, clearly stating the employees' rights, obligations, and welfare.</li> <li>(II) Employee care: Silergy provides social insurance according to relevant laws of the local government to safeguard employees' interests. Silergy also holds meal gatherings, tours, and other activities every now and then to improve employees' physical and mental well-being.</li> <li>(III) Investor relations, supplier relations, and stakeholder relations: Silergy maintains an open communication channel with its investors, suppliers, and stakeholders to safeguard their legal rights and interests.</li> <li>(IV) Supplier relations: Silergy has maintained a positive relationship with its suppliers.</li> <li>(V) Stakeholder relations: Stakeholders can communicate and make recommendations to Silergy to safeguard their legal rights.</li> <li>(VI) Director's training: Directors of Silergy participate in various professional training courses (Note 2).</li> <li>(VII) Director recusal on conflict of interest: For restrictions and recusals of directors in conflict of interest, Silergy has stipulated clear rules and incorporated the rules in the Board Meeting Rules.</li> <li>(VIII)Risk management policy and risk assessment standards, and implementation thereof: Silergy has established internal control systems (ICS) and internal management rules according to relevant laws, and implemented various risk management and assessment according to relevant systems and rules to reduce and prevent any possible risks.</li> <li>(IX) State of implementation of customer policies: There is a dedicated department to address customer queries and provide channel for complaint.</li> <li>(X) Liability insurance for the directors:</li> </ul>	No major gaps.

			State of implementation	Departure of such implementation from the
Item	Yes	No	Summary	Corporate Governance Best-Practice Principles for TSEC/TPEx Listed Companies, and the reason for any such departure
			Silergy has purchased liability insurance for every director. The status of payment for liability insurance premium for the directors has been reported at the board meeting held on December 22, 2022	

Name	Training date	Organizer	Course title	Training hour
W . CI	2022 07 21	Taiwan Corporate	From CSR to ESG: Corporate Management Mindset	3
Wei Chen	Wei Chen 2022.06.21	Association Associatio Association Association Association Association Associa		3
		Taiwan Corporate	From CSR to ESG: Corporate Management Mindset	3
Budong You 2022.06.21	Governance Association	Suggestions on ESG Directions for Company Improvement	3	
		Taiwan Corporate	From CSR to ESG: Corporate Management Mindset	3
Jiun-huei Shih	2022.06.21	Governance Association	Suggestions on ESG Directions for Company Improvement	3
		Taiwan Corporate	From CSR to ESG: Corporate Management Mindset	3
Sophia Tong 2022.06.21	Governance Association	Suggestions on ESG Directions for Company Improvement	3	
Yong-Song Tsai 2022.06.21	Taiwan Corporate	From CSR to ESG: Corporate Management Mindset	3	
	2022.06.21	Governance Association	Suggestions on ESG Directions for Company Improvement	3
		Taiwan Corporate	From CSR to ESG: Corporate Management Mindset	3
Henry King	2022.06.21	Governance Association	Suggestions on ESG Directions for Company Improvement	3
			The Applicability of the Cyber Security Management Act under the Threat of Ransomware	3
		Securities & Futures Institute	Benefits of Circular Economy and Its Business Models	3
Jet Tsai 2021.05.12			Foundry and Advanced Packaging Technologies and Supply Chain Business Opportunities	3
	2021.05.12	Taiwan Corporate Governance	Advanced Case Study on Audit Committee Practices: Mergers and Acquisitions Review and Responsibilities of Directors	
		Association	From CSR to ESG: Corporate Management Mindset	3
			Suggestions on ESG Directions for Company Improvement	

			State of implementation	Departure of such implementation from the		
				Corporate Governance		
Item	Yes			Best-Practice Principles for		
		No	Summary	TSEC/TPEx Listed		
				Companies, and the reason		
				for any such departure		
IX. Describe improvements made acc	cordin	g to th	ne corporate governance assessment made in t	the latest fiscal year by		
	the Corporate Governance Center of the Taiwan Stock Exchange Corporation (TWSE), and provide priority					
improvements and measures to be taken for improvements that have yet to be carried out. (not required as the						
Company is not an assessed company)						
None.						

(IV) Composition, duties, and operations of the remuneration committee:

To enhance corporate governance and to establish a comprehensive remuneration system for the directors and managerial officers, Silergy has established a remuneration committee on March 29, 2013, and appointed three independent directors to serve as the members of the first committee, with the duration of a service term similar to that of a director on the board of directors.

1. Information on members of the current remuneration committee

				March 31, 2023
Identity	Condition	professional qualifications and experience	Compliant to the requirements of independence	Number of salary and remuneration committee memberships concurrently held in other public companies End of this section
Chairperson Independent Director	Yong-Song Tsai			1
Independent Director	Henry King	Refer to Directors info 15) of the Annual Rep		3
Independent Director	Jet Tsai			2

- 2. State of operations of the remuneration committee
  - (1) Silergy has a remuneration committee composed of three members.
  - (2) Term of current committee members: From May 27, 2022 to May 26, 2025, the remuneration committee has convened two meetings in 2022. The following outlines the qualifications of the committee members and their attendance:

Title	Name	Actual attendance	Proxy presence	Actual attendance rate (%)	Notes
Convener	Yong-Song Tsai	2	0	100	
Committee member	Shun-hsiung Ko	1	0	100	Resigned on May 27, 2022
Committee member	Henry King	2	0	100	
Committee member	Jet Tsai	1	0	100	Appointed on May 27, 2022

Other items that shall be recorded:

- 2. The 7th meeting of the 3rd Remuneration Committee was held on March 10, 2022 to discuss employee and director remuneration, managerial officers' performance evaluation and remuneration, managerial officers annual remuneration, and employee equity incentive plan. The 1st meeting of the 4rd Remuneration Committee was held on December 22, 2022 to report the remuneration for Dierctors, general manager and vice presidents. All resolutions in the abovementioned meetings were approved by the attending committee members and submitted to the Board of Directors for discussion and approval.
- 3. If the board of directors chooses not to adopt or revise the recommendations proposed by the remuneration committee, the date of the board meeting, session, contents discussed, results of board resolutions, and how the Company handle the opinions of the remuneration committee shall be described in detail: none.
- 4. Where resolutions of the remuneration committee include dissenting or qualified opinion which is on record or stated in a written statement, the date of remuneration committee meeting, session, contents discussed, opinions from every member, and how the members' opinions are handled, shall be described in detail: none.

<sup>1.</sup> The duty of the Company's remuneration committee is to professionally and objectively evaluate the remuneration policy and system for the Company's directors and managerial officers, and make recommendations to the board of directors, to be used as reference for their decision making. The scope of duties include regular review of the Company's Remuneration Committee Charter and propose amendment recommendations, establish and conduct review on performance evaluation standards of the Company's directors, supervisors and managerial officers, set annual and long-term performance targets, establish remuneration policies, system, standard and structure, regularly evaluate the performance target achievement of the Company's directors, supervisors and managerial, and set the individual's remuneration content and quantity based on the results from the performance evaluation standards.

#### (V) Implementation Status of Promoting Sustainable Development and Deviations from "Sustainable Development Best Practice Principles for TWSE/TPEx Listed Companies" and Reasons

				Deviations from
Promotion Item	Yes	No	Implementation Status Abstract Explanation	"Sustainable Development Best Practice Principles for TWSE/TPEx Listed Companies" and Reasons
i. Does the company established a governance structure to promote sustainable development and establish an exclusively (or concurrently) dedicated unit to promote sustainable development, which is authorized by the board of directors to be handled by senior management, and reports to the board of directors for its development?		V	i. Although the Company has not yet established an exclusively (or concurrently) dedicated unit to promote sustainable development, it has formed an ESG management team and completed a preliminary ESG report to disclose non-financial information about the Company.	None.
ii. Does the company assess environmental, social and governance (ESG) risks associated with its operations based on the principle of materiality, and establish related risk management policies or strategies? (Note 2)	V		<ul> <li>ii. The Company emphasizes the rapid changes in the external environment and enhances the effectiveness of decision making and corporate value by identifying and managing risks, and measuring and analyzing the short-, medium- and long-term impacts of each risk-oriented factor on the Company. The Company follows the Business Continuity Management (BCM) framework to identify risks in R&amp;D, production and operation, human resources, finance, intellectual property, and laboratory stability, and also emphasizes risk management for climate change and information security. The Company classifies risks into three categories: low, medium and high, and formulates response strategies and action plans for high-risk items to reduce the possibility of operational disruption and improve responsiveness. In addition, the Company continuously verifies the effectiveness of internal control systems in controlling potential risks through the implementation of the audit program, and regularly reports the audit results to the Audit Committee and the Board of Directors for further discussion and determination of response strategies for significant risks, and reviews budgets and related resources.</li> </ul>	
<ul> <li>iii. Environmental issues</li> <li>(1) Does the company establish proper environmental management systems based on the characteristics of their industries?</li> </ul>	V		<ol> <li>The Company is committed to improving the efficiency of resource utilization and using reclaimed materials with low impact on the environment, so that</li> </ol>	None.

			Implementation Status	Deviations from
Promotion Item	Yes	No	Abstract Explanation	"Sustainable Development Best Practice Principles for TWSE/TPEx Listed Companies" and Reasons
(2) Does the company endeavor to utilize all resources more efficiently and use renewable materials which have low impact on the environment?	V		<ul> <li>the earth's resources can be used sustainably. For environmental management, the Company adopts the principles of "prevention first", "combination of prevention and control", and "comprehensive governance"; and it is committed to implementing environmental-friendly, energy-saving, and carbon-reducing actions; and it implements the principles of "pollutant discharge under certain standard" and "total amount control of pollutant". In addition, the Company has established internal management system in accordance with ISO 14001 Environment Management Structure. Such system includes the following items:</li> <li>1. Collect and evaluate adequate and timely information on the impact of business activities on the natural environment.</li> <li>2. Establish measurable environment sustainability goals and regularly review the sustainability and relevance of their development.</li> <li>3. Establish specific plans, action plans, or other implementation measures, and regularly review the operational performances.</li> <li>(2) The Company implements environmental management system. In accordance with the international standard ISO 14001 environmental management system.</li> <li>2. The Company implements green design for products and processes to enable the compliance of both products and service outsourcers with environmental-friendly requirements.</li> <li>2. The Company complies with government requirements to recycle or treat the "three wastes" generated in production and life.</li> <li>3. The Company recycles water resources and regularly checks for water leaks in the headquarters building.</li> </ul>	None.

				Implementation Status	Deviations from
	Promotion Item	Yes	No	Abstract Explanation	"Sustainable Development Best Practice Principles for TWSE/TPEx Listed Companies" and Reasons
		V		<ul> <li>4. The Company inspects the sewage and septic tanks of the headquarters building quarterly and cleans them no less than twice a year; and in addition, we conduct oil-water separation through separation tank, discharge to the sewage pipe, and then ensure that the standards are met before discharging into the municipal pipe.</li> <li>5. For strong acid test laboratories, the Company sets up waste gas treatment equipment to prevent volatile gases from polluting the environment or producing odors and to avoid environmental pollution or odor nuisance incidents.</li> <li>6. The Company sets up noise reduction, sound insulation, anti-vibration measures to resolve issue of the headquarters building prone to noise and vibration.</li> <li>7. The Company sets up exhaust vent for the warehouse, garage, personnel intensive places, and the exhaust gas is discharged through the shaft and out from the roof covering.</li> </ul>	
(3)	Does the company evaluate the potential risks and opportunities in climate change with regard to the present and future of its business, and take appropriate action to counter climate change issues?	V		(3) Being well aware of the impact of global climate change, the Company continues to optimize its internal energy management, compile statistics on greenhouse gas emissions, and formulate measures to save energy, and reduce carbon, and greenhouse gas emissions, and promote them accordingly in order to reduce the impact of its business activities on climate change.	None.
(4)	Does the company take inventory of its greenhouse gas emissions, water consumption, and total weight of waste in the last two years, and implement policies on energy efficiency and carbon dioxide reduction, greenhouse gas reduction, water reduction, or waste management?	V		<ul> <li>(4) The Company's most recent statistical data and scope of information for the following items:</li> <li>1. Greenhouse gas: The Company's main energy use in its business activities is electricity, with total greenhouse gas emissions of 2757.58 metric tons of CO2e in 2021 and 3246.34 metric tons of CO2e in 2022 from its Hangzhou headquarter.</li> <li>2. Water consumption: The actual annual water</li> </ul>	None.

	Implementation Status				Deviations from		
Promotion Item	Yes	No	Abstract Explanation				"Sustainable Development Best Practice Principles for TWSE/TPEx Listed Companies" and Reasons
				nption of Ha			
				arters in 202		81 m3,	
				22 is 17608 i	m3.		
			3. Waste:	lid waste cen	trolized	I	
				ng rate reach			
				nd 2022. Sta			
			disposa	al method:			
			Region	Disposal	2021	2022	
				method Incineration	(Tons) 261.4	(Tons) 277.9	
			Headquarter at	Recycle	7.5	8	
			Hangzhou	Physical	172.4	183.3	
				treatment			
				ouse gas red		water	
				on or other v ement policio			
				Company's n		rov use	
				business act			
				ricity. Its ene			
			meas	ures:		-	
				he curtain w		ade of	
				eat-insulating		1 0	
				aterials; the OW-E insula			
				e exterior wa			
				uipped with			
				easures.			
				dopt solar fl			
				ollectors for			
				dopt LED li			
			. ,	se segmente dopt air-con			
				onsumption of		genergy	
				Company for		L	
			conse	ervation and	protecti	on to	
				nce water res			
				ency, strengt			
				gement of w rocess, and i			
				ation efficien		5 water	
				oving the sys			
			imple	ementing res	ponsibil		
				ly controlling			
				int of water u			
				ecurity of wa while, we po			
				g slogans at			
				y points and			
				consumptio			
			enhar	nce water-sav	ving rate	e.	
				Company's w			
				ed into three			
				ecyclable so			
				lable solid w dous solid w			
	1		nazal	aous soliu W	usic. 11	uzaruous	

			Implementation Status	Deviations from
Promotion Item	Yes	No	Abstract Explanation	"Sustainable Development Best Practice Principles for TWSE/TPEx Listed Companies" and Reasons
iv. Social issues (1) Does the company formulate appropriate management policies and procedures according to relevant regulations and the International Bill of Human Rights?	V		<ul> <li>wastes are regularly treated by a qualified waste disposal and treatment company.</li> <li>All floors of the building are equipped with sorting bins, which are collected and handled by the property. The logistics department supervises and inspects the collection, sorting, storage and handling of solid waste every month.</li> <li>(1) Non-recyclable solid waste every month.</li> <li>(2) Recyclable solid waste and household waste.</li> <li>(2) Recyclable solid waste includes metal parts, waste cardboard boxes, waste wooden boxes, waste paper, etc.</li> <li>(3) Hazardous waste includes used fluorescent tubes, used ink cartridges, toner cartridges, and electronic waste.</li> <li>(1) The Company has established appropriate management policy and procedures to fulfill its responsibility of protecting human rights, which includes the following.</li> <li>1. Present a corporate human rights policy or statement.</li> <li>2. Evaluate the impact of the Company's operational activities and internal management on human rights, and establish procedures to deal with them accordingly.</li> <li>3. Periodically review the effectiveness of corporate human</li> </ul>	None.
(2) Does the company have reasonable employee benefit measures (including salaries, leave, and other benefits), and do business performance or results reflect on employee salaries?	V		<ul> <li>rights policies or statements.</li> <li>4. The procedures for dealing with the interested parties are disclosed when human rights violations are involved.</li> <li>(2) The Company has established management rules such as "Regulations Governing Performance Appraisal", "Regulations Governing Employee Rewards and Punishments", "Training Management Regulations", "Attendance Management Regulations", "Regulations Governing Employee Compensation", "Regulations Governing Employee Benefits and Services" and "Employee Handbook"</li> </ul>	None.

			Implementation Status	Deviations from
Promotion Item	Yes	No	Abstract Explanation	"Sustainable Development Best Practice Principles for TWSE/TPEx Listed Companies" and Reasons
			to appropriately reflect the performance or results of operations in the compensation of employees. The Company shall set aside a maximum of 20% and a minimum of 8% of the Company's pre-tax profit as employee compensation (including the Company's employees and/or employees of affiliated companies) if the Company has pre-tax profit for the year as specified in the Articles of Incorporation.	
(3) Does the company provide a healthy and safe working environment and organize training on health and safety for its employees on a regular basis?	V		(3) The Company attaches great importance to workplace safety and aims to create a safe and healthy working environment for employees and contractors with zero workplace injuries, including the provision of necessary health and first aid facilities, and is committed to reducing the hazards to employee safety and health in order to prevent occupational disasters. The Company also provides regular safety and health education and training to all employees as well as annual health checkups for all employees.	None.
(4) Does the company provide its employees with effective career development and training sessions?	V		<ul> <li>(4) The Company has arranged suitable development plans for different types of employees to improve the ability and experience of our employees, and maintain our long-term competitive advantage. 100% of our employees have received corresponding education and training as follows:</li> <li>1. For new graduates/new employees (including part-time and contracted employees), the Company provides on-the-job training and basic work skills training</li> <li>2. For current employees, the Company provides both technical and managerial paths with reference to their career planning and development direction, and further design vocational training according to their stage, which is based on the framework of "basic general knowledge", "core competencies" and "professional competencies" to provide suitable training courses.</li> </ul>	None.
(5) Do the company's products and services comply with relevant laws and international standards in relation to customer health and safety, customer privacy, and	V			None.

			Implementation Status	Deviations from		
Promotion Item	Yes	es No Abstract Explanation		"Sustainable Development Best Practice Principles for TWSE/TPEx Listed Companies" and Reasons		
marketing and labeling of products and services, and are relevant consumer protection and grievance procedure policies implemented?			environments comply with security implementation standards, and strictly enforces information security policies and customer privacy protection measures to protect the Company's trade secrets and customer information from leakage. As for the health and safety of customers, marketing and labeling of products and services, the Company follows the relevant laws and regulations and international standards, and a special department is responsible for customer inquiries and complaint channels.			
(6) Does the company implement supplier management policies, requiring suppliers to observe relevant regulations on environmental protection, occupational health and safety, or labor and human rights? If so, describe the results.	V		<ul> <li>(6) The Company has established a supplier management policy that requires suppliers to comply with relevant regulations on environmental protection, occupational safety and health, or labor rights, and evaluate whether their suppliers have a record of environmental and social impacts before engaging in business transactions to avoid transactions with those in conflict with the CSR policy.</li> </ul>	None.		
v. Does the company reference internationally accepted reporting standards or guidelines, and prepare reports that disclose non-financial information of the company, such as corporate social responsibility reports? Do the reports above obtain assurance from a third party verification unit?		V	The Company has not yet prepared a sustainability report, but has formed an ESG management team and completed a preliminary ESG report to disclose non-financial information about the Company. Preparation of sustainability reports will be carried out in the future according to actual needs and legal regulations.	None.		
unit?         vi. If the company has its own code of conduct for sustainable development in accordance with the "Sustainable Development Best Practice Principles for TWSE/TPEx Listed Companies", please describe the deviations of its implementation from the Best Practice Principles: The Company has not yet established Sustainable Development Best Practice Principles, but has formed an ESG management team and completed a preliminary ESG report to disclose non-financial information about the Company. However, in order to fulfill our social responsibility, the Company has done its part from time to time in environmental protection, social contribution, social service, social welfare, consumer rights, human rights, safety and health, and other social responsibility activities.         vii. Other important information to facilitate a better understanding of the status of sustainable development practices: None.						

(VI) Fulfillment of Ethical Corporate Management and Deviations from the "Ethical Corporate Management Best Practice Principles for TWSE/GTSM Listed Companies" and Reasons

			Implementation Status	Deviations from the "Ethical Corporate
Evaluation Item	Yes	No	Abstract Explanation	Management Best Practice Principles
<ul> <li>i. Establishment of ethical corporate management policies and programs</li> <li>(1) Does the company have a Board-approved ethical corporate management policy and stated in its regulations and external correspondence the ethical corporate management policy and practices, as well as the active commitment of the Board of Directors and management towards enforcement of such policy?</li> </ul>	V		(1) The Company has established "Procedures for Ethical Management and Guidelines for Conduct", which is approved by the Board of Directors. It is clearly stated in these Procedures that the Company's directors, officers, employees or persons with substantial control over the Company are prohibited from offering, promising, requesting or accepting, directly or indirectly, any improper benefits or committing other dishonest acts such as breach of good faith, wrongfulness or breach of fiduciary duty, in the course of engaging in business conduct with the intent to obtain or maintain benefits.	None.
<ul> <li>(2) Does the company have mechanisms in place to assess the risk of unethical conduct, and perform regular analysis and assessment of business activities with higher risk of unethical conduct within the scope of business? Does the company implement programs to prevent unethical conduct based on the above and ensure the programs cover at least the matters described in Paragraph 2, Article 7 of the Ethical Corporate Management Best Practice Principles for TWSE/TPEx Listed Companies?</li> </ul>	V		<ul> <li>(2) The Company has established "Procedures for Ethical Management and Guidelines for Conduct", which regulates business activities with a higher risk of dishonest behavior in the scope of our business to strengthen the prohibition of bribery and bribery acceptance, illegal political contributions, improper charitable donations or sponsorships, unreasonable gifts, hospitality or other improper benefits, and other illegal activities.</li> </ul>	None.
(3) Does the company provide clearly the operating procedures, code of conduct, disciplinary actions, and appeal procedures in the programs against unethical conduct? Does the company enforce the programs above effectively and perform regular reviews and amendments?	V		(3) The Company has established "Procedures for Ethical Management and Guidelines for Conduct", to standardize the company's operating procedures, behavior guidelines, reporting and disciplinary system, and promote the importance of integrity behavior from time to time to internal employees.	
<ul><li>ii. Fulfill operations integrity policy</li><li>(1) Does the company evaluate business partners' ethical records and include ethics-related clauses in business contracts?</li></ul>	V		<ol> <li>Our staff will avoid engaging in business transactions with dishonest suppliers, customers or other business partners. We will immediately stop dealing with them if found, and they will be listed as a rejected partner in order to implement the company's integrity regulations.</li> </ol>	None. None.

	Implem		Implementation Status	Deviations from the "Ethical Corporate
Evaluation Item		No	Abstract Explanation	Management Best Practice Principles
(2) Does the company have a unit responsible for ethical corporate management on a full-time basis under the Board of Directors which reports the ethical corporate management policy and programs against unethical conduct regularly (at least once a year) to the Board of Directors while overseeing such		V	(2) The Company has not yet established a dedicated unit under the Board of Directors to promote ethical corporate management. In the future the Company will establish such unit which reports to the Board of Directors on a regular basis (at least once a year) for establishing and supervising the implementation of th ethical corporate management	, None.
<ul> <li>(3) Does the company establish policies to prevent conflicts of interest and provide appropriate communication channels, and implement it?</li> </ul>	V		<ul> <li>compare initial generation programs.</li> <li>(3) If a conflict of interest situation is identified by the Company's personnel in the course of conducting the Company's business, the Company shall report the relevant situation to the immediate supervisor</li> </ul>	3
(4) Does the company have effective accounting and internal control systems in place to implement ethical corporate management? Does the internal audit unit follow the results of unethical conduct risk assessments and devise audit plans to audit the systems accordingly to prevent unethical conduct, or hire outside accountants to perform the audits?	V		<ul> <li>who shall provide appropriate guidance.</li> <li>(4) The Company's management has established an effective accounting system and internal control system, and the internal audit unit follows an annual audit plan to ensure compliance with the system.</li> </ul>	None.
<ul><li>(5) Does the company regularly hold internal and external educational trainings on operational integrity?</li></ul>		V	(5) The Company promotes the Ethical Corporate Management Best Practice Principles in various meetings from time to time. In the future, the Company will hold education and training related to ethical management on a regular basis depending on the actual needs.	
<ul> <li>iii. Operation of the integrity channel</li> <li>(1) Does the company establish both a reward/punishment system and an integrity hotline? Can the accused be reached by an appropriate person for follow-up?</li> </ul>	V		<ol> <li>The Company has established personnel management rules and regulations, including the "Procedures for Ethical Management and Guidelines for Conduct", "Guidelines for the Adoption of Codes of Ethical Conduct", "Regulations Governing Performanc Appraisal", and "Regulations Governing Employee Reward and Punishment", and has set up</li> </ol>	e None.
<ul><li>(2) Does the company have in place standard operating procedures for investigating accusation cases, as</li></ul>	V		<ul> <li>employee complaint mechanisms and channels, and assigned appropriate staff to accept complaints.</li> <li>(2) The Company will do its utmost to protect the privacy and confidentiality of the whistleblower in accordance with the relevant</li> </ul>	l None.

			Implementation Status	Deviations from the "Ethical Corporate
Evaluation Item	Yes	No	Abstract Explanation	Management Best Practice Principles
<ul><li>well as follow-up actions and relevant post-investigation confidentiality measures?</li><li>(3) Does the company provide proper whistleblower protection?</li></ul>	V		<ul><li>regulations to encourage employees to report violations of the law.</li><li>(3) The Company will fulfill its duty of confidentiality and protection to the whistleblower and will not be subject to improper disposal measures due to the complaint.</li></ul>	
<ul> <li>iv. Strengthening information disclosure</li> <li>Does the company disclose its ethical corporate management policies and the results of its implementation on the company's website and MOPS?</li> </ul>	V		The Company has established "Procedures for Ethical Management and Guidelines for Conduct", and disclosed the content of Ethical Corporate Management Best Practice Principles and its promotion outcome in the Company's website and MOPS.	None.

v. If the Company has established its own Ethical Corporate Management Best Practice Principles in accordance with "Ethical Corporate Management Best Practice Principles for TWSE/GTSM Listed Companies", please state the deviations of its implementation from the Best Practice Principles: The Company has established "Ethical Corporate Management Best Practice Principles" and fulfills its social responsibility and establishes a good management system and risk control mechanism based on the concept of sustainable management and development. In conducting business activities, the Company's personnel shall uphold the principles of fairness, honesty, trustworthiness and transparency, implement honest management, and actively prevent dishonest behavior.

vi. Other important information to facilitate a better understanding of the company's ethical corporate management policies: None.

- (VII) Means for reviewing corporate governance best practice principles and relevant regulations: Silergy has yet to formulate corporate governance best practice principles or relevant regulations. Silergy has, however, formulated "Regulations for Shareholders' Meetings", "Regulations for Election of Directors and Independent Directors", and "Audit Committee Charter", and operate and execute regulations relating corporate governance in line with the spirit of corporate governance. Silergy will revise relevant management regulations, enforce information transparency, and enhance the functions of the board of directors to promote corporate governance.
- (VIII) Other important information to better understand the state of implementation of corporate governance: None.

#### (IX) Implementation of internal control system

1. Statement of Internal Control System

#### Silergy Corp.

Statement of Internal Control System

Date: March 9, 2023

Silergy makes the following statement based on the self-evaluation of its internal control system in 2021:

- I. Silergy fully understands that the establishment, implementation, and maintenance of internal control system (ICS) are the responsibilities of Silergy's board of directors and managerial officers, and have established the said system accordingly. The objectives of ICS include achieving various objectives in business benefits and efficiency (including profitability, performance, and protection of assets and safety), ensuring reliability, timeliness, transparency, and regulatory compliance of reporting, and providing reasonable assurance.
- II. All ICS are bound by natural limitations and regardless of the robustness of designs, effective ICS can only provide reasonable assurance for the three objectives listed above. Efficacy of the ICS will also change with the changing environment or context. However, Silergy's ICS has self-monitoring systems, allowing Silergy to promptly initiate corrective actions for any defects detected.
- III. Silergy will refer to the "Regulations Governing Establishment of Internal Control Systems by Public Companies" (hereinafter referred to as "ICS Regulations") to identify assessment items for determining the effectiveness of ICS as well as the performance of design and implementation of the system. The ICS is divided into five key components according to the process of management control to generate ICS assessment items used by the ICS Regulations, namely:
  - 1. control environment,
  - 2. risk assessment,
  - 3. control activities,
  - 4. information and communication, and
  - 5. monitoring activities.

Each key component also includes a number of sub-items. For the aforementioned items, please refer to the provisions in the ICS Regulations.

- IV. Silergy has adopted the aforementioned ICS assessment items to evaluate the effectiveness of ICS design and implementation.
- V. Based on the above assessment results, it is determined that the Company's internal control system (include monitoring and management of subsidiaries) as at December 31, 2022, is effectively designed and implemented, and can reasonably ensures that: it understand the degree of achievement of operational effectiveness and efficiency objectives; the reporting is reliable, timely, transparent, and complies with applicable rules; and the applicable laws, regulations, and bylaws have been complied with.
- VI. This Statement shall be a major content of Silergy's annual report and prospectus, and shall be publicly disclosed. Where any of the disclosed content contains any illegal acts such as misrepresentation or nondisclosures, Silergy shall be subject to legal responsibilities provided in Articles 20, 32, 171, and 174 of the Securities and Exchange Act.
- VII. We hereby declare that this Statement has been approved by the board of directors on March 9, 2023. Amongst the seven directors present at the meeting, none had dissenting views, and all have all agreed with the content of this Statement.

Silergy Corp.

Chairman: Wei Chen

General Manager: Budong You

- (X) The disciplines towards the internal personal of the Company in compliance with rules and the internal personal in violation of internal rules, the related major deficiency and the improvement of the most recent fiscal year up to the publication date of this report: None.
- (XI) Major resolutions of shareholders meeting and meeting of the board of directors of the most recent fiscal year up to the publication date of this report:

Major resolutions of shareholders meeting:

\*To elect seven directors (including three independent directors) being the fourth term of directors.

Results of the election: The list of the newly elected directors with indication of votes received by each was as listed below:

Title	Name	Votes Received
Director	Wei Chen	89,296,279
Director	Budong You	87,480,457
Director	Jiun-huei Shih	59,173,770
Director	Sophia Tong	59,167,336
Independent Director	Yong-Song Tsai	59,882,645
Independent Director	Henry King	81,482,250
Independent Director	Jet Tsai	85,084,156

\* 2021 Business Report and Consolidated Financial Statements Resolution and state of implementation: Approved.

\* Proposal for 2021 Earnings Distribution

Resolution and state of implementation: Approved.

\* To approve the Subdivision of Shares and Adoption of the Amended and Restated Memorandum and Articles of Association of the Company (the Restated M&A)

Resolution and state of implementation: Approved, and the revision will be effected on May 27, 2022.

\* To approve approve the amendments to the Handling Procedures for Acquisition or Disposal of Assets

Resolution and state of implementation: Approved, and the revision will be effected on May 27, 2022.

\* Issuance of New Restricted Employee Shares

Resolution and state of implementation: Approved and effective on July 21, 2022, in accordance with the Financial Supervisory Commission Official Letter Jin-Guan-Zheng-Fa-Zi No. 11103495921. The shares may be distributed in one installment or in several within a period of one year starting from the date of receipt of the notice informing formal activation of the declaration.

\* To lift non-competition restrictions on board members and their representatives Resolution and state of implementation: Approved.

Meeting Date	Major resolution
March 9, 2023	2022 "Statement of Internal Control System"(Note) Audit of 2022 accountants' independence and performance evaluation CPA audit fee for 2023(Note) Issuance of new shares in conjunction with the Company's employee stock warrants

\* Major board meeting resolutions

Meeting Date	Major resolution
	2022 Employees' and directors' compensation
	2022 Consolidated financial statement(Note)
	2022 Business report
	2022 Distribution of earnings
	Issuance of employee stock warrants(Note)
	Issuance of new restricted employee shares(Note)
	Amendment to "Articles of Incorporation"
	Adding seats to the board of directors of the Company
	Release the prohibition of directors working concurrently in competing
	companies
	Establishment of relevant matters for 2023 Ordinary Shareholders'
	Meeting
	Capital increase of subsidiary, Nanjing Xilijie Semi-Conductor
	Technology Co., Ltd.
	Investment in the construction of the testing center for subsidiary,
	Hangzhou Silicon Wafer Testing Microelectronics Co Ltd.(Note)
	2022 Performance evaluation and bonus, and 2023 salary adjustment
	List of employees allotted to the 4th issuance of new restricted
	employee shares in 2022
	List of employees allotted to the 4th issuance of employee stock
	warrants in 2022
	2023 Operating budget
	Subsidiary, Silergy Semiconductor Technology (Hangzhou) Co., Ltd.,
	intending to dispose partial equity of Hefei Silergy Semiconductor
	Technology Co., Ltd.
	Subsidiary, Silergy Semiconductor Technology (Hangzhou) Co., Ltd.,
	invested in the establishment of joint venture, Shanghai Wuxin
	Semiconductor Technology Co., Ltd.
	Subsidiary, Silergy Semiconductor Technology (Hangzhou) Co., Ltd.,
	invested in Hangzhou Xinquan Micro Venture Capital Investment
	Partnership (Limited Partnership)
	Increase of investment in WINSHENG MATERIAL TECHNOLOGY
December 22,	CO., LTD.
2022	Cancellation and reduction of capital for new restricted employee
	shares not meeting vesting conditions
	Amendment to "Procedures for Handling Material Inside Information
	and the Prevention of Insider Trading" of the Company(Note)
	Amendment to "Rules and Procedures for Shareholders' Meetings of
	the Company" of the Company
	Amendment to "Regulations for the 2nd Issuance of Employee Stock
	Warrants in 2022"
	List of employees allotted to the 3rd issuance of new restricted
	employee shares in 2022
	List of employees allotted to the 3rd issuance of employee stock
	warrants in 2022
	Issuance of new shares in conjunction with the Company's employee
Name 1 - 10	stock warrants
November 10,	Consolidated financial statement Q3 2022(Note)
2022	Establishment of 2023 audit plan(Note)
	Subsidiary, Silergy Semiconductor Technology (Hangzhou) Co., Ltd.,
	invested in a newly established company(Note)

Meeting Date	Major resolution
	ssuance of employee stock warrants(Note)
	List of employees allotted to the 2nd issuance of new restricted
	employee shares in 2022
	List of employees allotted to the 2nd issuance of employee stock
	varrants in 2022
Ι	ssuance of new shares in conjunction with the Company's employee
S	tock warrants
	Consolidated financial statement Q2 2022(Note)
	Capital increase of subsidiary, Hefei Silergy Semiconductor
	Technology Co., Ltd.
	Subsidiary, Silergy Semiconductor Technology (Hong Kong) Co., Ltd.,
	nvested in the establishment of Silergy Semiconductor Technology
$\Delta moment / A / (1) / / (1)$	Macau) Sociedade Unipessoal Lda.
- 3	Subsidiary, Silergy Semiconductor Technology (Hangzhou) Co., Ltd.,
	ncreased investment in Hefei SMAT Technology Co., Ltd.
	Subsidiary, Nanjing Xilijie Semi-Conductor Technology Co., Ltd.,
	ntended to participate in the auction of land use rights(Note)
	List of employees allotted to the 1st issuance of new restricted employee shares in 2022
	List of employees allotted to the 1st issuance of employee stock
	varrants in 2022
	Establishment of the record date for reissuing new stocks of stock
	lenomination changes and the plan for the re-issuance of stock
	Amendment to "Regulations for the Issuance of Employee Stock
	Warrants in 2022"
	Amendment to "2022 Employee Restricted Shares Plan"
F	Election of the Chairman of the Board
May 27, 2022	Appointment of the members of the 4th Remuneration Committee
I	ssuance of new shares in conjunction with the Company's employee
	tock warrants
	Consolidated financial statement Q1 2022(Note)
	Amendment to "Regulations Governing Subsidiary Monitoring"
	List of employees allotted to the 5th issuance of new restricted
	employee shares in 2021
	List of employees allotted to the 6th issuance of employee stock
	varrants in 2021
	Capital increase of subsidiary, Nanjing Xilijie Semi-Conductor
	Technology Co., Ltd. Amendment to "Articles of Incorporation"
	Nomination and review of candidates for the directors and independent
	lirectors of the 4th board of directors of the Company
	Review of proposals from shareholders for the 2022 Annual
	Shareholders' Meeting
	List of employees allotted to the 4th issuance of new restricted
	employee shares in 2021
	List of employees allotted to the 5th issuance of employee stock
	varrant in 2021
2	2021 "Statement of Internal Control System" (Note)
	Audit of 2021 accountants' independence and performance evaluation
	Change of CPA and CPA Audit Fee for 2022 (Note)

Meeting Date	Major resolution
	stock warrants
	2021 Employees' and directors' compensation
	2021 Consolidated financial statement (Note)
	2021 Business report
	2021 Distribution of earnings
	Issuance of employee stock warrants (Note)
	Issuance of new restricted employee shares (Note)
	Amendment to "Articles of Incorporation"
	Amendment to "Procedures for Acquisition or Disposal of Assets"
	Election of Directors
	Release the prohibition of directors working concurrently in competing
	companies
	Establishment of relevant matters for 2022 Ordinary Shareholders'
	Meeting
	Subsidiary, Silergy Semiconductor Technology (Hangzhou) Co., Ltd.,
	invested in Hangzhou Huaxin Yunkai Equity Investment Partnership
	(Limited Partnership)
	Subsidiary, Silergy Semiconductor Technology (Hangzhou) Co., Ltd.,
	invested in Hangzhou Xinrui Micro Equity Investment Partnership
	(Limited Partnership)
	Subsidiary, Silergy Semiconductor Technology (Hangzhou) Co., Ltd.,
	invested in Zillnk Technology
	Amendment to "Regulations Governing Subsidiary Monitoring"
	2021 Performance evaluation and bonus, and 2022 salary adjustment
	List of employees allotted to the 3rd issuance of new restricted
	employee shares in 2021.
	List of employees allotted to the 4th issuance of employee stock
	warrants in 2021.

Note: Company Matters as specified in Article 14-5 of the Securities and Exchange Act

- (XII) Major content of any dissenting opinions on entry or stated in a written statement made by directors or supervisors regarding key resolutions of board meetings during the past fiscal year up to the publication date of this report: None.
- (XIII) Any resignation or dismissal of company personnel related to the financial report in the most recent fiscal year up to the publication date of this report: None.

#### V. Audit fee information

(I) Fee information

					Unit	: NT\$ thousand
Name of accounting firm	Name of CPA	Auditing period	Audit fee	Non-audit charge	Subtotal	Notes
Deloitte Taiwan	Ming-Yen Chien Chun-Hung Chen	2022.01.01~ 2022.12.31	9,650	2,671	12,321	-

1. Non-audit fees are primarily fees paid to the financial consulting department..

- 2. When the Company changes its accounting firm and the audit fees paid for the fiscal year in which such change took place are lower than those for the previous fiscal year, the amounts of the audit fees before and after the change and the reasons shall be disclosed: not applicable.
- (II) The professional fees for auditing services referred to in the preceding item means the professional fees paid by the company to a certified public accountant for auditing and review of financial reports and tax certification.

#### VI. Replacement of certified public accountants:

(I) Information on the previous independent auditor

Date of replacement	Marc	March 10, 2022							
Cause and details of the replacement	CPA (	Internal change of the accounting firm. CPA Ming-Yen Chien and CPA Cheng-Chun Chiu were replaced by CPA Ming-Yen Chien and CPA Chun-Hung Chen.							
Any details for the termination or rejection of the commissioner or CPA	SituationPartyCPACommissionActive termination of the commissionRejection of (continuing) commissionV								
Opinion and reasons for audit report issued during the two past fiscal years containing an observation other than unqualified ones	Not applicable								
Any disagreement with the issuer	Yes	(GA Dis	AAP) or active closure of fin type or proced	ted accounting principles vities nancial reports lure of audits					
	None								
Other items to be disclosed (items that shall be disclosed as prescribed by Article 10 Subparagraph 6 Item 1-4 to 1-7 of these standards)		iption pplicable							

(II) About the successor independent auditor

Name of the accounting firm	Deloitte & Touche
Name of the independent auditor	CPA Ming-Yen Chien and CPA Chun-Hung Chen
Date of commissioning	March 10, 2022
Accounting treatment or accounting principle for specific transactions as well as consultation items and results on audit assessment on the	Not applicable

financial report prior to formal	
engagement	
Written views on disagreements	
between the successor and former	Not applicable
independent auditors	

- (III) Response of the former independent auditors regarding Article 10, Subparagraph 6, Items 1 and 2-3 of these standards: Not applicable.
- VII. Company's chairman, general manager, or any managerial officer in charge of finance or accounting matters who has, during the past year, held a position at the accounting firm of its certified public accountant or at an affiliated enterprise of such accounting firm: None.
- VIII. Equity transfer or changes to equity pledge of a director, managerial officer, or shareholder with a stake of more than 10% during the most recent fiscal year and up to the date of publication of the annual report

(I)	Changes to the equity of directors,	supervisors,	managerial	officers,	and major	shareholders	
		_	-		Ū	nit <sup>.</sup> Thousand shares	

				Ulli	t: Thousand shares
		20	22	2023 till 1	March 31
Title	Name	Number of shares held Addition (reduction)	held Addition (reduction)		shares pledged Addition (reduction)
Chairman	Wei Chen	-	(1,400)	-	-
Director and Co-CEO & President	Budong You	-	-	-	-
Director	Jiun-huei Shih	-	-	-	-
Director	Sophia Tong	-	_	-	-
Independent director	Yong-Song Tsai	-	-	-	-
Independent director	Henry King	-	-	-	-
Independent director	Jet Tsai	-	-	-	-
Co-CEO & President	Michael Grimm	-	-	-	-
VP of Asia Sales	Chih-chung Lu	-	-	-	-
Fellow	Jaime Tseng	-	-	-	-
Chief Financial Officer	Shao-wei Chen	-	-	-	-

(II) Where the counterparty of equity transfer is a related party: None.

(III) Where the counterparty of equity pledge is a related party: None.

## IX. Relationship information, if among the 10 largest shareholders any one is a related party of another

Name	the p	held by erson s held	Shares held by spouse or minor children		Shares held in		Title or name and relationships of the 10 largest shareholders where they are related parties, spouses, or relatives within		Notes
	Shares	%	Shares	%	Shares	%	the second deg Title (or Name)	gree of kinship Relations	
Wei Chen	27,925	7.31	-	-	40	0.01	-	-	-
Budong You	14,978	3.92	-	-	-	-	-	-	-
Michael Grimm	7,310	1.91	-	-	-	-	-	-	-
FUBON LIFE INSURANCE CO.LIMITEDTWOTC-FFI	6,539	1.71	-	-	-	-	-	-	-
SILERGY CORP. MAINLAND CHINA AREA EMPLOYEES COLLECTIVE	6,459	1.69	-	-	-	-	-	-	-
Invesco Developing Markets Fund	6,185	1.62	-	-	-	-	-	-	-
Fidelity Funds	5,927	1.55	-	-	-	-	-	-	-
JPMorgan Chase Bank N.A. Taipei Branch in custody for New World Fund Inc.	5,853	1.53	-	-	-	-	-	-	-
JPMorgan Chase Bank N.A. Taipei Branch in custody for JPMorgan Emerging Markets Equity Fund	5,554	1.45	-	-	-	-	-	-	-
JPMorgan Asset Management (UK) Limited	5,454	1.43	-	-	-	-	-	-	-

#### March 28, 2023, Unit: thousand shares; %

# X. The total number of shares held in any single enterprise by the Company, its directors and managerial officers, and any companies controlled either directly or indirectly by the Company

	2, Unit: thous	and shares; %				
Other companies in which Silergy has invested (Note)	Investments	ments by Silergy Investments by the directors, supervisors, managerial officers, and companies directly or indirectly controlled by the Company		vestments		
	Shares	%	Shares	%	Shares	%
WINSHENG MATERIAL TECHNOLOGY CO., LTD.	14,454	45.08	50	0.2	14,504	45.24
HF SMAT Microtech	-	38.29	-	-	-	38.29
Zhuhai Hengqin Accu-Rate Technology Co., Ltd.	-	26.92	-	-	-	26.92
JT Microelectronics (Shenzhen) Co., Ltd	-	6.85	-	-	-	6.85

Note: Long-term investments made by Silergy using the equity method.

## Chapter IV Capital raising activities

## I. Capital and shares

#### (I) Source of shares

		Author	ized stock	Paid	-in capital		Units: Thousand Notes	I SHALES, INT.
Year and month	Issued price (NT\$)	Shares	Amount	Shares	Value in US\$	Source of shares	Equity contributions made in the form of assets other than cash	Par value per share (US\$)
2008.02	US\$1	25,000	5,000	0.1	0.02	Capital stock at establishment	-	US\$0.0002
2008.06	US\$0.0003	25,000	5,000	7,722	1,544.40	Cash capital increase	-	US\$0.0002
2008.12	US\$0.0003	25,000	5,000	7,924	1,584.80	Cash capital increase	-	US\$0.0002
2009.04	US\$0.0003	25,000	5,000	8,109	1,621.80	Cash capital increase	-	US\$0.0002
2009.11	US\$0.0003	25,000	5,000	8,149	1,629.80	Cash capital increase	-	US\$0.0002
2010.03	US\$0.0500	25,000	5,000	8,357	1,671.47	options	-	US\$0.0002
2011.02	US\$0.0500	50,000	10,000	8,421	1,684.30	Exercising of employee stock options	-	US\$0.0002
2011.03	US\$0.0003	50,000	10,000	8,428	1,685.63	Exercising of employee stock options	-	US\$0.0002
2011.03	US\$0.0003	50,000	10,000	10,360	2,072.00	Cash capital increase	-	US\$0.0002
2011.12	US\$0.4000	50,000	10,000	10,380	2,076.00	Exercising of employee stock options	-	US\$0.0002
2012.03	US\$0.0000	50,000	10,000	13,763	2,752.60	Exercising of employee stock options	-	US\$0.0002
2012.03	US\$0.2300	50,000	10,000	13,770	2,754.10	Exercising of employee stock options	-	US\$0.0002
2012.07	US\$0.4000	50,000	10,000	13,830	2,766.10	Exercising of employee stock options	-	US\$0.0002
2012.10	US\$2.2000	50,000	10,000	14,785	2,957.00	Cash capital increase	-	US\$0.0002
Restrie	cted stock							
2008.06	US\$0.0003	25,000	5,000	300	60	Cash capital increase	-	US\$0.0002
	convertible red stock							
2008.05	US\$0.5000	15,000	45,000	9,900	29,700.00	Issuance of Class A convertible preferred stock	-	US\$0.0030
	convertible red stock							
2010.03	US\$1.5000	30,000	90,000	3,864	11,591.00	Issuance of Class B convertible preferred stock	-	US\$0.0030
	convertible red stock					-		
2011.12	US\$2.2000	30,000	90,000	6,818	20,454.55	Issuance of Class C convertible preferred stock	-	US\$0.0030

		Autho	Con rized stock		alue to NT\$10 -in capital		Notes	
Year and month	Par value per share (US\$)	Shares	Amount	Shares	Amount	Source of shares	Equity contributions made in the form of assets other than cash	Par value per share (US\$)
2012.12	NT\$10	100,000	1,000,000,000	54,000	540,000,000		-	NT\$10
2013.03	NT\$10	100,000	1,000,000,000	54,363	543,633,600	Cash capital increase	-	NT\$10
2013.04	NT\$10	100,000	1,000,000,000	54,901	549,007,970	Cash capital increase	-	NT\$10
2013.05	NT\$10	100,000	1,000,000,000	55,007	550,067,770	Exercising of employee stock options	-	NT\$10
2013.05	NT\$10	100,000	1,000,000,000	55,060	550,597,670	options	-	NT\$10
2013.10	NT\$10	100,000	1,000,000,000	55,599	555,992,570	options	-	NT\$10
2013.12	NT\$10	100,000	1,000,000,000	63,040	630,402,570	Listed underwriting of cash capital increase	-	NT\$10
2014.07	NT\$10	200,000	2,000,000,000	63,563	635,634,440	Exercising of employee stock options	-	NT\$10
2014.07	NT\$10	200,000	2,000,000,000	76,171	761,714,950	Recapitalization of retained earnings	-	NT\$10
2014.11	NT\$10	200,000	2,000,000,000	76,763	767,629,950	employee shares	-	NT\$10
2014.12	NT\$10	200,000	2,000,000,000	77,271	772,714,950	employee shares	-	NT\$10
2014.12	NT\$10	200,000	2,000,000,000	77,395	773,950,370	Exercising of employee stock options	-	NT\$10
2015.03	NT\$10	200,000	2,000,000,000	77,622	776,217,620	Exercising of employee stock options	-	NT\$10
2015.04	NT\$10	200,000	2,000,000,000	77,828	778,284,880	Exercising of employee stock options	-	NT\$10
2015.07	NT\$10	200,000	2,000,000,000	77,987	779,870,580	Exercising of employee stock options	-	NT\$10
2015.08	NT\$10	200,000	2,000,000,000	78,130	781,302,080	Issuance of new	-	NT\$10
2015.11	NT\$10	200,000	2,000,000,000	78,175	781,752,080	employee shares	-	NT\$10
2015.12	NT\$10	200,000	2,000,000,000	78,221	782,205,670	Exercising of employee stock options	-	NT\$10
2016.03	NT\$10	200,000	2,000,000,000	78,301	783,013,060	Exercising of employee stock options	-	NT\$10
2016.04	NT\$10	200,000	2,000,000,000	78,363	783,631,560	employee shares	-	NT\$10
2016.06	NT\$10	200,000	2,000,000,000	78,399	783,994,420	options	-	NT\$10
2016.08	NT\$10	200,000	2,000,000,000	78,569	785,693,920	Issuance of new	-	NT\$10
2016.09	NT\$10	200,000	2,000,000,000	78,897	788,967,020	Exercising of employee stock options	-	NT\$10
2016.09	NT\$10	200,000	2,000,000,000	81,256	812,557,610	ECB conversion	-	NT\$10
2016.12	NT\$10	200,000	2,000,000,000	83,897	838,972,860	ECB conversion	-	NT\$10
2016.12	NT\$10	200,000	2,000,000,000	83,941	839,413,570	Exercising of employee stock options	-	NT\$10

		٨+1	Con rized stock		value to NT\$10 -in capital	) 	Notes	
Year and month	Par value per share (US\$)	Shares	Amount	Shares	-in capital Amount	Source of shares	Equity contributions made in the	Par value per share
2016.12	NT\$10	200,000	2,000,000,000	84,023	840,231,570	Issuance of new	form of assets other than cash	(US\$) NT\$10
2016.12	N1\$10	200,000	2,000,000,000	84,023	840,231,370	employee shares Exercising of	-	N1510
2017.01	NT\$10	200,000	2,000,000,000	84,161		employee stock options	-	NT\$10
2017.03	NT\$10	200,000	2,000,000,000	85,985		ECB conversion	-	NT\$10
2017.06	NT\$10	200,000	2,000,000,000	86,023	860,233,320	ECB conversion	-	NT\$10
2017.06	NT\$10	200,000	2,000,000,000	86,092	860,919,060	Exercising of employee stock options	-	NT\$10
2017.04	NT\$10	200,000	2,000,000,000	86,124	861,237,060	Issuance of new restricted employee shares	-	NT\$10
2017.06	NT\$10	200,000	2,000,000,000	86,140	861,401,560	Issuance of new restricted employee shares	-	NT\$10
2017.08	NT\$10	200,000	2,000,000,000	86,378	863,776,860	Issuance of new restricted employee shares	-	NT\$10
2017.09	NT\$10	200,000	2,000,000,000	86,559	865,585,860	Exercising of employee stock options	-	NT\$10
2017.09	NT\$10	200,000	2,000,000,000	87,391	873,905,210	ECB conversion	-	NT\$10
2017.11.	NT\$10	200,000	2,000,000,000	87,408	874,075,210	Issuance of new restricted employee shares	-	NT\$10
2017.12	NT\$10	200,000	2,000,000,000	87,423	874,229,270	ECB conversion	-	NT\$10
2017.12	NT\$10	200,000	2,000,000,000	87,733	877,326,120	Exercising of employee stock options	-	NT\$10
2018.02	NT\$10	200,000	2,000,000,000	87,735	877,354,120	Issuance of new restricted employee shares	-	NT\$10
2018.03	NT\$10	200,000	2,000,000,000	88,032	880,315,850	Exercising of employee stock options	-	NT\$10
2018.05	NT\$10	200,000	2,000,000,000	88,074	880,742,550	Issuance of new restricted employee shares	-	NT\$10
2018.06	NT\$10	200,000	2,000,000,000	88,259	882,591,290	ECB conversion	-	NT\$10
2018.06	NT\$10	200,000	2,000,000,000	88,693	886,931,640	Exercising of employee stock options	-	NT\$10
2018.09	NT\$10	200,000	2,000,000,000	88,769	887,686,360	Exercising of employee stock options	-	NT\$10
2018.09	NT\$10	200,000	2,000,000,000	89,362	893,617,750	ECB conversion	-	NT\$10
2018.09	NT\$10	200,000	2,000,000,000	89,423	894,233,250	Issuance of new restricted employee shares	-	NT\$10
2018.10	NT\$10	200,000	2,000,000,000	89,431	894,313,250	Exercising of employee stock options	-	NT\$10
2018.10	NT\$10	200,000	2,000,000,000	90,086	900,860,880	ECB conversion	-	NT\$10
2018.11	NT\$10	200,000	2,000,000,000	90,083	900,830,880	Return and cancellation of new restricted employee shares	-	NT\$10
2018.11	NT\$10	200,000	2,000,000,000	90,196	901,960,680	Issuance of new restricted employee shares	-	NT\$10
2018.12	NT\$10	200,000	2,000,000,000	90,257	902,565,680	Exercising of employee stock options	-	NT\$10
2019.03	NT\$10	200,000	2,000,000,000	90,332	903,315,680	Issuance of new restricted employee shares	-	NT\$10

		Author	Con rized stock		value to NT\$10 -in capital		Notes	
Year and month	Par value per share (US\$)	Shares	Amount	Shares	Amount	Source of shares	Equity contributions made in the form of assets other than cash	Par value per share (US\$)
2019.03	NT\$10	200,000	2,000,000,000	90,381	903,805,450	Exercising of employee stock options	-	NT\$10
2019.05	NT\$10	200,000	2,000,000,000	90,431	904,310,150	Issuance of new restricted employee shares	-	NT\$10
2019.06	NT\$10	200,000	2,000,000,000	90,688	906,880,430	Exercising of employee stock options	-	NT\$10
2019.08	NT\$10	200,000	2,000,000,000	90,785	907,852,730	Issuance of new restricted employee shares	-	NT\$10
2019.09	NT\$10	200,000	2,000,000,000	91,051	910,510,730	Exercising of employee stock options	-	NT\$10
2019.11	NT\$10	200,000	2,000,000,000	91,050	910,500,730	Return and cancellation of new restricted employee shares	-	NT\$10
2019.11	NT\$10	200,000	2,000,000,000	91,086	910,858,930	Issuance of new restricted employee shares	-	NT\$10
2019.12	NT\$10	200,000	2,000,000,000	91,133	911,332,240	Issuance of new restricted employee shares	-	NT\$10
2019.12	NT\$10	200,000	2,000,000,000	91,480	914,801,740	Exercising of employee stock options	-	NT\$10
2020.03	NT\$10	200,000	2,000,000,000	91,585	915,847,930	Issuance of new restricted employee shares	-	NT\$10
2020.03	NT\$10	200,000	2,000,000,000	91,823	918,225,450	Exercising of employee stock options	-	NT\$10
2020.04	NT\$10	200,000	2,000,000,000	91,824	918,237,450	Exercising of employee stock options	-	NT\$10
2020.04	NT\$10	200,000	2,000,000,000	91,829	918,288,450	Issuance of new restricted employee shares	-	NT\$10
2020.05	NT\$10	200,000	2,000,000,000	91,888	918,875,450	Issuance of new restricted employee shares	-	NT\$10
2020.06	NT\$10	200,000	2,000,000,000	92,183	921,828,950	Exercising of employee stock options	-	NT\$10
2020.08	NT\$10	200,000	2,000,000,000	92,252	922,520,950	Issuance of new restricted	-	NT\$10
2020.09	NT\$10	200,000	2,000,000,000	92,544	925,443,650	employee shares Exercising of employee stock options	-	NT\$10
2020.11	NT\$10	200,000	2,000,000,000	92,548	925,475,650	Issuance of new restricted	-	NT\$10
2020.12	NT\$10	200,000	2,000,000,000	92,552	925,521,650	employee shares Issuance of new restricted	-	NT\$10
2020.12	NT\$10	200,000	2,000,000,000	92,901	929,014,450	employee shares Exercising of employee stock	-	NT\$10
2021.03	NT\$10	200,000	2,000,000,000	93,023	930,230,350	options Issuance of new restricted employee sha	-	NT\$10

		Author	rized stock		value to NT\$10 l-in capital		Notes	
Year and month	Par value per share (US\$)	Shares	Amount	Shares	Amount	Source of shares	Equity contributions made in the form of assets other than cash	Par value per share (US\$)
2021.03	NT\$10	200,000	2,000,000,000	93,294	932,935,590	Exercising of employee stock options	-	NT\$10
2021.05	NT\$10	200,000	2,000,000,000	93,326	933,262,590	Issuance of new restricted employee share	-	NT\$10
2021.06	NT\$10	200,000	2,000,000,000	93,346	933,464,590	Issuance of new restricted employee share	-	NT\$10
2021.06	NT\$10	200,000	2,000,000,000	93,584	935,839,050	Exercising of employee stock options	-	NT\$10
2021.08	NT\$10	200,000	2,000,000,000	93,600	936,000,550	Issuance of new restricted employee share	-	NT\$10
2021.09	NT\$10	200,000	2,000,000,000	93,866	938,655,750	Exercising of employee stock options	-	NT\$10
2021.12	NT\$10	200,000	2,000,000,000	93,868	938,678,750	Issuance of new restricted employee share	-	NT\$10
2021.12	NT\$10	200,000	2,000,000,000	94,357	943,566,880	Exercising of employee stock options	-	NT\$10
2022.03	NT\$10	200,000	2,000,000,000	94,734	947,335,480	Exercising of employee stock options	-	NT\$10
2022.03	NT\$10	200,000	2,000,000,000	94,734	947,335,480	Exercising of employee stock options	-	NT\$10
2022.05	NT\$10	200,000	2,000,000,000	94,865	948,650,980	Issuance of new restricted employee share	-	NT\$10
2022.06	NT\$10	200,000	2,000,000,000	95,023	950,227,050	Exercising of employee stock options	-	NT\$10
•			The par value	is change	d into NT\$2.50	per share.		•
2022.7.12	NT\$2.5	800,000	2,000,000,000	380,091	950,227,050		-	NT\$2.5
2022.09	NT\$2.5	800,000	2,000,000,000	380,177	950,443,432.5	Issuance of new restricted employee share	-	NT\$2.5
2022.09	NT\$2.5	800,000	2,000,000,000	380,820	952,050,222.5	Exercising of employee stock options	-	NT\$2.5
2022.10	NT\$2.5	800,000	2,000,000,000	380,925	952,312,972.5	Exercising of employee stock options	-	NT\$2.5
2022.11	NT\$2.5	800,000	2,000,000,000	380,980	952,450,802.5	Issuance of new restricted employee share	-	NT\$2.5
2022.11	NT\$2.5	800,000	2,000,000,000	381,136	952,840,382.5	Exercising of employee stock options	-	NT\$2.5
2022.12	NT\$2.5	800,000	2,000,000,000	381,131	952,827,382.5	Issuance of new restricted employee share	-	NT\$2.5
2022.12	NT\$2.5	800,000	2,000,000,000	381,434	953,584,157.5	Issuance of new restricted employee share	-	NT\$2.5
2022.12	NT\$2.5	800,000	2,000,000,000	381,560	953,899,757.5	Exercising of employee stock options	-	NT\$2.5

	Convert par value to NT\$10									
		Author	rized stock	Paid-in capital		Notes				
Year and month	Par value per share (US\$)	Shares	Amount	Shares	Amount	Source of shares	Equity contributions made in the form of assets other than cash	Par value per share (US\$)		
2023.01	NT\$2.5	800,000	2,000,000,000	381,632	954,080,757.5	Exercising of employee stock options	-	NT\$2.5		
2023.02	NT\$2.5	800,000	2,000,000,000	381,819	954,546,437.5	Exercising of employee stock options	-	NT\$2.5		
2023.03	NT\$2.5	800,000	2,000,000,000	382,019	955,046,297.5	Exercising of employee stock options	-	NT\$2.5		

Note 1: Silergy has 9,900,000 Class A preferred shares; 3,863,666 Class B preferred shares; and 6,818,182 Class C preferred shares. All of these preferred shares have been converted to common shares on August 1, 2012. One preferred share is converted to one common share

Note 2: The shareholders' meeting of Silergy, held on December 30, 2012, resolved to convert the par-value share of US\$0.0002 to NT\$10, repossessing a total of 35,666,872 shares that were already issued, while issuing another 54,000,000 shares at a price of NT\$10. The shareholding proportion of the existing shareholders remains the same even after this change.

March 28, 2023, Unit: Shares

Type of Shares		Authorized stock		Notes	
Type of Shares	Outstanding shares	Unissued shares	Total	noies	
Registered common shares	382,018,519	417,981,481	800,000,000	-	

Information on the shelf registration system: Not applicable.

#### (II) Shareholder structure

#### March 28, 2023, Unit: Shares; %

Shareholder structure	Government agencies	Financial institutions	Other juristic person	Personal	Overseas institutions and foreigners	China investment	Total
Persons	4	72	35	9,677	1,098	2	10,888
Number of shares held	747,000	19,232,142	833,436	16,475,290	333,292,730	11,437,921	382,018,519
Shareholding percentage	0.20	5.03	0.22	4.31	87.25	2.99	100.00

(III) Dispersion of equity ownership

March 28, 2023, Unit: Shares; %

Shareholding range	Number of shareholders	Number of shares held	Shareholding percentage
1 to 999	6,289	647,505	0.17
1,000 to 5,000	3,291	5,733,880	1.50
5,001 to 10,000	297	2,243,730	0.59
10,001 to 15,000	111	1,393,577	0.36
15,001 to 20,000	88	1,555,332	0.41
20,001 to 30,000	103	2,577,871	0.67
30,001 to 40,000	88	3,140,355	0.82
40,001 to 50,000	63	2,834,628	0.74
50,001 to 100,000	150	10,771,432	2.82
100,001 to 200,000	138	19,698,220	5.16
200,001 to 400,000	101	28,141,646	7.37
400,001 to 600,000	49	23,685,802	6.20
600,001 to 800,000	24	16,518,746	4.32
800,001 to 1,000,000	18	16,081,590	4.21
1,000,001 or more	78	246,994,205	64.66

Note: The Company has not issued preferred shares

#### (IV) List of major shareholders

(1v) List of major shareholders		
March 23	8, 2023, Unit: the	ousand shares; %
Shares Name of major shareholder	Number of shares held	Shareholding percentage
Wei Chen	27,925	7.31
Budong You	14,978	3.92
Michael Grimm	7,310	1.91
FUBON LIFE INSURANCE CO.LIMITEDTWOTC-FFI	6,539	1.71
SILERGY CORP. MAINLAND CHINA AREA EMPLOYEES COLLECTIVE	6,459	1.69
Invesco Developing Markets Fund	6,185	1.62
Fidelity Funds	5,927	1.55
JPMorgan Chase Bank N.A. Taipei Branch in custody for New World Fund Inc.	5,853	1.53
JPMorgan Chase Bank N.A. Taipei Branch in custody for JPMorgan Emerging Markets Equity Fund	5,554	1.45
JPMorgan Asset Management (UK) Limited	5,454	1.43

(V) Prices, net-asset value per share (NAVPS), earnings per share (EPS), and dividend per share (DPS), and related information over the past two years.

				Unit: NTS	5; Thousand shares
Item		Year	2021	2022	2023 Up to March 31
	Highest		5,490.00	5,235.00	673.00
Market rate per share	Lowest		2,120.00	352.00	428.50
per share	Average (N	Note 1)	3,363.87	1,007.26	556.34
Net value per	Before allotment		251.53	5,235	(Note 3)
share	After allotr	nent	233.53	352	-
	Weighted a		93,217	378,547	(Note 3)
Earnings per share (EPS)	Earnings per share (EPS)	Before retrospective application	61.51	15.95	(Note 3)
		After retrospective application	15.38(Note1)	15.95	-
	Cash divid	end	18	4.5(Note2)	-
	Free	Surplus allotment	-	-	-
Dividend per share (DPS)	allotment	Capital reserve allotment	-	-	-
	Cumulative dividends	1	-	-	-
Return on	(Note 4)	rnings (P/E)	54.69	63.15	(Note 3)
investment (ROI)	Price-to-di (P/D) (Not	vidend ratio e 5)	186.88	223.84	-
analysis	Cash divid 6)	end yield (Note	0.54	0.45	-

Note 1: Average market price = Total transaction value/ Total transaction volume of the year

Note 2: The Company's board meeting convened on March 9, 2023, passed a resolution to declare a cash dividend of NT\$4.5 per share to shareholders.

Note 3: Up to the publication date of the annual report, no information has been attested or reviewed by a certified public accountant.

Note 4: Price-to-earnings (P/E) = Average market price per share/Earnings per share (before retrospective application) for the year

Note 5: Price-to-dividend (P/D) = Average market price per share/Cash dividend per share for the year.

Note 6: Cash dividend yield = Cash dividend per share/Average market price per share for the year.

(VI) Dividend policy and its implementation

1. Dividend distribution policy stipulated in Article 129 of the Articles of Incorporation

Silergy is currently in growth phase. The Company has requirements for capital expenditure, expansion of business operations, establish robust financial planning systems, and seek sustainable development. The dividend distribution policy of Silergy will be arrived at based on future capital expenditure, budget, and its own requirements; share dividend will be distributed to the stockholders of Silergy in the form of cash and/or shares in place of cash dividend.

In addition to laws governing listed companies, if Silergy had earned net income before tax for the year, it will have to set aside from the net income before tax: (1) a maximum of twenty percent (20%) and a minimum of eight percent (8%) as the compensation to employees (including employees of Silergy and/or affiliated businesses) (hereinafter referred to as "employees' compensation"); and (2) a maximum of two percent (2%) as the directors' remuneration (hereinafter referred to as "directors' remuneration"). Regardless of the aforementioned provisions, if Silergy has any accumulated losses from previous years, it must set aside an equivalent amount to make up for the said losses before allocation to employees and the directors. In addition to the laws of the British Cayman Islands, laws governing listed companies, and provisions of Article 139, employees' compensation and directors' remuneration may be distributed in cash and/or shares after a motion thereof is approved by more than half of directors at a board meeting attended by at least half of the attending directors. For the board meeting resolution on the employees' compensation and the directors' remuneration, said resolution shall, after being voted for in the board meeting. After the approval at the board meeting, it has to be reported to the shareholders during the shareholders' meeting.

For shares of Silergy already registered as an emerging stock or during listing on the Taipei Exchange (TPEx) or Taiwan Stock Exchange (TWSE), in addition to provisions of the Company Act and laws governing listed companies, the board of directors shall, when Silergy has a surplus in the final annual settlement, distribute it using the following method and sequence to propose a profit distribution proposal, and submit the proposal to the shareholders' meeting for approval:

- 1. Set aside a sum to make payments as required by law;
- 2. Make provision for accumulated losses from previous years (if losses exist);
- 3. Set aside 10% in accordance with laws governing listed companies as legal reserve. However, if the legal reserve has reached the paid-in capital of the Company, this restriction shall not apply;
- 4. Set aside a special reserve in accordance with laws governing listed companies or requirements of a competent authority; and
- 5. Add the balance of surplus of the year after deducting amounts for items (a) to (d) to the balance from the undistributed earnings from the previous fiscal period to obtain the surplus available for distribution. The Board of Directors may propose a motion for a dividend payout plan using the surplus available for distribution, and submit the motion at the shareholders' meeting for approval according to laws governing listed companies. The dividend shall be paid once the shareholders vote for the motion. The dividend payout may be in the form of cash dividends and/or share dividend. The sum of the dividend payout shall, without violating the statutory regulations of the British Cayman Islands, be at least ten percent (10%) of the balance of the annual surplus less the amounts in items (a) to (d), and the cash dividend may not be less than ten percent (10%) of the total dividend of the shareholders.
- 2. Dividend distribution proposed (or resolved) for this year

The Board meeting convened on March 9, 2023, passed a motion for the 2022 earnings distribution, allocating cash dividends of NT\$ 1,710,741,024 (NT\$ 4.49431016 per share) to the shareholders, the record date is April 2, 2022, and the payment date is April 21, 2023.

- 3. Major changes expected in the dividend policy: None
- (VII) The impact on the company's business performance and earnings per share (EPS) for allotment of free shares proposed at the shareholder's meeting: None.

(VIII) Compensation for employees, directors, and supervisors

1. Quantity or scope of compensation for employees, directors, and supervisors as prescribed under the articles of association

Please refer to the dividend distribution policy stipulated by Article 129 of the Articles of Incorporation. Silergy has not appointed a supervisor.

2. Accounting treatment for the basis of estimating the amount of the employees' compensation and director's remuneration for this fiscal period, the basis of calculating the number of shares to be distributed as employees' compensation, and for any discrepancy between the actual amount distributed and the estimated figures.

The employers' and directors' remuneration for Silergy is calculated as per the figures stipulated by the Articles of Incorporation of Silergy, and is estimated every year as per this principle. If there are any changes in the amounts after approval of the annual consolidated financial report, they will be treated accordingly and recorded in the accounts of the next fiscal year.

- 3. Status of compensation distribution as approved by the board of directors
  - (1) On March 9, 2023, the board of directors resolved to issue 2022 employees' compensation of NT\$ 552,617,784 and director's remuneration of NT\$ 12,000,000. The above mentions compensations are to be paid in cash.
  - (2) Sum of employees' compensation provided in distributed shares and its proportion of the net income after tax (NIAT) provided in the individual or financial report and of the total sum of employees' compensation of this fiscal period: Not applicable.
- 4. Actual distribution of compensation to employees, directors, and supervisors (including the number, sum, and price of shares distributed), and where there were discrepancies with the approved compensation for employees, directors, and supervisors, describe the sum, the cause, and treatment of the discrepancy:

Meeting of the board of director on March 10, 2022 resolved to distribute NT\$11,850,000 as directors' remuneration and NT\$560,180,000 as employees' cash bonus. Employee compensation for 2021 is still partially unallocated.

(IX) Repurchase by Silergy of its own shares: During the past fiscal year up to the publication date of this annual report, Silergy has not repurchased its own shares.

#### II. Corporate bonds: None.

#### **III. Preferred shares: None.**

#### IV. Overseas depository receipts: None.

## V. Employee share subscription warrants:

(I) Status of employee share subscription warrants of Silergy that have yet to mature

March	31.	2023	Unit:	Shares
1viai chi	51,	2025,	Unit.	onares

Categories of employee share subscription warrants	Date of effective registration	issuance	Subscribable shares issued	Ratio of subscribable shares issued as part of the total issued and outstanding shares	Exercise period	Method for exercising the warrant	Restrictions on the warrant exercise period and exercise ratio (%)	Number of shares already obtained through exercise of warrant rights (Note 2)	Total value of shares obtained by exercising warrant rights	Number of unsubscribed shares (Note 3)	Subscription price per share of the unsubscribed shares	Proportion of the quantity of unsubscribed shares to total issued and outstanding shares	
2015 Rules for issuance of employee	2015/5/11	2015/8/24 2015/11/12	12,000,000	3.85%				8,690,000	NT\$21,725,000 NT\$1,500,000	1,440,000	NT\$65.0 NT\$83.4	0.44%	No material
stock warrants		2016/4/6					Period granted & Proportion of	856,400	NT\$2,141,000	413,600	NT\$102.9	0.12%	1
2016 Rules for		2016/12/13					exercisable warrant: After 2 years (from the 3rd year) 40%	518,400	NT\$1,296,000	233,600	NT\$111.2	0.06%	
issuance of employee	2016/7/12	2017/4/17	4,000,00	1.16%			After 3 years (from the 4th year) 60%	1,343,200	NT\$3,358,000	1,212,800	NT\$127.2	0.36%	No material impact
stock warrants		2017/6/15					After 4 years (from the 5th year) 80% After 5 years (from the 6rd year) 100%	220,404	NT\$551,010	471,596	NT\$135.9	0.16%	1
2017 Rules for		2017/8/11					(Total)	480,000	NT\$1,200,000	568,000	NT\$146.5	0.17%	
issuance of	2017/6/19	2017/11/23	6,000,000	1 17%	10 years	Issuance of		1,909,792	NT\$4,774,480	1,238,208	NT\$150.8		
employee stock	2017/0/19	2018/2/7	0,000,000	1.1770	io years	new shares		576,200	NT\$1,440,500	915,800	NT\$147.8	0.25%	
warrants		2018/5/11						82,000	NT\$205,000	230,000	NT\$152.7	0.06%	
2018 Rules for		2018/9/28					Type A:	320,500	NT\$801,250	395,500	NT\$136.4	0.14%	
issuance of	2018/6/22	2018/11/22	5,400,000	1.50%			Period granted & Proportion of	1,581,640	NT\$3,954,100	1,239,360	NT\$97.7	0.38%	No material
employee stock		2019/3/27	-,,				exercisable warrant: After 2 years (from the 3rd year) 40%	103,800	NT\$259,500	241,200	NT\$110.1	0.07%	impact
warrants		2019/5/20					After 3 years (from the 4th year) 60%	420,200	+ )	,,	NT\$110.0	0.35%	
2019 Rules for		2019/8/12					After 4 years (from the 5th year)80%After 5 years (from the 6rd year)100%	277,000		)	NT\$158.9	0.12%	
issuance of	2010/0/5	2019/11/29 2019/12/20					(Total)	92,000 13,000			NT\$220.2 NT\$231.1	0.09%	No material
employee	2019/6/27	2010/12/20	10,000,000	2.73%			Type B:May exercise 100% after 3 years	259,300	. ,	/	NT\$176.5		impact
stock warrants		2020/4/30					of allotment	6,000	· · · · ·		NT\$296.3	0.03%	

Categories of employee share subscription warrants	Date of effective registration	Date of issuance (placement)	Subscribable shares issued	Ratio of subscribable shares issued as part of the total issued and outstanding shares	Exercise period	Method for exercising the warrant	Restrictions on the warrant exercise period and exercise ratio (%)	Number of shares already obtained through exercise of warrant rights (Note 2)	Total value of shares obtained by exercising warrant rights	Number of unsubscribed shares (Note 3)	Subscription price per share of the unsubscribed shares	Proportion of the quantity of unsubscribed shares to total issued and outstanding shares	Impact on
2020		2020/8/19						0	NT\$0	,	NT\$404.1	0.24%	
Rules for		2020/11/11						0	NT\$0	)	NT\$528.1	0.07%	
issuance of	2020/6/24	2020/12/28	6,158,800	1.44%				0	NT\$0	/	NT\$577.7		No material
employee stock		2020/3/23					Type A:May exercise 100% after 3 years	0	NT\$0	4,668,400	NT\$547.9 NT\$658.3		impact
warrants		2021/5/12 2021/6/17					of allotment	0	NT\$0 NT\$0	,	NT\$835.5	0.02%	
2021							Type B:	0		,			
Rules for		2021/8/31					Period granted & Proportion of	0	NT\$0	113,200	NT\$989.5	0.03%	
issuance of	2021/7/6	2021/12/14	5,400,000	1.43%			exercisable warrant: After 3 years (from the 4th year) 33%	0	NT\$0	138,800	NT\$1,060.4	0.04%	No material
employee stock warrants	2021/7/0	2022/5/13	5,400,000	1.43%			After 5 years (from the 5th year) 66% After 5 years (from the 6rd year) 100% (Total)	0	NT\$0	5,148,000		1.35%	impact
		2022/9/29					(1000)	0	NT\$0	178,800	NT\$414.0	0.05%	<u>/o</u> /o
	2022/7/21	2022/11/10	3,938,618	1.03%				0	NT\$0		NT\$432.0	0.03%	
	2022/1121	2022/12/22	3,938,018	1.0570				0	NT\$0	2,597,018		0.68%	
		2023/3/14						0	NT\$0	1052,800	NT\$482.0		No material
2022 Rules for issuance of employee		2022/12/22				10 years Issuance of new shares	From the date when two full years have elapsed after the Grant Date and the achievement of the job performance objectives, the Optionee may exercise	0	NT\$0	1,745,341	NT\$439.0	0.46%	impact
stock	2022/11/30	2023/3/14	2,865,341	0.75%			his/her Options in accordance with the schedule and percentage respectively: Vesting and Exercisable Date 2/3/4/5 years Vesting Percentage 25%/25%/25%/	0	NT\$0	1,120,000	NT\$482.0	0.29%	No material impact

Names, acquisition, and subscription of managerial officers who have obtained employee share subscription warrants as well as employees who rank among the top ten in terms of the number of shares obtained via employee stock warrants

March 31	, 2023,	Unit:	Shares;	NT\$;	%
----------	---------	-------	---------	-------	---

				Proportion of		Exercised	d (Note 2)		Not exercised (Note 2)					
	Title	Name	Stock subscriptions obtained (Note 2)	Proportion of subscribed shares acquired to the total issued and outstanding shares	quantity	Subscription price		Number of subscribed shares and proportion thereof as part of issued shares	quantity	Subscription price		Number of subscribed shares and proportion thereof as part of issued shares		
	General Manager	Wei Chen												
Managerial officer	President	Budong You				NT\$98.5				NT\$98.5				
	riesident	Michael Grimm	258,000	0.07	174,000	NT\$178 NT\$552.5	NT\$ 435,000	0.05	84,000	NT\$178 NT\$552.5	NT\$ 210,000	0.02		
onnoon	Fellow	Jaime Tseng	_			NT\$618.7	455,000			NT\$618.7	210,000			
	VP of Asia Sales	Chih-chung Lu	-			11,5010.7				11,0010.7				
	Chief Financial Officer	Shao-wei Chen												
		Yuan Xiaolong								NT\$65.5				
		Zhao Chen								NT\$84.1				
		Huang Qiukai				NT\$65.5				NT\$128.2				
		Xu Xiaoru				NT\$84.1				NT\$137				
Employee	Employee	Sun Liangwei	9,652,371	2.53	5,374,600	NT\$128.2	NT\$	1.41	4,277,771	NT\$98.5	NT\$	1.12		
(Note)	Employee	Fan Hongfeng	9,052,571	2.55	3,374,000	NT\$137	13,436,500	1.41	4,277,771	NT\$110.8	10,694,427	1.12		
		Xiaoming Duan				NT\$98.5				NT\$178				
		Ji Weigui				NT\$110.8				NT\$407.5				
		Liao Jiawei								NT\$618.7				
		Han Jae Og								NT\$439				

Note : Refers to non-managerial employees in the top 10 list in terms of the quantity of stock warrants subscribed.

## VI. New restricted employee shares:

(I) Implementation state of new restricted employee shares

March 31, 2023, Unit: Shares; NT\$; %

											525, 0 mt. 5 ma		
Categories of new restricted employee shares		f New Restricted ee Shares		f New Restricted ee Shares	2021 Iss	uance of New R	Restricted Emplo	oyee Shares	2022 Issuance of New Restricted Employee Shares				
Date of effective		/6/27	2020	0/6/24			1/7/22			2022			
registration	280	,000	600	,000		60	0,000	1		600,	000	•	
Date of issuance	2019/12/20	2020/3/18	2021/3/23	2021/6/17	2021/8/31	2021/12/14	2022/5/13	2022/5/13	2022/9/29	2022/11/10	2022/12/22	2023/3/14	
Number of new restricted employee shares issued	184,924	95,076	325,160	80,800	64,600 9,200 206,200 320,000				86,553	55,132	302,710	21,876	
Issued price	Issued a	at NT\$0	Issued	at NT\$0		Issued	at NT\$0	•		Issued a	t NT\$0		
Proportion of new restricted employee shares issued as part of total equities that have been issued at the time of issuance (%)	0.05%	0.03%	009% 0.02%		0.02%	0.00%	0.05%	0.09%	0.02%	0.01%	0.08%	0.01%	
Prerequisites for receiving new restricted employee shares	<ul> <li>Employee shares.</li> <li>The Company's operational goals</li> <li>The Company's operational goals</li> <li>refer to the Company's gross</li> <li>margin and operating margin for</li> <li>the year before the vesting date,</li> <li>not lower than the average</li> <li>standard of companies in the same</li> <li>Ine Company's operational goals</li> <li>The Company's operational goals</li> <li>the Company's gross margin and operating</li> <li>margin for the year before the vesting</li> <li>date, not lower than the average standard</li> <li>of companies in the same</li> <li>Corp. and Realtek Semiconductor Corp.,</li> </ul>				since grant of the vesting of shares, and t be given 100 2. Type B. Emp since grant of the vesting of shares, and t be given 100 The Company' margin and op date, not lower same industry, Microelectroni the same year.	)% of the new re ployees who hav late, and is still of late after allotme the Company ha 0% new restricte s operational go erating margin f • than the averag namely MediaT tes Corp. and Re	employed by the ent of new restri- s met its operati- estricted employ- ve been employ- employed by the ent of new restri- s met its operati- ed employee sha vals refer to the 0 for the year befor- ge standard of co- fek Inc., Novate ealtek Semicond	e Company on icted employee ional goals, will yee shares. ed for three years e Company on icted employee ional goals, will ares. Company's gross re the vesting ompanies in the k luctor Corp., in	since grant dat vesting date at and the Comp. 100% of the n 2. Type B. Empl- since grant dat vesting date at and the Comp. 100% new res The Company's of margin and oper- not lower than the industry, namely Corp. and Realte	te, and is still en fter allotment of any has met its of ew restricted em oyees who have te, and is still en fter allotment of any has met its of tricted employed operational goal ating margin for te average standa MediaTek Inc.,	been employed for poloyed by the Co new restricted em operational goals,	mpany on the polyee shares, will be given or three years mpany on the polyee shares, will be given upany's gross he vesting date, in the same ectronics	
reouterono ana		0 0	· · · ·	nay not sell, pledge, tra e vesting conditions ma		· 1		1 .		ayout or cash ca	pital increase, no	r has voting	

Categories of new restricted employee shares		f New Restricted ee Shares		of New Restricted ee Shares	2021 Iss	uance of New R	estricted Emplo	yee Shares	2022 Issuance of New Restricted Employee Shares						
receiving new restricted employee shares	3. After issuing n employee may	power in Silergy. After issuing new restricted employee shares allotted to the employee, it should be submitted to a trustee or custodian in accordance with the contractual terms; prior to fulfilling the vesting conditions, the employee may not, for any reason or using any method, seek their return. fter issuance of the new restricted employee shares, the employee shall submit them to a trustee or custodian in as per the contractual terms; prior to fulfilling the vesting conditions, the employee may not, for													
Safekeeping of new restricted employee shares	any reason or usi	The issuance of the new restricted employee shares, the employee shall submit them to a trustee or custodian in as per the contractual terms; prior to fulfilling the vesting conditions, the employee may not, for ny reason or using any method, seek their return. When an employee has voluntarily resigned, been dismissed, or severed, or applied for leave without pay, Silergy shall recover, at no cost to it, any shares issued to him/her that are yet to meet the vesting													
Action for handling allotments or subscription to new shares by employees who are yet to meet the prerequisite conditions	<ol> <li>conditions.</li> <li>New restricted power in Silerg</li> <li>If an employee any compensat</li> <li>Silergy will rej</li> <li>Shares free fro share transfer s</li> </ol>	employee shares the gy. violates, prior to r tion. possess and termina m restrictions will suspension in accor	hat are yet to meet the neeting the vesting co ate without any comp not have voting power dance with law, book	nissed, or severed, or ap e vesting conditions ma onditions, Paragraph (8 ensation any new restr er or privileges related t closure date for issuar uities, and during a per	ay be eligible for ) of this Article icted employee to distribution c ince of bonus sha	on the expiration shares that are soft shares or divi- ares, book closu	nt in Silergy, bu on or terminatio yet to meet the v dend despite an re date for distr	t may not be eligil n of proxy authori vesting conditions employee satisfyi ibution of cash div	ble for dividend p ization of Silergy, pursuant to the co ng vesting conditividend, or book cl	ayout or cash ca the company w onditions in the ions 15 business osure date for c	pital increase, nor ill repossess the sl regulations of issu days prior to the ash capital increas	has voting nares without nance. temporary			
Quantity of new restricted employee shares that have been recovered or repurchased	-	-	-	2,000	1,200	-	2,000	-	-	-	-	-			
Quantum of new restricted shares extinguished	0	0	0	0	63,400	9,200	0	0	0	0	0	0			
Quantum of new restricted shares not yet extinguished	184,924	95,076	325,160	78,800	0	0	204,200	320,000	86,553	55,132	302,710	21,876			
Proportion of new restricted shares remaining restricted as part of total equities issued	0.05%	0.02%	0.09%	0.02%	-	-	0.05%	0.08%	0.02%	0.01%	0.08%	0.01%			
Impact on shareholders' equity	Calculated accord on the shareholde		ed vesting periods of	circulating shares of Si	lergy at the tim	e of issuance. T	he impact of dil	ution on the earni	ngs per share (EP	S) of Silergy is	limited, and has li	mited effect			

- 65 -

(II) Name of managerial staff and top 10 employees who have acquired new restricted employee shares, and the state of acquisition

March 31, 2023, Unit: Shares; NT\$; %

			New	Proportion of new		Restr	ictions lif			Restrictio	ons not li	fted
	Title	Name	restricted employee shares acquired	restricted employee shares issued as part of total equities issued	Quantum of shares no longer restricted	Issue price	Issue amount	Proportion of shares no longer restricted as part of total equities issued	Quantum of shares still restricted	Issue price	Issue amount	Proportion of shares remaining restricted as part of total equities issued
Managerial	VP of Asia Sales	Chih-chung Lu										
officer	Chief Financial	Shao-wei										
	Officer	Chen									-	
		Liao Jiawei	-	0.17								
		Xu Xiaoru						0.08	336,800	NA		
		Zhao Chen			224.000	NA	-					
		Sihua Wen	660,800									0.09
		Jon Imperato	000,800	0.17	324,000							0.09
Employee	Employee	Cai Jun										
(Note)	Employee	Ravi										
		Ambatipudi										
		Han Jae Og										
		Yuan										
		Xiaolong										
		Liao Jiawei										

Note: Refers to non-managerial employees in the top 10 list in terms of new restricted employee shares issued.

- VII. Status of mergers and acquisitions or issuance of new shares for the purpose of acquiring the shares of another company: None.
- VIII. Implementation of capital allocation plans: Up to the quarter preceding the date of printing of the annual report, Silergy has no uncompleted public issue or private placement of securities or where the benefits of the plan have yet to be realized.

## **Chapter V** Business operations

#### I. Business description

- (I) Business scope
  - 1. Major details of business operations

The Company is primarily engaged in research, development, design, and sales of analog and mixed-digital IC. Its products have a wide range of applications, mainly applicable in the 3C industry, cloud server, industrial field, automobile, 5G communication, including LED lighting, tablet computers, notebook computers, solid-state drives, video surveillance systems, servers, digital set-top boxes, smart speakers, smartphones, multi-media televisions, LED backlight modules, routers, mobile power sources, automobile electronics, communication station, and smart meters. The Company has also been increasing its terminal application, such as TV panels, mobile phone rapid charger, the medical field, etc.

2. Business proportion of major products

End-user application of products from the Company can be divided into four main categories: consumer products, industrial products, computer products, and communication products.

								Unit	: NT\$ thousan	ıd; %
Major products	2018		2019		2020		2021		2022	
Major products	Amount	%	Amount	%	Amount	%	Amount	%	Amount	%
Consumer product	4,199,016	45	4,634,446	43	5,273,049	38	8,473,275	40	9,083,593	39
Industrial product	3,695,146	39	4,095,557	38	4,717,991	34	7,131,173	33	7,753,103	33
Computer product	1,162,125	12	1,508,889	14	2,358,996	17	3,660,874	17	3,112,222	13
Communication product	357,873	4	538,889	5	1,526,409	11	1,998,215	9	2,614,391	11
Automotive	-	-	_	-	-	-	242,529	1	947,776	4
Total	9,414,159	100	10,777,781	100	13,876,445	100	21,506,066	100	23,511,086	100

#### 3. Current products (services) offered by the Company

Analog IC is the main product currently offered by the Company. The product is widely used in consumer electronics, industrial, computer, and 5G communication products. Silergy provides different kinds of chips for the design needs of end-user products. For example, Silergy provides battery charge management chips, DC to DC conversion chips, over-current protection chips, electrostatic protection equipment, LED backlight driver chips, and PMUs for tablets. Silergy provides LED lighting driver chip for LED lighting. For set-top box, Silergy provides AC to DC conversion chip, DC to DC converter chip, over-current protection chip, EMI protection equipment, etc. For smart meters, Silergy provides System on Chip (SOC) and high precision current detection solutions with Energy measurement IC.

#### 4. Development projects for new products (services)

Silergy will continue to invest in developing new generation of products and technologies, including new generation of semiconductor manufacturing processes, new generation of digital control solutions, mobile phone rapid charging solutions, wireless charging, related applications of the Internet of Things, automotive supplies, related applications of major home appliances and signal chain application productions. Silergy will update process technologies

of its existing products and develop new patents to create integrated IC products with higher efficiency, smaller size, more diversified, and fewer peripherals. These new products can then be used in applications with higher performance requirements while attaining competitive advantage over other businesses within the same industry.

- (II) State of the industry
- 1. Current state and development of the industry
  - (1) Summary of the current state of semiconductor market and IC design industry

The semiconductor industry is a key sector for industrial equipment, computers, network communications, and consumer electronics, and is currently a basic industry that supports developments in other related fields. In response to active developments in computer, communication and consumer (3C) products as well as demands for smart, low-power industrial solutions, shorter product life cycles, and faster performances, the Company has diversified its operations and increased product development to expand the product portfolio. Release of new products, replacement of older models, and market growth will increase the requirements for the semiconductor industry and contribute to the growth of the market.

The semiconductor supply chain in Taiwan is maturing rapidly with specialization in up, mid and downstream operations of the industry that provide an excellent environment for developing the IC design sector and allow IC design houses to focus on design of IC fabrication to be subcontracted to wafer foundries to create IC wafers. After front-end testing, the tested wafers can be transferred to a packaging company for singulation and packaging. The packaged IC then undergoes back-end testing at a professional testing plant to complete the final product.

IC components can be divided into two major categories: digital logic IC and analog IC. A digital IC uses a non-continuous method for signal transmission (0 and 1) and is often used for processing digital information such as computation, control, and storage. Digital IC has advantages in dimension, speed, and power consumption (and thus is process-driven). An analog IC, on the other hand, is often in charge of processing continuous analog signals collected from the natural environment, including light, heat, electricity, speed, and pressure. It serves as a bridge between various sets of physical information and a digital electronic system, and requires collaboration in process, circuit design, and physical specifications of the semiconductor component. Equilibrium must be attained between chip performance and cost, and the resulting balance will determine the final quality that can be achieved by the digital product. Therefore, component characteristics will be considered more important for analog IC (and thus is design-driven). Key properties include reliability, stability, power consumption, power conversion performance, and voltage, and current control abilities.

(2) Power-management IC

Due to growing concern for environmental protection and energy saving, interest has spurred in energy-saving technologies currently making it a major area of development for the Company. Analog IC is indispensable and has a critical role in power-management ICs (PMIC) used during system operations to control current and voltage supply to ensure that both are within ideal ranges. Power-supply device quality will directly affect the service life of an electronic product. Recent development in power-supply devices has focused on smaller size, power efficiency, and durability. To ensure that a product is capable of meeting these objectives, the key would be to provide highly efficient (high performance) power-supply devices with stable and high voltages, and low noise interference. Any IC that includes these control functions is called a power control/management analog IC. The market maintains steady growth every year, consumer electrics, 5G internet and communication, mobile communication field, cloud serer, industrial application are currently the major markets. In the future, we will focus on the development of artificial intelligence, electric cars and internet of vehicles.

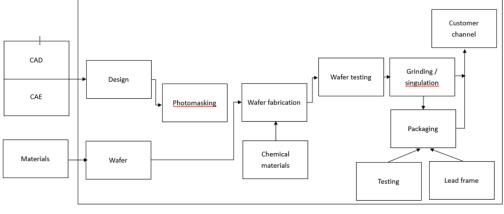
The power-management unit (PMU) is a highly integrated power-management solution designed for portable and mobile applications. Multiple power-management devices that are traditionally separate from each other can be integrated within a single package to enhance power-conversion performance, reduce power consumption, and the number of components in a single product to adapt to smaller board spaces. PMU integrates as many power channels as possible within a limited volume. Based on the requirements of each subunit, it provides highly efficient power supply, clean power with low noise, or power-on sequence control required for the system, making it the preferred choice for system power supply.

Over the past 10 years, smart handheld devices have developed rapidly in the market. Overall, the end market will continue to grow rapidly. The market demand of PMU has a chance to achieve a high developing trend than what the market previously expected.

Development trends in smart terminals and products include larger screens, thinner sizes and light weights, as well as smaller battery sizes. There is also a demand for longer battery life while maintaining current battery capacities. To meet these demands, smart power management will become indispensable in addition to improvements to IC power consumption. The PMU market is therefore expected to have excellent developments in the future.

2. Correlation with up, mid, and downstream industries

The Company is a fabless IC design house and is positioned at the very upstream section of the IC industry as well as the industrial value chain. To obtain the final product, additional IC production processes such as masking, fabrication, packaging, and testing as well as final product assembly are necessary. Major overseas companies are often integrated device manufacturers (IDM) that integrate up and downstream processes of design, fabrication,



packaging, testing, and assembly of product systems. The Company has a size comparable to the average IC design house in Taiwan, where the industrial supply chain is segmented into up and downstream processes, with individual companies specializing in each of the processes to derive benefit from the division of labor. The tested final product is then sold to a product system assembly company to create the desired product system. Unlike other IC design houses that are completely reliant on the technologies of the wafer foundry or packaging company and therefore limited to the production techniques of other companies, the Company has developed its own semiconductor fabrication, packaging, and independent testing technologies that are then outsourced to other companies. The Company therefore has a virtual IDM business model. Its proprietary processes offer both long-term technical and cost advantages, and help delay infringement by competitors to protect the profitability of its new products.

#### 3. Trends in the development of various products

Power management IC (PMIC) is the most fundamental and critical analog IC product. Power management has always been one of the most popular markets in the semiconductor industry. A PMIC is considered a key component for every electronic product and relates to the technical field of high power analog circuits. PMIC is primarily used to provide an electronic product with stable and suitable voltage and current and directly affects the usage life of the electronic product. The continuous increase in the function of consumer electronic products, as well as the demand for automatic automobile and industrial automation, resulted in the gradual development of lower power consumption, lightweight, smaller sizes, integration of multiple functions, and a higher requirement for product lifecycle and reliability of terminal devices. To meet these demands, key issues that must be addressed by a PMIC include the capability for improving power-system efficiency, power-saving function, and reduction in IC component packaging size to minimize the area occupied on the printed circuit board (PCB). As CPU performance continues to improve, power stability and voltage precision become increasingly important. Additionally, higher levels of integration not only reduce the number of components, but also provide other benefits that include reduced system-level power consumption, improved system reliability and quality, enhanced production yield, and lower production cycle time that translates into reduced cost.

Due to growing concerns for environmental protection and energy conservation issues, energy-saving technologies have currently become an important area of development. PMIC therefore plays a critical and indispensable role in this field. In addition to demand for low power consumption and ultra-low passive power consumption, energy-efficient and lead-free packaging processes became key requirements for environmental protection, low energy, and other green concepts. PMIC manufacturers must therefore consider restrictions imposed by statutory regulations for environmental protection. Compliance with environmental protection laws and green energy requirements will therefore be a major direction of development in PMIC designs.

#### 4. Competition

The Company focuses on PMIC design and development. The following is an analysis of competing product series offered by PMIC design companies in other countries and Taiwan that are similar to those offered by it:

Competitors	Major competitors			
Product project	Overseas	Taiwan		
PMIC	TI、Maxim、ON semi、ADI	Global Mixed-mode Technology Inc., and Leadtrend Technology		

In comparison with fellow competitors in the same industry from Taiwan tend to offer analog products to computer markets dominated by European and American suppliers, Silgery has been offering proprietary products featuring high efficiency, high levels of integration, and small sizes designed for emerging consumer products and industrial products instead since established. Examples include low-energy consumption set-top boxes and notebook computers that require long battery life and smaller, thinner dimensions, as well as LED lighting markets that demand high performance and long service life. After gaining the customer's confidence in product quality and service for these 10 years since established, the Company then expanded research and development efforts to its products and technical fields. Clear product positioning policy and its rapid and effective decision-making processes allow the Company to increase its product portfolio. No competitor from Taiwan in the same field of analog IC is able to match the scope of the product portfolio offered by the Company. In terms of product performance, most analog IC design houses are subject to process and technical restrictions as they outsource wafer fabrication and IC packaging to other companies. As a result, such companies offer product features with low levels of differentiation. Silergy has its own wafer process, packaging process, as well as testing and development technologies. The patents that we currently own involve processes, electronic components, packaging, control strategies, current configuration, system framework, etc., and have successfully moved into mass production. Exclusive patents and technologies owned by the Company relate to a. the ability to reduce the IC chip area and the number of external components, and helping to improve the precision for voltage/current control and enhance the reliability and stability of circuit performance; b. reduce the switching resistance to help lower power loss, alleviate heat dissipating requirement, improve conversion ratio, and extend battery life; c. increase switching frequency to help reduce the circuit volume and mass, and accelerate response speed, allowing a product to achieve lower circuit costs, faster design processes, and enhanced performance; d. a diversified product line that provides comprehensive solutions. Products of the Company are therefore more competitive.

The main business team of Silgery comes from the Silicon Valley in the United States, and has many years of experience working with global leaders in the same field, providing a strong foundation in technical innovation. Silergy has established business centers in China, Korea, and Taiwan, and therefore enjoys cultural and ethnic advantage when pursuing business expansion in the Asia-Pacific region, and is also able to offer local technical support and product development projects. As Silergy expands, new business units will be established in the US, Europe, Japan, and India. The Company has adopted a fabless IC design house business model. As it has developed a large number of key technologies independently, it is able to shorten new product development cycle times. Continuous production process improvements also effectively reduced costs enabling it to earn higher profit margins.

# (III) Technologies and recent R&D efforts

1. R&D investments made in the most recent fiscal year up to the publication of	this report
---	-------------

					\$ thousand, 70
Item	2018	2019	2020	2021	2022
R&D expenses	1,398,259	1,609,810	2,161,121	3,202,832	4,460,370
Consolidated net revenue	9,414,159	10,777,781	13,876,445	21,506,066	23,511,086
As a proportion of consolidated net revenue	14.85	14.94	15.57	14.89	18.97

Unit: NT\$ thousand; %

# 2. Successfully developed technologies or products

Year	R&D results	Description
2000	1. First in the industry to realize 6V/2A high-performance and high-power-density synchronous step-down modulator in an SOT23 package.	The product is provided with an SOT23 package, making it the smallest 2A DC/DC product in the industry. It is often used in set-top boxes, notebook computers, LCD television, switchboards, and other electronic products.
2009	2. First in the industry to realize 6V/3.5A high-performance high-power-density synchronous step-down modulator in a DFN 3x3 package	The product is provided with a DFN 3x3 package, making it the smallest 3.5A DC/DC product in the industry. It is used in notebook computers, switchboards, smart TV, and other electronic products.
	1. First in the industry to realize 16V/2A high-performance high-power-density synchronous	The product is a 16V/2A high-performance high-power-density synchronous step-down conversion in an ultra-small SSOT23 package, and is used in set-top boxes, notebook computers, LCD television, switchboards, and other electronic products.
	<ol> <li>Smallest dual-channel 6A smart current-limit switch package (DFN 2x2) in the industry</li> </ol>	The product is the smallest dual-channel 6A smart current-limit switch (DFN 2x2) in the industry, and is used in servers, notebook computers, and other electronic products.
2010	3. First in the industry to realize 30V/1.2A high-performance high-power-density synchronous step-down modulator in an SOT23 package.	The product achieves 30V/1.2A high-performance high-power-density synchronous step-down conversion in an ultra-small SOT23 package, and can be used in set-top boxes, switchboards, mobile televisions, and other electronic products.
	<ol> <li>Smallest 6V/6A high-performance high-power-density synchronous step-down modulator package (DFN 3x3) in the industry.</li> </ol>	The product is the smallest 6V/6A high-performance high-power-density synchronous step-down modulator package (DFN 3X3) and is used in smart LCD TV, notebook computers, and other electronic products.
	5. First in the industry to realize a 30V/2A buck-boost MR16-LED driver in an SOT23 package	The product is the first 30V/2A buck-boost MR16-LED driver in an SOT23 package, and is used for display-case LED lighting and in other similar settings.
	1. First in the industry to provide a high performance isolated single-stage PFC primary quasi-resonant control LED driver.	The product is the first high-performance isolated single-stage PFC primary quasi-resonant control LED driver released in the industry, and is used in various types of LED lighting like LED light bulbs and T-type lighting.
2011	2. First in the industry to provide a non-isolated PFC quasi-resonant control buck-boost LED driver	The product is a high-performance non-isolated PFC quasi-resonant buck-boost LED controller and can be used in various types of LED lighting like LED light bulbs and T-type lighting.
	<ol> <li>Smallest 6V/6A high-performance high-power density synchronous step-down modulator package (DFN 2x2) in the industry</li> </ol>	The product is the smallest 6V/6A high-performance high-power-density synchronous step-down modulator package (DFN 2X2) and is used in high-definition set-top boxes, LCD TV, notebook computers, switchboards, and other electronic products.
	4. High-performance non-isolated PFC quasi-resonant control step-down LED driver	The product is a high-product non-isolated PFC quasi-resonant step-down LED driver and is used in various types of LED lighting like LED light bulbs and T-type lighting.

Year	R&D results	Description
	5. First in the industry to realize	The product is an 18V/2A high-performance high-power-density
	18V/2A synchronous step-down	synchronous step-down modulator in an ultra-small package
	modulator in an SOT23-6 package	(SOT23-6), and is used in LCD TV, switchboards, and other
		electronic products.
	6. First in the industry to realize	The product is a 30V/6A high-performance high-power-density
	30V/6A synchronous step-down	synchronous step-down modulator in an ultra-small package (DFN
	modulator in a DFN 4x3 package	4x3), and is used in LCD TV, smart displays, and other electronic
		products.
	7. First in the industry to provide a	The product is the first single-stage isolated PFC primary
	single-stage isolated PFC primary	quasi-resonant LED driver realized in the ultra-small SOT23
	-	package released in the industry, and is used in various types of
	an SOT23 package	LED lighting like light bulbs and T-shaped lighting.
	1. First in the industry to realize a	The product is the first high-performance non-isolated PFC
	non-isolated PFC quasi-resonant	quasi-resonant step-down LED controller realized in the
		ultra-small SOT23 package and is used in various types of LED
	SOT23 package	lighting like LED light bulbs and T-type lighting.
		The product is an ultra-high-performance high-power-density
	step-up modulator in an SC70	synchronous step-up modulator realized in an SC70 package and
	package	can be used in a battery power supply system for applications like
	3. Smallest 6V/3A synchronous	portable healthcare systems. The product is the smallest 6V/3A high-performance
		high-power-density synchronous step-down modulator package
		(DFN 2X2) that can be used in notebook computers, switchboards,
	2x2) in the industry	and other electronic products.
	4. First in the industry to realize a	The product is the first high-performance non-isolated PFC
2012	non-isolated PFC quasi-resonant	quasi-resonant buck-boost LED controller realized in the
	-	ultra-small SOT23 package that can be used in various types of
	SOT23 package	LED lighting, including LED light bulbs and T-type lighting.
	5. First in the industry to provide a	The product is the first high-performance primary control
	high-performance primary	quasi-resonant operation flyback constant voltage output controller
	quasi-resonant operation flyback	released in the industry, and can be used in an AC/DC adapter
	constant voltage output controller	power source, battery charger power source, and other products.
	6. High-performance smart	The product is a high-performance smart synchronous rectification
	synchronous rectification driver	driver that can be used in AC/DC adapter power source, etc.
	7. Smallest 5-channel 12C control	The product is the smallest 5-channel 12C control
		high-performance high-power-density power management IC
	module package in the industry	(PMIC) in QFN 4x4 package, and can be used in a solid-state
		drive and other electronic products.
	1. Smallest high- performance 6A	The product is provided in the DFN 2x2 package, the smallest
		package in the industry, and offers an efficiency of at least 95%. It
	IC package (DFN 2x2) in the	can be used in large-capacity mobile power supply, tablet
	industry 2 First symphronous stop up	computers, etc.
	2. First synchronous step-up smart-charging IC in the industry	The product is the first synchronous step-up charging IC released in the industry, offering a maximum output current of 6A. It can be
2013		used to charge a 2-cell Li-ion battery and has an area that can be
		packaged within DFN 3x3. Can be used for high-end DSC and
		mobile power supply.
	3. First in the industry to realize a	The product is the smallest built-in high-voltage MOS LED driver
		IC in the industry, and can be used in low-power LED light bulbs.
	an SOT23 package	
	1. Industry's first silicon-controlled	The product is the first compatible silicon-controlled
	light-modulating MR16 driver IC in	light-modulating MR16 LED driver IC (in QFN 4x4 package)
	the industry	released in the industry.
2014	2. Released industry's first 30V, 15A	The product is the first completely integrated large current
2014	synchronous step-up IC in DFN 4x4	synchronous step-up IC in the industry, and allows a maximum
	Synthetic de step up i e in Bill int	
	package	input current of 15A and a maximum output voltage of 30V. It can

Year	R&D results	Description
	1. Released industry's first motor driver	The product is the smallest motor driver IC in the industry, and
	IC in an SOT23 package	can be used to drive small motors in Internet of Things (IoT) applications.
2015	2. Released industry's first-high	The product is the first high-performance MOS built-in 6.78 MHz
		wireless charging emitter IC of the industry.
	wireless charging emitter IC in the	
	industry. 1. Released industry's smallest SOT23	The product is the smallest Triac light-modulating LED driver IC
	package embedded with 500V MOS,	in the industry, and is provided with high performance and high
	equipped with PFC dimmable LED	PF. Applicable for various LED light bulbs compatible with a
2016	driver IC.	Triac light modulator.
	2. Released industry's first dual-output	The product is the smallest dual-channel DC/DC IC package in the
	DCDC IC in SOT23 package.	industry, and can be used in electronic products requiring a small
	1. Palangad industry's first	size, such as SSD and USB Dongles. This product is the first non-inductive high-efficiency Triac
	1. Released industry's first non-inductive, high-efficiency Triac	dimmable driver chip in the industry. It is applied to LED lighting
	dimmable driver IC.	products.
	2. Released industry's smallest	Industry's smallest 28V/10A four-switch fully integrated buck
		converter chip in an QFN4x4 package in the industry. It is applied
	buck converter IC in QFN4x4	to high end USB PD products.
	package.	
2017	3. Industry's smallest 3.2x3.2 high-efficiency SSD PMIC.	This product is the smallest packaged and high efficiency product and mainly applied to SSD in the industry.
2017	4. Industry's smallest QFN4x4 20W	This product is the smallest 20W fully integrated PMIC in the
	power bank PMIC.	industry.
	-	It is used in power bank for cellphone and has chips with fast
		charging.
		The product is industry's smallest switch protection component,
	reverse insertion, over-voltage and over-current protection in QFN2x2	which can prevent reverse insertion and equipped with over-voltage and over-current protection. The product can be used
	package.	in a wide range of applications such as computers, SSD, etc.
	1. Released industry's smallest single	Released industry's smallest single IC, single-inductor, 5-output
	IC, single-inductor, 5-output smart	smart dimmable LED driver IC in QFN5X5 package.
	dimmable LED driver IC in QFN5X5	
	package.	
	2. Industry's first non-inductive, non-MLCC, high-efficiency Triac	Industry's first non-inductive, non-MLCC, high-efficiency Triac dimmable driver IC.
2018	dimmable driver IC.	
	3. IOT buck DCDC IC with ultra-low	IOT buck DCDC IC with ultra-low static power dissipation, 0.5A
	static power dissipation, 0.5A current	
	in DFN2x2 package.	
	4. Industry's first single IC 60W PD	Industry's first single IC 60W PD buck-boost DCDC IC in
	buck-boost DCDC IC in QFN5X5 package	QFN5X5 package.
	1. Industry first high efficiency 30W	The world's first 30W isolated charge pump IC uses Silergy's
	isolated charge pump fast charger IC.	isolated charge pump circuit and Gen3 technology platform,
		providing smartphones with reliable, highly efficient, and fast
<b>C C C C</b>		charging.
2019	2. Industry leading miniLED driver IC	Industry-leading Mini-LED driver IC uses Silergy's proprietary
	for high quality display applications.	Gen3 technology platform to integrate 8x72 mini-LED driver circuit, obtaining high precision driving current and providing
		high-quality visual displays for notebook, tablet PC, and VR
		applications.

Year	R&D results	Description
	1.Industry leading power management IC for high performance UHD TV panel with the highest integration of functionalities	The signal chain products developed by Silergy, which have high requirements for precision and reliability, are targeted for high-end applications. The first IC is also used for high precision current detection.
2020	2.Industry's smallest 100W USB PD power switch IC in tiny QFN3x4 package	Industry's buck control IC in the smallest package that supports USB PD 100W output, which provides the best solution for smaller end products.
	3.Industry leading high sensitivity ambient light sensor IC with light spectrum similar to human eyes.	In the field of medical application, in addition to power supply products, the Company also provides light-sensing components to provide comprehensive solutions in heart rate and blood oxygen detection.
2021	1. First QR Flyback controller	As the market for smartphone fast charging is becoming more and more robust, Silergy's high power fast charging synchronous rectification solution is the first to break through the 200W charging power level, which makes it stand ahead of the current charger industry.
	2. AFE for 9-18 series cell Battery	The battery protection chip is the core power management solution for the energy storage market. Silergy's BMS solution provides the best monitoring and protection function for new energy sources with the largest number of strings.
2022	1. First 10MHz/20A Sync Buck in QFN3x4 First 18V/45A Sync Buck in QFN4x5	The Device adopts compact QFN package, with a switching frequency of up to 10MHz to realize a smaller PCB area which is only 1/4 of the ordinary frequency solutions. It reduces the BOM cost and greatly improves the overall power density of the solution, providing a faster response to load jumps for the CPU.
	2. First 18V/45A Sync Buck in QFN4x5	The maximum output current of the IC is increased to 45A in the same package type, which greatly improves the overall power density of the solution and provides a more compact power management solution for 5G telecommunications.

(IV) Long and short-term business development plans

- 1. Short-term development strategy and plan
  - (1) R&D strategies and plans
    - A. Improve voltage and current capacities and continue to revise design processes; monitor market trends and customer requirements to further expand market share of product applications.
    - B. Leverage power management related technologies and knowledge acquired and continue to develop PMIC related products; upgrade products to improve market position.
    - C. Continue to nurture new technology talents, increase the application ratio of products not related to power, and provide customers with comprehensive solutions.
    - D. Continue to improve product stability, reliability, and lifecycle, increase the proportion of R&D in products required in high-end applications, such as automotive electronics, industrial applications, 5G communications, and server products.
  - (2) Marketing strategies

- A. Continue to expand markets in China, Taiwan, and Korea, and continue to develop markets in Japan, India, Europe, and the US.
- B. Combine R&D technologies of the Company and customer requirements to provide comprehensive technical support; make use of distributor marketing network to improve the market share of the products.
- (3) Production strategies
  - A. Leverage the unique specializations of the semiconductor sector in China and Taiwan and provide flexible and customizable processes to meet special customer requirements and improve customer satisfaction.
  - B. Continue to pursue healthy relationship with wafer fabs and packaging and testing companies to maintain proper understanding of outsourcing arrangements, ensure access to production capacities, and monitor product delivery to meet customer requirements and offer related services.
- (4) Operations and financial strategies
  - A. Enhance employee training, inspire competence and potential, and improve management performance.
  - B. Prioritize employee welfare policy, and implement bonus sharing and performance bonus schemes to raise employee morale and strengthen corporate identity.
- 2. Long-term development strategy and plan
  - (1) R&D strategies and plans
    - A. Include market applications and requirements to provide a comprehensive product portfolio; use IC design experience, integration technologies and capabilities to expand the scope and depth of various product series; develop other high-end products to diversify products and satisfy the customer's need for total solutions.
    - B. Continue to develop key technologies and patents, and develop next generation products that correspond to industrial trends and developments to secure leading position for the products.
    - C. Actively develop other analog products and production technologies to provide customers with more one-stop services.
  - (2) Marketing strategies
    - A. Actively engage in new product platform R&D, expand overseas locations, and improve local services. Seek strategic partnership and opportunities with system companies to expand into different fields to improve sales.
    - B. Pursue continuous product upgrades to elevate the products as leading solutions in the PMIC market and build a brand image of a global technology leader.

- (4) Production strategies
  - A. Form long-term partnerships with upstream wafer fabs and packaging and testing companies to acquire strategic partners, jointly develop production processes with specialized functions, reduce production costs, and develop quality, multi-functional, and competitive products.
  - B. Continue to enhance planning and control over production sites, production capacities, and quality with key customers to improve customer services.
- (5) Operations and financial strategies
  - A. Promote globalization concepts and build global business management competencies; actively train and develop global business professionals to become a multi-national corporation.
  - B. Strengthen risk control and management, and enforce a stable, highly effective, and flexible business policy.

# II. Market, production, and sales

#### (I) Market analysis

1. Areas of sales (provision) of primary products (services)

Unit: NT\$ thousand; %

	Year	2018		2019		2020		2021		2022	
Area of sales		Amount	%	Amount	%	Amount	%	Amount	%	Amount	%
Domestic sales		-	1	-	-	-	-	-	-	-	-
Export (Asia)		9,414,159	100	10,777,781	100	13,876,445	100	21,506,066	100	23,511,086	100
Total		9,414,159	100	10,777,781	100	13,876,445	100	21,506,066	100	23,511,086	100

2. Market share

The Company is primarily focused on the design, R&D, testing, and sales of analog IC for various types of electronic products. It is also one of the few IC design houses in the world that is able to provide high-voltage, large-current analog IC in small packaging, and other relevant applications. Its products find application in power-supply products for consumer electronics, information, communication, automobile electrics, medical, server, and industrial applications for devices that include: tablet computers, LED TV, LED lighting, set-top boxes, notebook computers, solid-state drives, smartphones, smart TV, smart speakers, video surveillance systems, smart meters, and other analog products for various fields. It has R&D teams for IC design technology and systems technology as well as design capabilities for wafer fabrication and packaging technology that are well ahead of competitors in the same industry. It is able to customize customer specifications to resolve compatibility issues, providing products that offer three advantages - low power consumption, excellent heat dissipation, and small size.

- 3. State and growth of market supply and demand
  - (1) LED lighting

LED products have advantages that include reduced power consumption, lower heat dissipation, small size, long service life, and fast reaction rate. When compared to traditional lighting, LED lighting products provide significant advantages in terms of efficiency and generate significant energy saving benefits.

As traditional lighting companies accelerate their expansion into the LED lighting segment, leading multinational companies are able to secure cost and product advantages via OEM and ODM while leveraging their own advantages in channels and branding. The market structure of LED light bulbs/light tubes is likely to assume a centralized position in the future. Since the Company has acquired the LED lighting business of NXP in 2016, it was able to improve LED lighting technologies, provide a more comprehensive LED product range, and accelerate integration of LED lighting technologies, its customers, and the relevant sales channels.

(2) SSD

Traditional hard-disk drives (HDD) have a long history of development. In terms of storage space, transmission speed, and cost considerations, most corporations often prioritize HDD as their option for information storage. The working principle of traditional HDD is to induce magnetic changes to a disc platter electro-magnetically to store information digitally on the latter. However, traditional HDD are mechanical structures and its operations are often subject to metal fatigue, collision, wear, and other similar issues, and are thus more prone to damage and are difficult to repair. HDD also tends to be larger and heavier as well. Solid-state drives (SSD), on the other hand, are able to address most of the issues faced by HDD. The structure of an SSD is similar to that of memory cards and flash drives, and is internally provided with NAND Flash and control chips for operations. The simple structure and absence of mechanical components or operating principles meant SSD often achieves better speed and power consumption compared to a traditional HDD. Storage devices developed using NAND Flash components tend to be thinner, smaller, vibration resistant, and easy to carry about, and are thus able to replace HDD as the latter is difficult to miniaturize. As prices of primary components fall, and as the number of companies investing in the R&D of SSD main controller IC continues to grow, SSD controller performance is expected to increase, thereby helping to improve SSD's market penetration.

The global NAND Flash market benefits from the increasing number of product applications and demands for higher storage volumes. This allows the NAND Flash market to attain better growth compared to the entire memory market. Since its use in DSC, smartphones, and tablets, the market for SSD in notebooks (NB) has increased providing great potential for the global NAND Flash market. Storage devices that use NAND Flash components are able to satisfy 3C product requirements that include small size, vibration resistance, and portability. Production processes are becoming increasingly streamlined, helping to reduce NAND Flash costs, allowing such devices to enter the PC SSD market that offers great potential as well as high levels of price sensitivity. The biggest beneficiaries of this trend are global firms capable of controlling the sources of NAND Flash, the critical component of SSD. In addition to increased demand for SSD from Ultrabooks, the demand from cloud computing is also increasing significantly, especially since it offers faster speeds and lower power consumption compared to traditional HDD.

(3) Tablet computers

Tablet computers feature touch control, rapid power-on, and extended usage times, and offer other advantages by providing a reading mode that is similar to traditional reading. Since it was released, tablet computers proved to be extremely popular amongst consumers. More and more consumers are thus expected to use tablet computers to meet their gaming, internet browsing, and social networking needs.

(4) Smart TV

Smart TV integrates computer functions into a TV set, allowing it to connect to the Internet and combine a family TV set with the worldwide web. A user can easily acquire Internet content from the TV or browse for Internet entertainment channels or a wide variety of Internet media resources. Upon release, smart TVs have proved to be extremely popular amongst consumers. Next generation tablet computers use higher resolution TFT screens, more powerful CPUs, and additional communication functions, all of which have increased the demand for large current and multifunctional power-source ICs.

(5) Smart meters

The Company has acquired the smart watch and power efficiency and monitoring business unit of Maxim in 2016. The product portfolio offered mainly involves power performance and management applications for smart meters and Internet of Things (IoT). Smart meters play a key role in smart power grids and provide important functions in energy conservation. Such devices are widely used in North America and China, and substantial opportunities for growth are offered in Europe, India, and South American markets. Power performance monitoring IC also offers a great potential for development in performance management in a future IoT network. This acquisition of smart meters and power-monitoring ICs from Maxim included 70 patents and licenses of pioneering technologies in the industry and all of the technologies and licenses related to smart meters. The large number of customers from North America, Europe, and Asia will provide opportunities for growth of business revenue, enhance scale of corporate operations, and improve technological performance and product revenue for F-Silergy. These developments will help diversify the product catalog, sources of revenue, market spread, and customer base for the Company.

The Company will integrate the leading technologies of the product portfolio, products, and customer relationships with advantages it has in the field of PMIC market as well as provide highly effective solutions in the smart meters and power monitoring IC market. These efforts will continue to provide excellent solutions for the smart meter products market, pursue various types of market developments in various regions, and enhance the overall efficiency of the power-management supply chain in the regional market.

- 4. Competitive niche
  - (1) Strong R&D team and excellent R&D and creative capacities

Analog IC receives and sends continuous wave forms and thus is prone to noise interference. Continuous wave signals can be easily distorted by noise introduced by the external or internal circuits, negatively affecting the integrity of the output signal. Designs and technologies that preserve signal integrity must utilize circuit design techniques, special processing steps, and have full understanding and leveraging of the nature of transistors. However, to cultivate an analog IC design engineer, it requires technological experience accumulated over time, which could take more than 10 years. The level of professionalism is extremely high.

The core team of the Company comes from the Silicon Valley in U.S., and members have up to 15 years of work experience with leading multinational companies in the industry. Since the establishment of the Company in February 2008, the key technologies used in our products are developed by our research and development team. To date, we have acquired 1,227 patents and 357 are currently under review. Our design capabilities have gained recognition in the industry, and we also research and develop new technologies, integrate various product functionalities, and optimize our products, so as to gain competitive advantages in the market.

(2) Integrated IC design capabilities

The Company is a professional IC design house and thus must own key technologies to achieve product ownership and secure market competitive advantages. It has developed its own technologies in semiconductor fabrication and components, package designs and manufacturing, and independent testing, which can then be transferred to a partner for production. Standard IC design houses, on the other hand, are completely reliant on the technologies of wafer fabs and packaging companies and are therefore subject to technical restrictions in production. The Company is therefore able to develop ICs capable of dealing with higher voltages and currents compared to its competitors while reducing IC package size and preventing duplication of its products.

Products of the Company feature high technical barriers, high added-value, high levels of integration, high efficiency, small size, ease of use, and energy conservation. When compared to solutions offered by leading global firms, the products offer equal performance and technologies and can help reduce a user's overall cost, making it difficult to other competitors in the Greater China Region to surpass the Company. Due to these advantages, the Company was able to rapidly expand its market share, secure contracts with leading companies within a few years after its founding, provide substantial support to Silergy business expansion, and provide substantial competitive advantages and secure market position in the industry.

#### (3) Sufficient product catalog range and depth

The Company has R&D teams in IC design and systems technology, wafer fabrication and packaging technology design capabilities that are way ahead of competitors in the same industry, and is thus able to modify customer specifications to resolve compatibility issues, providing products that offer three advantages: low power consumption, excellent heat dissipation, and small size. It is able to provide different IC chips that match the power framework of various terminal products, including battery charging management IC, DC/DC-converter IC, overcurrent protection IC, LED backlight driver IC, and power management unit (PMU) for tablet computers; LED-lighting driver IC for LED lighting; and AC/DC-converter IC, DC/DC-converter IC, and overcurrent protection IC for set-top boxes. The Company also offers AC/DC-converter IC for cellphone chargers. Its products feature reliable quality and excellent performance. It also provides a comprehensive product catalog and a niche advantage of providing a customer with total solutions, allowing it to successfully enter the market for tablet computers, LED lighting, solid-state drive (SSD), LED TV, notebook computers, security and surveillance equipment, smart phones, and smart meters for the supply chain of branded companies or ODM/OEM subcontractors, laying a foundation for a broad market.

(4) Customer-oriented market strategy and building of healthy partnerships with the customer

Most electronic companies are clustered in areas around Taipei (Taiwan), Seoul (Korea), the Pearl River Delta and Yangtze River Delta. The Company has deployed field application engineer (FAE) teams at these locations and in areas where other key customers operate to provide comprehensive product development services. The Company also owns proprietary production process and system architecture IC design capabilities facilitating ease of use, reducing design cycle time for the user, lowering developmental costs, and providing prompt service and support. The Company is also capable of meeting customer requirements in product quality, delivery (with effective inventory and sales management), yield, and post-sales service. It also independently provides validation services for specific customers regarding laboratory instruments and equipment used by it to improve the timeliness of validation processes. It is thus capable of maintaining beneficial partnerships with its customers to benefit future business developments pursued by it.

- 5. Positive and negative factors affecting long-term development
  - (1) Positive factors

China is the world's largest market for semiconductors, and the market for this region exhibits a growth rate higher than that of the global average. Most semiconductors in China are imported. Given the drive for local production, local IC design houses in China have plenty of room for development. Silergy is one of the largest suppliers of analog ICs in China. As the leading of analog IC in China, Silergy has been establishing sales and R&D center in major cities each year through long term work. Silergy has also been expanding to overseas. Silergy has years of foundation in Taiwan and Korea and has been expanding its operating locations in U.S., India, and Japan. Therefore, the Company's growth in China, Asia and international markets can be expected. After years of technical innovation, Silergy has released a number of product series that feature pioneering technologies in the industry, and has established a positive brand image within the industry, specifically in the fields of LED lighting, solid-state drives (SSD), laptop, and other emerging applications.

- (2) Negative factors and response measures
  - A. Lack of professionals in analog IC design and sensitivity to HR changes

Analog IC designers need thorough knowledge in physics, and skills in production processes, and circuit design of semiconductor components. This field therefore poses a significant technical barrier of entry. Despite rapid improvements in computer-aided design and electronic design automation (EDA) that allow digital IC circuits to be simulated and designed using software programs, EDA is only of limited use in analog IC designing. Analog IC design therefore requires additional experience and designers must undergo longer periods of training compared to those involved in digital IC technologies. Currently, digital IC design industries provide substantially better resources and remuneration, and thus many skilled professionals are more likely to seek employment in it. The number of analog IC design professionals trained at various colleges, universities, and research institutions is limited. When coupled with increasingly rapid changes in market products, professional training is unable to keep pace with the demands of the industry.

#### Response measures:

In addition to providing an excellent work environment and channels of promotion, the Company also offers comprehensive training for a diverse selection of R&D professionals. It has continued to provide for employee welfare, share profits, and stock subscription schemes to attract first-rate designers. It also endeavors to build on employer–employee relationships and establish excellent communication channels to strengthen the identity and cohesion among employees and to reduce the turnover rate. The Company relies on its experienced leadership to create an effective training and management system, allowing inexperienced newly hired employees to quickly achieve personal growth and imbibe professionalism.

#### B. Over-reliance on wafer fabs and exclusion effects

The defining feature of IC design house is subcontracting of product fabrication and manufacturing to other companies. When the semiconductor industry does poorly, subcontracted fabs and manufacturers are often able to meet the needs of IC design houses, but it is not so when it is doing well, and they may not be able to cater to every demand. Securing enough production capacity of downstream subcontractors is therefore a key factor for achieving growth in corporate revenue and profitability for IC design houses.

#### Response measures:

Since its founding, the Company has established a close relationship with downstream subcontractors to secure production capacities and product delivery. The Company has yet to experience supply shortage or insufficient production capacity from a subcontractor. In addition to building long-term partnerships with various subcontractors, the Company also maintains constant and close monitoring of product fabrication and manufacturing status. As business scale expands and as the number of wafers per fabrication order increases, the Company is able to consolidate partnerships with subcontractors and overcome risk of production constraints. The Company also actively seeks partnerships with other subcontractors to meet expanded production needs and reduce the risk of over reliance on a few.

C. Infringement of intellectual property and potential legal litigations or indemnity risks

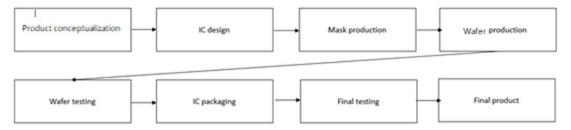
As the Company continues to grow, the number of competitors in the market will also increase, leading to an increased risk of infringement. Currently, patents and other intellectual property (IP) held by the Company are key factors to secure a leading position in the market. Any litigation will potentially have adverse effects on the reputation, sales, financial position, and business performance of the Company. Furthermore, the Company may have to spend extremely high amounts as litigation costs, or divert resources to respond to relevant litigations.

Response measures:

- \* Continue to invest substantial resources in product R&D and brand positioning and construct a comprehensive IP protection network system, and improve user awareness of the brand reputation related to products, services, and IP of the Company.
- \* Continue to comply with relevant statutory regulations such as copyright, patent, and copyright laws to reduce the possibility of relevant litigation or accusations.
- \* Use technical licensing and other methods to legally utilize the IP of partnering firms.
- \* Comply with the restrictions imposed by non-disclosure agreements.
- (II) Major uses and production process of the primary products
  - 1. Key applications of the primary products

Power management IC (PMIC) is the primary product offered by the Company. The main function and purpose of PMIC is to convert an electrical signal from an input power source to an electrical signal required by terminal equipment and supply the equipment with power. The Company seeks to provide products with higher performance and smaller volumes.

2. Production processes of the primary products



(III) Supply of primary raw materials

Primary raw materials	Main suppliers	State of supply
Wafer	Companies R, S, and U	Excellent

(IV) A list of any suppliers accounting for 10% or more of the company's total procurement in either of the two most recent fiscal years, the percentage of total procurement, and an explanation of the reason for change in these figures:

Unit: NT\$ thousand, %

		021		2022				
Item	Name	Amount	Proportion of total net procurement value for the entire year	Relationship with issuer	Name	Amount	Proportion of total net procurement value for the entire year	Relationship with issuer
1	Company R	3,850,168	60.71	None	Company R	5,092,634	55.98	None
2	Company T	1,180,148	18.61	None	Company T	1,831,533	20.13	None
3	Others	1,311,867	20.68	None	Company L	916,847	10.08	None
4					Others	1,256,830	13.81	None
		6,342,182	100.00	None		9,097,844	100.00	

Note: The Company has signed a non-disclosure agreement with the suppliers.

The Company directly procures wafers from a wafer fab. As wafer fabrication is a capital-intensive industry, there are only a limited number of companies offering relevant services. The Company therefore maintains a long-term partnership with its suppliers, and has not changed its primary suppliers.

(V) A list of any customers accounting for 10% or more of the company's total sales in either of the two most recent fiscal years, the percentage of total sales, and an explanation of the reasons for changes in these figures:

Unit: NT\$ thousand; %

								. ,
	2021				2022			
Item	Name	Amount	Proportion of total net sales value for the entire year		Name	Amount	Proportion of total net sales value for the entire year	Relationship with issuer
1	Company J	2,403,903	11.19	None	Company J	3,788,580	16.11	None
2	Others	19,102,163	88.81	None	Others	19,722,506	83.89	None

Note 1: The Company has signed a non-disclosure agreement with the customers.

Note 2: Financial information is prepared in accordance with the International Financial Reporting Standards (IFRS).

To develop and support more customers, the Company has adopted a channel distributor sales model for its main business strategy. However, it may also adopt direct sales model according to the business needs of the customer. In the two most recent fiscal years, changes to the sales to the aforementioned customers are primarily due to the customer's business expansion capacities and changes to the sales of the customer's downstream clients.

#### (VI) Production volume over the past two fiscal years

Unit: NT\$ thousand; thousand

Primary products capacity volume value capacity volume va	Year		2021			2022	
capacity volume value capacity volume value	Production volume						
	Primary products						Production value
PMIC – 6,827,452 10,123,607 – 5,133,849 11,97	PMIC	-	6,827,452	10,123,607	_	5,133,849	11,979,398

Note: The Company is a professional IC design house. Wafer fabrication, packaging, and testing processes are outsourced to other companies. Production capacities will not be relevant for the Company.

(VII) Sales volume over the past two years

Unit: NT\$ thousand; thousand

Year	2021					2022		
Sales volume	Domestic sales Export		Domestic sales		Export			
Primary products	Volume	Value	Volume	Value	Volume	Value	Volume	Value
PMIC	-	-	6,855,326	21,506,066	-	I	4,928,294	23,511,086

Note: Export refers to sales to areas outside Taiwan.

Due to rising demands for PMIC, the Company has continued to release new products while providing customers with comprehensive product development services. The Company is also able to meet customer requirements in product quality, delivery (with effective inventory and sales management), yield, and post-sales services, achieving gradual growth for product sales volumes and production volumes.

# **III. Employees Information**

Number, average tenure, average age, and the academic background of employees for the past two recent years up to the date of the publication of this report

				Unit: Persons; %
	Year	2021	2022	2023 till March 31
	Management	6	6	6
Number of	General employees	305	355	370
employees	R&D personnel	911	1132	1150
	Total	1222	1493	1526
Ave	erage age	rage age 32.9 33		33.4
Average	e work tenure	4.04	4.07	4.19
	PhDs	2.93	2.71	2.89
Academic qualification	Master's	43.37	43.51	43.45
distribution	Bachelor's	45.01	45.11	44.96
Distribution	College and below (include)	8.69	8.65	8.70

# IV. Disbursements for environmental protection

(I) Total losses (including damage awards) and losses (including fines) for environmental pollution during the most recent fiscal year up to the date of printing of the annual report, and an explanation of the measures (including corrective measures) and possible disbursements to be made in the future (including an estimate of losses, fines, and compensation resulting from any failure to adopt responsive measures, or if it is not possible to provide such an estimate, an explanation of the reason why it is not possible):

The Company is an IC design company and generates no specific pollution as wafer fabrication, packaging, and testing processes are subcontracted to other companies. The Company requires no facilities, equipment, or emission permits. In January, 2022, Silergy passed the environment system review of iso 14001 : 2015.

### V. Labor relations

- (I) List various employee benefit plans, continuing education, training, retirement systems, and the state of implementation as well as various employee–employer agreements and measures for protecting employee rights and also the interests of the company:
- 1. Employee benefit plans

To fulfill the vision of the Company in achieving creative technologies, total quality control, customer-oriented services, and sharing of profits, it has extended customer-related concepts to its employees, treating them as internal customers of the Company. This principle is used to plan the following welfare measures. Details are provided in the following:

- (1) End-of-year bonus and employee profit-sharing schemes to share corporate profit.
- (2) Quarterly events for employee recreation and to enrich their lifestyle and to strengthen inter-personnel relationships.
- (3) Regular employee health examinations and provision of group insurance to the employees.
- (4) Organize end-of-year events for the employees (annual dinner) to express gratitude for their hard work.
- (5) Organize various cultural and athletic activities at the organization level to build a corporate culture.
- (6) Organize anniversary tours of the Company to enhance corporate image amongst the employees.
- (7) Employees who have reached five years of service are given an additional 15 days of special leaves.
- (8) For employees with newborns, female employees are entitled maternity leave while male employees are given paternity leave. Every employee is entitled to family leave based on the number of children.
- (9) Employees or their immediate family members who encounter major illness or injury, the Company will according to the actual circumstance, provide financial assistance or leave.
- (10) The Company will give gift vouchers to employees for festivals or public holidays.

- (11) The facilities of the Company's new building are complete, which comprises a staff canteen, fitness center, shower room, nursery room, refreshment, and lunch break bed for every employee, so as to create a better working environment.
- 2. Status of employee training and education

The Company has organized various training programs to enhance professional competence and work performance of its employees.

- (1) Internal training: The Company organizes courses enrolling both internal and external instructors. On-site training and demonstration may also be arranged by supervisors.
- (2) External training: External training may be provided according to departmental or individual requirements of the employees. After external training, similar training will be imparted, according to actual requirements, to other employees in the Company.
- (3) Encourage on-the-job training, and provide course fee subsidies based on the subject of study and degree of relevance to the job.
- 3. Retirement system and state of implementation

The Company has set up sales offices or subsidiaries in China, US, Taiwan, Korea, Japan, India, etc. In accordance with the Labor Pension Act and relevant regulations, Taiwan subsidiary contributes 6% to every employee's retirement account every month; the employee may also voluntarily set aside an additional amount of not more than 6% of their salary to their retirement account every month. The rest of the companies shall abide by their respective local labor laws.

4. Employee–employer agreements and measures taken to safeguard the employee interests

The Company lays great emphasis on employer–employee relationships. In addition to enhancing communication between supervisors and subordinates in various departments, the Company also often holds internal meetings to improve corporate image. No serious employee–employer dispute has arisen due to the harmonious relationship that exists in the Company.

(II) Any loss suffered due to employee–employer disputes, and estimated loss and response measures for current or future incidents that may occur in the most recent fiscal year up to the date of printing of the annual report; where an estimate could not be provided, explain the reasons why a reasonable estimate could not be made: The Company has no employee– employer dispute in the most recent fiscal year up to the date of printing of the annual report.

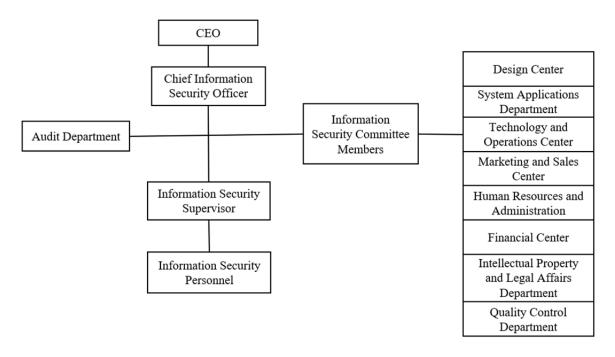
## VI. Information security management :

- (I) Information security risk management framework, information security policies, specific management plans and resources devoted to information security management:
- 1 Information security risk management framework:

At the end of 2022, the Company established the Corporate Information Security Group, which is managed by the CEO. The Information Security Task Force is under the Group, and its members include the Chief Information Security Officer, Information Security Supervisor, and Information Security Officers, to coordinate information security and protection-related policy development, implementation, risk management, and compliance with internal regulations, and to report to the board of directors on the effectiveness of information security management, information security-related issues, and information security planning in accordance with the legal and regulatory requirements of listed companies.

The auditing unit supervises the operation and auditing of the Corporate Information Security Group in accordance with the relevant operation system and regulations of the enterprise to ensure the effective operation of the Corporate Information Security Group and the effective control of information security. In order to ensure the effective control of information security risks and the effective handling of information security risk events, the head of each department of the enterprise shall serve concurrently as members of the information security committee.

Quarterly meetings are held to review and resolve the information security policy, the effectiveness of information security management measures, and the handling, closure and prevention of information security incidents.



2 • Information security policies:

Silergy establishes and implements an information security management policy to be followed by the Company's employees in order to maintain the confidentiality, integrity and availability of Silergy. The Information Security Department is the highest authority for information security, responsible for the planning and implementation of the information security system, and ensuring the effectiveness of handling information security incidents. In accordance with ISO27001 standard, the Company has introduced and developed a standard information security management system and manage information security based on the requirements of the system.

To prevent causing losses for the enterprises and clients losses due to information system disruption, data loss, and sensitive information leaking, Silergy has established information security management measures, objectives, and strategies in accordance with the requirements of ISO27001 standard.

• Information security management measures:

Tiered protection	• The security protection level of each type of information is decided based on the importance of each business system and the level of risk faced, and the protection is graded for reasonable investment.
Synchronous planning, construction, and operation	• Security construction should be synchronized with the business system planning, construction, and operation; negligence in any one of the steps may bring harm to the business system.
30% of technology and 70% of management	<ul> <li>Network and information security are not simply technical issues, but requires the adoption of security technology and products, while putting emphasis on security management, constantly improving various security management rules and regulations and operating procedures, and improving security management levels across the board.</li> </ul>
Emphasis on both internal and external operations	<ul> <li>Security operations need to be done both internally and externally, and while preventing external threats, monitoring of internal personnel behaviors and audit mechanisms shall be strengthened.</li> </ul>
General planning and step-by-step implementation	<ul> <li>The general planning and step-by-step implementation of the Company's information security construction are required, and a perfect information security system shall be gradually established.</li> </ul>
Risk management	• Conduct security risk management to identify security risks which may affect the information system and reduce them to an acceptable level at a lower cost.
Appropriate security	• There is no absolute security, as security and usability are contradictory. The balance between security and usability must be found to achieve appropriate security.
Continuous improvement	<ul> <li>Risk control is a prerequisite, and risk itself is a dynamic process. Silergy must review the current situation, tailor itself to the local condition, gradually amend the existing system and constantly improve its management standard.</li> </ul>

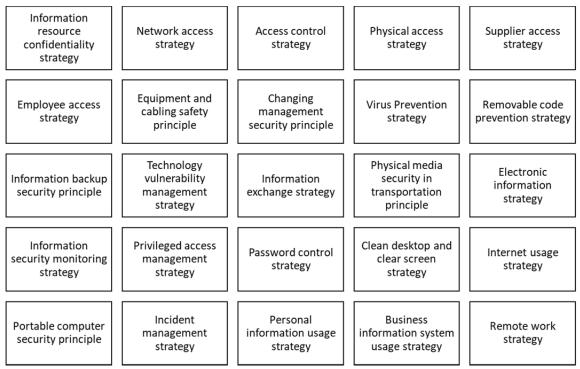
• Information security management objectives:

Zero incidents of leaking of vital company and client information

Zero complaints in client-related information security incidents

No major information security incidents occurred throughout the year

### • Information security strategies:



In accordance with the information security management standards, the Company has established 25 information security management strategies.

In accordance with the ISO27001 standard for information security management, Silergy follows the PDCA (Plan-Do-Check-Action) management loop mechanism to review the effectiveness of information security policies, guidelines, objectives and strategies, and to continuously improve related specific measures.

"The Plan Stage": The Company implements ISO27001 certification to reduce enterprise information security risks in terms of system, technology and procedures, and establish a high standard of confidential information protection services which meet client demands.

"The Do Stage": The Company continues to introduce new information security technologies and applies information security in its daily operation and maintenance services to ensure the confidentiality, integrity and availability of its critical assets.

"The Check Stage": Through regular meetings, the Company checks the effectiveness of information security implementation, information security incidents and information security risk management. It continuously implements and improves the implementation effectiveness and security of the relevant information security system to reduce the information security risks.

"The Action Stage": The Company implements supervision and auditing to ensure that the information security system continues to be effective, and when employees violate relevant regulations and procedures, they will be punished in accordance with the relevant information security rules and procedures. Silergy regularly reviews and implements information security measures, education training and awareness campaigns to ensure that important information of the Company is not leaked.

3 • Specific management plans and resources devoted to information security management:

- Establishment of an information security incident response plan to grade, classify, report and handle information security incidents.
- Establishment of an information business continuity plan to analyze and classify risks; establishment of countermeasures to reduce general risks.

- Completion of the ISO27001 standard system certification to establish and manage information security in accordance with the system requirements.
- Establishment of an information security task force with one Chief Information Security Officer, one Information Security Supervisor, and two Information Security Officers.
- Related specific management measures:

Network security	<ul> <li>Introduction of professional hardware firewall to protect enterprise portal security</li> <li>Introduction of hacking prevention and monitoring system to prevent hacker attacks</li> <li>Separate R&amp;D network and office network to ensure no leaking of R&amp;D data</li> </ul>
Device security	<ul> <li>Establishment of a complete anti-virus control system</li> <li>Restricting and recording the use of USB ports on computers</li> <li>Operating system patching update</li> </ul>
Physical security	<ul> <li>Establishing access control and public area monitoring mechanism</li> <li>Access control and authorization management for important rooms</li> <li>Mobile device camera coverage for external personnel in the R&amp;D area, etc.</li> </ul>
Data security	<ul> <li>Regular data backup and remote backup</li> <li>Data classification permission control</li> <li>Data access review and approval system</li> </ul>
Account and permission management	<ul> <li>Account application for new employees</li> <li>Disabling accounts for former employees</li> <li>Review and approval process for change of permission</li> </ul>
Remote offices	Remote access review and approval system     Jump server
Application security	<ul> <li>Account usage and auditing</li> <li>Access authorization</li> </ul>
Education training and awareness campaigns	<ul> <li>Onboard training for new employees</li> <li>Ad hoc awareness campaigns via e-mails</li> <li>Annual information security training and examination for all employees</li> </ul>

- In 2022, Silergy conducted information security training for all employees and implemented an online information security examination. The results are: a participation rate of 85.6%, a pass rate of 99.5%, a full score of 80, and an average score of 76.43.
- New Silergy employees hired in the year of 2022 all received relevant education training; the coverage rate was 100%.
- Three drill tests was conducted in 2022:
- ✓ Data backup recovery test: 100% of success rate.
- ✓ Offensive and defensive drills: Passed.
- ✓ Remote working drills: Passed.
- Silergy established 25 information security management strategies in 2022.
- In order to effectively utilize the network security information and strengthen the information security system, Silergy applied and passed the review to join the "Taiwan CERT/CSIRT Alliance" in 2021.

## VII. Important contracts :

The Company enters into long-term raw material supply contracts with several suppliers and pays related performance bonds, and the contracts also provide for minimum annual purchase amounts.

# **Chapter VI** Financial summary

# I. Condensed balance sheet and statement of comprehensive income over the past five fiscal years

(I) Condensed balance sheet and statement of comprehensive income over the past five fiscal years

			Condensed	balance sheet	Uni	t: NT\$ thousand
Item	Year	2018	2019	2020	2021	2022
Current as	ssets	7,101,603	9,606,901	13,035,606	18,066,449	24,538,896
Property, equipmen	plant, and t (PP&E)	1,176,605	1,122,619	1,190,616	1,471,287	1,862,613
Intangible	e assets	3,588,913	3,160,926	2,657,559	2,107,615	2,169,441
Other asso	ets	2,010,324	2,781,362	2,983,505	4,997,790	6,703,222
Total asse		13,877,445	16,671,808	19,867,286	26,643,141	35,274,172
Current	Before allotment	900,862	1,333,775	1,421,566	2,342,784	2,415,083
liability	After allotment	1,487,530	2,019,876	2,397,031	4,041,204	4,125,824
Non-curre liability	ent	39,122	133,248	95,116	122,405	1,367,035
Total	Before allotment	939,984	1,467,023	1,516,682	2,465,189	3,782,118
liabilities	After allotment	1,526,652	2,153,124	2,492,147	4,163,609	5,492,859
Equity att to the own parent con	ner of the	12,937,461	14,848,089	18,030,985	23,733,374	30,763,284
Capital st	ock	902,566	914,802	929,014	943,567	953,900
Capital re		6,061,816	6,752,006	7,799,136	9,256,486	10,946,900
Retained		6,281,894	8,020,951	10,612,521	15,310,491	19,561,608
earnings	After allotment	5,695,226	7,334,850	9,637,056	13,612,071	17,850,867
Other equ	ity	(308,815)	(839,670)	(1,309,686)	(1,777,170)	(699,124)
Treasury s	stock	-	-	-	-	-
Non-conti interest	rolling	-	356,696	319,619	444,578	728,770
Total	Before allotment	12,937,461	15,204,785	18,350,604	24,177,952	31,492,054
equity	After allotment	12,350,793	14,518,684	17,375,139	22,479,532	29,781,313

Condensed balance sheet

Note: The Company's board meeting convened on March 9, 2023, passed a resolution to declare a cash dividend of NT\$4.5 per share to shareholders.

			iprenensive me		NT\$ thousand
Item	2018	2019	2020	2021	2022
Operating revenue	9,414,159	10,777,781	13,876,445	21,506,066	23,511,086
Gross profit	4,397,855	5,115,295	6,672,122	10,050,220	12,358,940
Operating profit (loss)	1,913,422	2,333,169	3,108,914	6,636,052	5,945,460
Non-operating revenue (expenses)	17,176	78,448	215,881	(223,292)	728,569
Earnings before tax (EBT)	1,930,598	2,411,617	3,324,795	6,412,760	6,674,029
Net income of continuing operations during this period	1,829,851	2,325,882	3,241,795	5,797,330	6,144,912
Loss of discontinued operations	-	-	-	_	-
Net profit (loss) in this period	1,829,851	2,325,882	3,241,795	5,797,330	6,144,912
Other comprehensive income (loss) in this period (net value after tax)	125,894	(466,433)	(425,621)	(338,448)	1,254,435
Total comprehensive income (loss) during this period	1,955,745	1,859,449	2,816,174	5,458,882	7,399,347
Net income attributable to owners of the parent company	1,829,851	2,325,882	3,278,478	5,733,776	6,038,731
Net income attributable to non-controlling interest	-	-	(36,683)	63,554	106,181
Comprehensive income (loss) attributable to the owner of the parent company	1,955,745	1,859,449	2,851,708	5,401,171	7,285,778
Total comprehensive income (loss) attributable to non-controlling interest	-	-	(35,534)	57,711	113,569
Earnings per share (EPS)(Note)	5.20	6.46	8.93	15.38	15.95

Condensed statement of comprehensive income

Note: On May 27, 2022, the annual shareholders' meeting of the Company resolved to change the par value of shares from NT\$10 to NT\$2.50 per share, and the effect of the change in par value has been adjusted retroactively for the purpose of calculating earnings per share. The record date of the share conversion is July 12, 2022.

(II) Names of certified public accountants and audit opinions over the past five years

Year	Certified public accountant	Company name	Audit opinion
2018	CPA Tzu-Jung Kuo CPA Cheng-Chun Chiu	Deloitte Taiwan	Unqualified opinion
2019	CPA Tzu-Jung Kuo CPA Cheng-Chun Chiu	Deloitte Taiwan	Unqualified opinion
2020	CPA Tzu-Jung Kuo CPA Cheng-Chun Chiu	Deloitte Taiwan	Unqualified opinion
2021	CPA Ming-Yen Chien CPA Cheng-Chun Chiu	Deloitte Taiwan	Unqualified opinion
2022	CPA Ming-Yen Chien CPA Chun-Hung Chen	Deloitte Taiwan	Unqualified opinion

# II. Financial analysis over the past five fiscal years

(I) Financial analysis of the consolidated financial report for the most recent five years

()	ar anarysis of the consolida		1		•	NT\$ thousand
Items for an	Fiscal Year	2018	2019	2020	2021	2022
Financial	Debt to asset ratio (%)	6.77	8.80	7.63	9.25	10.72
structure (%)	Proportion of long-term capital to property, plant and equipment (%)	1,099.56	1,366.27	1,549.26	1,651.6	1,764.1
	Current ratio	788.31	720.28	916.99	771.15	1,016.07
Solvency	Quick ratio	592.88	566.15	743.45	633.26	789.78
(%)	Interest coverage ratio (multiples)	190.01	2,952.80	3,390.19	5,852.06	5,060.92
	Receivables turnover rate (times)	16.16	14.16	14.18	14.62	13.26
	Average collection days	23	26	26	25	28
	Inventory turnover rate (times)	3.01	3.13	3.40	3.26	2.39
Operating ability	Payables turnover rate (times)	11.25	9.73	11.04	14.78	16.55
aonnty	Average days for sale	121	117	107	112	153
	Property, plant and equipment turnover rate (times)	10.04	9.38	12.00	16.16	14.10
	Total asset turnover rate (times)	0.73	0.71	0.76	0.92	0.76
	Return on assets (%)	14.15	15.23	17.75	24.93	19.85
	Return on equity (%)	15.57	16.74	19.94	26.96	21.69
Profitability	Ratio of income before tax to paid-in capital (%)	213.90	263.62	357.88	679.63	699.66
TTomaonity	Profit margin before tax (%)	19.44	21.58	23.36	26.96	26.14
	Earnings per share (NT\$) (Note)	5.20	6.46	8.93	15.38	15.95
	Cash flow ratio (%)	275.09	210.17	280.26	274.49	289.83
Cash flow	Cash flow adequacy ratio (%)	72.27	85.40	92.43	114.79	122.89
	Cash re-investment ratio (%)	14.87	14.27	17.59	19.06	15.69
Leveraging	Operating leverage	1.11	1.12	1.11	1.07	1.09
Degree	Financial leverage	1.01	1.00	1.00	1.00	1.00

Description of causes for changes to various financial ratios during the past two fiscal years:

Description of causes for changes to various financial ratios during the past two fiscal years:

1. Financial structure: No significant change from the previous year.

- 2. Solvency: Current ratio and quick ratio both increased, mainly due to the expansion of both revenue and profitability.
- 3. Operating performance: The decrease in average inventory turnover and increase in average inventory turnover days were mainly due to the adjustment in market demand.
- 4. Profitability: The decrease in return on assets and equity was mainly due to the increase in the scale of assets and equity.
- 5. Cash flow: No significant change from the previous year.
- 6. Operating leverage: No significant change from the previous year.

- Note: On May 27, 2022, the annual shareholders' meeting of the Company resolved to change the par value of shares from NT\$10 to NT\$2.50 per share, and the effect of the change in par value has been adjusted retroactively for the purpose of calculating earnings per share. The record date of the share conversion is July 12, 2022. The calculation of financial ratios prior to 2021 retains the information before the change in the par value of the shares.
- The following lists the calculation formulas used:
- 1. Financial structure
  - (1) Debt to asset ratio = Total liabilities/Total assets.
  - (2) Long-term capital as a proportion of PP&E = (Total equities + Non-current liabilities)/ Net value of PP&E.
- 2. Solvency
  - (1) Current ratio = Current assets/Current liabilities
  - (2) Quick ratio = (Current assets Inventory Prepaid expenses)/Current liabilities.
  - (3) Interest coverage ratio = income before income tax and interest expenses / current interest expenses
- 3. Operating ability
  - (1) Receivables (including accounts receivable and notes receivable arising from business operations) turnover rate = net sales / average receivables (including accounts receivable and notes receivable arising from business operations) for each period.
  - (2) Average collection days = 365/Receivables turnover rate.
  - (3) Inventory turnover rate = cost of sales / average inventory
  - Payables (including accounts payable and notes payable arising from business operations) turnover rate = cost of sale / average payables (including accounts payable and notes payable arising from business operations) for each period
  - (5) Average sales days = 365/Inventory turnover ratio.
  - (6) PP&E turnover rate = Net sale/Average PP&E value.
  - (7) Total asset turnover rate = Net sales/Average total assets.
- 4. Profitability
  - Return on assets = [net income (loss) after tax + interest expenses x (1- tax rate)] / average total assets
  - (2) Return on shareholders' equity = Net gain (loss) after tax / average shareholder's equity
  - (3) Profit margin before tax = Net gain (loss) after tax/Net sales.
  - (4) Earnings per share (EPS) = (Gain (loss) attributable to the owners of the parent company dividends on preferred shares) / weighted average number of issued shares (Note 4)
- 5. Cash flow
  - (1) Cash flow ratio = Net cash from operating activities /Current liabilities.
  - (2) Net cash flow adequacy ratio = Net cash flow from operating activities for the most recent five years / (capital expenditures + inventory increase + cash dividend)
  - (3) Cash flow reinvestment ratio = (Net cash flow from operating activities cash dividend) / gross property, plant and equipment value + long-term investment + other non-current assets + working capital)
- 6. Leveraging:
  - Operating leverage = (net operating revenue variable operating costs and expenses) / operating income
  - (2) Financial leverage = operating income / (operating income interest expenses)
- (II) Financial analysis of the individual financial report of the past five fiscal years: Not Applicable

# **III. Audit Report of the Audit Committee**

## Audit Committee's Review Report

The Board of Directors has prepared the Company's Business Report, Consolidated Financial Statements, and Earnings Distribution Proposal for the year of 2022. Ming-Yen Chien and Chun-Hung Chen, Certified Public Accountants of Deloitte & Touche, have audited the Financial Statements. The 2022 Business Report, Consolidated Financial Statements, and Earnings Distribution Proposal have been reviewed and determined to be correct and accurate by the Audit Committee of Silergy Corp. We hereby submit this report according to Article 14-4 of the Securities and Exchange Act and Article 219 of the Company Act.

Silergy Corp. Chair of the Audit Committee: Jet Tsai March 9, 2023

- IV. Latest annual consolidated financial statement and auditor's report: please refer to Appendix (Pages 115 195).
- V. The Company's individual financial report audited and attested by a CPA from the most recent fiscal year: Not applicable.
- VI. Any financial difficulties experienced by Silergy and its affiliates as well as the impact of the said difficulties on the financial condition of Silergy: Silergy and its affiliates have not experienced any financial difficulty.

# Chapter VII Review, analysis, and risks of financial position and performance

# I. Financial Status

1. Financial Status			Uni	t: NT\$ thousand	
Year	2021	2022	Difference		
Item	2021	2022	Amount	%	
Current assets	18,066,449	24,538,896	6,472,447	35.83	
Fixed assets	1,471,287	1,862,613	391,326	26.6	
Intangible assets	2,107,615	2,169,441	61,826	2.93	
Other assets	4,997,790	6,703,222	1,705,432	34.12	
Total assets	26,643,141	35,274,172	8,631,031	32.39	
Current liabilities	2,342,784	2,415,083	72,299	3.09	
Other liabilities	122,405	1,367,035	1,244,630	1016.81	
Total liabilities	2,465,189	3,782,118	1,316,929	53.42	
Capital stock	943,567	953,900	10,333	1.1	
Capital reserve	9,256,486	10,946,900	1,690,414	18.26	
Retained earnings	15,310,491	19,561,608	4,251,117	27.77	
Owners of the Company	23,733,374	30,763,284	7,029,910	29.62	
Total shareholder equity	24,177,952	31,492,054	7,314,102	30.25	

Description of items with material changes: (where the difference from the previous fiscal period is 20% or more, and where the amount of change exceeds NT\$10 million)

1. Current assets: Mainly due to the expansion of operation scale.

2. Fixed assets: Mainly due to the increase in capital expenditures as a result of the expansion of the scale of operations.

- 3. Other assets: Mainly due to the expansion of investment in financial assets and increase of right-of-use assets.
- 4. Other liabilities: Mainly due to the increase in deposit of guarantee money.
- 5. Retained earnings: Mainly due to the increase in net income.
- 6. Equity attributable to owners of parent: Mainly due to continued profitability.

# **II.** Financial performance

.,		-	Unit: NT\$	thousand; %
Year			Chan	ges
Item	2021	2022	Amount	Proportion of change
Total operating revenue	21,506,066	23,511,086	2,005,020	9.32
Net operating revenue	21,506,066	23,511,086	2,005,020	9.32
Operating cost	10,050,220	11,152,146	1,101,926	10.96
Gross profit	11,455,846	12,358,940	903,094	7.88
Operating expense	4,836,510	6,430,196	1,593,686	32.95
Net operating profit	6,636,052	5,945,460	(690,592)	(10.41)
Non-operating income and benefits	357,134	980,859	623,725	174.65
Non-operating expenses and losses	580,426	252,290	(328,136)	(56.53)
Net income before tax	6,412,760	6,674,029	261,269	4.07
Net income after tax	5,797,330	6,144,912	347,582	6.00
Owners of the Company	5,733,776	6,038,731	304,955	5.32
	1 1 (	1 (1 1:00 0	.1 • (	· 1 · 1 ·

(I) Analysis of changes to business outcomes over the past two fiscal years

Description of items with material changes: (where the difference from the previous fiscal period is 20% or more, and where the amount of change exceeds NT\$10 million)

1. Operating expense: Mainly due to the continuous investment in research and development.

2. Non-operating income and benefits: Mainly due to the increase in interest income and foreign currency exchange gain.

3. Non-operating expenses and losses: Mainly due to the decrease in impairment loss.

(II) Sales forecast for the future year and basis thereof: Silergy will take the forecasts of customers' considerations into account for planning production capacity and past business performance to set annual delivery goals.

(III) Possible impact on the company's financial operations and response plans:

The business sector of Silergy is still in a growing phase. Meanwhile, Silergy shall also constantly monitor changes to market requirements, expand its market share, develop new customers, improve corporate profitability, and continue to have a stable and healthy financial condition.

# **III.** Cash flow

			Unit: NT	\$ thousand; %			
Items	2021	2022	Increase (decre	Increase (decrease) change			
Item	2021	2022	Amount	%			
Business activities	6,430,612	6,999,681	569,069	8.85			
Investment activities	(3,343,860)	(3,243,795)	100,065	(2.99)			
Financing activities	(464,464)	(1,423,199)	(958,735)	206.42			
Net cash inflow (outflow)	2,366,090	3,329,444	963,354	40.72			
Analysis of the proportion of change:							
1 . Financing activities	• Financing activities: Mainly due to cash dividends and receipt of employee stock options.						

(I) Analysis of changes to cash flow over the past fiscal year

(II) Improvement plan for inadequate liquidity: Silergy expects to maintain profitability for 2023 as business activity will maintain net cash inflow and respond to required cash outflow from investment and financing activities. There should be no concern of inadequate liquidity.

(III) Cash liquidity analysis for the following year

Unit: NT\$ thousand

Initial cash balance (1)	Cash inflow resulting from business	Cash outflow for the entire year (3)	Cash surplus (inadequacy)	Remedial measures for cash inadequacy		
	activities for the entire year (2)		(1)+(2)-(3)	Investment plan	Financial plan	
14,943,680	6,300,000	2,710,000	18,533,680	-	-	
Analysis of cash flow for the future year:						
1.Business activity: Net cash inflow of NT\$6,300,000 thousand, mainly attributed to operating						
profits.						

2.Investment activities: Cash outflow of NT\$1,000,000 thousand, mainly attributed to the acquisition of property, plant, equipment and financial assets.

3. Financing activities: Cash outflow of NT\$1,710,000 thousand, mainly attributed to dividend payout.

# IV. Material expenditure over the past year and its impact on the company's finances and operations: None.

# V. Policy on investment in other companies, main reasons for profit/losses resulting therefrom, improvement plan, and investment plans for the upcoming fiscal year

(I) Policy on investment in other companies:

Silergy focuses on its primary business sector and its policy on investments in other companies is based on investment related to the businesses. The responsible department shall comply with the internal control system (ICS) Investment Cycle, Procedures for Handling Acquisition and Disposal of Assets and other relevant regulations to implement relevant policies; the relevant regulations and procedures have been discussed and approved by the board of directors or at a shareholders' meeting.

(II) Main causes for profits or losses

Unit: NT\$ thousand; % Shareholding Realized investment The main causes of Improvement Investee percentages gain (loss) in 2022 profit or loss plan Silergy Technology 100 45,293 Not applicable Business growth Silergy Semiconductor Technology (Hangzhou) 100 5,422,952 Not applicable Business growth Co., Ltd Nanjing Silergy Micro 63.83 224,901 Not applicable Business growth Technology Co., Ltd Realized investment Silergy Semiconductor 100 22,484 Not applicable (Samoa) Limited gain Silergy Technology 100 35,939 Business growth Not applicable (Taiwan) Inc. Xian Silergy Not applicable 100 621,966 Business growth Semiconductor Technology Hefei Silergy Not applicable 100 86,081 Business growth Semiconductor Technology Continue to monitor and Silergy Semiconductor Realized investmen optimize the 100 (36, 526)(Hong Kong) Limited performance of loss the invested company Continuous Shanghai Silergy R&D Microelectronics 63.83 (12,524)expansion and R&D investment Technology Co., Ltd. new business development Silergy Technologies 100 1.695 Not applicable Business growth Private Limited Continuous R&D Chengdu Silergy 100 expansion and (8,417)R&D investment Semiconductor Technology new business development Silergy Korea Limited 100 12,643 Not applicable Business growth Continuous R&D R&D investment HF SMAT Microtech 38.29 (76, 791)expansion and and pilot run new business development

Investee	Shareholding percentages	Realized investment gain (loss) in 2022	The main causes of profit or loss	Improvement plan
矽力杰半導體(澳門) 一人有限公司	100	(2,427)	R&D investment	Continuous R&D expansion and new business development
Nanjing Silergy Micro (HK) Co., Ltd	63.83	(27,221)	R&D investment	Continuous R&D expansion and new business development
Shanghai Silergy Semiconductor Technology	100	(8,349)	R&D investment	Continuous R&D expansion and new business development
Hangzhou Silergy Test Technology Co., Ltd.	100	(45)	R&D investment	Continuous R&D expansion and new business development
Silicon Prospect Investment Limited	100	(42,832)	Realized investment loss	performance of the invested company
WINSHENG MATERIAL TECHNOLOGY CO., LTD.	45.08	(40,146)	R&D investment	Continuous R&D expansion and new business development
Zhuhai Hengqin Accu-Rate Technology Co., Ltd	26.92	(5,144)	R&D investment	Continuous R&D expansion and new business development
JT Microelectronics (Shenzhen) Co., Ltd	6.85	(9,378)	R&D investment	Continuous R&D expansion and new business development

- (III) Improvement plan: Establish an effective business management constitution, coordinate group policy development, and strengthen measures for marketing and receiving orders.
- (IV) Investment plan for the future year: Refer to corporate operations and market requirements to evaluate opportunities for continuing investments.

# VI. Risks: Please refer to pages 5 to 10.

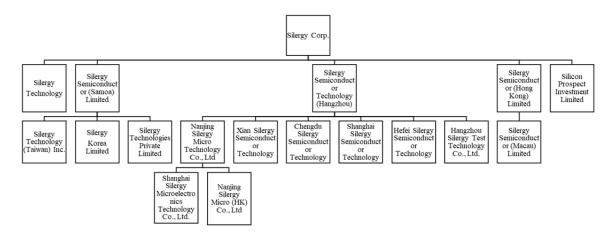
# VII. Other important matters: None.

# **Chapter VIII Special Items to be Included**

# I. Information of affiliates

(I) Organizational chart of the affiliates

December 31, 2022



(II) Industries covered by the business operated by the affiliates

The main business items of the Company's affiliates include: research and development, design, and sales of power management IC (PMIC), and provision of relevant technical services and professional investments.

(III) Basic information of affiliates

December	31.	2022.	Unit:	dollar
	51,	2022,	Om.	aonai

Company name	Date of incorporation	Address	Paid-in capital	Main business items
Silergy Semiconductor Technology (Hangzhou) Co., Ltd	2008/5	Mainland China	USD 58,520,270	R&D, design, and sales of electronic parts, and provision of related technical services.
Silergy Technology	2008/5	US	USD 3,122,140	Development and design services for power management integrated circuits technologies
Nanjing Silergy Micro Technology Co., Ltd	2012/8	Mainland China	RMB 49,296,575	R&D, design, and sales of electronic components
Silergy Semiconductor (Samoa) Limited	2012/12	Samoa	USD 24,300,000	Professional investment company
Silergy Technology (Taiwan) Inc.	2000/3	Taiwan	NTD 317,000,000	R&D, design, and sales of electronic parts
Xian Silergy Semiconductor Technology	2015/4	Mainland China	RMB 91,000,000	R&D, design, and sales of electronic components, integrated circuits, semiconductors and electronic products
Hefei Silergy Semiconductor Technology	2021/8	Mainland China	RMB 35,000,000	R&D, design, and sales of electronic parts
Silergy Semiconductor (Hong Kong) Limited	2015/10	Hong Kong	USD 11,800,000	Professional investment company
Shanghai Silergy Microelectronics Technology Co., Ltd.	2016/4	Mainland China	RMB 53,000,000	R&D, design, and sales of electronic components, integrated circuits, semiconductors and electronic products

Company name	Date of incorporation	Address	Paid-in capital	Main business items
Silergy Technologies Private Limited	2016/5	India	USD 1,700	R&D, design, and sales of electronic components
Chengdu Silergy Semiconductor Technology	2016/11	China	RMB 34,000,000	R&D and design of electronic components, integrated circuits, semiconductors and electronic products
Silergy Korea Limited	2017/11	Korea	KRW 340,000,000	R&D, design, and sales of electronic components
矽力杰半導體(澳 門)一人有限公司	2022/6	Macao	MOP 900,000	R&D, design, and sales of electronic components
Nanjing Silergy Micro (HK) Co., Ltd	2019/12	Hong Kong	USD5,200,960	R&D, design, and sales of electronic components
Shanghai Silergy Semiconductor Technology	2019/12	China	RMB 10,000,000	R&D, design, and sales of electronic components, integrated circuits, semiconductors and electronic products
Hangzhou Silergy Test Technology Co., Ltd.	2022/12	China	RMB 50,000,000	R&D, design, and sales of electronic components
Silicon Prospect Investment Limited	2020/5	BVI	USD 13,000,000	Professional investment company

- (IV) Information of shareholders in common, presumed to have a relationship of control and subordination: None
- (V) Directors, supervisors, and general managers of affiliated companies December 31, 2021, Unit: Shares; %

	-		December 31	, 2021, Unit	: Shares, 70
Company name	Title	Name or representative	Company owned	Number of shares held	Shares held
Silergy Semiconductor Technology (Hangzhou) Co., Ltd	Executive director General Manager Supervisor	Wei Chen Budong You Snow Lee	Silergy Corp.	-	100%
Silergy Technology	Director and General Manager General Manager	Silergy Corp. (Representative: Michael Grimm)	Silergy Corp.	-	100%
Silergy Semiconductor (Samoa) Limited	Director	Silergy Corp. (Representative: Wei Chen)	Silergy Corp.	-	100%
Silergy Semiconductor (Hong Kong) Limited	Director	Budong You	Silergy Corp.	-	100%
Hangzhou Silergy Test Technology Co., Ltd.	Executive director General Manager Supervisor	Wei Chen Budong You Snow Lee	Silergy Semiconductor Technology (Hangzhou) Co., Ltd	-	100%

Company name	Title	Name or representative	Company owned	Number of shares held	Shares held
Nanjing Silergy Micro Technology Co., Ltd	Executive director Director Director Manager General Supervisor	Wei Chen Tim Yu Budong You Wei Chen Snow Lee	Silergy Semiconductor Technology (Hangzhou) Co., Ltd	-	64%
Xian Silergy Semiconductor Technology	Executive director General Manager Supervisor	Wei Chen Budong You Snow Lee	Silergy Semiconductor Technology (Hangzhou) Co., Ltd	-	100%
Hefei Silergy Semiconductor Technology	Executive director General Manager Supervisor	Wei Chen Budong You Snow Lee	Silergy Semiconductor Technology (Hangzhou) Co., Ltd	-	100%
Shanghai Silergy Microelectronics Technology Co., Ltd.	Executive director Supervisor	Wei Chen Budong You	Nanjing Silergy Micro Technology Co., Ltd	-	64%
Chengdu Silergy Semiconductor Technology	Executive director General Manager Supervisor	Wei Chen Budong You Snow Lee	Silergy Semiconductor Technology (Hangzhou) Co., Ltd	-	100%
Silergy Technology (Taiwan) Inc.	Chairman	Silergy Semiconductor (Samoa) Limited (Representative: Wei Chen)	Silergy Semiconductor (Samoa) Limited	31,700,000	100%
Silergy Technologies Private Limited	Director	Michael Grimm / PAUL PAOLIN LIU / PRAMOD BHEEMARAO HUDDAR	Silergy Semiconductor (Samoa) Limited	-	100%
Silergy Korea Limited	Director	Silergy Semiconductor (Samoa) Limited (Representative: Wei Chen)	Silergy Semiconductor (Samoa) Limited	-	100%
矽力杰半導體(澳門) 一人有限公司	Director	Silergy Semiconductor (Hong Kong) Limited (Representative: Budong You)	Silergy Semiconductor (Hong Kong) Limited	-	100%

Company name	Title	Name or representative	Company owned	Number of shares held	Shares held
Nanjing Silergy Micro (HK) Co., Ltd	Director and General Manager General Manager	Wei Chen	Nanjing Silergy Micro Technology Co., Ltd	-	64%
Shanghai Silergy Semiconductor Technology	Executive director Supervisor	Budong You Snow Lee	Silergy Semiconductor Technology (Hangzhou) Co., Ltd	-	100%
Silicon Prospect Investment Limited	Director	Budong You	Silergy Corp.	-	100%

# (VI) Business operations of the affiliates

					December	31, 2022;	Unit: NT\$	thousand
Company name	Actual paid-in capital	Total assets Total Value	Total liabilities	Net value	Operating revenue	Operating profit (loss)	Current profit (loss)	Earnings per share (NT\$)
Silergy Semiconductor Technology (Hangzhou) Co., Ltd	1,797,157	20,164,370	1,379,157	18,785,213	12,716,293	4,288,021	5,407,530	NA
Silergy Technology	95,881	531,836	105,333	426,503	594,472	(19,687)	45,293	NA
Nanjing Silergy Micro Technology Co., Ltd	217,370	2,359,152	344,297	2,014,855	2,707,872	283,915	331,083	NA
Silergy Semiconductor (Samoa) Limited	746,253	637,187	133,543	503,644	0	(12,192)	22,484	NA
Silergy Technology (Taiwan) Inc.	317,000	314,681	81,181	233,500	315,245	21,669	35,939	NA
Xian Silergy Semiconductor Technology	401,259	1,446,343	78,636	1,367,707	1,552,528	600,337	621,966	NA
Hefei Silergy Semiconductor Technology	176,378	189,236	16,355	172,881	189,296	81,503	86,081	NA
Silergy Semiconductor (Hong Kong) Limited	362,378	207,547	0	207,547	0	(2,970)	(36,526)	NA
Shanghai Silergy Microelectronics Technology Co., Ltd.	233,700	15,166	34,115	(18,949)	117,144	(25,797)	(24,851)	NA
Silergy Technologies Private Limited	52	21,925	6,614	15,311	20,569	1,069	1,695	NA

Company name	Actual paid-in capital	Total assets Total Value	Total liabilities	Net value	Operating revenue	Operating profit (loss)	Current profit (loss)	Earnings per share (NT\$)
Chengdu Silergy Semiconductor Technology	149,921	77,838	23,295	54,543	66,521	(8,677)	(8,417)	NA
Silergy Korea Limited	8,354	109,637	32,229	77,408	82,362	10,019	12,643	NA
矽力杰半導體(澳 門)一人有限公司	3,389	20,701	19,814	887	25,190	(2,021)	(2,427)	NA
Nanjing Silergy Micro (HK) Co., Ltd	159,721	103,166	23,116	80,050	185,898	(29,620)	(27,221)	NA
Shanghai Silergy Semiconductor Technology	44,094	21,337	48,221	(26,884)	124,842	(9,923)	(8,349)	NA
Hangzhou Silergy Test Technology Co., Ltd.	220,472	220,658	231	220,427	0	(55)	(45)	NA
Silicon Prospect Investment Limited	399,230	268,727	0	268,727	0	(85)	(42,832)	NA

Note: Capital sum, total assets, total liabilities, and net worth are calculated using the exchange rates at the end of 2022. Operating revenue, operating profit (loss), profit (loss) for the current fiscal period, and earnings per share (EPS) are based on the average annual exchange rate of 2022.

- (VII) Consolidated financial statement of affiliates: Similar to the consolidated financial reports of Silergy and its affiliates. Refer to pages 115 195.
- (VIII) Affiliation Report: Not applicable.
- II. Private placement of securities in the past fiscal year up to the publication date of this report: None.
- III. Holding or disposal of shares in the Company by the Company's subsidiaries in the past fiscal year up to the date of publication of the annual report: None.

# IV. Other supplementary information:

The following are the key differences between the Articles of Incorporation of Silergy and regulations of the Republic of China governing the shareholders' rights:

Key matters related to the protection of shareholders' rights Important matters	Provisions in the Articles of Incorporation and description thereof and description thereof	Laws of the Cayman Islands and description thereof	Differences
Where the company buys its own shares and transfers them to an employee, the company may restrain the shares from being transferred or assigned to others within a specific period of time which shall be no longer than two (2) years. which shall be no longer than two (2) years.	According to Article 1 of the Articles of Incorporation, treasury shares shall refer to shares that have been issued in accordance with the Articles of Incorporation, laws of the Cayman Islands or laws governing listed companies but have been repurchased, redeemed, or acquired using other means but not terminated. Regulations governing this item are provided in Article 40C of the Articles of Incorporation.	The board of directors may decide the terms and conditions related to treasury shares. There are no laws in the Cayman Islands governing matters related to the employees' bonus plans.	Attorneys from the Cayman Islands advise that the restrictions agreed between the transferor and transferee is a contractual matter between themselves.
<ol> <li>5. The essential contents of the following matters shall be explained in the notice to convene a meeting of shareholders, and shall not be brought up as extemporary motions; the essential contents may be posted on the website designated by the competent authority in charge of securities affairs or the Company, and such website shall be indicated in the above notice.</li> <li>(1) election or discharge of directors and supervisors,</li> <li>(2) amendment of Articles of Incorporation;</li> <li>(3) reduction of capital;</li> <li>(4) application for the approval of ceasing its status as a public company;</li> <li>(5) dissolution, merger, transfer of shares, and demerger;</li> <li>(6) enter into, amend or terminate any contract for lease of the company's business in whole, or for entrusted business, or for regular joint operation with others;</li> <li>(7) transfer the whole or any essential part of its business or assets;</li> <li>(8) accept the transfer of the entirety of a business or asset from another party, in which the transfer has a great bearing on the business</li> </ol>	Cayman Islands Companies Law provides no special regulations governing extraordinary motions. Provisions from Paragraph 5 are therefore included in Article 50 of the Articles of Incorporation.	Cayman Islands Companies Law provides no special regulations governing extraordinary motions.	According to attorneys from Cayman Islands, for matters related to extraordinary motions, the shareholders' meeting must clearly state the content to be discussed at the meeting and provide relevant information to facilitate the shareholders' understanding. However, a shareholders' meeting notice often includes the item, "any other motions" which are usually for informal or unimportant items. The meeting chairperson may not place a key matter into this motion. Any key matter shall be discussed and resolved by convening another meeting in accordance with relevant procedures. However, for urgent matters that must be discussed at the shareholders' meeting, additional details will be raised during the next meeting for ratification. Hence, even though the Cayman Islands laws do not clearly prohibit extraordinary motions, attorneys from the Cayman Islands recommend that it will not be proper to raise extraordinary motions at the shareholders' meeting.

Key matters related to the protection of shareholders' rights Important matters	Provisions in the Articles of Incorporation and description thereof and description thereof	Laws of the Cayman Islands and description thereof	Differences
<ul> <li>operation of the company;</li> <li>(9) private issuance of securities with equity characteristics.</li> <li>(10) permission for directors in participating in restrictive competitive business;</li> <li>(11) distribute dividend and bonus, in whole or in part, by issuing new shares;</li> <li>(12) distribute legal reserve and the capital reserve from income derived from the issuance of new shares at a premium or from endowments received by the company, in whole or in part, by issuing new shares or by cash to its original shareholders.</li> <li>3. Where the company exercises voting rights by correspondence or electronic means, the method of exercising the rights shall be clearly stated in the shareholders' meeting notice. A shareholder exercising voting rights by correspondence or electronic means shall be regarded as having personally attended the meeting. However, the shareholder shall be regarded as having forfeited the voting rights for extraordinary motions or amendments to the original motion.</li> </ul>	Cayman Islands Companies Law does not have any special regulations governing the matters stated in Paragraph 3. The regulations in the first section of Paragraph 3 are therefore provided in Article 68 of the Articles of Incorporation.	Cayman Islands Companies Law has no special regulations governing the matters stated in Paragraph 3.	As per legal opinion from the Cayman Islands, a shareholder voting by correspondence is regarded as having granted the chairman with the power of attorney on his/her behalf. Hence, the opinion of the Cayman Islands lawyer on the second section of the matters stated in Paragraph 3 is placed in the provisions of Article 68 of the Articles of Incorporation (in other words, a shareholder exercising voting rights by correspondence or electronic means shall be regarded as having granted the chairman of the shareholders' with the power of attorney to act, on the basis of the correspondence or electronic file, on the shareholder is regarded to have forfeited his/her voting rights for extraordinary motions or amendments to an original motion; however, the aforementioned granting of the power of attorney as specified by laws governing listed companies.)
4. If a shareholder who exercised voting rights by correspondence or by electronic means intends to personally attend the shareholders' meeting, he/she shall revoke the power of attorney, two days prior to the	Cayman Islands Companies Law does not provide special regulations governing the matters stated in Paragraph 5. The regulations of Paragraph 5 are therefore provided in Article 70 of the Articles of Incorporation.	Cayman Islands Companies Law provides no special regulations governing the matters stated in Paragraph 5.	As per the legal opinion from the Cayman Islands, under the Common Law system of the UK and the US, a person may revoke its proxy by attending the meeting in person. Hence, a shareholder exercising voting rights by correspondence or electronic means shall be

Key matters related to the	Provisions in the Articles of	Laws of the Cayman	
protection of shareholders'	Incorporation and	Islands and description	Differences
rights Important matters	description thereof	thereof	
	and description thereof		
convening of the			regarded as granting the power
shareholders' meeting, and			of attorney to the chairperson of
by using the same method			the shareholders' meeting to act,
for exercising the voting			on the basis of the instructions
rights, his or her expressed			provided in the correspondence
intent to exercise voting			or electronic file, on the
rights by correspondence			shareholder's behalf. Hence, the
or electronic means. If the			provisions of Paragraph 5 may
shareholder failed to			be considered not enforceable.
revoke his or her			
expressed intent within the			
time limit, the			
shareholders' voting rights			
as exercised by			
correspondence or			
electronic means will			
prevail.			
5. After the power of attorney	Cayman Islands Companies	Cayman Islands	Legal opinion from the Cayman
form is delivered to the	Law provides no special	Companies Law	Islands states that under
company, if a shareholder	regulations governing	provides no special	Common Law, a person may
intends to personally	power of attorney forms or	regulations governing	revoke his/her proxy by
attend the shareholders'	collection of power of	power of attorney	attending the meeting in person.
meeting or intends to	attorney forms. Provisions	forms or collection of	The provisions of Paragraph 5
exercise voting rights by	from Paragraph 5 are	power of attorney	may not be enforceable.
correspondence or	therefore included in	forms.	may not be entorecable.
electronic means, the	Article 62A of the Articles	ioniis.	
shareholder shall provide,	of Incorporation.		
	or meorporation.		
two days prior to the			
convening of the			
shareholders' meeting, a			
written notice to the			
company to revoke the			
power of attorney. Where			
the shareholder fails to			
revoke the power of			
attorney after the specified			
period, the voting rights			
exercised by an attending			
proxy shall prevail.			
For the following motions	(I) Cayman Islands	Cayman Islands	Article 24 of the Cayman
that relate to key rights of	Companies Law has	Companies Law has no	Islands Companies Law
the shareholders, the motion	neither special	special requirements	specifies that any amendment of
may be adopted by a	requirements nor	nor restrictions	the Articles of Incorporation can
majority vote at a	prohibitions regarding	regarding items 1, 4, 5	only be adopted through a
shareholders' meeting,	matters provided in	(the part regarding	special resolution at a
wherein the meeting is	Subparagraph 1,	demerger) and 6.	shareholders' meeting. The
attended by shareholders	Subparagraph 4, part	According to items 2	provisions of Paragraph 2 are
representing two-thirds or	of Subparagraph 5	and 3, Article 24 of the	thus provided in Article 157 of
more of the total number of	regarding demergers,	Cayman Islands	the Articles of Incorporation,
its outstanding shares. In the	and Subparagraph 6.	Companies Law, any	stating that the company may
event the total number of	Hence, matters	amendment to the	adopt an amendment to the
shares represented by the	provided in	Articles of	memorandum and/or Articles of
shareholders present at a	Subparagraph 1,	Incorporation requires	Association through a special
shareholders' meeting of a	Subparagraph 4, part	passing of special	resolution. Matters regarding the
company is less than the	of Subparagraph 5	resolution.	number of attendants at the
percentage of the total	regarding demergers,	For item 5 (the part	shareholders' meeting are
shareholdings required in the	and Subparagraph 6	regarding demerger)	specified in the provisions of
preceding Paragraph, the	are respectively	Article 116 of the	Article 51 (stating that the
resolution may be adopted	provided in Articles 32	Cayman Islands	motion may be adopted by a
by at least two-third of the	(a), (b), (c), (d), (e),	Companies Law	shareholders' meeting where the
voting rights exercised by	and (h). Such matters	provides that a	shareholders attending in person
the shareholders present at	can only be approved	company can undergo	or by proxy represent a majority
the shareholders' meeting	through a	voluntary dissolution	of the outstanding shares of the
who represent a majority of	supermajority	only after a special	company).
the outstanding shares of the	resolution at a	resolution; additionally,	Hence, provisions of
company.	shareholders' meeting.	if the company motions	Subparagraph 3 are provided in
1.Enter into, amend or	-8.	to undergo voluntary	Article 18 of the Articles of
terminate any contract for		dissolution as a result	Incorporation, stating that for a
F			

Key matters related to the protection of shareholders'	Incorporation and	Laws of the Cayman Islands and description	Differences
rights Important matters		thereof	
	Provisions in the Articles of Incorporation and description thereof and description thereof	Islands and description	motion relating to an amendment of the Articles of Incorporation that damages the rights of a shareholder holding preferred shares, the motion can only be adopted by a special resolution in a general shareholders' meeting, and a special resolution in a preferred shareholders' meeting. Matters regarding the number of attendants at the shareholders' meeting are specified in the provisions of Article 51 (stating that the motion may be adopted by a shareholders' meeting where the shareholders attending in person or by proxy represent a majority of the outstanding shares of the company). For the part in Subparagraph 5 related to dissolution, Article 116 of the Cayman Islands Companies Law provides that a company can undergo voluntary dissolution only after a special resolution; additionally, if the company motions to undergo voluntary dissolution as a result of inability to settle its debts, the motion must be passed at a shareholders' meeting. Attorneys from the Cayman Islands believe that the matter may only be implemented with an ordinary resolution or special resolution adopted at the aforementioned shareholders' meeting, or through a higher-level resolution specified in the Articles of Incorporation. Hence, the part of Subparagraph 5 related to corporate dissolution is provided in Article 33 of the Articles of Incorporation, stating that if the company motions to undergo
demerger 6.Private placement of		Incorporation have other regulations governing the resolution, it shall	of inability to settle its debts, the motion must be passed at a shareholders' meeting. Attorneys from the Cayman
		follow the relevant provisions of the Articles of	Islands believe that the matter may only be implemented with an ordinary resolution or special resolution adopted at the
			meeting, or through a higher-level resolution specified in the Articles of Incorporation. Hence, the part of Subparagraph
			dissolution is provided in Article 33 of the Articles of Incorporation, stating that if the
			voluntary dissolution as a result of being unable to settle its debts, the motion shall be resolved through a
			supermajority resolution at a shareholders' meeting (Article 33(a)); if the company motions to undergo voluntary dissolution
			for other reasons, then the motion shall be resolved through a special resolution (Article 33(b)). Matters
			regarding the number of attendants at the shareholders' meeting are specified in the provisions of Article 51 (stating
			that the motion may be adopted by a shareholders' meeting where the shareholders
			attending in person or by proxy

		1	1
Key matters related to the protection of shareholders' rights Important matters	Provisions in the Articles of Incorporation and description thereof and description thereof	Laws of the Cayman Islands and description thereof	Differences
			represent a majority of the outstanding shares of the company). Additionally, for a matter related to the part of Subparagraph 5 regarding mergers, legal opinion from the Cayman Islands is that Article 233(6) of the Cayman Islands Companies Law provides that the matter can only be approved through a special resolution. Where the Articles of Incorporation have other regulations governing the resolution, it shall follow the relevant provisions of the Articles of Incorporation. Hence, the part of Subparagraph 5 related to mergers is included Article 31(c) of the Articles of Incorporation. Matters regarding the number of attendants at the shareholders' meeting are specified in the provisions of Article 51 (stating that the motion may be adopted by a shareholders' meeting where the shareholders' attending in person or by proxy represent a majority of the outstanding shares of the company).
Regulations related to supervisors.	As the Company has not appointed a supervisor, there is no amendment to the Articles of Incorporation regarding this matter.	Cayman Islands Companies Law provides no special regulations governing supervisors.	As the Company has not appointed a supervisor, there is no amendment to the Articles of Incorporation regarding this matter.
5. After the power of attorney form is delivered to the company, if a shareholder intends to personally attend the shareholders' meeting or intends to exercise voting rights by correspondence or electronic means, the shareholder shall provide, two days prior to the convening of the shareholders' meeting, a written notice to the company to revoke the power of attorney. Where the shareholder fails to revoke the power of attorney after the specified period, the voting rights exercised by an attending proxy shall prevail.	Cayman Islands Companies Law provides no special regulations governing power of attorney forms or collection of power of attorney forms. Provisions from Paragraph 5 are therefore included in Article 62A of the Articles of Incorporation.	Cayman Islands Companies Law provides no special regulations governing power of attorney forms or collection of power of attorney forms.	Legal opinion from the Cayman Islands states that under Common Law, a person may revoke his/her proxy by attending the meeting in person. The provisions of Paragraph 5 may not be enforceable.
1. Shareholder(s) who has/have been continuously holding 1% or more of the total number of the outstanding shares of the Company over six months may request in writing the	The Articles of Incorporation of the Cayman Islands does not have any special request or prohibitions on this matter. Also, Silergy did not appoint any supervisor, but has established an audit	Cayman Islands Companies Law provides neither special requirements nor restrictions regarding this item. According to the Cayman Islands laws, a	Legal opinion from Cayman Islands states that although the Articles of Incorporation specify that the directors and company bear joint and several liabilities, the legal perspective is that a third party still cannot directly initiate a point of law against a

Key matters related to the	Provisions in the Articles of	Laws of the Cayman	
protection of shareholders'	Incorporation and	Islands and description	Differences
rights Important matters	description thereof	thereof	
	and description thereof	1 1 11	1.
supervisors of the	committee. In accordance	shareholder may	director.
Company to institute, for	with Tai-Zheng-Shang No.	initiate a litigation on	
the Company, an action	1011702189 of the Taiwan	behalf of the company	
against a director of the	Stocks Exchange (TWSE)	with the following	
Company, and Taiwan	on July 27, 2012, a	conditions: (A) where	
Taipei District Court may	company shall replace a	an act is a legal	
be the court of jurisdiction	supervisor with an	violation or trespasses	
for the first instance.	independent director	an authorized scope of	
2. Where the supervisor does	serving in an audit	a company, and cannot	
not initiate litigation when	committee. Hence, parts of	be ratified by the	
a period of 30 days has	Paragraphs 1 and 2 relating	shareholder; or (B)	
passed after the	to supervisors are replaced	where an act is a fraud	
shareholder makes the	with independent directors	against a minority of	
request, the shareholder	of the audit committee, and	shareholders (in other	
may initiate litigation	included in Article 123 of	words, the target	
against the Company. The	the Articles of	seeking legal redress	
court of first instance shall	Incorporation. A court with	through litigation will	
be Taiwan Taipei District	jurisdiction (including	be a major shareholder,	
Court.	Taiwan Taipei District	and the major	
	Court) shall be the	shareholder is a	
	competent court. Legal	plaintiff who will not	
	opinion from the Cayman	allow the company to	
	Islands states that Article 123 of the Articles of	adopt non-interference with respect to the	
	Incorporation must fulfill	litigation seeking legal	
	the statutory regulations of	redress; where the	
	the Cayman Islands.	litigation is initiated for	
	According to the laws of	this Subparagraph, then	
	the Cayman Islands, a	a proof of fraud and the	
	director is not obliged to	violator implementing	
	initiate, when receiving a	such act exerts a	
	request from a shareholder	controlling right over	
	holding 3% or more shares,	the company must be	
	a litigation against another	provided	
	director if the said director	A court of the Cayman	
	believes that the litigation	Islands is inclined to	
	does not benefit the	not interfere with	
	company.	internal activities of a	
	company.	company where the act	
		is within the authorized	
		scope of the company,	
		or has trespassed the	
		authorized scope but	
		can still be ratified by	
		the shareholders and	
		fulfills the intent of a	
		majority of	
		shareholders.	
1. A company director shall	Taking into consideration	As per the Cayman	According to the Cayman
act diligently and take due	the legal opinions from the	Islands Companies	Islands laws, where a director,
care of the company as a	Cayman Islands (refer to	Law, a director has	in the course of performing
good administrator in	the left column for details),	fiduciary duties to the	business operations, damages a
conducting the business	the provisions of	company. If the	third party, the third party may
operation of the company;	Paragraphs 1, 2, and 3 are	director violates the	request damage payments from
if he/she has acted	included within Article 97A	said fiduciary duties	the company. The company
contrary to this provision,	of the Articles of	and where the said	may, in response, request the
shall be liable for the	Association.	violation damages the	director to compensate the loss
damages sustained by the		company, the court	incurred by the company.
company there-from. If		may rule the director to	Although the Articles of
the said act is		bear liabilities for	Incorporation specify that the
implemented by the		compensating the	directors and company bear
director himself or herself,		damage.	joint and several liabilities, the
or another party, the board			legal perspective of the Cayman
of shareholders may			Islands is that a third party still
of shareholders may resolve and consider an			Islands is that a third party still cannot directly initiate a point of
of shareholders may resolve and consider an earning received from the			Islands is that a third party still
of shareholders may resolve and consider an			Islands is that a third party still cannot directly initiate a point of

Key matters related to the protection of shareholders' rights Important matters	Provisions in the Articles of Incorporation and description thereof and description thereof	Laws of the Cayman Islands and description thereof	Differences
<ol> <li>Where a director has, in the course of conducting business operations, violated any provision of the applicable laws and thus caused damage to another party, he/she shall be liable for the damages to be sustained by the company there-from.</li> <li>A managerial officer and supervisor when acting within the scope of their duties, shall bear the same liabilities as a company director.</li> </ol>			

Chapter IX Any event which has a material impact on the shareholders' equity or on prices of securities as specified in Article 36, Paragraph 2, Subparagraph 2 of the Securities and Exchange Act that have occurred in the past year up to the publication date of this report:

None.

Silergy Corp. (Incorporated in the Cayman Islands) and Subsidiaries

Consolidated Financial Statements for the Years Ended December 31, 2022 and 2021 and Independent Auditors' Report

#### **INDEPENDENT AUDITORS' REPORT**

The Board of Directors and Shareholders Silergy Corp.

#### Opinion

We have audited the accompanying consolidated financial statements of Silergy Corp. and its subsidiaries (collectively referred to as the "Company"), which comprise the consolidated balance sheets as of December 31, 2022 and 2021, and the consolidated statements of comprehensive income, changes in equity and cash flows for the years then ended, and the notes to the consolidated financial statements, including a summary of significant accounting policies.

In our opinion, the accompanying consolidated financial statements present fairly, in all material respects, the consolidated financial position of the Company as of December 31, 2022 and 2021, and its consolidated financial performance and its consolidated cash flows for the years then ended in accordance with the Regulations Governing the Preparation of Financial Reports by Securities Issuers, and International Financial Reporting Standards (IFRS), International Accounting Standards (IAS), IFRIC Interpretations (IFRIC), and SIC Interpretations (SIC) endorsed and issued into effect by the Financial Supervisory Commission of the Republic of China.

#### **Basis for Opinion**

We conducted our audits in accordance with the Regulations Governing Auditing and Attestation of Financial Statements by Certified Public Accountants and the Standards on Auditing of the Republic of China. Our responsibilities under those standards are further described in the Auditors' Responsibilities for the Audit of the Consolidated Financial Statements section of our report. We are independent of the Company in accordance with The Norm of Professional Ethics for Certified Public Accountant of the Republic of China, and we have fulfilled our other ethical responsibilities in accordance with these requirements. We believe that the audit evidence we have obtained is sufficient and appropriate to provide a basis for our opinion.

#### Key Audit Matters

Key audit matters are those matters that, in our professional judgment, were of most significance in our audit of the consolidated financial statements for the year ended December 31, 2022. These matters were addressed in the context of our audit of the consolidated financial statements as a whole, and in forming our opinion thereon, and we do not provide a separate opinion on these matters.

Key audit matters for the Company's consolidated financial statements for the year ended December 31, 2022 is stated as follows:

#### Occurrence of Sales Revenue for Specific Customers

The sales revenue amounted to NT\$23,511,086 thousand for the year ended December 31, 2022. The revenue of specific agents had grown significantly and the sales amount was significant; thus, the occurrence of sales revenue for specific agents was identified as the key audit matter.

The audit procedures developed for this key audit matter were as follows:

- 1. Understood and evaluated operating procedure and internal control related to revenue recognition. Test the design and implementation effectiveness of the control.
- 2. Sampled and tested sales transactions from specific agents, whose sales revenue had grown significantly, by inspecting orders, delivery documents, receipt of payment and sending confirmation letters in order to validate the occurrence of sales revenue.
- 3. Confirmed whether there were any material sales returns and discounts, and supporting documents for the year ended December 31, 2022 and subsequent period.

#### Assessment of Allowance for Inventory Impairment

As of December 31, 2022, the carrying amount of the Company's inventories was NT\$5,111,128 thousand which is a significant amount that accounts for 15% of the Company's total consolidated assets. As determining related allowance for inventory impairment is subject to management's judgement and the management of physical inventories as described in Note 4 (7) and Note 5 of the Company's consolidated financial statements, plus market competition can affect the estimation of the net realizable value of inventory, we considered the allowance for inventory impairment as a key audit matter.

Our main audit procedures performed in response to the key audit matter described above were as follows:

- 1. Understand inventory management related internal control systems and evaluate the design and implementation thereof.
- 2. A test is carried out with the "Inventory Aging Report" and "Net Realizable Value of Inventories Report" used for the assessment. The test includes the verification of the report integrity and net realizable value; and recalculations for verifying the accuracy of related reports. In the meantime, a retrospective test is also carried out based on impairment loss incurred and whether such loss incur in subsequent period.

# Responsibilities of Management and Those Charged with Governance for the Consolidated Financial Statements

Management is responsible for the preparation and fair presentation of the consolidated financial statements in accordance with the Regulations Governing the Preparation of Financial Reports by Securities Issuers, and International Financial Reporting Standards (IFRS), International Accounting Standards (IAS), IFRIC Interpretations (IFRIC), and SIC Interpretations (SIC) endorsed and issued into effect by the Financial Supervisory Commission of the Republic of China, and for such internal control as management determines is necessary to enable the preparation of consolidated financial statements that are free from material misstatement, whether due to fraud or error.

In preparing the consolidated financial statements, management is responsible for assessing the Company's ability to continue as a going concern, disclosing, as applicable, matters related to going concern and using the going concern basis of accounting unless management either intends to liquidate the Company or to cease operations, or has no realistic alternative but to do so.

Those charged with governance, including members of the audit committee, are responsible for overseeing the Company's financial reporting process.

#### Auditors' Responsibilities for the Audit of the Consolidated Financial Statements

Our objectives are to obtain reasonable assurance about whether the consolidated financial statements as a whole are free from material misstatement, whether due to fraud or error, and to issue an auditors' report that includes our opinion. Reasonable assurance is a high level of assurance, but is not a guarantee that an audit conducted in accordance with the Standards on Auditing of the Republic of China will always detect a material misstatement when it exists. Misstatements can arise from fraud or error and are considered material if, individually or in the aggregate, they could reasonably be expected to influence the economic decisions of users taken on the basis of these consolidated financial statements.

As part of an audit in accordance with the Standards on Auditing of the Republic of China, we exercise professional judgment and maintain professional skepticism throughout the audit. We also:

- 1. Identify and assess the risks of material misstatement of the consolidated financial statements, whether due to fraud or error, design and perform audit procedures responsive to those risks, and obtain audit evidence that is sufficient and appropriate to provide a basis for our opinion. The risk of not detecting a material misstatement resulting from fraud is higher than for one resulting from error, as fraud may involve collusion, forgery, intentional omissions, misrepresentations, or the override of internal control.
- 2. Obtain an understanding of internal control relevant to the audit in order to design audit procedures that are appropriate in the circumstances, but not for the purpose of expressing an opinion on the effectiveness of the Company's internal control.
- 3. Evaluate the appropriateness of accounting policies used and the reasonableness of accounting estimates and related disclosures made by management.
- 4. Conclude on the appropriateness of management's use of the going concern basis of accounting and, based on the audit evidence obtained, whether a material uncertainty exists related to events or conditions that may cast significant doubt on the Company's ability to continue as a going concern. If we conclude that a material uncertainty exists, we are required to draw attention in our auditors' report to the related disclosures in the consolidated financial statements or, if such disclosures are inadequate, to modify our opinion. Our conclusions are based on the audit evidence obtained up to the date of our auditors' report. However, future events or conditions may cause the Company to cease to continue as a going concern.
- 5. Evaluate the overall presentation, structure and content of the consolidated financial statements, including the disclosures, and whether the consolidated financial statements represent the underlying transactions and events in a manner that achieves fair presentation.
- 6. Obtain sufficient and appropriate audit evidence regarding the financial information of entities or business activities within the Company to express an opinion on the consolidated financial statements. We are responsible for the direction, supervision, and performance of the group audit. We remain solely responsible for our audit opinion.

We communicate with those charged with governance regarding, among other matters, the planned scope and timing of the audit and significant audit findings, including any significant deficiencies in internal control that we identify during our audit.

We also provide those charged with governance with a statement that we have complied with relevant ethical requirements regarding independence, and to communicate with them all relationships and other matters that may reasonably be thought to bear on our independence, and where applicable, related safeguards.

From the matters communicated with those charged with governance, we determine those matters that were of most significance in the audit of the consolidated financial statements for the year ended December 31, 2022 and are therefore the key audit matters. We describe these matters in our auditors' report unless law or regulation precludes public disclosure about the matter or when, in extremely rare circumstances, we determine that a matter should not be communicated in our report because the adverse consequences of doing so would reasonably be expected to outweigh the public interest benefits of such communication.

The engagement partners on the audits resulting in this independent auditors' report are Ming-Yen Chien and Chun-Hung Chen.

Deloitte & Touche Taipei, Taiwan Republic of China

March 9, 2023

#### Notice to Readers

The accompanying consolidated financial statements are intended only to present the consolidated financial position, financial performance and cash flows in accordance with accounting principles and practices generally accepted in the Republic of China and not those of any other jurisdictions. The standards, procedures and practices to audit such consolidated financial statements are those generally applied in the Republic of China.

For the convenience of readers, the independent auditors' report and the accompanying consolidated financial statements have been translated into English from the original Chinese version prepared and used in the Republic of China. If there is any conflict between the English version and the original Chinese version or any difference in the interpretation of the two versions, the Chinese-language independent auditors' report and consolidated financial statements shall prevail.

#### CONSOLIDATED BALANCE SHEETS DECEMBER 31, 2022 AND 2021 (In Thousands of New Taiwan Dollars)

			8087	
ASSETS	2022 Amount	%	2021 Amount	%
	imount			, 0
CURRENT ASSETS	<b>6</b> • • • • • • • • • • • •		A 11 (1	
Cash and cash equivalents (Notes 4 and 6)	\$ 14,943,680	42 7	\$ 11,614,236	44 5
Financial assets at amortized cost - current (Notes 4 and 8) Accounts receivable, net (Notes 4, 9 and 23)	2,425,193 1,617,688	5	1,246,936 1,919,874	5 7
Other receivables (Notes 4, 9 and 11)	87,226	-	54,909	-
Inventories (Notes 4, 5 and 10)	5,111,128	15	2,784,411	10
Prepayments (Note 18)	353,981	1	446,083	2
Total current assets	24,538,896	70	18,066,449	68
NON-CURRENT ASSETS				
Financial assets at fair value through profit or loss - non-current (Notes 4, 5 and 7)	3,729,859	11	3,004,196	11
Investments accounted for using the equity method (Notes 4, 5, 12 and 30)	941,434	3	854,729	3
Property, plant and equipment (Notes 4 and 13)	1,862,613	5 2	1,471,287	6
Right-of-use assets (Notes 4 and 14) Investment properties (Notes 4 and 15)	621,941 603,982	2	100,924 632,625	1 2
Goodwill (Notes 4, 5 and 16)	1,504,441	4	1,370,260	5
Other intangible assets (Notes 4 and 17)	665,000	2	737,355	3
Deferred tax assets (Notes 4 and 25)	164,883	-	54,150	-
Refundable deposits (Note 31)	425,895	1	331,668	1
Long-term accounts receivable, net (Notes 11)	167,559	-	-	-
Net defined benefit assets - non-current (Notes 4 and 21)	-	-	889	-
Long-term prepayments (Note 18)	47,669		18,609	
Total non-current assets	10,735,276	30	8,576,692	32
TOTAL	<u>\$ 35,274,172</u>	100	<u>\$ 26,643,141</u>	100
LIABILITIES AND EQUITY				
CURRENT LIABILITIES				
Financial liabilities at fair value through profit or loss - current (Note 7)	\$ 16,858	-	\$ 21,929	-
Accounts payable (Note 19)	601,448	2	733,715	3
Accounts payable - related parties (Note 30)	4,694	-	7,784	-
Other payables (Notes 20 and 30)	1,344,035	4	1,017,188	4
Current tax liabilities (Note 25)	360,825	1	466,678	2
Lease liabilities - current (Notes 4 and 14)	51,376	-	46,191	-
Other current liabilities (Notes 20 and 23)	35,847		49,299	
Total current liabilities	2,415,083	7	2,342,784	9
NON-CURRENT LIABILITIES				
Financial liabilities at fair value through profit or loss - non-current (Note 7)		-	16,599	-
Deferred tax liabilities (Notes 4 and 25)	19,709	-	19,420	-
Lease liabilities - non-current (Notes 4 and 14)	52,484	-	33,091	-
Net defined benefit liabilities - non-current (Notes 4 and 21) Guarantee deposits (Note 31)	1,363 1,293,469	- 4	53,295	-
Other non-current liabilities	1,295,409	-		-
Total non-current liabilities	1,367,035	4	122,405	
Total liabilities	3,782,118	11	2,465,189	9
EQUITY ATTRIBUTABLE TO OWNERS OF THE COMPANY (Notes 4, 22 and 27) Share capital				
Common shares	953,900	3	943,567	4
Capital surplus	10,946,900	31	9,256,486	35
Retained earnings				
Legal reserve	996,568	3	996,568	4
Special reserve	1,461,963	4	1,129,475	4
Unappropriated earnings	17,103,077	48	13,184,448	49
Total retained earnings	19,561,608	55	15,310,491	57
Other equity Exchange differences on translating foreign operations	(212.051)	(1)	(1 461 062)	(6)
Unearned employee benefits	(213,051) (486,073)	(1)	(1,461,963) (315,207)	(6) (1)
Total other equity	(699,124)	(1)	(1,777,170)	(7)
Total equity attributable to owners of the Company	30,763,284	87	23,733,374	89
NON-CONTROLLING INTERESTS (Notes 11 and 22)	728,770	2	444,578	2
Total equity	31,492,054	<u>89</u>	24,177,952	<u>91</u>
TOTAL	<u>\$ 35,274,172</u>	100	<u>\$ 26,643,141</u>	100

The accompanying notes are an integral part of the consolidated financial statements.

#### CONSOLIDATED STATEMENTS OF COMPREHENSIVE INCOME FOR THE YEARS ENDED DECEMBER 31, 2022 AND 2021 (In Thousands of New Taiwan Dollars, Except Earnings Per Share)

	2022		2021	
	Amount	%	Amount	%
OPERATING REVENUE, NET (Note 23)	\$ 23,511,086	100	\$ 21,506,066	100
OPERATING COSTS (Notes 10, 24 and 30)	11,152,146	48	10,050,220	47
GROSS PROFIT	12,358,940	52	11,455,846	53
OPERATING EXPENSES (Notes 4, 9, 21, 24 and 30) Selling and marketing expenses General and administrative expenses Research and development expenses Expected credit loss	1,140,015 828,334 4,460,370 1,477	5 3 19	968,160 665,320 3,202,832 <u>198</u>	4 3 15
Total operating expenses	6,430,196	27	4,836,510	22
OTHER OPERATING INCOME AND EXPENSES, NET (Notes 12, 13 and 24)	16,716	<u> </u>	16,716	
PROFIT FROM OPERATIONS	5,945,460	25	6,636,052	31
NON-OPERATING INCOME AND EXPENSES Interest income Other income (Notes 24 and 30) Foreign exchange gain (loss), net (Notes 4 and 32) Interest expenses (Note 24)	333,030 402,540 245,289 (1,319)	1 2 1	69,833 213,356 (101,074) (1,096)	- 1 -
Gain on disposal of investments (Note 12) Miscellaneous expenses Impairment loss (Note 16)	(87,027)	-	7,722 (40,617) (412,103)	(2)
<ul><li>(Loss) gain on financial instruments at fair value through profit or loss (Notes 7 and 29)</li><li>Share of loss of associates (Note 12)</li></ul>	(32,485) (131,459)		66,223 (25,536)	-
Total non-operating income and expenses	728,569	3	(223,292)	(1)
PROFIT BEFORE INCOME TAX	6,674,029	28	6,412,760	30
INCOME TAX EXPENSE (Notes 4 and 25)	(529,117)	<u>(2</u> )	(615,430)	<u>(3</u> )
NET PROFIT FOR THE YEAR	6,144,912	26	<u>5,797,330</u> (Cor	<u>27</u> ntinued)

<sup>(</sup>Continued)

#### CONSOLIDATED STATEMENTS OF COMPREHENSIVE INCOME FOR THE YEARS ENDED DECEMBER 31, 2022 AND 2021 (In Thousands of New Taiwan Dollars, Except Earnings Per Share)

	2022		2021	
	Amount	%	Amount	%
OTHER COMPREHENSIVE LOSS (Notes 4, 21, 22 and 25) Items that will not be reclassified subsequently to profit or loss: Exchange differences arising on translation to the presentation currency Remeasurement of defined benefit plans Items that may be reclassified subsequently to profit	\$    2,681,768 (1,865)	11	\$ (583,859) (117)	(3)
or loss: Exchange differences on translating foreign operations Share of the other comprehensive loss of associates accounted for using the equity	(1,348,697)	(6)	250,413	1
method	(76,771)		(4,885)	
Other comprehensive income (loss) for the year, net of income tax	1,254,435	5	(338,448)	<u>(2</u> )
TOTAL COMPREHENSIVE INCOME FOR THE YEAR	<u>\$ 7,399,347</u>	31	<u>\$ 5,458,882</u>	25
NET PROFIT ATTRIBUTABLE TO: Owners of the Company Non-controlling interests	\$ 6,038,731 <u>106,181</u>	26	\$ 5,733,776 63,554	27
	<u>\$ 6,144,912</u>	26	<u>\$ 5,797,330</u>	27
TOTAL COMPREHENSIVE INCOME ATTRIBUTABLE TO: Owners of the Company Non-controlling interests	\$ 7,285,778 <u>113,569</u> <u>\$ 7,399,347</u>	31 	\$ 5,401,171 57,711 <u>\$ 5,458,882</u>	25 
EARNINGS PER SHARE (Note 26) Basic Diluted	<u>\$15.95</u> <u>\$15.21</u>		<u>\$15.38</u> <u>\$14.43</u>	

The accompanying notes are an integral part of the consolidated financial statements.

(Concluded)

CONSOLIDA TED STATEMENTS OF CHANGES IN EQUITY FOR THE YEARS ENDED DECEMBER 31, 2022 AND 2021 (In Thousands of New Taiwan Dollary)

				Ec	Equity Attributable to Owners of the Company	vners of the Company						
				Cf. Lee, Cf. and Montelling, Montelling	Victors 12 and 23 V	ļ	Exchange	Other Equity (Notes 22 and 27)	27)		Non southedline	
	Common Share (Note 22)	Capital Surplus (Notes 22 and 27)	Legal Reserve	Special Reserve	Unappropriated Earnings	Total Retained Earnings	5	Unearned Employee Benefits	Total Other Equity	Total	Interests (Notes 11 and 22)	T otal Equity
BALANCE AT JANUARY 1, 2021	\$ 929,014	\$ 7,799,136	\$ 996,568	\$ 703,512	\$ 8,912,441	\$ 10,612,521	\$ (1,129,475)	\$ (180,211)	\$ (1,309,686)	\$ 18,030,985	\$ 319,619	\$ 18,350,604
Appropriation of the 2020 earnings Special reserve Cash dividends distributed by Siletgy Corp.				425,963	(425,963) (975,465)	- (975,465)				- (975,465)		(975,465)
				425,963	(1,401,428)	(975,465)		1		(975,465)		(975,465)
Changes in percentage of ownership interests in subsidiaries		(67,248)			1			1		(67,248)	67,248	1
Changes in capital surplus from investments in associates accounted for using the equity method		2,733	1		(60,224)	(60,224)	"			(57,491)		(57, 491)
Recognition compensation cost of employee share options by Silergy Corp.		522,261	1		1	1	1	1		522.261		522,261
Net profit for the year ended December 31, 2021		ı	ı	ı	5,733,776	5,733,776		,	ı	5,733,776	63,554	5,797,330
Other comprehensive loss for the year ended December 31, 2021, net of income tax		1		1	(112)	(111)	(332,488)	"	(332,488)	(332,605)	(5.843)	(338,448)
Total comprehensive income (loss) for the year ended December 31, 2021		1	1	1	5,733,659	5,733,659	(332,488)	1	(332,488)	5,401,171	57,711	5,458,882
Issue of common shares under employee share options	12.623	503,841			1	1		"		516,464	1	516,464
Issue of restricted shares of stock and recognition of related compensation cost	1,930	495,763	"	1	"	1		(134,996)	(134,996)	362,697	1	362,697
BALANCE AT DECEMBER 31, 2021	943,567	9,256,486	996,568	1,129,475	13,184,448	15,310,491	(1,461,963)	(315,207)	(1,777,170)	23,733,374	444,578	24,177,952
<ul> <li>Capacopriation of the 2021 earnings</li> <li>Special reserve</li> <li>Cash dividends distributed by Siletgy Corp.</li> </ul>				332,488	(332,488) (1,698,420)	- (1,698,420)				(1,698,420)		- (1,698,420)
		1		332,488	(2,030,908)	(1,698,420)		"	1	(1,698,420)	1	(1.698, 420)
Changes in percentage of ownership interests in subsidiaries		36,690	1		(17,255)	(17,255)	1	1		19,435	(19,435)	1
Changes in capital surplus from investments in associates accounted for using the equity method		19,127			(70,074)	(70,074)	"			(50,947)		(50,947)
Recognition compensation cost of employee share options by Silergy Corp.		767.175	Ĩ	Ĩ	1			ľ	Ĩ	767.175	1	767,175
Net profit for the year ended December 31, 2022	,		,	,	6,038,731	6,038,731		,	,	6,038,731	106,181	6,144,912
Other comprehensive income (loss) for the year ended December 31, 2022, net of income tax					(1,865)	(1,865)	1,248,912		1,248,912	1,247,047	7,388	1,254,435
Total comprehensive income for the year ended December 31, 2022		1	Ĩ	Ĩ	6,036,866	6,036,866	1,248,912	ľ	1,248,912	7,285,778	113,569	7,399,347
Issue of common shares under employee share options	7,920	355,826	I	1	1		1	ľ	1	363,746	1	363,746
Issue of restricted shares of stock and recognition of related compensation cost	2,426	515.699						(174,982)	(174,982)	343,143	1	343,143
Cancellation of restricted employee shares	(13)	(4,103)						4,116	4,116			
Increase in non-controlling interests											190,058	190,058
BALANCE AT DECEMBER 31, 2022	\$ 953.900	<u>\$ 10.946.900</u>	\$ 996.568	<u>\$ 1,461,963</u>	<u>S 17,103,077</u>	\$ 19.561.608	<u>\$ (213.051</u> )	<u>\$ (486.073</u> )	<u>\$ (699,124)</u>	<u>\$ 30,763,284</u>	<u>\$ 728,770</u>	<u>\$ 31,492,054</u>

The accompanying notes are an integral part of the consolidated financial statements.

#### CONSOLIDATED STATEMENTS OF CASH FLOWS FOR THE YEARS ENDED DECEMBER 31, 2022 AND 2021 (In Thousands of New Taiwan Dollars)

	2022	2021
CASH FLOWS FROM OPERATING ACTIVITIES		
Income before income tax	\$ 6,674,029	\$ 6,412,760
Adjustments for:		
Expected credit loss recognized on trade receivables	1,477	198
Net loss (gain) on financial instruments at fair value through profit		
or loss	32,485	(66,223)
Depreciation expenses	389,031	280,935
Amortization expenses	204,321	183,655
Interest income	(333,030)	(69,833)
Dividend income	(111,141)	(66,127)
Interest expenses	1,319	1,096
Compensation cost of employee share options	767,175	522,261
Compensation cost of restricted employee shares	343,143	362,697
Share of loss of associates	131,459	25,536
Loss on disposal of property, plant and equipment	419	60
Property, plant and equipment transferred to expenses	-	14
Gains on disposal of intangible assets	(17,135)	(16,776)
Gains on disposal of investments	-	(7,722)
Write-down of inventories	317,886	102,525
Unrealized loss (gain) on foreign currency exchange	9,908	(3,073)
Impairment loss of goodwill	-	412,103
Gain on lease modification	(16)	-
Changes in operating assets and liabilities		
Decrease (increase) in accounts receivable	290,763	(899,264)
Decrease in other receivables	27,188	13,441
Increase in inventories	(2,676,391)	(564,479)
Decrease (increase) in prepayments	139,931	(293,077)
Increase in refundable deposits	-	(250,227)
Increase in defined benefit assets - non-current	(79)	(40)
(Decrease) increase in accounts payable	(131,272)	116,419
(Decrease) increase in accounts payable - related parties	(3,090)	6,064
Increase in other payables	200,794	353,091
(Decrease) increase in other current liabilities	(13,452)	2,949
Increase in guarantee deposits	 1,274,358	 
Cash generated from operations	7,520,080	6,558,963
Interest received	296,513	74,891
Interest paid	(1,319)	(1,096)
Income tax paid	 (815,413)	 (202,146)
Net cash generated from operating activities	 6,999,861	 6,430,612
		(Continued)

#### CONSOLIDATED STATEMENTS OF CASH FLOWS FOR THE YEARS ENDED DECEMBER 31, 2022 AND 2021 (In Thousands of New Taiwan Dollars)

	2022	2021
CASH FLOWS FROM INVESTING ACTIVITIES		
Purchase of financial assets at amortized cost	\$ (2,425,193)	\$ (1,017,240)
Proceeds from sale of financial assets at amortized cost	1,246,936	-
Purchase of financial assets at fair value through profit or loss	(692,775)	(1,309,306)
Purchase of investments accounted for using equity method	(239,005)	(414,599)
Proceeds from sale of investments accounted for using equity method	-	27,955
Payments for property, plant and equipment	(551,781)	(530,266)
Proceeds from disposal of property, plant and equipment	337	169
Payments for right-of-use assets	(499,335)	-
Payments for intangible assets	(61,627)	(122,106)
Increase in refundable deposits	(94,227)	(27,424)
Increase in long-term prepayments	(38,266)	(17,170)
Cash dividends received	111,141	66,127
Net cash used in investing activities	(3,243,795)	(3,343,860)
CASH FLOWS FROM FINANCING ACTIVITIES		
(Decrease) increase in guarantee deposits	(34,184)	43,200
Repayment of the principal portion of lease liabilities	(60,562)	(52,807)
Cash dividends paid	(1,692,199)	(971,321)
Proceeds from exercise of employee share options	363,746	516,464
Net cash used in financing activities	(1,423,199)	(464,464)
EFFECTS OF EXCHANGE RATE CHANGES ON THE BALANCE		
OF CASH HELD IN FOREIGN CURRENCIES	996,577	(256,198)
NET INCREASE IN CASH AND CASH EQUIVALENTS	3,329,444	2,366,090
CASH AND CASH EQUIVALENTS AT THE BEGINNING OF THE YEAR	11,614,236	9,248,146
CASH AND CASH EQUIVALENTS AT THE END OF THE YEAR	<u>\$ 14,943,680</u>	<u>\$ 11,614,236</u>

The accompanying notes are an integral part of the consolidated financial statements. (Concluded)

#### NOTES TO CONSOLIDATED FINANCIAL STATEMENTS FOR THE YEARS ENDED DECEMBER 31, 2022 AND 2021 (In Thousands of New Taiwan Dollars, Unless Stated Otherwise)

#### **1. GENERAL INFORMATION**

Silergy Corp. ("Silergy") was incorporated as a limited company under the Company Act of the Cayman Islands on February 7, 2008. Silergy Corp. and its subsidiaries (collectively, the "Company") mainly design, develop, and sell various integrated circuit products and provide related technical services.

Silergy's shares have been listed on the Taiwan Stock Exchange since December 2013.

The functional currency of Silergy is the U.S. dollar. However, for greater comparability and consistency of financial reporting, the consolidated financial statements are presented in New Taiwan dollars, since Silergy's shares are listed on the Taiwan Stock Exchange.

### 2. APPROVAL OF FINANCIAL STATEMENTS

The consolidated financial statements were approved by the board of directors on March 9, 2023.

# 3. APPLICATION OF NEW AND REVISED STANDARDS, AMENDMENTS AND INTERPRETATIONS

a. Initial application of the amendments to the International Financial Reporting Standards (IFRS), International Accounting Standards (IAS), IFRIC Interpretations (IFRIC), and SIC Interpretations (SIC) (collectively, the "IFRSs") endorsed and issued into effect by the Financial Supervisory Commission (FSC)

The initial application of the amendments to the IFRSs endorsed and issued into effect by the FSC would not have any material impact on the Company's accounting policies.

b. The IFRSs endorsed by the FSC for application starting from 2023

New, Amended or Revised Standards and Interpretations	Effective Date
(the "New IFRSs")	Announced by IASB
Amendments to IAS 1 "Disclosure of Accounting Policies" Amendments to IAS 8 "Definition of Accounting Estimates" Amendments to IAS 12 "Deferred Tax related to Assets and Liabilities arising from a Single Transaction"	January 1, 2023 (Note 1) January 1, 2023 (Note 2) January 1, 2023 (Note 3)

- Note 1: The amendments will be applied prospectively for annual reporting periods beginning on or after January 1, 2023.
- Note 2: The amendments will be applicable to changes in accounting estimates and changes in accounting policies that occur on or after the beginning of the annual reporting period beginning on or after January 1, 2023.

Note 3: The amendments will be applied prospectively to transactions that occur on or after January 1, 2022.

As of the date the consolidated financial statements were authorized for issue, the Company assessed that the application of above standards and interpretations would not have any material impact on the Company's accounting policies.

c. New IFRSs in issue but not yet endorsed and issued into effect by the FSC

New, Amended and Revised Standards and Interpretations	Effective Date Announced by IASB (Note 1)
Amendments to IFRS 10 and IAS 28 "Sale or Contribution of Assets between an Investor and its Associate or Joint Venture"	To be determined by IASB
Amendments to IFRS 16 "Leases Liability in a Sale and leaseback"	January 1, 2024 (Note 2)
IFRS 17 "Insurance Contracts"	January 1, 2023
Amendments to IFRS 17	January 1, 2023
Amendments to IFRS 17 "Initial Application of IFRS 9 and IFRS 17 -	January 1, 2023
Comparative Information"	•
Amendments to IAS 1 "Classification of Liabilities as Current or Non-current"	January 1, 2024
Amendments to IAS 1 "Non-current Liabilities with Covenants"	January 1, 2024

- Note 1: Unless stated otherwise, the above New IFRSs are effective for annual reporting periods beginning on or after their respective effective dates.
- Note 2: A seller-lessee shall apply the Amendments to IFRS 16 retrospectively to sale and leaseback transactions entered into after the date of initial application of IFRS 16.

As of the date the consolidated financial statements were authorized for issue, the Company is continuously assessing the possible impact that the application of other standards and interpretations will have on the Company's financial position and financial performance and will disclose the relevant impact when the assessment is completed.

#### 4. SUMMARY OF SIGNIFICANT ACCOUNTING POLICIES

a. Statement of compliance

The consolidated financial statements have been prepared in accordance with the Regulations Governing the Preparation of Financial Reports by Securities Issuers and IFRSs as endorsed and issued into effect by the FSC.

b. Basis of preparation

The consolidated financial statements have been prepared on the historical cost basis except for financial instruments which are measured at fair value and net defined benefit liabilities which are measured at the present value of the defined benefit obligation less the fair value of plan assets.

The fair value measurements are grouped into Levels 1 to 3 based on the degree to which the fair value measurement inputs are observable and the significance of the inputs to the fair value measurement in its entirety, which are described as follows:

1) Level 1 inputs are quoted prices (unadjusted) in active markets for identical assets or liabilities;

- 2) Level 2 inputs are inputs other than quoted prices included within Level 1 that are observable for the asset or liability, either directly (i.e. as prices) or indirectly (i.e. derived from prices); and
- 3) Level 3 inputs are unobservable inputs for the asset or liability.
- c. Classification of current and non-current assets and liabilities

Current assets include:

- 1) Assets held primarily for the purpose of trading;
- 2) Assets expected to be realized within 12 months after the reporting period; and
- 3) Cash and cash equivalents unless the asset is restricted from being exchanged or used to settle a liability for at least 12 months after the reporting period.

Current liabilities include:

- 1) Liabilities held primarily for the purpose of trading;
- 2) Liabilities due to be settled within 12 months after the reporting period, even if an agreement to refinance, or to reschedule payments, on a long-term basis is completed after the reporting period and before the consolidated financial statements are authorized for issue; and
- 3) Liabilities for which the Company does not have an unconditional right to defer settlement for at least 12 months after the reporting period. Terms of a liability that could, at the option of the counterparty, result in its settlement by the issue of equity instruments do not affect its classification.

Assets and liabilities that are not classified as current are classified as non-current.

d. Basis of consolidation

#### Principles for preparing consolidated financial statements

The consolidated financial statements incorporate the financial statements of Silergy and the entities controlled by Silergy (i.e. its subsidiaries).

Income and expenses of subsidiaries acquired or disposed of during the period are included in the consolidated statements of profit or loss and other comprehensive income from the effective date of acquisition up to the effective date of disposal, as appropriate.

When necessary, adjustments are made to the financial statements of subsidiaries to bring their accounting policies into line with those used by Silergy.

All intra-group transactions, balances, income and expenses are eliminated in full upon consolidation. Total comprehensive income of subsidiaries is attributed to the owners of the Company and to the non-controlling interests even if this results in the non-controlling interests having a deficit balance.

Changes in the Company's ownership interests in subsidiaries that do not result in the Company losing control over the subsidiaries are accounted for as equity transactions. The carrying amounts of the interests of the Company and the non-controlling interests are adjusted to reflect the changes in their relative interests in the subsidiaries. Any difference between the amount by which the non-controlling interests are adjusted and the fair value of the consideration paid or received is recognized directly in equity and attributed to the owners of the Company.

See Note 11 and Tables 5 and 6 for the detailed information of subsidiaries (including the percentage of ownership and main businesses).

e. Business combinations

Acquisitions of businesses are accounted for using the acquisition method. Acquisition-related costs are generally recognized in profit or loss as they are incurred.

Goodwill is measured as the excess of the sum of the consideration transferred, the amount of any non-controlling interests in the acquiree, and the fair value of the acquirer's previously held equity interest in the acquiree over the net of the acquisition-date amounts of the identifiable assets acquired and the liabilities assumed.

Non-controlling interests that are present ownership interests and entitle their holders to a proportionate share of the entity's net assets in the event of liquidation are initially measured at the non-controlling interests' proportionate share of the recognized amounts of the acquiree's identifiable net assets. Other types of non-controlling interests are measured at fair value.

Where the consideration the Company transfers in a business combination includes assets or liabilities resulting from a contingent consideration arrangement, the contingent consideration is measured at its acquisition-date fair value and considered as part of the consideration transferred in a business combination. Changes in the fair value of the contingent consideration that qualify as measurement period adjustments are adjusted retrospectively, with the corresponding adjustments being made against goodwill or gains on bargain purchases. Measurement period adjustments are adjustments that arise from additional information obtained during the measurement period about facts and circumstances that existed as of the acquisition date. The measurement period does not exceed 1 year from the acquisition date.

The subsequent accounting for changes in the fair value of the contingent consideration that do not qualify as measurement period adjustments is remeasured at fair value at the end of subsequent reporting period with any gain or loss recognized in profit or loss.

If the initial accounting for a business combination is incomplete by the end of the reporting period in which the combination occurs, the Company reports provisional amounts for the items for which the accounting is incomplete. Those provisional amounts are adjusted retrospectively during the measurement period, or additional assets or liabilities are recognized, to reflect new information obtained about facts and circumstances that existed as of the acquisition date that, if known, would have affected the amounts recognized as of that date.

f. Foreign currencies

In preparing the financial statements of each individual entity, transactions in currencies other than the entity's functional currency (i.e. foreign currencies) are recognized at the rates of exchange prevailing at the dates of the transactions.

At the end of each reporting period, monetary items denominated in foreign currencies are retranslated at the rates prevailing at that date. Exchange differences on monetary items arising from settlement or translation are recognized in profit or loss in the period in which they arise.

Non-monetary items measured at fair value that are denominated in foreign currencies are retranslated at the rates prevailing at the date when the fair value was determined. Exchange differences arising on the retranslation of non-monetary items are included in profit or loss for the period except for exchange differences arising from the retranslation of non-monetary items in respect of which gains and losses are recognized directly in other comprehensive income, in which case, the exchange differences are also recognized directly in other comprehensive income. Non-monetary items that are measured at historical cost in a foreign currency are not retranslated.

For the purposes of presenting the consolidated financial statements, the assets and liabilities of Silergy and its foreign operations (including subsidiaries, associates or branches operating in other countries or those that use currencies that are different from Silergy's currency) are translated into New Taiwan dollars using exchange rates prevailing at the end of each reporting period. Income and expense items are translated at the average exchange rates for the period. The resulting currency translation differences are recognized in other comprehensive income attributed to the owners of Silergy and non-controlling interests as appropriate. The exchange differences accumulated in equity, which resulted from the translation of the assets and liabilities of the entities in the Company from functional currencies to the presentation currency, are not subsequently reclassified to profit or loss.

On the disposal of a foreign operation (i.e. disposal of the Company's entire interest in a foreign operation), all of the exchange differences accumulated in equity in respect of that operation attributable to the owners are reclassified to profit or loss.

#### g. Inventories

Inventories consist of raw materials, supplies, finished goods and work-in-process and are stated at the lower of cost or net realizable value. Inventory write-downs are made by item, except where it may be appropriate to group similar or related items. Net realizable value is the estimated selling price of inventories less all estimated costs of completion and costs necessary to make the sale. Inventories are recorded at weighted-average cost on the balance sheet date.

#### h. Investments in associates

An associate is an entity over which the Company has significant influence and that is neither a subsidiary nor an interest in a joint venture.

The Company uses the equity method to account for its investments in associates. Under the equity method, an investment in an associate is initially recognized at cost and adjusted thereafter to recognize the Company's share of the profit or loss and other comprehensive income of the associate. The Company also recognizes its share in the changes in the equity of associates attributable to the Company.

Any excess of the cost of acquisition over the Company's share of the net fair value of the identifiable assets and liabilities of an associate recognized at the date of acquisition is recognized as goodwill, which is included within the carrying amount of the investment and is not amortized.

When the Company subscribes for additional new shares of an associate at a percentage different from its existing ownership percentage, the resulting carrying amount of the investment differs from the amount of the Company's proportionate interest in the associate. The Company records such a difference as an adjustment to investments with the corresponding amount charged or credited to capital surplus - changes in capital surplus from investments in associates accounted for using the equity method. If the Company's ownership interest is reduced due to its additional subscription of the new shares of the associate, the proportionate amount of the gains or losses previously recognized in other comprehensive income in relation to that associate and joint venture is reclassified to profit or loss on the same basis as would be required had the investee directly disposed of the related assets or liabilities. When the adjustment should be debited to capital surplus, but the capital surplus recognized from investments accounted for using the equity method is insufficient, the shortage is debited to retained earnings. The entire carrying amount of the investment (including goodwill) is tested for impairment as a single asset by comparing its recoverable amount with its carrying amount. Any impairment loss recognized forms part of the carrying amount of the investment. Any reversal of that impairment loss is recognized to the extent that the recoverable amount of the investment subsequently increases.

When the Company transacts with its associate, profits and losses resulting from the transactions with the associate are recognized in the Company's consolidated financial statements only to the extent of interests in the associate that are not related to the Company.

i. Property, plant and equipment

Property, plant and equipment are initially stated at cost and subsequently stated at cost less accumulated depreciation.

Property, plant and equipment in the course of construction are carried at cost. Cost includes professional fees. Such assets are depreciated and classified to the appropriate categories of property, plant and equipment when completed and ready for their intended use.

Depreciation is recognized using the straight-line method. Each significant part is depreciated separately. The estimated useful lives, residual values and depreciation method are reviewed at the end of each reporting period, with the effect of any changes in estimate accounted for on a prospective basis.

On derecognition of an item of property, plant and equipment, the difference between the sales proceeds and the carrying amount of the asset is recognized in profit or loss.

j. Investment properties

Investment properties are properties held to earn rental and/or for capital appreciation. Investment properties include right-of-use assets and properties under construction that meet the definition of investment properties.

Investment properties are initially measured at cost, including transaction costs. Subsequent to initial recognition, investment properties are measured at cost less accumulated depreciation and accumulated impairment loss.

Investment properties acquired through leases were initially measured at cost. These investment properties are subsequently measured at cost less accumulated depreciation and accumulated impairment loss.

Depreciation is recognized using the straight-line method.

For a transfer of classification from property, plant and equipment and right-of-use assets to investment properties, the deemed cost of an item of property for subsequent accounting is its carrying amount.

On derecognition of an investment property, the difference between the net disposal proceeds and the carrying amount of the asset is included in profit or loss.

k. Goodwill

Goodwill arising from the acquisition of a business is carried at cost as established at the date of acquisition of the business less accumulated impairment loss.

For the purposes of impairment testing, goodwill is allocated to each of the Company's cash-generating units or groups of cash-generating units (referred to as cash-generating units) that is expected to benefit from the synergies of the combination.

A cash-generating unit to which goodwill has been allocated is tested for impairment annually, or more frequently when there is an indication that the unit may be impaired, by comparing its carrying amount, including the attributed goodwill, with its recoverable amount. However, if the goodwill allocated to a cash-generating unit was acquired in a business combination during the current annual period, that unit shall be tested for impairment before the end of the current annual period. If the recoverable amount of the cash-generating unit is less than its carrying amount, the impairment loss is allocated first to reduce the carrying amount of any goodwill allocated to the unit and then to the other assets of the unit pro rata based on the carrying amount of each asset in the unit. Any impairment loss is recognized directly in profit or loss. An impairment loss recognized on goodwill is not reversed in subsequent periods.

If goodwill has been allocated to a cash-generating unit and the entity disposes of an operation within that unit, the goodwill associated with the operation which is disposed of is included in the carrying amount of the operation when determining the gain or loss on disposal, and is measured on the basis of the relative values of the operation disposed of and the portion of the cash-generating unit retained.

- 1. Intangible assets
  - 1) Intangible assets acquired separately

Intangible assets with finite useful lives that are acquired separately are initially measured at cost and subsequently measured at cost less accumulated amortization. Amortization is recognized on a straight-line basis. The estimated useful life, residual value, and amortization method are reviewed at the end of each reporting period, with the effect of any changes in estimate accounted for on a prospective basis.

2) Intangible assets acquired in a business combination

Intangible assets acquired in a business combination and recognized separately from goodwill are initially recognized at their fair value at the acquisition date (which is regarded as their cost). Subsequent to initial recognition, they are measured on the same basis as intangible assets that are acquired separately.

3) Derecognition of intangible assets

On derecognition of an intangible asset, the difference between the net disposal proceeds and the carrying amount of the asset is recognized in profit or loss.

m. Impairment of property, plant and equipment, right-of-use assets, investment properties, intangible assets other than goodwill and assets related to contract costs

At the end of each reporting period, the Company reviews the carrying amounts of its property, plant and equipment, right-of-use assets, investment properties and intangible assets, excluding goodwill, to determine whether there is any indication that those assets have suffered an impairment loss. If any such indication exists, the recoverable amount of the asset is estimated in order to determine the extent of the impairment loss. When it is not possible to estimate the recoverable amount of an individual asset, the Company estimates the recoverable amount of the cash-generating unit to which the asset belongs. Corporate assets are allocated to the smallest group of cash-generating units on a reasonable and consistent basis of allocation.

The recoverable amount is the higher of fair value less costs to sell and value in use. If the recoverable amount of an asset or cash-generating unit is estimated to be less than its carrying amount, the carrying amount of the asset or cash-generating unit is reduced to its recoverable amount, with the resulting impairment loss recognized in profit or loss.

When an impairment loss is subsequently reversed, the carrying amount of the corresponding asset, cash-generating unit or assets related to contract costs is increased to the revised estimate of its recoverable amount, but only to the extent of the carrying amount that would have been determined had no impairment loss been recognized for the asset, cash-generating unit or assets related to contract costs in prior years. A reversal of an impairment loss is recognized in profit or loss.

n. Financial instruments

Financial assets and financial liabilities are recognized when the Company becomes a party to the contractual provisions of the instruments.

Financial assets and financial liabilities are initially measured at fair value. Transaction costs that are directly attributable to the acquisition or issue of financial assets and financial liabilities (other than financial assets and financial liabilities at FVTPL) are added to or deducted from the fair value of the financial assets or financial liabilities, as appropriate, on initial recognition. Transaction costs directly attributable to the acquisition of financial assets or financial liabilities at FVTPL are recognized immediately in profit or loss.

1) Financial assets

All regular way purchases or sales of financial assets are recognized and derecognized on a trade date basis.

a) Measurement category

Financial assets are classified into the following categories: Financial assets at FVTPL and financial assets at amortized cost.

i. Financial assets at FVTPL

Financial assets are classified as at FVTPL when such financial assets are mandatorily classified as at FVTPL. Financial assets mandatorily classified as at FVTPL include investments in equity instruments which are not designated as at FVTOCI and debt instruments that do not meet the amortized cost criteria or the FVTOCI criteria.

Financial assets at FVTPL are subsequently measured at fair value, and any dividends, interest earned and remeasurement gains or losses on such financial assets are recognized in other gains or losses. Fair value is determined in the manner described in Note 29.

ii. Financial assets at amortized cost

Financial assets that meet the following conditions are subsequently measured at amortized cost:

- i) The financial asset is held within a business model whose objective is to hold financial assets in order to collect contractual cash flows; and
- ii) The contractual terms of the financial asset give rise on specified dates to cash flows that are solely payments of principal and interest on the principal amount outstanding.

Subsequent to initial recognition, financial assets at amortized cost, including cash and cash equivalents, trade receivables at amortized cost, other receivables and refundable deposits, are measured at amortized cost, which equals the gross carrying amount determined using the effective interest method less any impairment loss. Exchange differences are recognized in profit or loss.

Interest income is calculated by applying the effective interest rate to the gross carrying amount of such a financial asset, except for:

- i) Purchased or originated credit-impaired financial assets, for which interest income is calculated by applying the credit-adjusted effective interest rate to the amortized cost of such financial assets; and
- ii) Financial assets that are not credit-impaired on purchase or origination but have subsequently become credit-impaired, for which interest income is calculated by applying the effective interest rate to the amortized cost of such financial assets in subsequent reporting periods.

Cash equivalents include time deposits with original maturities within 3 months from the date of acquisition, which are highly liquid, readily convertible to a known amount of cash and are subject to an insignificant risk of changes in value. These cash equivalents are held for the purpose of meeting short-term cash commitments.

b) Impairment of financial assets and contract assets

The Company recognizes a loss allowance for expected credit losses on financial assets at amortized cost (including trade receivables) and operating lease receivables.

The Company always recognizes lifetime expected credit losses (ECLs) for trade receivables and operating lease receivables. For all other financial instruments, the Company recognizes lifetime ECLs when there has been a significant increase in credit risk since initial recognition. If, on the other hand, the credit risk on a financial instrument has not increased significantly since initial recognition, the Company measures the loss allowance for that financial instrument at an amount equal to 12-month ECLs.

Expected credit losses reflect the weighted average of credit losses with the respective risks of default occurring as the weights. Lifetime ECLs represent the expected credit losses that will result from all possible default events over the expected life of a financial instrument. In contrast, 12-month ECLs represent the portion of lifetime ECLs that is expected to result from default events on a financial instrument that are possible within 12 months after the reporting date.

The Company recognizes an impairment gain or loss in profit or loss for all financial instruments with a corresponding adjustment to their carrying amount through a loss allowance account.

c) Derecognition of financial assets

The Company derecognizes a financial asset only when the contractual rights to the cash flows from the asset expire, or when it transfers the financial asset and substantially all the risks and rewards of ownership of the asset to another party.

On derecognition of a financial asset at amortized cost in its entirety, the difference between the asset's carrying amount and the sum of the consideration received and receivable is recognized in profit or loss. On derecognition of an investment in a debt instrument at FVTOCI, the difference between the asset's carrying amount and the sum of the consideration received and receivable and the cumulative gain or loss which had been recognized in other comprehensive income is recognized in profit or loss. However, on derecognition of an investment in an equity instrument at FVTOCI, the difference between the asset's carrying amount and the sum of the consideration received and receivable is recognized in profit or loss. However, on derecognition of an investment in an equity instrument at FVTOCI, the difference between the asset's carrying amount and the sum of the consideration received and receivable is recognized in profit or loss, and the cumulative gain or loss which had been recognized in other comprehensive income is transferred directly to retained earnings, without recycling through profit or loss.

2) Equity instruments

Debt and equity instruments issued by the Company are classified as either financial liabilities or as equity in accordance with the substance of the contractual arrangements and the definitions of a financial liability and an equity instrument.

Equity instruments issued by the Company are recognized at the proceeds received, net of direct issue costs.

The repurchase of the Company's own equity instruments is recognized in and deducted directly from equity. No gain or loss is recognized in profit or loss on the purchase, sale, issue or cancellation of Silergy's own equity instruments.

- 3) Financial liabilities
  - a) Subsequent measurement

Except the following situations, all financial liabilities are measured at amortized cost using the effective interest method:

• Financial liabilities at FVTPL

Financial liabilities are classified as at FVTPL when such financial liabilities are designated as at FVTPL.

A financial liability may be designated as at FVTPL upon initial recognition when doing so results in more relevant information and if:

- i. Such designation eliminates or significantly reduces a measurement or recognition inconsistency that would otherwise arise; or
- ii. The financial liability forms part of a group of financial assets or financial liabilities or both, which is managed and has performance evaluated on a fair value basis, in accordance with the Company's documented risk management or investment strategy, and information about the grouping is provided internally on that basis; or
- iii. The contract contains one or more embedded derivatives so that the entire combined contract (asset or liability) can be designated as at FVTPL.

For a financial liability designated as at FVTPL, the amount of changes in fair value attributable to changes in the credit risk of the liability is presented in other comprehensive income and will not be subsequently reclassified to profit or loss. The gain or loss accumulated in other comprehensive income will be transferred to retained earnings when the financial liability is derecognized. If this accounting treatment related to credit risk would create or enlarge an accounting mismatch, all changes in the fair value of the liability are presented in profit or loss.

Fair value is determined in the manner described in Note 29.

b) Derecognition of financial liabilities

The difference between the carrying amount of the financial liability derecognized and the consideration paid, including any non-cash assets transferred or liabilities assumed, is recognized in profit or loss.

#### o. Revenue recognition

The Company identifies contracts with customers, allocates the transaction price to the performance obligations and recognizes revenue when performance obligations are satisfied.

1) Revenue from the sale of goods

Revenue from the sale of goods comes from sales of integrated circuit products. Sales of integrated circuit products are recognized as revenue at the time of delivery because it is the time when the customer has full discretion over the manner of distribution and price to sell the goods, has the primary responsibility for sales to future customers and bears the risks of obsolescence. Trade receivables are recognized concurrently.

The Company does not recognize revenue on materials delivered to subcontractors because this delivery does not involve a transfer of control.

2) Revenue from the rendering of services

Revenue from the rendering of services comes from the provision of services based on contracts. The Company recognizes revenue on the basis of percentage of completion for its contracts.

p. Leasing

At the inception of a contract, the Company assesses whether the contract is, or contains, a lease.

1) The Company as lessor

Leases are classified as finance leases whenever the terms of a lease transfer substantially all the risks and rewards of ownership to the lessee. All other leases are classified as operating leases.

Lease payments (less any lease incentives payable) from operating leases are recognized as income on a straight-line basis over the terms of the relevant leases.

2) The Company as lessee

The Company recognizes right-of-use assets and lease liabilities for all leases at the commencement date of a lease, except for short-term leases and low-value asset leases accounted for applying a recognition exemption where lease payments are recognized as expenses on a straight-line basis over the lease terms.

Right-of-use assets are initially measured at cost, which comprises the initial measurement of lease liabilities adjusted for lease payments made at or before the commencement date, plus any initial direct costs incurred and an estimate of costs needed to restore the underlying assets, and less any lease incentives received. Right-of-use assets are subsequently measured at cost less accumulated depreciation and impairment losses and adjusted for any remeasurement of the lease liabilities. Right-of-use assets are presented on a separate line in the consolidated balance sheets, except for those that meet the definition of investment properties. With respect to the recognition and measurement of right-of-use assets that meet the definition of investment properties, refer to Note j for the accounting policies for investment properties.

Right-of-use assets are depreciated using the straight-line method from the commencement dates to the earlier of the end of the useful lives of the right-of-use assets or the end of the lease terms.

Lease liabilities are initially measured at the present value of the lease payments, which comprise fixed payments, in-substance fixed payments, and variable lease payments which depend on an index or a rate, less any lease incentives receivable. The lease payments are discounted using the interest rate implicit in a lease, if that rate can be readily determined. If that rate cannot be readily determined, the Company uses the lessee's incremental borrowing rate.

Subsequently, lease liabilities are measured at amortized cost using the effective interest method, with interest expense recognized over the lease terms. When there is a change in a lease term, the Company remeasures the lease liabilities with a corresponding adjustment to the right-of-use-assets. However, if the carrying amount of the right-of-use assets is reduced to zero, any remaining amount of the remeasurement is recognized in profit or loss. Lease liabilities are presented on a separate line in the consolidated balance sheets.

q. Government grants

Government grants are not recognized until there is reasonable assurance that the Company will comply with the conditions attached to the grants and that the grants will be received.

Government grants are recognized in profit or loss on a systematic basis over the periods in which the Company recognizes as expenses the related costs for which the grants are intended to compensate. Specifically, government grants whose primary condition is that the Company should purchase, construct or otherwise acquire non-current assets are recognized as profit or loss on a systematic and rational basis over the useful lives of the related assets.

Government grants that are receivable as compensation for expenses or losses already incurred or for the purpose of giving immediate financial support to the Company with no future related costs are recognized in profit or loss in the period in which they become receivable.

- r. Employee benefits
  - 1) Short-term employee benefits

Liabilities recognized in respect of short-term employee benefits are measured at the undiscounted amount of the benefits expected to be paid in exchange for the related services.

2) Retirement benefits

Payments to defined contribution retirement benefit plans are recognized as an expense when employees have rendered services entitling them to the contributions.

Defined benefit costs (including service cost, net interest and remeasurement) under the defined benefit retirement benefit plans are determined using the projected unit credit method. Service cost and net interest on the net defined benefit liabilities (assets) are recognized as employee benefits expense in the period in which they occur. Remeasurement, comprising actuarial gains and losses, and the return on plan assets (excluding interest), is recognized in other comprehensive income in the period in which they occur. Remeasurement recognized in other comprehensive income is reflected immediately in retained earnings and will not be reclassified to profit or loss.

Net defined benefit liabilities (assets) represent the actual deficit (surplus) in the Company's defined benefit plan. Any surplus resulting from this calculation is limited to the present value of any refunds from the plan or reductions in future contributions to the plan.

s. Share-based payment arrangements

The fair value at the grant date of the employee share options or restricted shares for employees is expensed on a straight-line basis over the vesting period, based on the Company's estimate of employee share options that are expected to ultimately vest, with a corresponding increase in capital surplus - employee share options or other equity - unearned employee benefits. It is recognized as an expense in full at the grant date if vested immediately.

When restricted shares for employees are issued, other equity - unearned employee benefits are recognized on the grant date, with a corresponding increase in capital surplus - restricted shares for employees.

At the end of each reporting period, the Company revises its estimate of the number of equity instruments expected to vest. The impact of the revision of the original estimates is recognized in profit or loss such that the cumulative expense reflects the revised estimate, with a corresponding adjustment to capital surplus - employee share options or capital surplus - restricted shares for employees.

t. Taxation

Income tax expense represents the sum of the tax currently payable and deferred tax.

1) Current tax

Income tax payable (refundable) is based on taxable profit (loss) for the year determined according to the applicable tax laws of each tax jurisdiction.

According to the Income Tax Act in the ROC, an additional tax on unappropriated earnings is provided for in the year the shareholders approve to retain earnings.

Adjustments of prior years' tax liabilities are added to or deducted from the current year's tax provision.

2) Deferred tax

Deferred tax is recognized on temporary differences between the carrying amounts of assets and liabilities and the corresponding tax bases used in the computation of taxable profit. A deferred tax liability is not recognized on taxable temporary differences arising from the initial recognition of goodwill.

Deferred tax liabilities are generally recognized for all taxable temporary differences. Deferred tax assets are generally recognized for all deductible temporary differences and unused loss carryforwards to the extent that it is probable that taxable profits will be available against which those deductible temporary differences can be utilized.

Deferred tax liabilities are recognized for taxable temporary differences associated with investments in subsidiaries and associates, except where the Company is able to control the reversal of the temporary difference and it is probable that the temporary difference will not reverse in the foreseeable future. Deferred tax assets arising from deductible temporary differences associated with such investments and interests are recognized only to the extent that it is probable that there will be sufficient taxable profits against which to utilize the benefits of the temporary differences and they are expected to reverse in the foreseeable future. The carrying amount of deferred tax assets is reviewed at the end of each reporting period and reduced to the extent that it is no longer probable that sufficient taxable profits will be available to allow all or part of the asset to be recovered. A previously unrecognized deferred tax asset is also reviewed at the end of each reporting period and recognized to the extent that it has become probable that future taxable profit will allow the deferred tax asset to be recovered.

Deferred tax liabilities and assets are measured at the tax rates that are expected to apply in the period in which the liabilities are settled or the assets are realized, based on tax rates that have been enacted or substantively enacted by the end of the reporting period. The measurement of deferred tax liabilities and assets reflects the tax consequences that would follow from the manner in which the Company expects, at the end of the reporting period, to recover or settle the carrying amount of its assets and liabilities.

3) Current and deferred tax

Current and deferred tax are recognized in profit or loss, except when they relate to items that are recognized in other comprehensive income, in which case, the current and deferred tax are also recognized in other comprehensive income.

# 5. CRITICAL ACCOUNTING JUDGMENTS AND KEY SOURCES OF ESTIMATION UNCERTAINTY

In the application of the Company's accounting policies, management is required to make judgments, estimates and assumptions on the carrying amounts of assets and liabilities that are not readily apparent from other sources. The estimates and associated assumptions are based on historical experience and other factors that are considered relevant. Actual results may differ from these estimates.

The estimates and underlying assumptions are reviewed on an ongoing basis. Revisions to accounting estimates are recognized in the period in which the estimates are revised if the revision affects only that period or in the period of the revision and future periods if the revision affects both current and future periods.

#### **Critical Accounting Judgements**

• Significant influence over associates

The Company, the single largest shareholder with less than 50% of the voting rights on the investee, does not have control but has significant influence over the investee.

As stated in Note 12, the Company is the single largest shareholder with 45.08% of the voting rights of Winsheng Material Technology Co., Ltd. ("WMT"). Considering the size of the Company's holding of voting rights relative to the size and holdings of the other shareholders, which are not widely dispersed, the Company cannot direct the relevant activities of and does not have control over WMT. Consequently, the Company considered and classified WMT as an associate by virtue of the Company's ability to exercise significant influence over WMT.

#### **Key Sources of Estimation Uncertainty**

a. Impairment of goodwill

Determining whether goodwill is impaired requires an estimation of the value in use of the cash-generating units to which goodwill has been allocated. The value in use calculation requires management to estimate the future cash flows expected to arise from a cash-generating unit and a suitable discount rate in order to calculate the present value. Where the actual future cash flows are less than expected, a material impairment loss may arise.

b. Write-down of inventory

Net realizable value of inventory is the estimated selling price in the ordinary course of business less the estimated costs of completion and the estimated costs necessary to make the sale. The estimation of net realizable value is based on current market conditions and the historical experience of selling products of a similar nature. Changes in market conditions may have a material impact on the estimation of net realizable value.

c. Fair value measurements and valuation processes

Where some of the Company's assets and liabilities measured at fair value have no quoted prices in active markets, the Company determines the appropriate valuation techniques for the fair value measurements and whether to engage third party qualified valuers.

Where Level 1 inputs are not available, the Company or engaged valuers determine the appropriate inputs by referring to the analyses of the financial position and the operation results of the investees, recent transaction prices, prices of the same equity instruments not quoted in active markets, quoted prices of similar instruments in active markets, and valuation multiples of comparable entities. If the actual changes of inputs in the future differ from expectation, the fair value might vary accordingly.

The Company updates inputs every quarter to confirm the appropriateness of the fair value measurement.

Information on the valuation techniques and inputs used in determining the fair value of various assets and liabilities is disclosed in Notes 7 and 29.

## 6. CASH AND CASH EQUIVALENTS

	December 31			
Cash on hand Checking accounts and demand deposits Cash equivalents (investments with original maturities of 3 months		2022		2021
		743 7,908,535	\$	546 8,845,690
or less) Time deposits		7,034,402		2,768,000
	<u>\$ 1</u> 4	<u>1,943,680</u>	<u>\$</u>	11,614,236

Interest rate ranges for bank deposits on the balance sheet date were as follows:

	Decem	ber 31
	2022	2021
Deposits	0.00%-4.55%	0.00%-2.30%

# 7. FINANCIAL INSTRUMENTS AT FAIR VALUE THROUGH PROFIT OR LOSS

	December 31		
	2022	2021	
Financial assets - non-current			
Non-derivative financial assets			
Unlisted limited partnerships			
Shenzhen Anchuang Technology Equity Investment Partnership	ф о <i>с 15</i> 5	<b>•</b> • • • • • •	
(Limited Partnership) ("Anchuang")	\$ 26,457	\$ 26,049	
Ningbo Meishan Bonded Port Area Anchuang Growth Equity Investment Partnership L.P. ("Ningbo Anchuang")	77,165	75,976	
Zhenjiang Puhe Equity Investment Fund Partnership (Limited	77,105	15,710	
Partnership) ("Puhe")	44,094	43,415	
Hefei Kangtong Equity Investment Partnership (Limited	)	- , -	
Partnership) ("Kangtong") (a)	177,463	182,195	
Alphatecture Venture Fund Limited Partnership ("Alphatecture")			
(b)	218,080	178,685	
Yiwu Huaxin Yuanjing Venture Investment Center L.P.	122.202	120.24	
("Huaxin") (c) Hangzhau Xinling Enterprise Management Bertnershin I. B	132,283	130,243	
Hangzhou Xinling Enterprise Management Partnership L.P. ("Xinling") (d)	138,173	136,044	
Hefei Walden II IC Industry Investment Partnership L.P.	150,175	150,04-	
("Walden") (e)	623,241	613,635	
Shenzhen Juyuan Xinchuang Capital Fund, LLP ("Juyuan	)	)	
Xinchuang") (f)	176,378	173,659	
Guangzhou Huaxin Shengjing Venture Capital Center (Limited			
Partnership) ("Guangzhou Huaxin") (g)	92,598	52,098	
Xiamen Jianda Guili Equity Partners LLP ("Guili") (h)	154,330	151,952	
Hangzhou Xinruiwei Equity Investment Partnership (Limited Partnership) ("Xinruiwei") (i)			
Hangzhou Huaxin Yunkai Equity Investment Partnership	-		
(Limited Partnership) ("Yunkai") (j)	66,142		
Suzhou Juyuan Zhenxin Capital Fund, LLP. ("Juyuan Zhenxin")			
(k)	176,378		
Hangzhou Zhitong Enterprise Management Partnership L.P.			
("Zhitong") (l)	154,331		
Wuxi Huaxin Semiconductor Partnership (L.P.) ("Wuxi Huaxin")			
(m) Unlisted commence	-		
Unlisted companies Hangzhou Hualan Microelectronique Co., Ltd. ("Hualan")	61,804	66,456	
Calterah Semiconductor Technology (Shanghai) Co., Ltd.	01,004	00,450	
("Calterah")	122,298	91,248	
Powerland Technology Inc. ("Powerland")	140,005	159,590	
Shanghai Geometrical Perception and Learning Co., Ltd.			
("Geometrical") (n)	83,998	81,873	
Zhejiang Sentronic Semiconductor Co., Ltd. ("Sentronic") (o)	271,501	245,871	
Hangzhou Einno Semiconductor Co., Ltd. ("Einno") (p)	49,429	37,610	
Chengdu Analog Circuit Technology Inc. ("ACTT") Fujian Baicheng New Energy Technology Co., Ltd. ("Baicheng")	106,342 105,124	88,358 123,116	
AIStorm, Inc. ("AIStorm")	24,444	27,022	
Enovate3D (Hangzhou) Technology Co., Ltd. ("Enovate3D") (q)	161,035	151,952	
	- )	(Continue	

	December 31			
	2022	2021		
Zhejiang Hexin Semiconductor Co., Ltd. ("Hexin") (r) Hangzhou Xight Semi-conductor Technology Co., Ltd. ("Xight")	\$ 191,370	\$ 151,952		
(s)	16,500	15,195		
Sichuan ZILLNK Technology Co., Ltd ("ZILLNK") (t)	138,896	-		
Vango Technologies, Inc. ("Vango") (u)				
	<u>\$ 3,729,859</u>	<u>\$ 3,004,196</u>		
Financial liabilities - current and non-current				
Non-derivative financial liabilities				
Contingent consideration (v)	<u>\$ 16,858</u>	<u>\$ 38,528</u> (Concluded)		

- a. In October 2019, Silergy Semiconductor Technology (Hangzhou) Co., Ltd ("Hangzhou Silergy") signed an investment agreement with Kangtong to subscribe capital for RMB30,000 thousand. As of December 31, 2022, the subscribed capital contribution accounted for 20.00% of the paid-in capital. Kangtong's partnership affairs are performed by the general partner, and Hangzhou Silergy is a limited partner who only has the right to share profit, and does not have ability to influence the relevant activities, so it does not have related significant influence over Kangtong.
- b. In January 2020, the Company signed an investment agreement with Alphatecture to subscribe capital for US\$10,000 thousand. The Company paid US\$5,074 thousand, US\$1,381 thousand, US\$606 thousand and US\$40 thousand in 2020, February 2021, January 2022 and July 2022, respectively. As of December 31, 2022, the Company has paid US\$7,101 thousand, and the subscribed capital contribution accounted for 7.778% of the paid-in capital.
- c. In April 2020, Hangzhou Silergy signed an investment agreement with Huaxin to subscribe capital for RMB30,000 thousand. Hangzhou Silergy paid RMB22,500 thousand and RMB7,500 thousand in 2020 and March 2021, respectively. As of December 31, 2022, Hangzhou Silergy has paid RMB30,000 thousand, and the subscribed capital contribution accounted for 2.147% of the paid-in capital.
- d. In September 2020, Hangzhou Silergy signed an investment agreement with Xinling to subscribe capital for RMB35,020 thousand. Hangzhou Silergy paid RMB18,380 thousand and RMB12,956 thousand in 2020 and January 2021, respectively. As of December 31, 2022, Hangzhou Silergy has paid RMB31,336 thousand, and the subscribed capital contribution accounted for 36.857% of the paid-in capital. Xinling's partnership affairs are performed by the general partner, and Hangzhou Silergy is limited partner, who only has the right to share profit and does not have the ability to influence the relevant activities, so it does not have significant influence over Xinling.
- e. In October 2020, Hangzhou Silergy signed an investment agreement with Walden to subscribe capital for RMB200,000 thousand. Hangzhou Silergy paid RMB41,091 thousand, RMB100,251 thousand in 2020 and 2021, respectively. As of December 31, 2022, Hangzhou Silergy has paid RMB141,342 thousand, and the subscribed capital contribution accounted for 11.066% of the paid-in capital.
- f. In November 2021, Hangzhou Silergy signed an investment agreement with Juyuan Xinchuang to subscribe capital for RMB100,000 thousand. Hangzhou Silergy paid RMB40,000 thousand in November 2021. As of December 31, 2022, the subscribed capital contribution accounted for 1.429% of the paid-in capital.

- g. In November 2021, Hangzhou Silergy signed an investment agreement with Guangzhou Huaxin to subscribe capital for RMB30,000 thousand. Hangzhou Silergy paid RMB12,000 thousand and RMB9,000 in November 2021 and March 2022, respectively. As of December 31, 2022, Hangzhou Silergy has paid RMB21,000 thousand, and the subscribed capital contribution accounted for 1.408% of the paid-in capital.
- h. In October 2021, Hangzhou Silergy signed an investment agreement with Guili to subscribe capital for RMB35,000 thousand. As of December 31, 2022, the subscribed capital contribution accounted for 58.236% of the paid-in capital. Guili's partnership affairs are performed by the general partner, and Hangzhou Silergy is limited partner, who only has the right to share profit and does not have the ability to influence the relevant activities, so it does not have significant influence over Guili.
- i. In January 2022, Hangzhou Silergy signed an investment agreement with Hangzhou Xinruiwei Equity Investment Partnership (Limited Partnership) ("Xinruiwei") to subscribe capital for RMB23,400 thousand. Hangzhou Silergy paid RMB1,000 thousand and RMB22,400 in January and February 2022, respectively. As of December 31, 2022, the subscribed capital contribution accounted for 39.000% of the paid-in capital. Xinling 's partnership affairs are performed by the general partner, and Hangzhou Xinruiwei is limited partner, who only has the right to share profit and does not have the ability to influence the relevant activities, so it does not have significant influence over Xinling.
- j. In February 2022, Hangzhou Silergy signed an investment agreement with Hangzhou Huaxin Yunkai Equity Investment Partnership (Limited Partnership) ("Yunkai") to subscribe capital for RMB30,000 thousand. Hangzhou Silergy paid RMB15,000 thousand in February 2022. As of December 31, 2022, the subscribed capital contribution accounted for 2.430% of the paid-in capital.
- k. In June 2022, Hangzhou Silergy signed an investment agreement with Juyuan Zhenxin to subscribe capital for RMB100,000 thousand. Hangzhou Silergy paid RMB40,000 thousand in June 2022. As of December 31, 2022, the subscribed capital contribution accounted for 3.472% of the paid-in capital.
- 1. In December 2022, Hangzhou Silergy signed an investment agreement with Zhitong to subscribe capital for RMB35,000 thousand. As of December 31, 2022, the subscribed capital contribution accounted for 35.000% of the paid-in capital. Zhitong 's partnership affairs are performed by the general partner, and Hangzhou Silergy is limited partner, who only has the right to share profit and does not have the ability to influence the relevant activities, so it does not have significant influence over Zhitong.
- m. In March 2021, CAS-IGBT restructured investment structure by setting up Wuxi Huaxin with all the equity of CAS-IGBT as the price. As of December 31, 2022, the subscribed capital contribution accounted for 3.442% of the paid-in capital.
- n. In January 2019, Silergy Semiconductor Technology (Hangzhou) Co., Ltd ("Hangzhou Silergy") signed an investment agreement with Geometrical to subscribe capital for RMB8,000 thousand. In March 2020 and July 2021, Hangzhou Silergy subscribed another capital for RMB54 thousand and RMB10,000 thousand, respectively. As of December 31, 2022, the subscribed capital contribution accounted for 2.429% of the paid-in capital.
- o. In April 2020, Hangzhou Silergy signed an investment agreement with Sentronic to subscribe capital for RMB39,744 thousand. In November 2020, Hangzhou Silergy subscribe another capital for RMB31,350 thousand. As of December 31, 2022, Hangzhou Silergy has paid RMB71,094 thousand, and the subscribed capital contribution accounted for 23.169% of the paid-in capital. Pursuant to the articles of incorporation of Sentronic, the voting rights were determined on the basis of percentage of capital commitment. Hangzhou Silergy had a capital commitment of 18.611% in Sentronic, and thus Hangzhou Silergy does not have significant influence over Sentronic.

- p. In May 2020, Hangzhou Silergy signed an investment agreement with Einno to subscribe capital for RMB5,000 thousand. In July 2021, Hangzhou Silergy subscribed another capital for RMB1,000 thousand. As of December 31, 2022, Hangzhou Silergy has subscribed RMB6,000 thousand, and the subscribed capital contribution accounted for 10.763% of the paid-in capital.
- q. In July 2021, Hangzhou Silergy signed an investment agreement with Enovate3D to subscribe capital for RMB35,000 thousand. As of December 31, 2022, the subscribed capital contribution accounted for 13.119% of the paid-in capital.
- r. In July 2021, Hangzhou Silergy signed an investment agreement with Hexin to subscribe capital for RMB35,000 thousand. As of December 31, 2022, the subscribed capital contribution accounted for 3.675% of the paid-in capital.
- s. In October 2021, Hangzhou Silergy signed an investment agreement with Xight to subscribe capital for RMB3,500 thousand. As of December 31, 2022, the subscribed capital contribution accounted for 6.819% of the paid-in capital.
- t. In February 2022, Hangzhou Silergy signed an investment agreement with Sichuan ZILLNK Technology Co., Ltd. ("ZILLNK") to subscribe capital for RMB30,000 thousand. As of December 31, 2022, the subscribed capital contribution accounted for 2.147% of the paid-in capital.
- u. The board of directors of Vango had resolved to liquidate Vango in April 2020. The Company received refunds from the liquidation in August 2020, June 2021, and November 2022. In November 2022, Vango has completed its liquidation procedures.
- v. In July 2019, the Company acquired a division of NewEdge Technologies, Inc. Pursuant to the contract, under specific conditions, the Company has to pay a certain amount of contingent consideration, which would be settled in two phases. The first phase settled amount of US\$792 thousand, and then transferred to other payables, aside in Q1 of 2022, and will be paid when being verified by the counterparty. Contingent consideration in the second phase settled amount of US\$555 thousand has to be paid before May 31, 2023.

## 8. FINANCIAL ASSETS MEASURED AT COST - NON-CURRENT

	December 31		
	2022	2021	
Current			
Time deposits with original maturities of more than 3 months	<u>\$ 2,425,193</u>	<u>\$ 1,246,936</u>	
Interest rate range	3.10%-3.20%	0.20%-0.28%	

#### 9. ACCOUNTS RECEIVABLE AND OTHER RECEIVABLES

	December 31		
Accounts receivable	2022	2021	
At amortized cost Gross carrying amount Less: Allowance for impairment loss	\$ 1,622,534 (4,846)	\$ 1,922,901 (3,027)	
	<u>\$ 1,617,688</u>	<u>\$ 1,919,874</u> (Continued)	

	December 31			
		2022		2021
Other receivables				
Interest receivables	\$	37,644	\$	1,127
Share receivables		19,842		-
Rent receivables		3,814		7,501
Tax refund receivables - income tax		2,867		2,378
Others		23,059		44,353
	<u>\$</u>	87,226	<u>\$</u> (	<u>54,909</u> Concluded)

#### **Accounts Receivable**

The average credit period of sales of goods was 30-90 days. Due to the short average credit period of sales of goods, no interest was charged on trade receivables.

In order to minimize credit risk, the management of the Company has delegated a team responsible for determining credit limits, credit approvals and other monitoring procedures to ensure that follow-up action is taken to recover overdue debts. In addition, the Company reviews the recoverable amount of each individual trade debt at the end of the reporting period to ensure that adequate allowance is made for possible irrecoverable amounts. In this regard, the management believes the Company's credit risk was significantly reduced.

The Company applies lifetime expected loss provision for all accounts receivable. The expected credit losses on accounts receivable are estimated with reference to the past default records of the debtor and an analysis of the debtor's current financial position and general economic conditions of the industry in which the debtors operate. As the Company's historical credit loss experience does not show significantly different loss patterns for different customer segments, the provision for loss allowance based on past due status is not further distinguished according to the Company's different customer base.

The following table details the loss allowance of accounts receivable:

#### December 31, 2022

	Not Past Due	1 to 60 Days Past Due	61 to 90 Days Past Due	91 to 180 Days Past Due	Over 180 Days Past Due	Total
Gross carrying amount	\$ 1,488,137	\$ 134,119	\$ 256	\$ -	\$ 22	\$ 1,622,534
Loss allowance (Lifetime ECLs)		(4,791)	(33)		(22)	(4,846)
Amortized cost	<u>\$ 1,488,137</u>	<u>\$ 129,328</u>	<u>\$ 223</u>	<u>\$                                    </u>	<u>\$                                    </u>	<u>\$ 1,617,688</u>
December 31, 2021						
	Not Past Due	1 to 60 Days Past Due	61 to 90 Days Past Due	91 to 180 Days Past Due	Over 180 Days Past Due	Total
Gross carrying amount Loss allowance (Lifetime	\$ 1,838,486	\$ 84,323	\$ 56	\$ 36	\$ -	\$ 1,922,901
ECLs)		(3,009)		(18)		(3,027)
Amortized cost	<u>\$ 1,838,486</u>	<u>\$ 81,314</u>	<u>\$ 56</u>	<u>\$ 18</u>	<u>\$                                    </u>	<u>\$ 1,919,874</u>

The movements of the loss allowance of accounts receivable were as follows:

	2022	2021	
Balance at January 1 Net remeasurement of loss allowance Foreign exchange gains and losses	\$ 3,027 1,477 <u>342</u>	\$ 2,913 198 (84)	
Balance at December 31	<u>\$ 4,846</u>	<u>\$ 3,027</u>	

## **10. INVENTORIES**

	December 31			
	2022	2021		
Finished goods Work in progress Raw materials	\$ 1,680,341 1,216,030 <u>2,214,757</u>	\$ 853,089 1,358,925 572,397		
	<u>\$ 5,111,128</u>	<u>\$ 2,784,411</u>		

The cost of goods sold for the years ended December 31, 2022 and 2021 was \$11,152,146 thousand and \$10,050,220 thousand, respectively. The cost of goods sold included inventory write-downs of \$317,886 thousand and \$102,525 thousand for the years ended December 31, 2022 and 2021, respectively.

### **11. SUBSIDIARIES**

a. Subsidiaries included in the consolidated financial statements:

			Proportion of Decem		
Investor	Investee	Nature of Activities	2022	2021	Remark
Silergy Corp. ("Silergy")	Silergy Technology ("TECH")	Development, design and sales of power management ICs	100.00%	100.00%	1)
	Silergy Semiconductor Technology (Hangzhou) Co., Ltd ("Hangzhou Silergy")	Development, design and sales of electronic components, and related technical services	100.00%	100.00%	2)
	Silergy Semiconductor (Samoa) Limited ("Silergy Samoa")	Holding company	100.00%	100.00%	3)
	Silergy Semiconductor (Hong Kong) Limited ("HK Silergy")	Holding company	100.00%	100.00%	4)
	Silicon Prospect Investment Limited ("Silicon Prospect")	Holding company	100.00%	100.00%	5)
Hangzhou Silergy	Nanjing Silergy Micro Technology Co., Ltd. ("Nanjing Silergy Micro") (originally named Nanjing Silergy Semiconductor Technology Co., Ltd. ("Nanjing Silergy"))	Development, design and sales of electronic components	63.83%	66.67%	6)
	Xian Silergy Semiconductor Technology Co., Ltd. ("Xian Silergy")	Development, design and sales of electronic components	100.00%	100.00%	7)
	Chengdu Silergy Semiconductor Technology Co., Ltd. ("Chengdu Silergy")	Development and design of electronic components	100.00%	100.00%	8)
	Shanghai Silergy Semiconductor Technology Co., Ltd. ("Shanghai Silergy")	Development and design of electronic components	100.00%	100.00%	9)
	Hefei Silergy Semiconductor Technology Co., Ltd. ("Hefei Silergy")	Development, design and sales of electronic components	100.00%	100.00%	10)
	Hangzhou Silergy Test Technology Co., Ltd. ("Hangzhou Silergy")	Testing of electronic components, integrated circuits, semiconductors and electronic products	100.00%	-	11)
				$( \cap$	1

(Continued)

			Proportion of	f Ownership	
			Decem	ber 31	
Investor	Investee	Nature of Activities	2022	2021	Remark
Silergy Samoa	Silergy Technology (Taiwan) Inc. (originally named Integrated Crystal Technology Inc. ("Crystal"))	Development, design and sales of electronic components	100.00%	100.00%	12)
	Silergy Technologies Private Limited	Development, design and sales of electronic components	100.00%	100.00%	13)
	Silergy Korea Limited	Development, design and sales of electronic components	100.00%	100.00%	14)
Hong Kong Silergy	Silergy Semiconductor (Macau) Limited ("Macau Silergy")	Development and design and sales of electronic components	100.00%	-	15)
Nanjing Silergy Micro	Shanghai Silergy Microelectronics Technology Co., Ltd. ("Shanghai Silergy Micro")	Development and design of electronic components	100.00%	100.00%	16)
	Nanjing Silergy Micro (HK) Co., Limited ("Nanjing Silergy (HK)")	Development, design and sales of electronic components	100.00%	100.00%	17)
				(Cone	cluded)

#### Remarks:

- 1) In May 2008, Silergy set up TECH, which mainly develops and designs power management integrated circuits (ICs). As of December 31, 2022, the paid-in capital of TECH was US\$3,122 thousand.
- 2) In May 2008, Silergy set up Hangzhou Silergy, which develops, designs, and sells electronic components (e.g., ICs), integrated circuit, electronic products, communications products and computer software and provides related technical services. As of December 31, 2022, the capital of Hangzhou Silergy was US\$58,520 thousand.
- 3) In December 2012, Silergy set up Silergy Samoa, a holding company. As of December 31, 2022, the capital of Silergy Samoa was US\$24,300 thousand. Silergy Samoa set up a Japan branch in April 2016. As of December 31, 2022, a total capital of US\$4,219 thousand had been injected into the Japan branch.
- 4) In October 2015, Silergy set up HK Silergy, a holding company. Silergy injected capital into HK Silergy at US\$425 thousand in April 2021. As of December 31, 2022, the capital of HK Silergy was US\$11,800 thousand.
- 5) In May 2020, Silergy set up Silicon Prospect, a holding company. Silergy injected capital into Silicon Prospect at US\$8,000 thousand in June 2021. As of December 31, 2022, the capital of Silicon Prospect was US\$13,000 thousand.
- 6) In August 2012, Hangzhou Silergy set up Nanjing Silergy, which mainly develops, designs, and sells electronic components (e.g., ICs), integrated circuit, electronic products, communications products and computer software. In December 2019, due to consideration of the overall operation plan, the Company's board of directors decided to bring in external investors and implemented a capital increase by issuing common shares at a premium in the amount of RMB100,203 thousand, and RMB15,500 thousand of capital increase was fully subscribed by the external investors. After the capital increase, the paid-in capital of Nanjing Silergy was RMB46,500 thousand and Hangzhou Silergy's proportion of ownership decreased from 100% to 66.67%. In April 2020, Nanjing Silergy changed its registration name to Nanjing Silergy Micro Technology Co., Ltd. In October 2022, the Company's board of directors agreed to implement a capital increase by cash premium at the amount of RMB51,000 thousand, and capital increase of RMB2,797 thousand and the capital of Hangzhou Silergy was RMB49,297 thousand. As of December 31, 2022, the uncollected capital increase by cash premium, RMB42,500 thousand, was recorded as other receivables and long-term receivables. Hangzhou Silergy subscribed to a capital of RMB466 thousand at the amount of RMB8,500, and the Company did not subscribe to the capital increase in shares in accordance with the original shareholding ratio. Thus, the shareholding ratio of Hangzhou Silergy decreased from 66.67% to 63.83%.

- 7) In April 2015, Hangzhou Silergy set up Xian Silergy, which develops, designs, and sells electronic components (e.g., ICs), integrated circuit, semiconductors and other electronic products. As of December 31, 2022, the capital of Xian Silergy was RMB91,000 thousand.
- 8) In November 2016, Hangzhou Silergy set up Chengdu Silergy, which develops and designs electronic components (e.g., ICs), integrated circuit, semiconductors and other electronic products. As of December 31, 2022, the capital of Chengdu Silergy was RMB34,000 thousand.
- 9) In December 2019, Hangzhou Silergy set up Shanghai Silergy, which mainly develops and designs electronic components (e.g., ICs), semiconductors and other electronic products. As of December 31, 2022, the capital of Shanghai Silergy was RMB10,000 thousand. On December 22, 2022, the board of directors of the Company agreed to dispose of 51% of the equity for RMB10,000 thousand. After the disposal, Hangzhou Silergy's proportion of ownership decreased from 100% to 49%, and the relevant transactions are still continuing.
- 10) In August 2021, Hangzhou Silergy set up Hefei Silergy, which mainly develops, designs, and sells electronic components (e.g., ICs), semiconductors and other electronic products. In November 2021 and July 2022, Hangzhou Silergy had remitted RMB35,000 thousand and RMB5,000 thousand, respectively. As of December 31, 2022, the capital of Shanghai Silergy was RMB40,000 thousand.
- 11) In December 2022, Hangzhou Silergy set up Hangzhou Silergy Test, which mainly tests electronic components (e.g., ICs), integrated circuit, semiconductors and other electronic products. In December 2022, Hangzhou Silergy had remitted RMB50,000 thousand. As of December 31, 2022, the capital of Chengdu Silergy was RMB50,000 thousand.
- 12) In September 2014, Silergy Samoa acquired a 42.59% equity interest in Crystal, consisting of 7,028 thousand common shares, at \$71,685 thousand. Crystal mainly develops, designs, and sells electronic components. In January 2015, Silergy Samoa bought 9,472 thousand common shares of Crystal at \$99,579 thousand and thus acquired a 100% equity interest in Crystal. Crystal changed its registration name to Silergy Technology (Taiwan) Inc. in March 2017. As of December 31, 2022, Crystal's capital was \$317,000 thousand.
- 13) In May 2016, Silergy Samoa set up Silergy Technologies Private Limited in India, which develops, designs and sells electronic components. As of December 31, 2022, the capital of Silergy Technologies Private Limited was US\$2 thousand.
- 14) In November 2017, Silergy Samoa set up Silergy Korea Limited in Korea, which develops, designs and sells electronic components. As of December 31, 2022, the capital of Silergy Korea Limited was US\$311 thousand.
- 15) In June 2022, Hong Kong Silergy set up Macau Silergy in Macau, which develops, designs and sells electronic components. In July 2022, Hong Kong Silergy had remitted MOP900 thousand.
- 16) In April 2016, Hangzhou Silergy set up Shanghai Pengxi, which develops and designs electronic components (e.g., ICs), integrated circuit, semiconductors and other electronic products. In June 2019, in consideration of the overall operation plan, the Company's board of directors resolved to adjust the organizational structure, by transferring all of its shares owned of Shanghai Pengxi to Nanjing Silergy (In April 2020, Nanjing Silergy changed its registration name to Nanjing Silergy Micro Technology Co., Ltd.). In August 2021, Shanghai Pengxi changed its registration name to Shanghai Silergy Microelectronics Technology Co., Ltd. ("Shanghai Silergy Micro"). As of December 31, 2022, the paid-in capital of Shanghai Silergy Micro was RMB53,000 thousand.

- 17) In December 2019, Nanjing Silergy set up Nanjing Silergy Semiconductor (Hong Kong) Technology Co., Ltd. in Hong Kong, which mainly develops, designs, and sells electronic components (e.g., ICs), semiconductors and other electronic products. In June 2020, Nanjing Silergy Semiconductor (Hong Kong) Technology Co., Ltd. changed its registration name to Nanjing Silergy Micro (HK) Co., Limited ("Nanjing Silergy (HK)"). As of December 31, 2022, Nanjing Silergy Micro has injected capital of US\$5,201 into Nanjing Silergy (HK).
- b. Details of subsidiaries that have material non-controlling interests

	Voting Righ	Proportion of Ownership and Voting Rights Held by Non-controlling Interests		
	Decembe			
Name of Subsidiary	2022	2021		
Nanjing Silergy Micro	36.17%	33.33%		

See Table 6 for information on the places of incorporation and principal places of business.

	· · · ·	Allocated to ling Interests	Accumulated N	Non-controlling
	For the Year Ended		Interests	
	December 31		December 31	
Name of Subsidiary	2022	2021	2022	2021
Nanjing Silergy Micro	<u>\$ 106,181</u>	<u>\$ 63,554</u>	<u>\$ 728,770</u>	<u>\$ 444,578</u>

The summarized financial information below represents amounts before intragroup eliminations.

## Nanjing Silergy Micro and subsidiaries

	December 31		
	2022	2021	
Current assets Non-current assets Current liabilities Non-current liabilities	\$ 1,377,801 1,033,080 (371,029) (24,996)	\$ 1,260,786 460,300 (363,259) (24,092)	
Equity	<u>\$ 2,014,856</u>	<u>\$ 1,333,735</u>	
Equity attributable to: Owners of Nanjing Silergy Micro Non-controlling interests of Nanjing Silergy Micro	\$ 1,286,086 728,770 <u>\$ 2,014,856</u>	\$ 889,157 444,578 <u>\$ 1,333,735</u>	

	For the Year Ended December 31			
	2022	2021		
Revenue Profit/total comprehensive income for the year	<u>\$ 2,867,835</u> <u>\$ 331,083</u>	<u>\$ 2,515,945</u> <u>\$ 190,661</u>		
Profit/total comprehensive income attributable to: Owners of Nanjing Silergy Micro Non-controlling interests of Nanjing Silergy Micro	\$ 224,902 <u>106,181</u>	\$ 127,107 63,554		
	<u>\$ 331,083</u>	<u>\$ 190,661</u>		
Net cash inflow (outflow) from: Operating activities Investing activities Financing activities	\$ 237,534 (415,535) 22,808	\$ 295,582 (68,054) (26,051)		
Net cash (outflow) inflow	<u>\$ (155,193</u> )	<u>\$ 201,477</u>		

## 12. INVESTMENTS ACCOUNTED FOR USING THE EQUITY METHOD

	December 31		
	2022	2021	
Investments in associates			
Material associates Hefei SMAT Technology Co., Ltd. ("SMAT") Winsheng Material Technology Co., Ltd. ("WMT") Associates that are not individually material	\$ 480,877 260,479	\$ 455,379 204,031	
Zhuhai Hengqin Accu-Rate Technology Co., Ltd. ("Accu-Rate") JT Microelectronics (Shenzhen) Co., Ltd. ("JT")	147,756 <u>52,322</u>	150,514 44,805	
	<u>\$ 941,434</u>	<u>\$ 854,729</u>	

#### a. Material associates

1) SMAT

In December 2015, SMAT was set up by Hangzhou Silergy, HK Silergy and unrelated third parties. The Company acquired, through Hangzhou Silergy, a 22.22% equity interest in SMAT using a patent worth RMB100,000 thousand, and, through HK Silergy, a 16.42% equity interest for RMB73,876 thousand. The fair value of the patent was determined by an independent third party. Accordingly, a gain of RMB61,361 thousand resulting from the patent-related transaction with SMAT was recognized only to the extent of the interests in this associate that were not related to the Company. To the extent of the investment related to the Company, Hangzhou Silergy recognized an unrealized gain of RMB38,639 thousand, which would be amortized over the economic life of the patent. As of the end of 2022 and 2021, the total realized gain was \$17,135 thousand and \$16,776 thousand, respectively.

The board of directors of SMAT agreed to increase capital and complete the related procedures by the first half of 2018 and the fourth quarter of 2020. The Company did not subscribe to the capital increase in shares in accordance to the original shareholding ratio. Thus, the shareholding ratio of Hangzhou Silergy and HK Silergy dropped from 22.22% and 16.42% to 20.20% and 14.92%, respectively, in the first capital increase, and then dropped to 19.80% and 14.63% in the second capital increase.

On March 16, 2021, the board of directors of the Company resolved to dispose of 1.29% of the equity of SMAT for RMB6,500 thousand, and the transaction was completed in July 2021. The shareholding ratio of Hangzhou Silergy dropped to 18.51%.

On August 23, 2022, the board of directors of the Company resolved to acquire 5.15% of the equity of SMAT for RMB34,389 thousand in September 2022, and the shareholding ratio of Hangzhou Silergy increased to 23.66%.

2) WMT

In November 2020, Silicon Prospect acquired 2,750,000 ordinary shares of WMT for \$55,000 thousand, and its shareholding percentage was 19.84% after the acquisition. Since Silicon Prospect has a seat on the board of directors of WMT, Silicon Prospect is able to exercise significant influence over WMT. The goodwill amounting to US\$514 thousand generated from the acquisition of WMT is included within the carrying amount of the investment.

On May 12, 2021, the board of directors of the Company subscribed for 8,800,000 shares of WMT through share issuance for cash of \$220,000 thousand, and the subscription was completed in October 2021. After the subscription, the shareholding ratio of Silicon Prospect rose to 46.09%. However, management considers that it only does exercise significant influence over WMT; thus, the Company accounts for WMT as an associate.

The board of directors of Winsheng agreed to increase capital and completed the related procedures by the third quarter of 2022. Silicon Prospect did not subscribe for the capital increase in shares in accordance with its original shareholding ratio. Thus, the shareholding ratio of Silicon Prospect decreased from 46.09% to 45.08%.

3) Wuxin (Shanghai)

On December 22, 2022, the board of directors of the Company had agreed to set up Wuxin (Shanghai) for RMB35,000 of joint venture. After the establishment of the joint venture, the shareholding ratio of joint venture was 35%, and the relevant transactions are still continuing.

The summarized financial information below represents amounts shown in the associates' financial statements prepared in accordance with IFRSs adjusted by the Company for equity accounting purposes.

#### <u>SMAT</u>

	December 31		
	2022	2021	
Current assets	\$ 382,921	\$ 552,482	
Non-current assets	1,613,104	1,695,453	
Current liabilities	(392,283)	(339,761)	
Non-current liabilities	(214,455)	(331,776)	
Equity	<u>\$ 1,389,287</u>	<u>\$ 1,576,398</u> (Continued)	

	December 31		
	2022	2021	
Proportion of the Company's ownership	38.29%	33.14%	
Equity attributable to the Company Unrealized gain on disposal of intangible assets	\$ 531,990 (51,113)	\$ 522,479 (67,100)	
Carrying amount	<u>\$ 480,877</u>	<u>\$ 455,379</u> (Concluded)	
	For the Year End	led December 31	

	For the Year Ended December 51		
	2022	2021	
Operating revenue Net loss for the year	<u>\$_512,347</u> <u>\$_(213,002</u> )	<u>\$ 612,801</u> <u>\$ (38,566</u> )	

## <u>WMT</u>

	December 31		
	2022	2021	
Current assets Non-current assets Current liabilities Non-current liabilities	\$ 360,603 184,916 (12,651) (8,638)	\$ 271,689 158,828 (25,482) (11,895)	
Equity	<u>\$ 524,230</u>	<u>\$ 393,143</u>	
Proportion of the Company's ownership	45.08%	46.09%	
Equity attributable to the Company Goodwill Other intangible assets	\$ 236,339 15,788 8,352	\$ 181,197 14,231 <u>8,603</u>	
Carrying amount	<u>\$ 260,479</u>	<u>\$ 204,031</u>	
	For the Year Ended December 31, 2022	For the Year Ended December 31, 2021	
Operating revenue Net loss for the year	<u>\$ 14,429</u> <u>\$ (85,542</u> )	<u>\$ 8,157</u> <u>\$ (36,820</u> )	

#### b. Associates that are not individually material

1) Accu-Rate

In July 2021, Hangzhou Silergy acquired 26.92% of the equity of Accu-Rate for RMB35,000 thousand. The goodwill generated from the acquisition of Accu-Rate is included within the carrying amount of the investment.

2) JT

In September 2021, Hangzhou Silergy subscribed for 8.33% of the equity of JT for RMB10,000 thousand. Hangzhou Silergy paid RMB6,000 and RMB4,000 in September and December 2021, respectively. Since Hangzhou Silergy is a director of JT, Hangzhou Silergy is able to exercise significant influence over JT. The goodwill generated from the acquisition of JT is included within the carrying amount of the investment.

The board of directors of JT agreed to increase capital and completed the related procedures by the fourth quarter of 2021. Hangzhou Silergy did not subscribe for the capital increase in shares in accordance with its original shareholding ratio. Thus, the shareholding ratio of Hangzhou Silergy decreased from 8.33% to 7.99%.

The board of directors of JT agreed to increase capital and completed the related procedures by the second quarter of 2022. Hangzhou Silergy did not subscribe for the capital increase in shares in accordance with its original shareholding ratio. Thus, the shareholding ratio of Hangzhou Silergy decreased from 7.99% to 7.13%.

The board of directors of JT agreed to increase capital and completed the related procedures by the fourth quarter of 2022. Hangzhou Silergy did not subscribe for the capital increase in shares in accordance with its original shareholding ratio. Thus, the shareholding ratio of Hangzhou Silergy decreased from 7.13% to 6.85%.

	For the Year Ended December 31, 2022	From July 16, 2021 (Acquisition Date) to December 31, 2021
The Company's share of: Loss/total comprehensive loss for the period	<u>\$ (14,522</u> )	<u>\$ (1,776</u> )

Refer to Tables 5 and 6 for the nature of activities, principal places of business and countries of incorporation of the associates.

Investments accounted for using the equity method and the share of profit or loss and other comprehensive income or loss of those investments were calculated based on the associates' audited financial statements for the same period as the Company.

## 13. PROPERTY, PLANT AND EQUIPMENT

	Buildings	Machinery and Equipment	Office Equipment	Leasehold Improvements	Construction in Progress	Total
Cost						
Balance at January 1, 2022 Additions Disposals Reclassification Effect of foreign currency exchange differences	\$ 1,028,060 69,544 - 28,022 15,391	\$ 770,142 504,488 (2,035) 7,920 14,290	\$ 165,677 50,362 (2,647) 1,115 3,449	\$ 29,347 4,839 - 171 752	\$ 2,836 19,162 (2,897) (48)	\$ 1,996,062 648,395 (4,682) 34,331 33,834
Balance at December 31, 2022						
Accumulated depreciation	<u>\$ 1,141,017</u>	<u>\$ 1,294,805</u>	<u>\$ 217,956</u>	<u>\$ 35,109</u>	<u>\$ 19,053</u>	<u>\$ 2,707,940</u>
Balance at January 1, 2022 Depreciation expense Disposals Reclassification Effect of foreign currency exchange differences	\$ 78,978 30,784 - 1,944 1,019	\$ 337,014 235,223 (1,401) - 6,458	\$ 92,067 41,110 (2,525)	\$ 16,716 5,453 - - 584	\$ - - - -	\$ 524,775 312,570 (3,926) 1,944 9,964
Balance at December 31, 2022	\$ 112,725	\$ 577,294	\$ 132,555	\$ 22,753	\$ -	\$ 845,327
Carrying amount at December 31, 2022 Cost	<u>\$ 1,028,292</u>	<u>\$ 717,511</u>	<u>\$ 85,401</u>	<u>\$ 12,356</u>	<u>\$ 19,053</u>	<u>\$ 1,862,613</u>
Balance at January 1, 2021 Additions Disposals Reclassification Effect of foreign currency exchange differences	\$ 966,655 51,612 14,848 (5,055)	\$ 373,411 361,943 (949) 38,790 (3,053)	\$ 140,264 28,207 (1,315) 285 (1,764)	\$ 21,467 8,072 - (192)	\$ 5,893 80,432 (83,458) (31)	\$ 1,507,690 530,266 (2,264) (29,535) (10,095)
Balance at December 31, 2021 <u>Accumulated depreciation</u>	<u>\$ 1,028,060</u>	<u>\$ 770,142</u>	<u>\$ 165,677</u>	<u>\$ 29,347</u>	<u>\$ 2,836</u>	<u>\$ 1,996,062</u>
Balance at January 1, 2021 Depreciation expense Disposals Reclassification Effect of foreign currency exchange differences	\$ 52,493 27,533 (776) (272)	\$ 190,640 148,997 (930) 	\$ 60,047 34,101 (1,105) - (976)	\$ 13,894 3,153 (188) (143)	\$ - - - -	\$ 317,074 213,784 (2,035) (964) (3,084)
Balance at December 31, 2021	<u>\$ 78,978</u>	<u>\$ 337,014</u>	<u>\$ 92,067</u>	<u>\$ 16,716</u>	<u>\$                                    </u>	<u>\$ 524,775</u>
Carrying amount at December 31, 2021	<u>\$ 949,082</u>	<u>\$ 433.128</u>	<u>\$ 73,610</u>	<u>\$ 12,631</u>	<u>\$ 2,836</u>	<u>\$ 1,471,287</u>

As of December 31, 2022, transfer of property rights of the buildings in Chengdu had not been completed due to local laws and regulations. The carrying amount of the buildings is RMB12,476 thousand. However, according to the agreement, relevant property rights of the Company are protected by law.

No impairment assessment was performed for the years ended December 31, 2022 and 2021 as there was no indication of impairment.

The above items of property, plant and equipment are depreciated on a straight-line basis over their estimated useful lives as follows:

Buildings	35-50 years
Machinery and equipment	3-10 years
Office equipment	2-10 years
Leasehold improvements	2-5 years

#### **14. LEASE ARRANGEMENTS**

a. Right-of-use assets

	Decem	ber 31
	2022	2021
Carrying amount		
Land Buildings Machinery and equipment	\$ 520,211 100,775 <u>955</u> <u>\$ 621,941</u>	\$ 23,481 76,906 537 \$ 100,924
	For the Year End 2022	led December 31 2021
Additions to right-of-use assets	<u>\$581,241</u>	<u>\$ 55,977</u>
Depreciation charge for right-of-use assets Land Buildings Machinery and equipment	\$ 1,250 57,455 <u>3,295</u> <u>\$ 62,000</u>	\$ 540 49,602 <u>3,218</u> <u>\$ 53,360</u>

Except for the aforementioned addition and recognized depreciation, the Company did not have significant impairment of right-of-use assets during the 12 months ended December 31, 2022 and 2021.

The Company built their headquarters on leasehold land located in Hangzhou and plans to sublease part of the office space under operating leases. The related land use rights are presented as investment properties as set out in Note 15. The amounts disclosed above related to the right-of-use assets do not include right-of-use assets that meet the definition of investment properties.

#### b. Lease liabilities

	December 31	
	2022	2021
Carrying amount		
Current	<u>\$ 51,376</u>	<u>\$ 46,191</u>
Non-current	<u>\$ 52,484</u>	<u>\$ 33,091</u>

Range of discount rate for lease liabilities was as follows:

	December 31	
	2022	2021
Buildings	1.81%-2.90%	1.88%-2.88%
Machinery and equipment	1.88%	1.88%

c. Material lease activities and terms

The Company also leases machinery and equipment for the use of research and development with lease terms of 1 years. The Company does not have purchase options for lease arrangements at the end of the lease terms.

The Company also leases land and buildings for the plants and offices with lease terms of 1 to 50 years. The Company does not have bargain purchase options to acquire the leasehold land and buildings at the end of the lease terms. In addition, the Company is prohibited from subleasing or transferring all or any portion of the underlying assets without the lessor's consent.

d. Other lease information

For the investment properties leased out under operating leases, refer to Note 15.

	For the Year Ended December 31	
	2022	2021
Expenses relating to short-term leases Total cash outflow for leases	<u>\$ 29,849</u> <u>\$ (91,730</u> )	<u>\$ 13,168</u> <u>\$ (67,071</u> )

The Company's leases of certain land and buildings qualify as low-value asset leases. The Company has elected to apply the recognition exemption and thus, did not recognize right-of-use assets and lease liabilities for these leases.

## **15. INVESTMENT PROPERTIES**

	Right-of-use		
	Buildings	Assets	Total
Cost			
Balance at January 1, 2022	\$ 648,550	\$ 18,467	\$ 667,017
Reclassification to property, plant and equipment	(25,125)	-	(25,125)
Reclassification to right-of-use assets		(1,201)	(1,201)
Effects of foreign currency exchange differences	10,295	297	10,592
Balance at December 31, 2022	<u>\$ 633,720</u>	<u>\$ 17,563</u>	<u>\$ 651,283</u>
			(Continued)

	Buildings	Right-of-use Assets	Total
Accumulated depreciation and impairment			
Balance at January 1, 2022 Depreciation expense Reclassification to property, plant and equipment Reclassification to right-of-use assets Effects of foreign currency exchange differences	\$ 33,387 14,066 (1,944) <u>455</u>	\$ 1,005 395 (76) 13	\$ 34,392 14,461 (1,944) (76) 468
Balance at December 31, 2022	<u>\$ 45,964</u>	<u>\$ 1,337</u>	<u>\$ 47,301</u>
Carrying amount at December 31, 2022	<u>\$ 587,756</u>	<u>\$ 16,226</u>	<u>\$ 603,982</u>
Cost			
Balance at January 1, 2021 Transfers from property, plant and equipment Effects of foreign currency exchange differences	\$ 583,361 68,311 (3,122)	\$ 18,566 	\$ 601,927 68,311 (3,221)
Balance at December 31, 2021	<u>\$ 648,550</u>	<u>\$ 18,467</u>	<u>\$ 667,017</u>
Accumulated depreciation and impairment			
Balance at January 1, 2021 Transfers from property, plant and equipment Depreciation expense Effects of foreign currency exchange differences	\$ 19,137 964 13,389 (103)	\$ 606 402 (3)	\$ 19,743 964 13,791 (106)
Balance at December 31, 2021	<u>\$ 33,387</u>	<u>\$ 1,005</u>	<u>\$ 34,392</u>
Carrying amount at December 31, 2021	<u>\$ 615,163</u>	<u>\$ 17,462</u>	<u>\$ 632,625</u>

Right-of-use assets included in investment properties refer to land located in Hangzhou, which the Company leased to build their headquarters, and planned to sublease part of their office space to others under operating leases.

The maturity analysis of lease payments receivable of investment properties leased under operating leases as of December 31, 2022 and 2021 was as follows:

	December 31	
	2022	2021
Year 1	\$ 66,841	\$ 63,256
Year 2	70,715	77,651
Year 3	52,464	58,123
Year 4	27,737	41,042
Year 5	23,627	22,557
Over year 5	79,448	92,170
	<u>\$ 320,832</u>	<u>\$ 354,799</u>

Management was unable to reliably measure the fair value of investment properties located in Hangzhou and Xi'an, because the market for comparable properties in those areas is inactive and alternative reliable measurements of fair value are not available; therefore, the Company determined that the fair values of the investment properties are not reliably measurable.

Investment properties are depreciated using the straight-line method over their estimated useful lives as follows:

Main buildings	35-46 years
Right-of-use assets	50 years

### 16. GOODWILL

	For the Year Ended December 31	
	2022	2021
Cost		
Balance at January 1 Effect of foreign currency exchange differences	\$ 2,486,515 235,595	\$ 2,549,161 (62,646)
Balance at December 31	<u>\$ 2,722,110</u>	<u>\$ 2,486,515</u>
Accumulated impairment losses		
Balance at January 1 Impairment losses recognized Effect of foreign currency exchange differences	\$ 1,116,255 - 101,414	\$ 724,232 412,103 (20,080)
Balance at December 31	<u>\$ 1,217,669</u>	<u>\$ 1,116,255</u>
Carrying amount at December 31	<u>\$ 1,504,441</u>	<u>\$ 1,370,260</u>

For the year ended December 31, 2021, the Company evaluated the goodwill generated from the acquisition of the power management related businesses and net assets of Maxim Integrated Products, Inc. ("Maxim") and Jieng Tai International Electronic Co. ("Jieng Tai") and recognized impairment losses on goodwill of \$312,040 thousand and \$100,063 thousand for Maxim and Jieng Tai, respectively. The recoverable amount of Maxim and Jieng Tai was US\$61,114 thousand and US\$0 thousand, respectively, which was determined on the basis of the value in use and the discount rate of 13.9% and 14.2%, respectively. The main reason for the impairment loss was the lower than expected profitability of the related products.

## **17. OTHER INTANGIBLE ASSETS**

	Computer Software	Technical Know-how	Customer Relationships	Total
Cost				
Balance at January 1, 2022 Additions Disposals Effect of foreign currency	\$ 196,280 61,627 (816)	\$ 475,197 - -	\$ 1,100,303 - -	\$ 1,771,780 61,627 (816)
exchange differences	21,016	37,980	119,195	178,191
Balance at December 31, 2022	<u>\$ 278,107</u>	<u>\$ 513,177</u>	<u>\$ 1,219,498</u>	<u>\$ 2,010,782</u>
Accumulated amortization				
Balance at January 1, 2022 Amortization expenses Disposals Effect of foreign currency	\$ 131,507 62,277 (816)	\$ 337,681 38,575	\$ 565,237 103,469	\$ 1,034,425 204,321 (816)
exchange differences	15,312	28,348	64,192	107,852
Balance at December 31, 2022	<u>\$ 208,280</u>	<u>\$ 404,604</u>	<u>\$ 732,898</u>	<u>\$ 1,345,782</u>
Carrying amount at December 31, 2022	<u>\$ 69,827</u>	<u>\$ 108,573</u>	<u>\$ 486,600</u>	<u>\$ 665,000</u>
Cost				
Balance at January 1, 2021 Additions Disposals Effect of foreign currency	\$ 123,116 81,281 (4,158)	\$ 457,039 28,221	\$ 1,131,790 - -	\$ 1,711,945 109,502 (4,158)
exchange differences	(3,959)	(10,063)	(31,487)	(45,509)
Balance at December 31, 2021	<u>\$ 196,280</u>	<u>\$ 475,197</u>	<u>\$ 1,100,303</u>	<u>\$ 1,771,780</u>
Accumulated amortization				
Balance at January 1, 2021 Amortization expenses Disposals Effect of foreign currency	\$ 106,090 32,739 (4,158)	\$ 290,915 53,472	\$ 482,310 97,444	\$ 879,315 183,655 (4,158)
exchange differences	(3,164)	(6,706)	(14,517)	(24,387)
Balance at December 31, 2021	<u>\$ 131,507</u>	<u>\$ 337,681</u>	<u>\$ 565,237</u>	<u>\$ 1,034,425</u>
Carrying amount at December 31, 2021	<u>\$ 64,773</u>	<u>\$ 137,516</u>	<u>\$ 535,066</u>	<u>\$ 737,355</u>

The above items of intangible assets are amortized on a straight-line basis over their estimated useful lives as follows:

Computer software	3-10 years
Technical know-how	6-10 years
Customer relationships	5-12 years

### **18. PREPAYMENTS**

	December 31	
	2022	2021
Current		
Prepayments to suppliers Offset against business tax payable Prepaid expenses Other prepayments	\$ 166,244	\$ 328,944 69,496 22,855 <u>24,788</u> <u>\$ 446,083</u>
Non-current		
Prepayments for equipment Prepayments for building	\$ 42,529 5,140	\$ 18,609 
	<u>\$ 47,669</u>	<u>\$ 18,609</u>

## **19. ACCOUNTS PAYABLE**

	Decem	December 31		
	2022 202			
Accounts payable - operating	<u>\$_601,448</u>	<u>\$ 733,715</u>		

The Company has financial risk management policies in place to ensure that all payables are paid within the pre-agreed credit terms.

## 20. OTHER PAYABLES AND LIABILITIES

	December 31			
		2022		2021
Current				
Other payables				
Payables for salaries and bonuses	\$	931,171	\$	793,769
Payables for equipment		163,273		67,368
Payables for contingent consideration		24,329		-
Payables for dividends		14,533		8,311
Payables for remuneration of directors		12,000		11,850
Payables for property tax		7,849		8,620
				(Continued)

	December 31			
	2022	2021		
Payables for mask fees Payables for business tax Others	\$ 2,447 644 	\$ 3,782 1,789 121,699		
	<u>\$ 1,344,035</u>	<u>\$ 1,017,188</u>		
Other liabilities Contract liabilities Others	\$ 18,435 	\$ 33,853 <u>15,446</u>		
	<u>\$ 35,847</u>	<u>\$ 49,299</u> (Concluded)		

### **21. RETIREMENT BENEFIT PLANS**

#### a. Defined contribution plans

Silergy Technology (Taiwan) Inc. (originally named Integrated Crystal Technology Inc.) adopted a pension plan under the Labor Pension Act in Taiwan (LPA), which is a state-managed defined contribution plan. Under the LPA, an entity makes monthly contributions to employees' individual pension accounts at 6% of monthly salaries and wages.

The employees of Silergy's subsidiaries in China are members of retirement benefit plans operated by their respective governments. The subsidiaries are required to contribute a specified percentage of payroll costs to the retirement benefit scheme to fund the benefits. The only obligation of the Company with respect to the retirement benefit plan is to make the specified contributions.

Silergy's subsidiaries, branches and offices in other areas are required to contribute to the retirement benefit plans according to the relevant policies in their respective areas.

#### b. Defined benefit plans

Silergy Technology (Taiwan) Inc. adopted a defined benefit plan under the Labor Standards Act of Taiwan (LSA), under which pension benefits are calculated on the basis of the length of service and average monthly salaries of the six months before retirement. Silergy Technology (Taiwan) Inc. (originally named Integrated Crystal Technology Inc.) contributes amounts equal to 2% of total monthly salaries and wages to a pension fund administered by the pension fund monitoring committee. Pension contributions are deposited in the Bank of Taiwan in the committee's name. Before the end of each year, the Company assesses the balance in the pension fund. If the amount of the balance in the pension fund is inadequate to pay retirement benefits for employees who conform to retirement requirements in the next year, the Company is required to fund the difference in one appropriation that should be made before the end of March of the next year. The pension fund is managed by the Bureau of Labor Funds ("the Bureau") under Taiwan's Ministry of Labor; the Company has no right to influence the Bureau's investment policy and strategy.

The amounts included in the consolidated balance sheets in respect of the Company's defined benefit plans were as follows:

	December 31			
	2022	2021		
Present value of defined benefit obligation Fair value of plan assets	\$ 3,935 (2,572)	\$ 1,415 (2,304)		
Net defined benefit liabilities (assets)	<u>\$ 1,363</u>	<u>\$ (889</u> )		

Movements in net defined benefit liabilities (assets) were as follows:

	Present Value of the Defined Benefit Obligation	Fair Value of the Plan Assets	Net Defined Benefit Liabilities (Assets)
Balance at January 1, 2022 Net interest expense (income) Recognized in profit or loss Remeasurement	<u>\$ 1,415</u> <u>8</u> <u>8</u>		
Return on plan assets (excluding amounts included in net interest) Actuarial loss - experience adjustments Actuarial gain - changes in financial	2,880	(181)	(181) 2,880
assumptions Recognized in other comprehensive income Contributions from the employer	<u>(368)</u> <u>2,512</u>	<u>(181</u> ) (74)	
Balance at December 31, 2022	<u>\$ 3,935</u>	<u>\$ (2,572</u> )	<u>\$ 1,363</u>
Balance at January 1, 2021 Net interest expense (income) Recognized in profit or loss Remeasurement	$ \begin{array}{r}     \underbrace{\$  1,233}{6} \\     \underbrace{6}{6} \end{array} $		
Return on plan assets (excluding amounts included in net interest) Actuarial loss - experience adjustments Actuarial loss - changes in financial	52	(30)	(30) 52
assumptions Recognized in other comprehensive income Contributions from the employer	<u>124</u> <u>176</u>	( <u>30</u> ) ( <u>36</u> )	
Balance at December 31, 2021	<u>\$ 1,415</u>	<u>\$ (2,304</u> )	<u>\$ (889</u> )

Through the defined benefit plans under the Labor Standards Act in Taiwan, the Company is exposed to the following risks:

1) Investment risk: The plan assets are invested in domestic and foreign equity and debt securities, bank deposits, etc. The investment is conducted at the discretion of the Bureau or under the mandated management. However, in accordance with relevant regulations, the return generated by plan assets should not be below the interest rate for a 2-year time deposit with local banks.

- 2) Interest risk: A decrease in the government or corporate bond interest rate will increase the present value of the defined benefit obligation; however, this will be partially offset by an increase in the return on the plan's debt investments.
- 3) Salary risk: The present value of the defined benefit obligation is calculated by reference to the future salaries of plan participants. As such, an increase in the salary of the plan participants will increase the present value of the defined benefit obligation.

The actuarial valuations of the present value of the defined benefit obligation were carried out by qualified actuaries. The significant assumptions used for the purposes of the actuarial valuations were as follows:

	December 31		
	2022	2021	
Discount rate	1.69%	0.57%	
Expected rate of salary increase	3.00%	2.50%	

If possible reasonable change in each of the significant actuarial assumptions will occur and all other assumptions will remain constant, the present value of the defined benefit obligation would decrease/increase as follows:

	December 31			
	2022	2021		
Discount rate				
0.5% increase	<u>\$ (265)</u>	\$ (11 <u>4</u> )		
0.5% decrease	\$ 286	\$ 125		
Expected rate of salary increase				
0.5% increase	<u>\$ 278</u>	<u>\$ 121</u>		
0.5% decrease	<u>\$ (260)</u>	<u>\$ (111</u> )		

The sensitivity analysis presented above may not be representative of the actual change in the present value of the defined benefit obligation as it is unlikely that the change in assumptions would occur in isolation of one another as some of the assumptions may be correlated.

	December 31			
	2022 2			
Expected contributions to the plan for the next year	<u>\$ 77</u>	<u>\$ 37</u>		
Average duration of the defined benefit obligation	14.24 years	17.04 years		

## 22. EQUITY

#### a. Common shares

	Decem	December 31			
	2022	2021			
Number of shares authorized (in thousands) Shares authorized Number of shares issued and fully paid (in thousands) Shares issued	$     \begin{array}{r} 800,000 \\             \underline{\$ 2,000,000} \\             \underline{381,560} \\             \underline{\$ 953,900}         \end{array} $	200,000 \$ 2,000,000 94,357 \$ 943,567			

In May 2022, the shareholders' regular meeting revised the Company's Articles, and the par value per share was changed from \$10 to \$2.5. It has been approved by the administration and the change registration has been completed. The stock exchange has been completed on July 13, 2022.

The changes in the Company's capital stock were due to the employees' exercise of their employee share options and the issuance of restricted shares to employees

b. Capital surplus

	December 31			
		2022		2021
May be used to offset a deficit, distributed as cash dividends, or transferred to share capital (1)				
Issuance of ordinary shares Employee share options Employee restricted shares	\$	6,492,564 568,851 1,292,777	\$	6,136,738 456,652 980,615
May be used to offset a deficit only				
Share of changes in capital surplus of associates Change in percentage of ownership interest in subsidiaries (2)		27,869 44,908		8,742 8,218
May not be used for any purpose				
Employee share options Employee restricted shares		1,743,625 776,306		1,088,649 576,872
	<u>\$</u>	<u>10,946,900</u>	<u>\$</u>	9,256,486

- 1) Such capital surplus may be used to offset a deficit; in addition, when the Company has no deficit, such capital surplus may be distributed as cash dividends or transferred to share capital (limited to a certain percentage of the Company's capital surplus and to once a year).
- 2) Such capital surplus arises from the effects of changes in ownership interests in subsidiaries resulting from equity transactions other than actual disposals or acquisitions or from employee share options of subsidiaries.
- c. Retained earnings and dividend policy

Under the Company's dividend policy in the Articles, where the Company made a profit in a fiscal year, the profit shall be first utilized for paying taxes, offsetting losses of previous years, setting aside as legal reserve 10% of the remaining profit, setting aside or reversing a special reserve in accordance with the laws and regulations, and then any remaining profit together with any undistributed retained earnings shall be used by the Company's board of directors as the basis for proposing a distribution plan, which should be resolved in the shareholders' meeting for the distribution of dividends and bonuses to shareholders. In the case of dividends to be paid in cash, the Company's board of directors shall report such distribution in the next annual shareholders' general meeting, after the Company's board of directors approves the distribution of dividends in cash. For the policies on the distribution of employees' compensation and remuneration of directors and supervisors before and after amendment, refer to Note 24(g) on employee benefits expense.

Appropriation of earnings to the legal reserve shall be made until the legal reserve equals Silergy's paid-in capital. The legal reserve may be used to offset deficit. If Silergy has no deficit and the legal reserve has exceeded 25% of Silergy's paid-in capital, the excess may be transferred to capital or distributed in cash.

The appropriations of earnings for 2021 and 2020 were as follows:

	A	Appropriatio	n of E	arnings	Di	vidends F	Per Share	(NT\$)
	For	For the Year Ended December 31		For the Year Ended December 3			cember 31	
		2021		2020	2	2021	,	2020
Special reserve	\$	332,488	\$	425,963	\$	-	\$	-
Cash dividends		1,698,420		975,465		18		10.5

The above appropriations for cash dividends were resolved by the Company's board of directors on March 10, 2022 and March 16, 2021, respectively, and authorized the chairman to distribute the amount, the Group adjusted distribution ratio with the weighted average number of actual outstanding shares by the base date of cash dividends; the other proposed appropriations were resolved by the shareholders in their meeting on May 27, 2022 and July 8, 2021, respectively.

In 2021, the actual cash dividends per share distributed was adjusted to NT\$17.98027359.

In 2020, the actual cash dividends per share distributed was adjusted to NT\$10.46497049.

The appropriations of earnings for 2022, which were proposed by the Company's board of directors on March 9, 2023, were as follows:

	Appropriation of Earnings	Dividends Per Share (NT\$)	
Reversal of special reserve	\$ (1,248,912)	\$ -	
Cash dividends	1,710,741	4.5	

The above appropriation for cash dividends was resolved by the Company's board of directors; the other proposed appropriation was resolved by the shareholders in their meeting on May 26, 2023.

#### d. Other equity items

1) Exchange differences on translating the financial statements of foreign operations

	2022	2021
Balance at January 1 Recognized for the year	\$ (1,461,963)	\$ (1,129,475)
Exchange differences arising on translation to the presentation currency	2,677,216	(583,325)
Exchange differences on translating the financial statements of foreign operations	(1,351,533)	255,722
Share of other comprehensive income of associates accounted for using the equity method	(76,771)	(4,885)
Balance at December 31	<u>\$ (213,051</u> )	<u>\$ (1,461,963</u> )

2) Unearned employee benefits

In the meetings of the shareholders, the shareholders approved a restricted share plan for employees (see Note 27 for the details).

	2022	2021
Balance at January 1	\$ (315,207)	\$ (180,211)
Shares granted	(518,125)	(497,693)
Share-based payment expenses recognized	345,988	362,697
Share-based payment expenses reversed	(2,845)	-
Cancellation of restricted shares for employees	4,116	
Balance at December 31	<u>\$ (486,073</u> )	<u>\$ (315,207</u> )
e. Non-controlling interests		
	2022	2021
Balance at January 1	\$ 444,578	\$ 319,619
Net income	106,181	63,554
Exchange differences arising on translation to the presentation	1	
currency	4,552	(534)
Exchange differences on translating the financial statements o	of	
foreign operations	2,836	(5,309)
Change in percentage of ownership interest in subsidiaries	170,623	67,248
Balance at December 31	<u>\$ 728,770</u>	<u>\$ 444,578</u>

### 23. REVENUE

	For the Year Ended December 31	
	2022	2021
Revenue from contracts with customers Revenue from the sale of goods Revenue from the rendering of services	\$ 23,510,417 669	\$ 21,488,658 <u>17,408</u>
	<u>\$ 23,511,086</u>	<u>\$ 21,506,066</u>

## a. Contract information

1) Revenue from the sale of goods

Revenue from the sale of goods comes from sales of integrated circuit products. Sales of integrated circuit products are recognized as the goods are shipped because it is the time when the customer has full discretion over the manner of distribution and price to sell the goods, has the primary responsibility for sales to future customers and bears the risks of obsolescence. Trade receivables are recognized concurrently.

2) Revenue from the rendering of services

Revenue from the rendering of services comes from the provision of services based on contracts. The Company recognizes revenue on the basis of percentage of completion for its contracts.

#### b. Contract balances

	December 31, 2022	December 31, 2021	January 1, 2021
Trade receivables (Note 9)	<u>\$ 1,617,688</u>	<u>\$ 1,919,874</u>	<u>\$ 1,016,757</u>
Contract liabilities Sale of goods Operating leases	\$     1,109 	\$ 8,175 	\$ 27,164 <u>12,177</u>
	<u>\$ 18,435</u>	<u>\$ 33,853</u>	<u>\$ 39,341</u>

The changes in the balance of contract assets and contract liabilities primarily result from the timing difference between the Company's satisfaction of performance obligations and the respective customer's payment.

Revenue in the current year that was recognized from the contract liability balance at the beginning of the year and from the performance obligations satisfied in the previous periods was summarized as follows:

	For the Year Ended December 31	
	2022	2021
From contract liabilities at the beginning of the year Sale of goods Operating leases	\$ 8,175 	\$ 27,164 <u>12,177</u>
	<u>\$ 33,853</u>	<u>\$ 39,341</u>

For information regarding revenue details, refer to Note 34.

### 24. NET PROFIT

a. Other operating income and expenses

	For the Year Ended December 31	
	2022	2021
Gain on disposal of intangible assets Net loss on disposal of property, plant and equipment	\$ 17,135 (419)	\$ 16,776 (60)
	<u>\$ 16,716</u>	<u>\$ 16,716</u>

b. Other income

	For the Year Ended December 31	
	2022	2021
Government grants Dividend income Rental income Others	\$ 156,879 111,141 110,043 	\$ 50,063 66,127 76,071 21,095
	<u>\$ 402,540</u>	<u>\$ 213,356</u>

c. Interest expense

		For the Year End	led December 31
		2022	2021
	Interest on lease liabilities	\$ 1,319	\$ 1,096
d.	Depreciation and amortization		
		For the Year End	led December 31
		2022	2021
	Other intangible assets Property, plant and equipment Right-of-use assets Investment properties	\$ 204,321 312,570 62,000 14,461	\$ 183,655 213,784 53,360 13,791
		<u>\$ 593,352</u>	<u>\$ 464,590</u>
	An analysis of depreciation by function Operating cost Operating expenses Non-operating income and expenses	\$ 172,996 201,574 <u>14,461</u> <u>\$ 389,031</u>	\$ 95,038 172,106 <u>13,791</u> <u>\$ 280,935</u>
	An analysis of amortization by function Operating expenses	<u>\$ 204,321</u>	<u>\$ 183,655</u>
e.	Operating expenses directly related to investment properties		
		For the Year End	led December 31
		2022	2021
	Direct operating expenses from investment properties generating rental income Direct operating expenses from investment properties not	\$ 32,181	\$ 19,853
	generating rental income	2,731	12,481
		<u>\$ 34,912</u>	<u>\$ 32,334</u>

#### f. Employee benefits expense

	For the Year Ended December 31	
	2022	2021
Post-employment benefits (Note 21)		
Defined contribution plan	\$ 173,847	\$ 126,666
Defined benefit plans	(5)	(4)
*	173,842	126,662
Share-based payments		
Equity-settled	1,110,318	884,958
Short-term employee benefits		
Salary	2,713,944	2,195,823
Labor and health insurance	148,027	116,511
Others	205,286	166,559
	3,067,257	2,478,893
Total employee benefits expense	<u>\$ 4,351,417</u>	<u>\$ 3,490,513</u>
An analysis of employee benefits expense by function Operating expenses	<u>\$ 4,351,417</u>	<u>\$ 3,490,513</u>

#### g. Employees' compensation and remuneration of directors

The Company accrued employees' compensation and remuneration of directors at rates of 8% to 20% and no higher than 2%, respectively, of net profit before income tax, employees' compensation, and remuneration of directors. The employees' compensation and remuneration of directors for the years ended December 31, 2022 and 2021 which have been approved by the Company's board of directors on March 9, 2023 and March 10, 2022, respectively, were as follows:

Accrual rate

	For the Year Ended December 31	
	2022	2021
Employees' compensation	8.06%	8.76%
Remuneration of directors	0.18%	0.19%

#### Amount

	For the Year Ended December 31	
	2022	2021
Employees' compensation Remuneration of directors	\$ 552,618 12,000	\$ 560,180 11,850

If there is a change in the amounts after the annual consolidated financial statements are authorized for issue, the differences are recorded as a change in the accounting estimate.

There was no difference between the actual amounts of employees' compensation and remuneration of directors paid and the amounts recognized in the consolidated financial statements for the year ended December 31, 2020. Furthermore, there was no difference between the remuneration of directors paid and the amounts recognized in the consolidated financial statements for the year ended December 31, 2021. Part of the employees' compensation for the year ended December 31, 2021 has yet to be distributed.

Information on the employees' compensation and remuneration of directors resolved by Silergy's board of directors is available at the Market Observation Post System website of the Taiwan Stock Exchange.

### **25. INCOME TAX**

a. Major components of tax expense recognized in profit or loss

	For the Year Ended December 31	
	2022	2021
Current tax		
In respect of the current year	\$ 631,940	\$ 624,695
In respect of prior years	3,777	(1,636)
Deferred tax		
In respect of the current year	(100,539)	(7,629)
In respect of prior years	(6,061)	
Income tax expense recognized in profit or loss	<u>\$ 529,117</u>	<u>\$ 615,430</u>

A reconciliation of accounting profit and income tax expense was as follows:

	For the Year Ended December 31		
	2022	2021	
Profit before tax	<u>\$ 6,674,029</u>	<u>\$ 6,412,760</u>	
Income tax expense calculated at the statutory rate	\$ 1,850,376	\$ 1,727,793	
Nondeductible expenses in determining taxable income	136,395	139,251	
Tax-exempt income	(1,029,850)	(1,043,779)	
Tax credit of research and development	(256,563)	(142,953)	
Unrecognized (used) loss carryforwards	17,340	(62,025)	
Adjustments for prior year's current tax expense	3,777	(1,636)	
Adjustments for prior year's deferred tax expense	(6,061)	-	
Others	(186,297)	(1,221)	
Income tax expense recognized in profit or loss	<u>\$ 529,117</u>	<u>\$ 615,430</u>	

Silergy and Silergy Samoa are exempt from business income tax in accordance with local laws and regulations.

The applicable corporate tax rate for Silergy Technology (Taiwan) Inc. (originally named Integrated Crystal Technology Inc.) in the ROC was 20%.

The applicable tax rate used by Hangzhou Silergy, Nanjing Silergy Micro (originally named Nanjing Silergy), Xian Silergy, Shanghai Silergy Micro (originally named Shanghai Pengxi), Chengdu Silergy, Shanghai Silergy, Hefei Silergy and Hangzhou Silergy Test in China is 25%. The applicable tax rate used by branch of Silergy in Hong Kong and Nanjing Silergy (HK) in Hong Kong is 16.5%. The tax rate applicable to Nanjing Silergy Micro decreased to 15% after approval was obtained from the local tax authorities, as tax credits are given to high-tech enterprises. Hangzhou Silergy obtained approval from the local tax authorities to have an additional tax-deduction; the applicable tax rate decreased to 10%. Tax rates used by other entities operating in other jurisdictions are based on the tax laws in those jurisdictions.

b. Income tax recognized in other comprehensive income

	For the Year Ended December 31		
	2022	2021	
Deferred tax			
In respect of the current year Remeasurement of defined benefit plan	<u>\$ 466</u>	<u>\$ 29</u>	
. Deferred tax assets and liabilities			

The movements of deferred tax assets and deferred tax liabilities were as follows:

# For the year ended December 31, 2022

c.

	Opening Balance	Recognized in Profit or Loss	Recognized in Other Comprehen- sive Income	Exchange Difference	Closing Balance
Deferred tax assets					
Temporary differences Write-downs of inventory Property, plant and equipment Allowance for uncollectible amounts Unrealized gain on disposal of intangible assets Defined benefit retirement plans Research and development expenses Others	\$ 35,748 6,427 231 6,710 - -	\$ 27,246 (4,757) 37 (1,714) - 78,255 7,546	\$ - - 438 -	\$ 423 559 6 115 - 2,376 203	\$ 63,417 2,229 274 5,111 438 80,631 12,783
	<u>\$ 54,150</u>	<u>\$106,613</u>	<u>\$ 438</u>	<u>\$ 3,682</u>	<u>\$164,883</u>
Deferred tax liabilities					
Temporary differences Financial assets at FVTPL Defined benefit retirement plans Others	\$ 19,392 28 <u></u>	\$ (2,711) <u>2,724</u> <u>\$ 13</u>	\$ (28)  <u>\$ (28)</u>	\$ 319 (15) <u>\$ 304</u>	\$ 17,000 <u>2,709</u> <u>\$ 19,709</u>

# For the year ended December 31, 2021

	Opening Balance	Recognized in Profit or Loss	Recognized in Other Comprehen- sive Income	Exchange Difference	Closing Balance
Deferred tax assets					
Temporary differences Write-downs of inventory Property, plant and equipment Allowance for uncollectible amounts Unrealized gain on disposal of intangible assets Others	\$ 24,238 5,269 11 8,433 <u>301</u> \$ 38,252	11,639 1,322 219 (1,678) 4,749 16,251	\$ - - - - - - - - - - - - - - - 	(129) (164) 1 (45) (16) (16) (353)	35,748 6,427 231 6,710 5,034 54,150
Deferred tax liabilities					
Temporary differences Financial assets at FVTPL Defined benefit retirement plans	\$ 10,828 58 <u>\$ 10,886</u>	\$ 8,622 <u></u> <u>\$ 8,622</u>	\$(29) <u>\$(29)</u>	\$ (58) (1) <u>\$ (59</u> )	\$ 19,392 <u>28</u> <u>\$ 19,420</u>

d. Unused loss carryforwards for which no deferred tax assets have been recognized in the consolidated balance sheets

	For the Year End	For the Year Ended December 31		
	2022	2021		
Loss carryforwards Expiry in 2025 Expiry in 2026	\$ 77,937	\$ 174,196 22,989		
	<u>\$ 77,937</u>	<u>\$ 197,185</u>		

#### e. Income tax assessments

The tax returns of Silergy Technology (Taiwan) Inc. through 2020 have been assessed by the tax authorities.

### **26. EARNINGS PER SHARE**

#### **Unit: Dollars Per Share**

	For the Year Ended December 31		
	2022	2021	
Basic earnings per share Diluted earnings per share	<u>\$ 15.95</u> <u>\$ 15.21</u>	<u>\$ 15.38</u> <u>\$ 14.43</u>	

The effect of changing the par value of shares has been adjusted retrospectively in the calculation of earnings per share. The stock exchange base date was set on July 12, 2022. Due to the retrospective adjustments, the basic and diluted earnings per share of 2021 are as follows:

#### **Unit: Dollars Per Share**

	Before Retrospective Adjustment	After Retrospective Adjustment
Basic earnings per share	<u>\$ 61.51</u>	<u>\$ 15.38</u>
Diluted earnings per share	<u>\$ 57.72</u>	<u>\$ 14.43</u>

The earnings and weighted average number of common shares outstanding used in the computation of earnings per share were as follows:

#### Net Profit for the Year

	For the Year Ended December 31		
	2022	2021	
Earnings used in the computation of basic and diluted earnings per share	<u>\$ 6,038,731</u>	<u>\$ 5,733,776</u>	

#### **Common Shares Outstanding**

#### (In Thousands of Shares)

	For the Year Ended December 3		
	2022	2021	
Weighted average number of common shares used in the			
computation of basic earnings per share	378,547	372,868	
Effect of potentially dilutive common shares:			
Employee share options	16,199	22,792	
Restricted shares for employees	873	1,140	
Employees' compensation	1,396	544	
Weighted average number of common shares used in the			
computation of diluted earnings per share	397,015	397,344	

The Company offered to settle compensation paid to employees in cash or shares, therefore, the Company assumed the entire amount of the compensation will be settled in shares and the resulting potential shares were included in the weighted average number of shares outstanding used in the computation of diluted earnings per share, as the effect is dilutive. Such dilutive effect of the potential shares is included in the computation of diluted earnings per share until the number of shares to be distributed to employees is resolved in shareholders' meeting in the following year.

### 27. SHARE-BASED PAYMENT ARRANGEMENTS

a. Employee share option plan of the Company

The outstanding options granted are valid for 10 years and exercisable at certain percentages after a certain period from the grant date. Except for options currently outstanding but granted before the IPO whose exercise price needs to be separately agreed on, other options were granted at an exercise price equal to the closing price of the Company's common shares listed on the Taiwan Stock Exchange on the grant dates.

The board of directors of Silergy agreed to issue 2,000,000 options on March 18, 2020. Upon completion of registration with the FSC, Silergy issued 227,500 options, 64,500 options, 41,600 options, 1,167,100 options, 17,500 options and 21,500 options in August 2020, November 2020, December 2020, March 2021, May 2021 and June 2021, respectively. Each option entitles the holder to subscribe for one common share of Silergy.

The board of directors of Silergy agreed to issue 1,350,000 options on March 16, 2021. Upon completion of registration with the FSC, Silergy issued 28,300 options, 34,700 options and 1,287,000 options in August 2021, December 2021 and May 2022, respectively. Each option entitles the holder to subscribe for one common share of Silergy.

For any subsequent changes in Silergy's capital surplus, the exercise price or the number of shares corresponding to each option unit is adjusted in accordance with the rules for each plan. The exercise price is adjusted accordingly based on the agreed formula. If the exercise price after the adjustment is higher than before the adjustment, then it will not be adjusted. The Company passed the revision of its articles of incorporation regarding par value per share through its shareholders' meeting on May 27, 2022. According to the amendment, the par value per share changed from NT\$10 to NT\$2.5. The Company had completed the registration formalities and the reissuance of shares in July 2022. Consequently, the exercise price per share of outstanding employee share options has been adjusted to 25% of its original exercise price; and the number of each exercisable shares has been adjusted from 1 share to 4 shares.

The board of directors of Silergy agreed to issue 5,400,000 options on June 21, 2022. Each option entitles the holder to subscribe for one common share of Silergy. Upon completion of registration with the FSC, Silergy issued 178,800 options, 110,000 options and 2,597,018 options in September 2022, November 2022 and December 2022, respectively.

The board of directors of Silergy agreed to issue 3,000,000 options on November 10, 2022. Each option entitles the holder to subscribe for one common share of Silergy. Upon completion of registration with the FSC, Silergy issued 1,745,341 options in December 2022.

Information about employee share options was as follows:

2022		2021		
Employee Share Options	Units of Options	Weighted- average Exercise Price	Units of Options	Weighted- average Exercise Price
Balance at January 1 Options granted Options exercised	7,271,834 5,918,159 <u>(791,939</u> )	\$ 938 881 457	7,265,037 1,269,100 _(1,262,303)	\$ 603 2,331 410
Balance at December 31	12,398,054	942		938
Options exercisable, at December 31	2,800,795	523	2,233,226	445
Weighted-average fair value of options granted (\$)	<u>\$ 322</u>		<u>\$ 718</u>	

For the years ended December 31, 2022 and 2021, the weighted-average share prices at the date of exercise were NT\$2,547 and NT\$3,783, respectively.

Information about outstanding options as of December 31, 2022 and 2021 was as follows:

	December 31		
	2022	2021	
Range of exercise price Weighted-average remaining contractual life (years)	\$262-\$4,265 2.64-9.98	\$47-\$4,265 0.99-9.95	

Options granted from 2021 to 2022 were priced using the binomial option pricing model and the inputs to the model were as follows:

Issue Date	Fair Value Per Option - Grant Date	Exercise Price	Expected Volatility	Expected Life	Expected Dividend Yield	Risk-free Interest
March 23, 2021	639-785	2,210	47.03%-	6.5 years-	-	0.353%-
			47.26%	7.5 years		0.375%
May 12, 2021	975	2,655	47.37%-	6.5 years-	-	0.315%-
			47.51%	7.5 years		0.345%
June 17, 2021	1,245	3,370	47.58%-	6.5 years-	-	0.345%-
			47.89%	7.5 years		0.375%
August 31, 2021	1,472	3,980	47.50%-	6.5 years-	-	0.360%-
-			48.09%	7.5 years		0.383%
December 14, 2021	1,590	4,265	47.61%-	6.5 years-	-	0.506%-
			48.20%	7.5 years		0.530%
May 13, 2022	850-967	2,475	48.79%-	6.5 years-	-	1.241%-
-			49.33%	7.5 years		1.289%
September 29, 2022	170	414	50.20%-	6.5 years-	-	1.596%-
-			50.64%	7.5 years		1.620%
November 10, 2022	178	432	50.23%-	6.5 years-	-	1.632%-
			50.94%	7.5 years		1.680%
December 12, 2022	161-184	439	51.15%-	6 years-	-	1.159%-
			52.97%	7.5 years		1.203%

Compensation cost recognized was \$767,175 thousand and \$522,261 thousand for the years ended December 31, 2022 and 2021, respectively.

### b. Restricted shares for employees

The restrictions on the rights of the outstanding restricted shares in 2022 and 2021 that have not met the vesting conditions are as follows:

- 1) The employees should not sell, pledge, transfer, donate or in any other way dispose of these shares.
- 2) The employees holding these shares are entitled for receive stock dividends but not cash dividends, but are not entitled to subscribe for new common shares issued for cash.
- 3) The employees holding these shares have no voting rights.

In the shareholders' meeting on June 11, 2020, the shareholders approved the issuance of 300,000 shares under a restricted share plan. Upon the completion of the registration of this issuance with the FSC, Silergy issued to employees 69,200 shares, 3,200 shares, 4,600 shares, 121,590 shares, 32,700 shares and 20,200 shares in August 2020, November 2020, December 2020, March 2021, May 2021 and June 2021, respectively.

In the shareholders' meeting on July 8, 2021, the shareholders approved the issuance of 150,000 shares under a restricted share plan. Upon the completion of the registration of this issuance with the FSC, Silergy issued to employees 16,150 shares, 2,300 shares and 131,550 shares in August 2021, December 2021 and May 2022, respectively.

In the shareholders' meeting on May 27, 2022, the shareholders approved the issuance of 150,000 shares under a restricted share plan. Due to the fact that the par value of shares has been changed from NT\$10 to NT\$2.5, the issued shares was adjusted to 600,000 shares. Upon the completion of the registration of this issuance with the FSC, Silergy issued to employees 86,553 shares, 55,132 shares and 302,710 shares in September 2022, November 2022 and December 2022, respectively.

If an employee fails to meet the vesting conditions, Silergy will recall and cancel the restricted shares without any reimbursement. On December 22, 2022, the board of directors of the Company resolved to recall and cancel 5,200 shares under a restricted share plan without any reimbursement.

Information on the restricted shares for employees is as follows:

<b>Restricted Shares for Employees</b>	2022	2021
Balance at January 1 Shares issued Shares cancelled Shares vested Adjustment of par value	312,940 575,945 (5,200) (380,524) <u>964,470</u>	342,850 192,940 (222,850)
Balance at December 31	<u>1,467,631</u>	312,940

As of December 31, 2022 and 2021, information on the outstanding restricted employee shares is as follows:

Grant Date	Fair Value Per Share - Grant Date	Shares Granted (In Thousands of Shares)	Vesting Period
March 23, 2021	2,210	122	1 year-3 years
May 12, 2021	2,655	33	1 year
June 17, 2021	3,370	20	3 years
August 31, 2021	3,980	16	1 year
December 14, 2021	4,265	2	1 year
May 13, 2022	2,475	132	1 year-3 years
September 29, 2022	414	87	1 year
November 10, 2022	432	55	1 year
December 12, 2022	439	303	1 year-3 years

Compensation cost recognized was \$343,143 thousand and \$362,697 thousand for the years ended December 31, 2022 and 2021, respectively.

### **28. CAPITAL MANAGEMENT**

The Company manages its capital to ensure that it will be able to continue as a going concern while maximizing the return to stakeholders through the optimization of the debt and equity balance.

The Company's capital structure management strategy is based on (a) its scale of operations and expected growth and product development - an appropriate market share target is determined, and the capital expenditures required to meet this target are estimated; (b) industry developments - the Company calculates the required working capital under an overall plan for long-term asset development; and (c) the Company's competitiveness - estimates are made of marginal contribution, operating profit rate and cash flows of possible products, taking into consideration the risk factors of industrial cyclical fluctuations and product life cycles to determine the Company's appropriate capital structure.

Management regularly reviews the Company's capital structure and considers the costs and risks of different capital structures. In general, the Company has a prudent risk management strategy.

### **29. FINANCIAL INSTRUMENTS**

a. Fair value of financial instruments that are not measured at fair value

Management believed the carrying amounts of financial assets and financial liabilities recognized in the consolidated financial statements approximate their fair values.

- b. Fair value of financial instruments that are measured at fair value on a recurring basis
  - 1) Fair value hierarchy

December 31, 2022

	Level 1	Level 2	Level 3	Total
Financial assets at FVTPL Equity instruments	<u>\$                                    </u>	<u>\$</u>	<u>\$ 3,729,859</u>	<u>\$ 3,729,859</u>
Financial liabilities at FVTPL Contingent consideration	<u>\$</u>	<u>\$</u>	<u>\$ 16,858</u>	<u>\$ 16,858</u>
December 31, 2021				
	Level 1	Level 2	Level 3	Total
Financial assets at FVTPL Equity instruments	<u>\$                                    </u>	<u>\$                                    </u>	<u>\$ 3,004,196</u>	<u>\$ 3,004,196</u>
Financial liabilities at FVTPL Contingent consideration	<u>\$                                    </u>	<u>\$                                    </u>	<u>\$ 38,528</u>	<u>\$ 38,528</u>

2) Reconciliation of Level 3 fair value measurements of financial instruments

For the year ended December 31, 2022

	Financial Assets at FVTPL	Financial Liabilities at FVTPL	
Financial Assets (Liabilities)	Equity Instruments	Contingent Consideration	Total
Balance at January 1, 2022 Recognized in profit or loss Reclassification Current year additions Translation adjustments	\$ 3,004,196 (32,485) 	\$ (38,528) 21,929 (259)	\$ 2,965,668 (32,485) 21,929 692,775 <u>65,114</u>
Balance at December 31, 2022	<u>\$ 3,729,859</u>	<u>\$ (16,858</u> )	<u>\$ 3,713,001</u>

For the year ended December 31, 2021

Financial Assets (Liabilities)	Financial Assets <u>at FVTPL</u> Equity Instruments	Financial Liabilities at FVTPL Contingent Consideration	Total
Balance at January 1, 2021 Recognized in profit or loss Current year additions Translation adjustments	\$ 1,638,644 71,553 1,309,306 (15,307)	\$ (33,376) (5,330) 	\$ 1,605,268 66,223 1,309,306 (15,129)
Balance at December 31, 2021	<u>\$ 3,004,196</u>	<u>\$ (38,528</u> )	<u>\$ 2,965,668</u>

- 3) Valuation techniques and inputs applied for Level 3 fair value measurement
  - a) Equity instrument investments

Equity instrument investments are unlisted company stock with no active market. Fair values are estimated mainly using the market approach, which is estimated with reference to the Company's recent financing activities, valuation of similar companies, market conditions and other economic indicators, etc.

b) Contingent consideration

Contingent consideration is calculated based on the expected revenue of NewEdge, using the formula on arrangement.

c. Categories of financial instruments

	December 31	
	2022	2021
Financial assets		
Financial assets at FVTPL Equity instruments Assets measured at amortized cost (1)	\$ 3,729,859 19,496,815	\$ 3,004,196 15,165,245
Financial liabilities		
Financial liabilities at FVTPL Contingent consideration Measured at amortized cost (2)	16,858 3,243,646	38,528 1,811,982

- 1) The balances included financial assets measured at amortized cost, which comprise cash and cash equivalents, financial assets measured at amortized cost, accounts receivable, other receivables (excluding tax receivable), and refundable deposits.
- 2) The balances included financial liabilities measured at amortized cost, which comprise accounts payable, accounts payable related parties, other payables and guarantee deposits.
- d. Financial risk management objectives and policies

The Company's major financial instruments included equity and debt investments, accounts receivable, other receivables, refundable deposits, accounts payable, other payables, lease liabilities and guarantee deposits. The Company's corporate treasury function provides services to the business departments, coordinates access to domestic and international financial markets, monitors and manages the financial risks relating to the operations of the Company through internal risk reports. These risks include market risk (including currency risk and interest rate risk), credit risk and liquidity risk.

### 1) Market risk

The Company's activities exposed it primarily to the financial risks of changes in foreign currency exchange rates (see (a) below), interest rates (see (b) below) and other prices (see (c) below).

a) Foreign currency risk

The Company had foreign currency-denominated sales and purchases, which exposed the Company to foreign currency risk. The carrying amounts of the Company's foreign currency-denominated monetary assets and monetary liabilities at the end of the reporting period are set out in Note 32.

### Sensitivity analysis

The Company was mainly exposed to the U.S. dollar.

The following table details the Company's sensitivity to a 5% increase and decrease in the functional currency against the relevant foreign currencies. The sensitivity analysis included only outstanding foreign currency-denominated monetary items and adjusts their translation at the end of the reporting period for a 5% change in foreign currency rates. A positive number below indicates an increase in pre-tax profit associated with the U.S. dollar strengthening 5% against the relevant currency. For a 5% weakening of the U.S. dollar against the relevant currency, there would be an equal and opposite impact on pre-tax profit and the balances below would be negative.

	U.S. Dolla	<b>U.S. Dollar Impact</b>		
	For the Year End	For the Year Ended December 31		
	2022	2021		
Profit or loss and equity*	\$ 62,619	\$158,153		

- \* This was mainly attributable to the exposure on outstanding U.S. dollar-denominated deposits, receivables and payables, which were not hedged at the end of the reporting period.
- b) Interest rate risk

The carrying amounts of the Company's financial assets and financial liabilities with exposure to interest rates at the end of the reporting period were as follows:

	December 31	
	2022	2021
Fair value interest rate risk		
Financial assets	\$ 9,459,595	\$ 4,014,936
Financial liabilities	103,860	79,282
Cash flow interest rate risk		
Financial assets	7,730,442	8,741,922

### Sensitivity analysis

The sensitivity analysis below was determined based on the Company's floating-rate financial assets and financial liabilities at the end of the reporting period.

Had interest rates been 50 basis points higher and all other variables held constant, the Company's pretax profit for the years ended December 31, 2022 and 2021 would have increased by \$38,652 thousand and \$43,710 thousand, respectively, which was mainly attributable to the Company's exposure to interest rate changes on its variable-rate bank deposits.

c) Other price risk

The Company's price risk of equity instrument investments in 2022 and 2021 are primarily from the investments of financial assets at FVTPL.

If the price of the equity instrument increased (decreased) by 5% at the end of the reporting period, the Company's profit before tax will increase (decrease) by \$186,493 thousand and \$150,210 thousand in 2022 and 2021, respectively.

2) Credit risk

Credit risk refers to the risk that a counterparty will default on its contractual obligations resulting in a financial loss to the Company. As at the end of the reporting period, the Company's maximum exposure to credit risk which will cause a financial loss to the Company due to failure of counterparties to discharge an obligation approximates the carrying amount of the respective recognized financial assets as stated in the consolidated balance sheets.

The Company adopted a policy of only dealing with creditworthy counterparties and obtaining sufficient collateral, where appropriate, as a means of mitigating the risk of financial loss from defaults. The Company uses publicly or non-publicly available financial information and its own trading records to rate its major customers. The Company's exposure and the credit ratings of its counterparties are continuously monitored and the aggregate value of transactions concluded is spread amongst approved counterparties.

The accounts receivable balances of individual customers that each accounted for more than 10% of the total balance as of December 31, 2022 and 2021, were as follows:

	December 31, 2022
Customer A Customer G Customer F	\$ 378,589 332,507 <u>217,683</u>
	<u>\$ 928,779</u>
	December 31, 2021
Customer A Customer G Customer F	\$ 501,108 336,692 229,055

3) Liquidity risk

The Company manages liquidity risk by monitoring and maintaining a level of cash and cash equivalents deemed adequate to finance the Company's operations and mitigate the effects of fluctuations in cash flows.

The Company's working capital was sufficient and there was no liquidity risk due to lack of funds needed to meet contractual obligations.

	December 31, 2022
Lines of credit (as of December 31, 2021: None) Secured bank loans	
Unused amount	<u>\$ 2,645,665</u>

### **30. TRANSACTIONS WITH RELATED PARTIES**

Balances and transactions between Silergy and its subsidiaries, which are related parties of Silergy, had been eliminated on consolidation and are not disclosed in this note. Details of transactions between the Company and its related parties are disclosed below:

a. Related party name and category

<b>Related Party Name</b>	Related Party Category
SMAT WMT	Associate

b. Purchases of goods

	For the Year Ended December 31	
Related Party Category/Name	2022	2021
Associates	<u>\$ 53,191</u>	<u>\$ 49,389</u>

Terms and conditions for purchases of goods from related parties are the same as that of general transactions.

c. Payables to related parties

		Decem	ber 31
Line Item	Related Party Category/Name	2022	2021
Accounts payable - related parties	Associates	<u>\$ 4,694</u>	<u>\$ 7,784</u>
Other payables	Associates	<u>\$ 387</u>	<u>\$                                    </u>

d. Others

		For the Year End	ed December 31
Line Item	<b>Related Party Category/Name</b>	2022	2021
Research and development expense	Associates	<u>\$ 2,678</u>	<u>\$ 3,458</u>
Other income	Associates	<u>\$ 333</u>	<u>\$</u>

e. Remuneration of key management personnel

	For the Year En	ded December 31
	2022	2021
Salaries Share-based payments	\$ 57,213 <u>4,746</u>	\$ 57,571 <u>30,221</u>
	<u>\$ 61,959</u>	<u>\$ 87,792</u>

### **31. SIGNIFICANT CONTINGENT LIABILITIES AND UNRECOGNIZED COMMITMENTS**

In addition to those disclosed in other notes, significant contingencies and unrecognized commitments of the Company at December 31, 2022 were as follows:

### Significant unrecognized commitment

The Company signed long-term raw material purchase contracts with several suppliers, and paid a certain amount of money as deposit. The contracts also stipulated the minimum purchase amount per year. The Company was unable to reach the minimum purchase amount in 2022, the Company estimated the penalty \$31,872 thousand according to contracts.

The Company signed supply of products contracts with several customers to reserve specific production capacity, and received a certain amount of money as deposit.

### 32. SIGNIFICANT ASSETS AND LIABILITIES DENOMINATED IN FOREIGN CURRENCIES

The following information was aggregated by the foreign currencies other than functional currencies of the Company and the exchange rates between the foreign currencies and the respective functional currencies were disclosed. The significant assets and liabilities denominated in foreign currencies were as follows:

### (Foreign Currencies and Carrying Amounts in Thousands)

December 31, 2022

	Foreign Currency	Exchange Rate	Carrying Amount
Financial assets			
Monetary items			
USD	\$ 2,442	30.71 (USD:NTD)	\$ 74,979
USD	40,503	6.9646 (USD:RMB)	1,243,844
USD	366	1248.89 (USD:KRW)	11,228
USD	154	8.1556 (USD:MOP)	4,721
			<u>\$ 1,334,772</u>

(Continued)

	Foreign Currency	Exchange Rate	Carrying Amount
Financial liabilities			
Monetary items USD USD NTD	\$ 271 2,411 26,533	30.71 (USD:NTD) 6.9646 (USD:RMB) 0.0326 (NTD:USD)	\$ 8,335 74,053 <u>26,533</u> <u>\$ 108,921</u> (Concluded)
December 31, 2021			
	Foreign Currency	Exchange Rate	Carrying Amount
Financial assets			
Monetary items USD USD USD	\$ 1,434 115,406 498	27.68 (USD:NTD) 6.3757 (USD:RMB) 1,177.87 (USD:KRW)	\$ 39,692 3,194,451 <u>13,774</u> <u>\$ 3,247,917</u>
Financial liabilities			
Monetary items USD USD NTD	349 2,717 20,161	27.68 (USD:NTD) 6.3757 (USD:RMB) 0.0361 (NTD:USD)	\$ 9,661 75,194 <u>20,161</u> <u>\$ 105,016</u>

For the years ended December 31, 2022 and 2021, realized and unrealized net foreign exchange gains (losses) were \$245,289 thousand and \$(101,074) thousand, respectively. It is impractical to disclose net foreign exchange gains (losses) by each significant foreign currency due to the variety of the foreign currency transactions and functional currencies of the group entities.

### **33. SEPARATELY DISCLOSED ITEMS**

- a. Information about significant transactions and investees:
  - 1) Financing provided to others (None)
  - 2) Endorsements/guarantees provided (Table 1)
  - 3) Marketable securities held (excluding investments in subsidiaries and associates) (Table 2)
  - 4) Marketable securities acquired or disposed of at costs or prices of at least NT\$300 million or 20% of the paid-in capital (None)

- 5) Acquisition of individual real estate at costs of at least NT\$300 million or 20% of the paid-in capital (None)
- 6) Disposal of individual real estate at prices of at least NT\$300 million or 20% of the paid-in capital (None)
- 7) Total purchases from or sales to related parties amounting to at least NT\$100 million or 20% of the paid-in capital (Table 3)
- 8) Receivables from related parties amounting to at least NT\$100 million or 20% of the paid-in capital (None)
- 9) Trading in derivative instruments (None)
- 10) Intercompany relationships and significant intercompany transactions (Table 4)
- b. Information on investees (Table 5)
- c. Information on investments in mainland China
  - 1) Information on any investee company in mainland China, showing the name, principal business activities, paid-in capital, method of investment, inward and outward remittance of funds, ownership percentage, net income of investees, investment income or loss, carrying amount of the investment at the end of the period, repatriations of investment income, and limit on the amount of investment in the mainland China area: (Table 6)
  - 2) Any of the following significant transactions with investee companies in mainland China, either directly or indirectly through a third party, and their prices, payment terms, and unrealized gains or losses:
    - a) The amount and percentage of purchases and the balance and percentage of the related payables at the end of the period. (Note 30 and Table 4)
    - b) The amount and percentage of sales and the balance and percentage of the related receivables at the end of the period. (Tables 3 and 4)
    - c) The amount of property transactions and the amount of the resultant gains or losses. (None)
    - d) The balance of negotiable instrument endorsements or guarantees or pledges of collateral at the end of the period and the purposes. (Table 1)
    - e) The highest balance, the end of period balance, the interest rate range, and total current period interest with respect to financing of funds. (None)
    - f) Other transactions that have a material effect on the profit or loss for the period or on the financial position, such as the rendering or receiving of services. (None)
- d. Information of major shareholders: List all shareholders with ownership of 5% or greater showing the name of the shareholder, the number of shares owned, and percentage of ownership of each shareholder (Table 7)

### **34. SEGMENT INFORMATION**

a. Segment information

Information reported to the chief operating decision maker is for the purposes of resource allocation and assessment of segment performance. Under IFRS 8 "Operating Segments," if the operating revenue of an operating segment accounts for up to 90% of the Company's total revenue, the Company is considered as having only one reportable segment.

b. Revenue from major products and services

The Company mainly develops, designs, and sells the integrated circuit products and the electronic products, which is the major source of revenue.

c. Geographical information

The Company's revenue from external customers by location of operations and information about its non-current assets by location of assets are detailed below:

		om External omers		
		ear Ended 1ber 31		rent Assets nber 31
	2022	2021	2022	2021
China (including Hong Kong) Others	\$ 11,568,266 1,942,820	\$ 11,811,335 <u>9,694,731</u>	\$ 5,691,460 207,640	\$ 4,482,759 <u>179,969</u>
	<u>\$ 23,511,086</u>	<u>\$ 21,506,066</u>	<u>\$ 5,899,100</u>	<u>\$ 4,662,728</u>

Non-current assets included property, plant and equipment, right-of-use assets, investment properties, goodwill, other intangible assets, refundable deposits, long-term receivables and long-term prepayments.

d. Information about major customers

Customers that individually contributed 10% or more to the Company's revenue were as follows:

	For the Ye December	
	Amount	Percentage of Revenue (%)
Customer X	<u>\$ 3,788,580</u>	16.11
	For the Ye December	
	Amount	Percentage of Revenue (%)
Customer X	<u>\$ 2,403,903</u>	11.19

(Incorporated in the Cayman Islands) AND SUBSIDIARIES SILERGY CORP.

# ENDORSEMENTS/GUARANTEES PROVIDED FOR THE YEAR ENDED DECEMBER 31, 2022 (In Thousands of New Taiwan Dollars, Unless Stated Otherwise)

	Note			
	Endorsement/ Guarantee Given on Behalf of Companies in Mainland China	Y	¥	Z
	Endorsement/ Guarantee Given by Subsidiaries on Behalf of Parent	Z	Z	N
	Endorsement/ Guarantee Given by Parent on Behalf of Subsidiaries	Υ	Y	Ν
	Aggregate Endorsement/ Guarantee Limit (Note 3)	\$ 15,381,642	15,381,642	1,007,428
Ratio of		9.98	2.99	1.52
	Amount Endorsed/ Guaranteed by Collateral	s		
	Actual Amount Borrowed	\$ 1,596,200	460,650	21,497
	Outstanding Endorsement/ Guarantee at the End of the Period	\$ 3,071,000	921,300	30,710
	Maximum Amount Endorsed/ Guaranteed During the Period	\$ 3,071,000	921,300	30,710
	Limits on Endorsement/ Guarantee Given on Behalf of Each Party (Note 3)	\$ 6,152,657	6,152,657	402,971
antee	Relationship (Note 2)	2	7	2
Endorsee/Guarantee	Name	Silergy Semiconductor Technology (Hangzhou)	Co., Ltd. Xian Silergy Semiconductor Technology Co., Ltd.	Nanjing Silergy Micro (HK) Co., Limited.
	Endorser/Guarantor	Silergy Corp.		Nanjing Silergy Micro Technology Co., Ltd.
	No. (Note 1)	0		1

- L8 Note 1: No. 0 represents the parent company; other numbers represent subsidiaries.
 Note 2: The nature of the relationship between the endorser/guarantor and the endorsee/guarantee are represented by the following numerals: No. 1. commonise with huminess tensoritions.

No. 1 - companies with business transactions.
No. 2 - a subsidiary directly holding over 50% of the common shares of the investee company.
No. 3 - a prent and subsidiary collectively holding over 50% of the commons shares directly.
No. 4 - a prart company holding 50% of the commons shares directly or through a subsidiary indirectly.
No. 5 - companies (based on the contractual project requirements of the sum industry) with contractual mutual guarantees.
No. 6 - companies (based on the contractual project requirements of the same industry) with contractual mutual guarantees.
No. 6 - companies engaged in performance guarantees of contracts related to the pre-sale of real estate in accordance with the Consumer Protection Law.

The total amount of guarantee shall not exceed 50% of Silergy Corp.'s net value. The total amount of the guarantee provided by Silergy Corp. to any individual entity shall not exceed 20% of Silergy Corp.'s net value. Note 3:

TABLE 2

SILERGY CORP. (Incorporated in the Cayman Islands) AND SUBSIDIARIES

# MARKETABLE SECURITIES HELD DECEMBER 31, 2022 (In Thousands of New Taiwan Dollars, Unless Stated Otherwise)

Holding Company Name         Type and Issuer of Marketable Securities           Silergy Corp.         Shares           Silergy Semiconductor Technology         Alphatecture Venture Fund Limited Partnership           Silergy Semiconductor Technology         Wuxi Huaxin Semiconductor Partnership (L.P.)           Silergy Semiconductor Technology         Equity Investment           Silergy Semiconductor Technology         Equity Investment           Partnership         Vingbo Meishan Bonded Port Area Anchuang Growth Equity Investment           Partnership         Powerland Technology Inc.           Ningbo Meishan Bonded Port Area Anchuang Growth Equity Investment         Partnership)           Powerland Technology Inc.         Ningbo Meishan Bonded Port Area Anchuang Growth Equity Investment           Partnership         Powerland Technology Inc.           Ningbo Meishan Bonded Port Area Anchuang Growth Equity Investment         Partnership L.P.           Partnership         Printership L.P.           Printership         Yiwu Huaxin Yuanjing Venture Investment Center L.P.           Zhejiang Sentronic Semiconductor Co., Ltd.         Hangzhou Einno Semiconductor Co., Ltd.           Hangzhou Einno Semiconductor Co., Ltd.         Hangzhou Vinling Enterprise Management Partnership L.P.           Chengud Analog Cricuit Technology Inc.         Hefei Walden II IC Industry Investment Partnership L.P.	Holding Company with the Holding Company and the Holdi	Financial Statement Account Financial assets at FVTPL - non-current Financial assets at FVTPL - non-current Financial assets at FVTPL - non-current	Number of Shares	Carrying Amount	ount Percentage of Ownership (%)		Fair Value	Note
Silergy Corp. Silergy Semiconductor Technology (Hangzhou) Co., Lid.		inancial assets at FVTPL - non-current inancial assets at FVTPL - non-current inancial assets at FVTPL - non-current inancial assets at FVTPL - non-current						
Silergy Semiconductor Technology (Hangzhou) Co., Ltd.		inancial assets at FVTPL - non-current inancial assets at FVTPL - non-current inancial assets at FVTPL - non-current			7.778	s	218,080	
	, , , , , , , , , , , , , , , , , , ,	inancial assets at FVTPL - non-current	-	(US\$ 7,101)	/,101,278) 3.442 - 3.442 61 804 0.778	(US\$	7,101,278) - 61 804	
			1,100,000	(RMB 14,016,338)		(RMB	14,016,338)	
	, , , , , , , , , , , , , , , , , , ,	Financial assats at FVTDI - non-current		(RMB 27,735,560) 26,457		(RMB	27,735,560)	
<ul> <li>Ningbo Meishan Bonded Port Area Anchuang Gro Investment Partnership L. P.</li> <li>Shanghai Geometrical Perception and Learning Cc Hefei Kangtong Equity Investment Partnership (Li Partnership)</li> <li>Yiwu Huaxin Yuanjing Venture Investment Centez Partnership Sentronic Semiconductor Co., Ltd.</li> <li>Hangzhou Einno Semiconductor Co., Ltd.</li> <li>Hangzhou Kinling Eaterprise Management Partnershi Fujian Baicheng New Energy Technology Inc.</li> <li>Fujian Baicheng New Energy Technology Co., Ltd.</li> <li>Enovate3D (Hangzhou) Technology Co., Ltd.</li> </ul>		Financial assets at FVTPL - non-current		(RMB 6,000 140		(RMB	6,000,000) 140,005	
	, ,	Financial assets at FVTPL - non-current		(RMB 31,751,223) 77,165	77,165 1.186	(RMB	31,751,223) 77,165	
		Financial assets at FVTPL - non-current		(RMB 17,500,000) 83,998		(RMB	17,500,000) 83,998	
		Financial assets at FVTPL - non-current	1	(RMB 19,049,455) 177.463		(RMB	19,049,455) 177,463	
Zhejiang Sentronic Semiconductor Co., Ltd. Hangzhou Einno Semiconductor Co., Ltd. Hangzhou Xinling Enterprise Management Partne Chengdu Analog Circuit Technology Inc. Hefei Walden II IC Industry Investment Partnersh Fujian Baicheng New Energy Technology Co., Ltd.	,	Financial assets at FVTPL - non-current	1	(RMB 40,246,044) 132.283		(RMB	40,246,044) 132,283	
<ul> <li>Zurgjang sentonic semiconductor Co., Ltd.</li> <li>Hangzhou Einno Semiconductor Co., Ltd.</li> <li>Hangzhou Xinling Enterprise Management Partner Chengdu Analog Circuit Technology Inc.</li> <li>Hefei Walden II IC Industry Investment Partnersh Fujian Baicheng New Energy Technology Co., Ltd.</li> <li>Enovate3D (Hangzhou) Technology Co., Ltd.</li> </ul>		Diamatic and the DVTDI		(RMB 30,000,000)	C	(RMB	30,000,000)	
Hangzhou Einno Semiconductor Co., Ltd. Hangzhou Xinling Enterprise Management Partner Chengdu Analog Circuit Technology Inc. Hefei Walden II IC Industry Investment Partnersh Fujian Baicheng New Energy Technology Co., Ltd. Enovate3D (Hangzhou) Technology Co., Ltd.	1	mancial assets at FV TFL - non-current	1	(RMB 61,572,726)		(RMB	61,572,726)	
Hangzhou Xinling Enterprise Management Partner Chengdu Analog Circuit Technology Inc. Hefei Walden II IC Industry Investment Partnersh Fujian Baicheng New Energy Technology Co., Lti Enovate3D (Hangzhou) Technology Co., Ltd.	-	Financial assets at FVTPL - non-current	1	49,429 (DDMD 11,020,823)	49,429 10.763	awa	49,429	
Chengdu Analog Circuit Technology Inc. Hefei Walden II IC Industry Investment Partnersh Fujian Baicheng New Energy Technology Co., Lt. Enovate3D (Hangzhou) Technology Co., Ltd.		Financial assets at FVTPL - non-current			138,173 36.857		138,173	
Hefei Walden II IC Industry Investment Partnershi Fujian Baicheng New Energy Technology Co., Lt Enovate3D (Hangzhou) Technology Co., Ltd.		Financial assets at FVTPL - non-current	631,333		335,789) 106,342 1.139	(RMB	31,335,789) $106,342$	
Fujian Baicheng New Energy Technology Co., Ltt Enovate3D (Hangzhou) Technology Co., Ltd.		Financial assets at FVTPL - non-current		(RMB 24,116,921) 623,241	116,921) 623,241 11.066	(RMB	24,116,921) 623,241	
Enovate3D (Hangzhou) Technology Co., Ltd.		Financial assets at FVTPL - non-current		(RMB 141,342,300) 105 124	342,300) 105 124 5 776	(RMB	141,342,300) 105,124	
Enovate5D (Hangzhou) 1 echnology Co., Ltd.				(RMB 23,840,551)		(RMB	23,840,551)	
	•	Financial assets at FV1PL - non-current	•	161,035 (RMB 36,520,509)	161,035 15.119 520,509) 13.119	(RMB	161,035 36,520,509	
Zhejiang Hexin Semiconductor Co., Ltd.	-	Financial assets at FVTPL - non-current	I	191,370 (RMR 43 400 000)	191,370 3.675	(RMR	191,370 43 400 000)	
Shenzhen Juyuan Xinchuang Capital Fund, LLP.		Financial assets at FVTPL - non-current	1		176,378 1.429		176,378	
Guanszhou Huaxin Shenging Venture Capital Center	,	Financial assets at FVTPL - non-current	1	(RMB 40,000,000) 92.598	00,000) 92.598 1.408	(RMB	40,000,000) 92.598	
(Limited Partnership) Xiamen Jianda Guili Fourity Partners II P	,	Financial assets at FVTPL - non-current		(RMB 21,000,000) 154.330	v	(RMB	21,000,000) 154,330	
	-	ATTATUNA TIOT IT I I AN ALAGON INFATIATI		(RMB 35,000,000)	-	(RMB	35,000,000)	
Hangzhou Xight Semi-conductor Technology Co., Ltd.		Financial assets at FVTPL - non-current	•	10 (RMB 3.74)	3.741.965) 6.819	(RMB	16,500 3.741.965)	
Hangzhou Xinruiwei Equity Investment Partnership (Limited Partnership)	1	Financial assets at FVTPL - non-current	1		- 39.000			

		Dalational in mith the			Decembe	December 31, 2022			
Holding Company Name	Type and Issuer of Marketable Securities	Holding Company	Financial Statement Account	Number of Shares	Carrying Amount	Percentage of Ownership (%)	Fair	Fair Value	Note
	Hangzhou Huaxin Yunkai Equity Investment Partnership		Financial assets at FVTPL - non-current	I	\$ 66,142	2.430	s	66,142	
	(Limited Partnership)		Discontined of DV/TDI and assessed		(RMB 15,000,000)	L71 C	(RMB	15,000,000)	
	DEMANDED AND LOUNDING ON FUR.		FILMUMAN ASSESS AN LATT - TIOU-CULICUL		(RMB 31,499,746)	/+1.7	(RMB	31,499,746)	
	Suzhou Juyuan Zhenxin Capital Fund, LLP.		Financial assets at FVTPL - non-current			3.472	,	176,378	
					(RMB 40,000,000)		(RMB	40,000,000)	
	Hangzhou Zhitong Enterprise Management Partnership L.P.	,	Financial assets at FVTPL - non-current		154,331	35.000		154,331	
					(RMB 35,000,000)		(RMB	35,000,000)	
Nanjing Silergy Micro Technology Co., Ltd.	Nanjing Silergy Micro Technology Co., Ltd. Zhenjiang Puhe Equity Investment Fund Partnership (Limited Partnership)	'	Financial assets at FVTPL - non-current	·	44,094 (RMB 10,000,000)	4.975	(RMB	44,094 10,000,000)	
Silergy Technology	AlStorm, Inc.		Financial assets at FVTPL - non-current	178,784	24,444 (US\$ 795,964)	0.667	(US\$	24,444 795,964)	

Note: Refer to Tables 5 and 6 for information about subsidiaries and associates.

(Concluded)

**TABLE 3** 

### SILERGY CORP. (Incorporated in the Cayman Islands) AND SUBSIDIARIES

TOTAL PURCHASES FROM OR SALES TO RELATED PARTIES AMOUNTING TO AT LEAST NT\$100 MILLION OR 20% OF THE PAID-IN CAPITAL FOR THE YEAR ENDED DECEMBER 31, 2022 (In Thousands of New Taiwan Dollars, Unless Stated Otherwise)

Ē	Doloted Douter	Dalationali		Transacti	<b>Transaction Details</b>		Abnorma	Abnormal Transaction	Notes/Accounts Receivable (Payable)	nts /able)	N 240
buyer	Kelated Farty	Kelationsnip	Purchase/ Sale	Amount	% of P Total P	Payment Terms	Unit Price	Unit Price Payment Terms Ending Balance % of Total	Ending Balance	% of Total	alon
Silergy Semiconductor Technology (Hangzhou) Co., Ltd.	Silergy Corp.	Parent company	Sale	\$ (808,548) (6.35)	(6.35)		۰ ۶		S	1	Note 2
Nanjing Silergy Micro Technology Co., Ltd. Silergy Corp.	Silergy Corp.	Parent company	Sale	(692,341) (25.35)	(25.35)	ı	ı			1	Note 2

Note 1: Transaction terms and prices between the Company and its subsidiaries are similar to regular transactions.

Note 2: Intercompany balances and transactions were eliminated upon consolidation.
 Note 3: Paid-in capital referred to herein is the parent company's paid-in capital. In the case that shares were issued with no par value or a par value other than NT\$10 per share, the 20% of paid-in capital shall be replaced by 10% of the equity attributable to owners of the parent in the calculation.

**TABLE 4** 

## SILERGY CORP. (Incorporated in the Cayman Islands) AND SUBSIDIARIES

# INTERCOMPANY RELATIONSHIPS AND SIGNIFICANT INTERCOMPANY TRANSACTIONS FOR THE YEAR ENDED DECEMBER 31, 2022 (In Thousands of New Taiwan Dollars)

With Control for the form         Control for the form         Control for the control form         Fund of control for control for control for the control form         Fund of control for control fo							<b>Transaction Details</b>	ils	
0         Istery Corp.         Stery Serie conductor Technology (Hargehou) Co., Lud.         1         Other projekt- related parties         2,127         2,127         2,127           Stery Serie conductor Technology (Hargehou) Co., Lud.         1         Name Stery Misor Technology (Hargehou) Co., Lud.         1         Stery Serie conductor Technology (Hargehou) Co., Lud.         1         Name Stery Misor Technology (Hargehou) Co., Lud.         1         Name Stery Misor Technology (Hargehou) Co., Lud.         1         Name Stery Technology (Hargehou) Co., Lud.         1         Name Stery Misor Technology (Hargehou) Co., Lud.         1         Name Stery Technology (Hargehou) Co., Lud.         1         Name Stery Misor Technology (L	Nc (Note	e 1)	Company Name	Counterparty	Flow of Transactions (Note 2)	Financial Statement Account	Amount (Note 4)	Terms (Note 5)	Percentage to Consolidated Total Gross Sales or Total Assets (Note 3)
Silergy Semiconductor Technology (Hangzhou) Co.,       Silergy Corp.       2       Sales       808,548       -         Ltd.       3       Accounts payable - related parties       95       -       -         Xian Silergy Semiconductor Technology Co., Ltd.       3       Sales       4,906       -       -         Nanjing Silergy Micro Technology Co., Ltd.       3       Sales       4,906       -       -         Nanjing Silergy Micro Technology Co., Ltd.       3       Operating expenses       66,521       -       -         Shanghai Silergy Semiconductor Technology Co., Ltd.       3       Operating expenses       66,521       -       -         Shanghai Silergy Semiconductor Technology Co., Ltd.       3       Accounts receivable - related parties       4,906       -         Silergy Technology Co., Ltd.       3       Accounts receivable - related parties       3,335       -       -         Hefei Silergy Semiconductor Technology Co., Ltd.       3       Accounts receivable - related parties       3,314       -       -         Missing Semiconductor Technology Co., Ltd.       3       Sales       16,222       -       -       -         Missing Semiconductor Technology Co., Ltd.       3       Sales       16,222       -       -       - <t< td=""><td>° - 191 -</td><td></td><td></td><td>Silergy Semiconductor Technology (Hangzhou) Co., Ltd. Silergy Semiconductor Technology (Hangzhou) Co., Ltd. Silergy Semiconductor Technology (Hangzhou) Co., Ltd. Silergy Semiconductor Technology (Hangzhou) Co., Ltd. Nanjing Silergy Micro Technology Co., Ltd. Silergy Technology Silergy Technology Silergy Technology Silergy Technology Silergy Semiconductor (Samoa) Limited Silergy Technology (Taiwan) Inc. Silergy Technology (Taiwan) Inc. Silergy Technology (Taiwan) Inc. Silergy Technology (Taiwan) Inc. Silergy Technology Private Limited Silergy Technology Private Limited Silergy Technology Private Limited Silergy Technology Private Limited Silergy Semiconductor (Macau) Limited Silergy Semiconductor (Macau) Limited</td><td></td><td>Other receivable - related parties Other payable - related parties Sales Operating expenses Sales Other payable - related parties Other payable - related parties Operating expenses Other receivable - related parties Operating expenses Operating expenses</td><td></td><td></td><td>0.01 0.07 0.01 0.18 0.18 0.12 0.26 0.26 0.04 0.04 0.09 0.01</td></t<>	° - 191 -			Silergy Semiconductor Technology (Hangzhou) Co., Ltd. Silergy Semiconductor Technology (Hangzhou) Co., Ltd. Silergy Semiconductor Technology (Hangzhou) Co., Ltd. Silergy Semiconductor Technology (Hangzhou) Co., Ltd. Nanjing Silergy Micro Technology Co., Ltd. Silergy Technology Silergy Technology Silergy Technology Silergy Technology Silergy Semiconductor (Samoa) Limited Silergy Technology (Taiwan) Inc. Silergy Technology (Taiwan) Inc. Silergy Technology (Taiwan) Inc. Silergy Technology (Taiwan) Inc. Silergy Technology Private Limited Silergy Technology Private Limited Silergy Technology Private Limited Silergy Technology Private Limited Silergy Semiconductor (Macau) Limited Silergy Semiconductor (Macau) Limited		Other receivable - related parties Other payable - related parties Sales Operating expenses Sales Other payable - related parties Other payable - related parties Operating expenses Other receivable - related parties Operating expenses Operating expenses			0.01 0.07 0.01 0.18 0.18 0.12 0.26 0.26 0.04 0.04 0.09 0.01
Xian Silergy Semiconductor Technology Co., Ltd.Silergy Technology3Sales16,222-Hefei Silergy Semiconductor Technology Co., Ltd.Silergy Semiconductor Technology (Hangzhou) Co., Ltd.2Sales3,174-Nanjing Silergy Micro Technology Oc., Ltd.3Sales14,074-749Silergy Technology3Sales14,07433,729	-	Silergy Semicc Ltd.	onductor Technology (Hangzhou) Co.,	Silergy Corp. Xian Silergy Semiconductor Technology Co., Ltd. Xian Silergy Semiconductor Technology Co., Ltd. Nanjing Silergy Micro Technology Co., Ltd. Chengdu Silergy Semiconductor Technology Co., Ltd. Shanghai Silergy Semiconductor Technology Co., Ltd. Silergy Technology Hefei Silergy Semiconductor Technology Co., Ltd Hefei Silergy Semiconductor Technology Co., Ltd		Sales Accounts payable - related parties Sales Sales Operating expenses Operating expenses Sales Sales Accounts receivable - related parties Sales	808,548 95 16,784 4,906 66,521 124,842 49,936 49,936 28,832		3.44 - 0.07 0.02 0.28 0.28 0.28 0.28 0.28
Hefei Silergy Semiconductor Technology Corp.       2       Sales       3,174       -         Silergy Semiconductor Technology (Hangzhou) Co., Ltd       3       Sales       749       749         Nanjing Silergy Micro Technology Co., Ltd.       3       Sales       14,074       14,074         Silergy Technology       3       Sales       13,729       3,729	2		emiconductor Technology Co., Ltd.	Silergy Technology		Sales	16,222		0.07
	ω		semiconductor Technology Co., Ltd.	Silergy Corp. Silergy Semiconductor Technology (Hangzhou) Co., Ltd Nanjing Silergy Micro Technology Co., Ltd. Silergy Technology		Sales Sales Sales Sales	3,174 749 14,074 3,729		0.01 - 0.02 0.02

					<b>Transaction Details</b>		
No. (Note 1)	Company Name	Counterparty	Flow of Transactions (Note 2)	Financial Statement Account	Amount (Note 4)	Terms (Note 5)	Percentage to Consolidated Total Gross Sales or Total Assets (Note 3)
4	Nanjing Silergy Micro Technology Co., Ltd.	Silergy Corp. Hefei Silergy Semiconductor Technology Co., Ltd.	0 m	Sales Sales	\$ 692,341 37,898	1 1	2.94 0.16
		Shanghai Silergy Microelectronics Technology Co., Ltd. Silergy Technology	<i>ლ</i> ლ	Operating expenses Sales	117,144 5.480		0.50 0.02
		Silergy Technology (Taiwan) Inc. Silergy Technology (Taiwan) Inc.	. m u	Accounts receivable - related parties Sales	272 2132		- 001
		Nanjing Silergy Micro (HK) Co., Limited Nanjing Silergy Micro (HK) Co., Limited	) m m	Other payable - related parties Operating expenses	5,502 25,934		0.02
5	Nanjing Silergy Micro (HK) Co., Limited	Silergy Corp. Silerent Technolomy	0 0	Sales	14,375	T	0.06
		Suergy recumology Silergy Technology (Taiwan) Inc.	n m	Accounts payable - related parties	9,288	1 1	- 0.03
		Silergy Technology (Taiwan) Inc.	с	Other payable - related parties	7,255	·	0.02
		Silergy Technology (Taiwan) Inc.	3	Operating expenses	13,528	·	0.06
9	Silergy Technology	Silergy Corp.	2	Sales	629	ı	1
٢	Silergy Technology (Taiwan) Inc.	Nanjing Silergy Micro (HK) Co., Limited	ŝ	Sales	61,190	ı	0.26
Note 1: Note 2:	<ul> <li>Note 1: No. 0 represents the parent company; other numbers represent subsidiaries.</li> <li>Note 2: The directional flow of the transcortions are concented by the following numbers.</li> </ul>	ا represent subsidiaries. ما امر بابه قربالمستبيم مستسميمان.	_		_		
1 201							
	No. 1 - from parent company to subsidiary.						

No. 1 - from parent company to subsidiary.
 No. 2 - from subsidiary to parent company.
 No. 3 - between subsidiaries.

Note 3: The accounts in the consolidated balance sheets and those in the consolidated statements of comprehensive income were based on the Company's consolidated total assets and total gross sales, respectively.

Note 4: Intercompany balances and transactions were eliminated upon consolidation.

Note 5: The selling prices and payment terms for intercompany sales and purchases were not significantly different from those for unrelated parties. For other intercompany transactions, prices and terms were based on mutual agreements.

(Concluded)

LERGY CORP. Surporated in the Cayman E ND SUBSIDIARIES	
ND	

### INFORMATION ON INVESTEES FOR THE YEAR ENDED DECEMBER 31, 2022 (In Thousands of New Taiwan Dollars, Unless Stated Otherwise)

				Investment Amount	t Amount		As of	As of December 31, 2022	022	Net Income (Loss)		Share of Profit	it	
Investor Company	Investee Company	Location	Main Businesses and Products	December 31, 2022 December 31, 2021	December		Number of Shares	Percentage of Ownership (%)	Carrying Amount (Notes 1 and 2)	of the Investee (Notes 3 and 4)		(Loss) (Notes 1, 3 and 4)		Note
Silergy Corp.	Silergy Technology	Suite 100, 1307 S. Mary Ave. Sunnyvale City, Development, design and sales of power	Development, design and sales of power	US\$ 7,378,454	US\$ 7	7,378,454	'	100.00	\$ 426,503		45,293 \$		45,293 Subsidiary	λη.
		Santa Clara County, California State, U.S.A.	management IC					_		(US\$ 1,5	19,631) (US	\$ 1,519,631)	(18)	
	Silergy Semiconductor (Samoa) Limited	et chambers, P.O. Box 1225,	Holding company	US\$ 24,300,000	US\$ 24	24,300,000	'	100.00	503,644		22,484		84 Subsidiary	лу
	Silerzy Semiconductor (Hong Kong)	Apia, samoa 15/F. BOC Group Life Assurance Tower. 136 Holding company	Holding company	US\$ 11.800.000	US\$ 11	11.800.000	1	100.00	207.547	(con)	(36.526) (UDD		(36.526) Subsidiary	NI
	Limited	Des Voeux Road Central, Hong Kong						_	_	(US\$ 1,2	225,490) (US\$	. 1	-	7
	Silicon Prospect Investment Limited	dton way,	Holding company	US\$ 13,000,000	US\$ 13	13,000,000	•	100.00	268,727	(US\$ 1,4	(42,832) (437,065) (US\$	-	(42,832) Subsidiary ,437,065)	ary
		Koad Iown, Iortola, British Virgin Island						_						
Silergy Semiconductor (Samoa) I imited	Silergy Technology (Taiwan) Inc.	7F8, No. 38, Taiyuan St., Zhubei City, Heinchu County 302 Taiwan	Development, design and sales of electronic	314,831		314,831	31,700,000	100.00	233,500		35,939	35,5	35,939 Subsidiary	ζιε
	Silergy Technologies Private Limited	Unit #501,5th Floor, Prestige Towers, Residency Road, Bangalore-560025,	Development, design and sales of electronic components	US\$ 38,200	US\$	38,200	1	100.00	15,311	(US\$	1,695 56,881) (US\$		1,695 Subsidiary 56,881)	чгу
	Silerov Korea Limited	Karnataka, India #1202. #1203. 120 Heungdeokiun gang-ro.	Development, design and sales of electronic	US\$ 600.000	US\$	600.000	1	100.00	77.409		12.643	12.6	12.643 Subsidiary	1IV
		orea	components	/ 655,	(KRW 655	,800,000)				(US\$ 4;	124,199) (US\$	4	(66	ĩ
Silergy Semiconductor (Hong Kong) Limited	Silergy Semiconductor (Macau) Limited	Silergy Semiconductor (Macau) Limited 15/C, Kung Ou Edf, 367-371 Avenida da Praia Development, design and sales of electronic Grande, Macau	Development, design and sales of electronic components	US\$ 111,372 (MOP 900,000)		ı	I	100.00	888	(MOP 6	(2,427) 664,244) (MOP		(2,427) Subsidiary 664,244)	зцу
Nanjing Silergy Micro Technology Co., Ltd.	Nanjing Silergy Micro (HK) Co., Limited	Nanjing Silergy Miero (HK) Co., Limited Unit 701, 7/F Citeorp CTR 18 Whitfield Rd, 1 Causeway Bay, Hong Kong	Development, design and sales of electronic components	US\$ 5,200,960	US\$ 5	5,200,960	ı	100.00	80,051	6 \$SN)	(27,221) 913,314) (US\$	- 01	(27,221) Subsidiary	λīτε
Silicon Prospect Investment Limited	Winsheng Material Technology Co., Ltd.	Winsteing Material Technology Co., Ltd. No. 191, Jieyukeng Rd., Rueffang Dist., New 1 Taipei City	Manufacturing and selling of electronic components	362,109		275,000	14,453,631	45.08	260,479	~	(85,542)	(40,1	(40,146) Related company	compai

Note 1: Except for Winsheng Material Technology Co., Ltd., the carrying amount of the investments and the share of profit or loss were eliminated upon consolidation.

Note 2: Translation was based on the exchange rate at December 31, 2022.

Note 3: Translation was based on the average exchange rate for the year ended December 31, 2022.

Note 4: Information was based on the investee's current year's audited financial statements.

Note 5: Refer to Table 6 for information on investments in mainland China.

SILERGY CORP. (Incorporated in the Cayman Islands) AND SUBSIDIARIES

INFORMATION ON INVESTMENTS IN MAINLAND CHINA FOR THE YEAR ENDED DECEMBER 31, 2022 (In Thousands of New Taiwan Dollars, Unless Stated Otherwise)

					Accumulated Outward	Romittance of Funds	Accumulated Outward		$\left  \right $					
Investee Company	Main Businesses and Products	Paid- (f	Paid-in Capital (Note 1)	Method of Investment	Remittance for Investment from Taiwan as of January 1, 2022	Outward Inward	Remittance for Investment from Taiwan as of December 31, 2022	Net Income Inv (Ni	Net Income (Loss) of the P Investee (Note 2)	Percentage of Ownership (%)	Investment Income (Loss) Recognized (Notes 2, 3 and 4)		Carrying Amount as of December 31, 2022 (Notes 1 and 4)	Accumulated Repatriation of Investment Income as of December 31, 2022
Silergy Semiconductor Technology (Hangzhou Co., Ltd.	Development, design and sale of electronic components and related technical services	US\$ (RMB	58,520,270 381,687,917)	Through Silergy Corp.	~	, , ,	Ś	s (RMB 1;	5,422,952 1,222,834,200)	100.00	\$ (RMB 1,22	5,422,952 1,222,834,200)	s 18,739,210	· ·
Hangzhou Silergy Test Technology Co., Testing of electronic components, Ltd. and electronic products	<ul> <li>Testing of electronic components, integrated circuits, semiconductors and electronic products</li> </ul>	RMB	50,000,000	Through Silergy Semiconductor Technology (Hangzhou) Co., Ltd.				(RMB	(45) -10,230)	100.00	(RMB	(45) -10,230)	220,427	,
Nanjing Silergy Micro Technology Co., Development, design and sale of Ltd.	., Development, design and sale of electronic components	RMB	49,296,575	Through Silergy Semiconductor Technology (Hangzhou) Co., Ltd.	ı			(RMB	331,083 74,656,602)	63.83	(RMB 5	224,901 50,713,451)	1,286,086	1
Xian Silergy Semiconductor Technology Co., Ltd.	Development, design, and sale of electronic components, integrated circuits, semiconductors and electronic products	RMB	91,000,000	Through Silergy Semiconductor Technology (Hangzhou) Co., Ltd.	ı		I	(RMB	621,966 140,248,487)	100.00	(RMB 14	621,966 140,248,487)	1,367,708	1
Chengdu Silergy Semiconductor Technology Co., Ltd.	Development and design of electronic components, integrated circuits, semiconductors and electronic products	RMB	34,000,000	Through Silergy Semiconductor Technology (Hangzhou) Co., Ltd.	ı		I	(RMB	(8,417) -1,897,884)	1 00.00	(RMB	(8,417) 1,897,884)	54,543	
Shanghai Silergy Semiconductor Technology Co., Ltd.	Development and design of electronic components, integrated circuits, semiconductors and electronic products	RMB	10,000,000	Through Silergy Semiconductor Technology (Hangzhou) Co., Ltd.	ı		I	(RMB	(8,349) -1,882,574)	100.00	(RMB -	(8,349) -1,882,574)	(26,884)	1
Hefei Silergy Semiconductor Technology Co., Ltd.	Development and design of electronic components	RMB	40,000,000	Through Silergy Semiconductor Technology (Hangzhou) Co., Ltd.		1		(RMB	86,081 19,410,499)	100.00	(RMB -1	86,081 -19,410,499)	172,881	1
Shanghai Silengy Microelectronics Technology Co., Ltd.	Development and design of electronic components, integrated circuits, semiconductors and electronic products	RMB	53,000,000	Through Nanjing Silergy Micro Technology Co., Ltd.			I	(RMB	(24,851) -5,603,729)	63.83	(RMB	(12,524) 2,824,176)	(12,095)	,
Hefei SMAT Technology Co., Ltd.	Development and manufacturing of vehicles and IOT Development and manufacturing of vehicles and IOT	RMB RMB	505,000,000 505,000,000	Through Silergy Semiconductor Technology (Hangzhou) Co., Ltd. Through Silergy Semiconductor (Hong Kong) Limited				(RMB (US\$	(213,002) -48,030,204) (213,002) -7,146,510)	23.66 14.63	(RMB -1 (US\$ -	(45,631) -10,289,531) (31,160) -1,045,457)	277,640 (Note 6) 203,237	
A ccu-Rate	Development and manufacturing of integrated circuits	RMB	1,428,600	Through Silergy Semiconductor Technology (Hangzhou) Co., Ltd.			I	(RMB	(2,545) -573,908)	26.92	(RMB -	(5,144) -1,159,833)	147,756	•
JT Microelectronics (Shenzhen) Co., Ltd.	Development and design of integrated circuits and semiconductors	RMB	1,327,956	Through Silergy Semiconductor Technology (Hangzhou) Co., Ltd.			ı	(RMB	-17,799,282)	6.85	(RMB -	(9,378) -2,114,665)	52,322	I

Limit on the Amount of Investment Stipulated by the Investment Commission, MOEA	S (Note 5)
Investment Amount Authorized by the Investment Commission, MOEA	S (Note 5)
Accumulated Outward Remittance for Investments from Taiwan in Mainland China as of December 31, 2022	S (Note 5)

Note 1: Translation was based on the exchange rate at December 31, 2022.

Note 2: Translation was based on the average exchange rate for the year ended December 31, 2022.

Note 3: Information was based on the investee's audited financial statements for the current year.

Note 4: Except for Hefei SMAT Technology Co., Ltd, Accu-Rate and JT Microelectronics (Sherzhen) Co., Ltd, the carrying amount of the investments and the share of profit or loss were eliminated upon consolidation.

Note 5: Foreign security issues are not subject to the investment limitation set out in the "Guidelines on Investment and Technical Cooperation in Mainland Chain" issued by the Ministry of Economic Affairs on August 29, 2008, whereby the limit is 60% of an investment entity's most recent ter value.

Note 6: Refers to the net amount after deducting the unrealized gain on disposal of intangible assets.

### INFORMATION OF MAJOR SHAREHOLDERS FOR THE YEAR ENDED DECEMBER 31, 2022

		Sha	ires
Name of Major Share	holder	Number of	Percentage of
		Shares	Ownership (%)
Chen Wei		27,924,560	7.32

- Note 1: The information of major shareholders presented in this table is provided by the Taiwan Depository & Clearing Corporation based on the number of ordinary shares and preferred shares held by shareholders with ownership of 5% or greater, that have been issued without physical registration (including treasury shares) by the Company as of the last business day for the current quarter. The share capital in the consolidated financial statements may differ from the actual number of shares that have been issued without physical registration because of different preparation basis.
- Note 2: If a shareholder delivers the shareholdings to the trust, the above information will be disclosed by the individual trustor who opened the trust account. For shareholders who declare insider shareholdings with ownership greater than 10% in accordance with the Security and Exchange Act, the shareholdings include shares held by shareholders and those delivered to the trust over which shareholders have rights to determine the use of trust property. For information relating to insider shareholding declaration, please refer to the Market Observation Post System website of the TWSE.